RESEARCH Open Access

Check for updates

Hybrid extreme learning machine-based approach for IDS in smart Ad Hoc networks

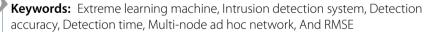
Bijian Liu^{1*}

*Correspondence: liubijian@fjny.edu.cn

¹ Fujian Vocational College of Agriculture, Fuzhou, Fujian, China

Abstract

In recent years, intrusion detection systems (IDSs) have ocreatingly come to be regarded as a significant method due to their potent. Ito develop into a key component that is necessary for the safety of compager networks. This work focuses on the usage of extreme learning machines, which he also known as ELMs, with the purpose of spotting prospective atrusions and assaults. The proposed method combines the self-adaptive differential evolution method for optimising network input weights and hidden noochiases and multi-node probabilistic approach with the extreme learning machine for deriving network output weights. This body of work presents an innovative method of learning that can be put into practice in order to determine whether or rot an incursion has taken place in the system that is the focus of the "nye tiga" on that is being carried out by this body of work. A hybrid extreme learning machine is used in the execution of this strategy. When there is one thou and times more traffic on a network, the ability of regular IDS systems to detect malitious network intrusions is lowered by a factor of one hundred. This is because there are less opportunities to detect the intrusions. This is due to the fart that mere are less probabilities to identify potential dangers. This paper lays the groundwork for a novel methodology for identifying malicious network breaches. The indings of the simulation demonstrated that putting into practice the approach that was proposed resulted in an improvement in the accuracy of the scenario's classification while it was being investigated. The implementation of the method seems to have produced the desired results.



1 Introduction

Today's network-dependent society faces a serious danger from unauthorised access to computer networks and systems. DoS assaults, DDoS attacks, probing-based attacks, and account takeovers are just a few of the most common types of intrusion attacks. Intrusion detection can spot hacking attempts by monitoring data transfers across a network. There are two main types of intrusion detection models; those that look for abuse and those that look for anomalies. Intruders may be uncovered by signature-based misuse detection [1]. By monitoring for unusual behaviour in network data, anomaly



© The Author(s) 2023. **Open Access** This article is licensed under a Creative Commons Attribution 4.0 International License, which permits use, sharing, adaptation, distribution and reproduction in any medium or format, as long as you give appropriate credit to the original author(s) and the source, provide a link to the Creative Commons licence, and indicate if changes were made. The images or other third party material in this article are included in the article's Creative Commons licence, unless indicated otherwise in a credit line to the material. If material is not included in the article's Creative Commons licence and your intended use is not permitted by statutory regulation or exceeds the permitted use, you will need to obtain permission directly from the copyright holder. To view a copy of this licence, visit http://creativecommons.org/licenses/by/4.0/.

detection may pinpoint hostile actions [2]. As a result, new abnormalities may be uncovered by using anomaly detection. Current developing methods suffer from a high false positive rate and a low false negative rate, respectively.

Internet technology has advanced swiftly along with other areas of contemporary technology. The development of internet technology has introduced us to a new interconnected world, elevating the importance of networks in our daily lives by facilitating our work and leisure activities and accelerating global development [3]. However, it also introduces several security concerns. In reality, as mobile networking grows in repularity, so do assaults on mobile devices for malicious mobile software. This only mages the problem worse.

Because of the benefits of the internet, industrial control systems (ICSs) are ecoming common, and many different types of businesses utilise the interget as bare information and collaborate. Most ICSs are used in "critical infrastructures" which are essential to the functioning of a country's economy, public welfare, and defence. Cyberattacks are becoming more common as a result of the wides read availability of attack tools that may be downloaded at random and used with no technical expertise. There will be endless problems when cyber assaults have been home ed against these institutions. As a consequence, preventing malicious assaults on levices and systems is a pressing concern, since any breach may result in sagnificant financial loss. To counteract these threats, a specialised technique for detecting intrusions into computer networks was developed. Our study proposes a archingue for detecting malicious network activity which achieves significant improvements in both speed and accuracy.

In this paper, a novel approach is proposed (hybrid ELM) that uses ELM and differential self-adaptation-based of timization in IDS, which not only improves performance but also decreases the arroad of time needed to complete the task. The increased computational capability ifforded by this strategy makes it an excellent choice for processing large amounts of da a.

The rest of the paper is organised as follows: Sect. 2 presents literature review; Sect. 3 details proposed method; Sect. 4 presents the results and discussion and Sect. 5 concludes the aper.

2 Literature review

2.1 Extreme learning machines

Recently developed is the very fast learning neural algorithm known as the extreme learning machine (ELM) [4, 5]. In contrast to conventional neural network learning algorithms (e.g. BP algorithms [6]), which may have trouble with manually modifying control parameters (learning rate, learning epochs, etc.), ELM is implemented fully automatically and without repeated tuning. In contrast, ELM does not need any such fine-tuning by a person to get desirable outcomes.

In addition, its rapid training time [7–11] was a major selling point: this was accomplished by the use of randomly chosen parameters for the hidden nodes and a least-squares-based method for calculating the output weights. When training using ELM, however, the number of hidden nodes is set beforehand, and those nodes' parameters are both randomly selected and held constant throughout the process. It is likely that many of the network's nodes are inefficient and provide little to nothing to the effort

to keep expenses down as a whole. In addition, Huang et al. [12] noted that compared to conventional tuning-based methods, ELM often requires a larger number of hidden nodes.

Differential evolution (DE), also known as population-based stochastic direct searching, is often used in network parameter selection [13–16]. DE is an approach that is both straightforward and efficient. According to [14], all of the parameters of the network may be represented by a single population vector. The fitness function evaluates how effectively a network is able to discriminate between the outputs that are estimated and those that are predicted. On the other hand, in [15] authors that the DE approach by itself could result in a slower convergence speed while the network is being rained. As a result of this, in the year [16], an SLFN learning system was developed that was based on evolutionary extreme learning machines (DE-ELM).

Combining the DE technique for optimising the network's jout p. ameters with the ELM algorithm for generating the network's output weights, the DE-ELM approach has been proven to have a number of useful qualities. In addition to outperforming ELM in terms of generalisation, it guarantees a smaller total network size.

DE-based neural network training processes, how ver, need human selection of trial vector generation algorithms and DE control rame ers. In DE-ELM, for instance, we use a standard method of random general on to construct our trial vector. However, the control values are chosen by har in following an empirical recommendation. Several studies have shown that the Dr. algorithm's performance is highly dependent on the trial vector generation technique and the control parameters, and that poor decisions in either of these two areas car lead to either early convergence or stagnation in the optimisation process. The self-active differential evolution algorithm is responsible for improving the hidden node is uning parameters.

Since the 1998 In rusion Detection Evaluation Programme 1999 data are used as a baseline for evaluation of intrusion detection systems [17–19]. We used this data to evaluate our method. In specifically, this standard accounts for the following four forms of assault. DDS user-to-root, remote-to-user, and probing attacks all fall under this category. A datal of service attack is any effort to render a service or network resource underson sluggish to react for its intended users. A successful attack of this kind may be quite annoying to regular users. A user-to-root attack is an attempt to utilise a security hole to elevate the attacker's privileges until they have complete control of the targeted system. By remotely exploiting a machine's vulnerability and then signing in locally as a legitimate user, an attacker may carry out an attack known as a remote to user attack. The term "probing" is used to describe any kind of attack whose end purpose is to breach security and get unauthorised access to a computer, network, or application.

2.2 Intrusion detection

Anderson is credited as the inventor of the intrusion detection system (IDS), a kind of network device created to identify harmful cyber activity on data transmission networks. Data packet size, packet characteristics, attacker behaviour models, access rules, etc., are all examples of the kinds of information that an IDS can glean from networks and computers to safeguard a system from attack. In the realm of cyber security, it is the gold standard of active defence strategies.

Many individuals have dedicated their time to researching and developing an IDS that can spot unusual behaviour. Typically, classical IDS relies on blacklists or statistical analysis techniques to identify suspicious activity in a network environment [20]. However, conventional IDS isn't up to the task of detecting sophisticated assaults. As a result, more sophisticated algorithms [21–27] have been suggested for use in the construction of IDS. In practice, spotting anomalies falls into one of two categories. That is to say, it is capable of using its function to distinguish between typical and anomalous data. Researchers are working to optimise a wide variety of deep learning algorithms in order to address their drawbacks, such as lengthy training times and inapplicability to 'argescale data sets [28–30]. In order to construct a model of IDS, the authors of article [31] offer an approach that combines a pre-process of SOM networks with BP neural networks. But these approaches are not without flaws.

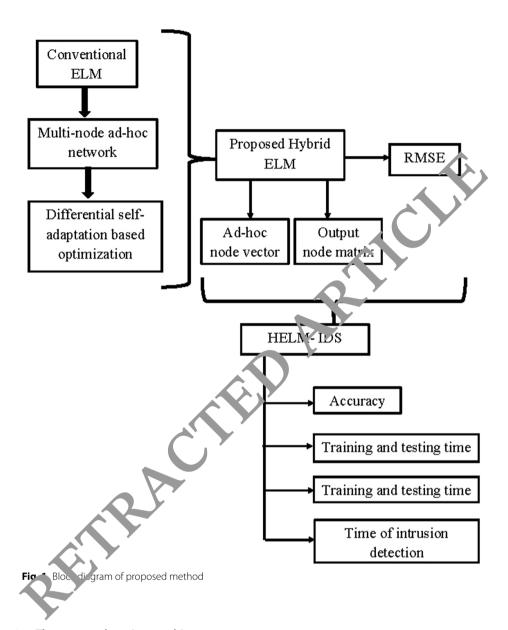
When working with large amounts of data that span sever I class , SVM is inadequate. Back propagation (BP) and convolutional neural networks (CNN) need excessive time to train the network due to the presence of weight parameter backward iteration. These issues do not lend themselves to the discovery of an inalies or the resolution of the over-fitting problem.

IDS uses a machine learning algorithm called TLM and its refined techniques to detect malicious activity in the network. In order to increase the efficiency of IDS, the authors of paper [32] choose ELM as the central learning algorithm for the construction of a new multiple kernel learning frameworks. To a lentify malicious network intrusions, we offer a unique dual adaptive regularized on the sequential ELM [33] that uses ridge regression component selection based in Tikhonov regularisation to avoid over-fitting. By initially using PCA to lower the dimensionality of the data collection, Huang et al. [33] propose an ELM based on PCA to improve the detection rate.

However, the reve opment of new technologies, the study of potential targets, and the proliferation of or ber devices all contribute to the generation of huge amounts of data that are no linear and high dimensional in nature. As data sets grow in size and repetition, even the best updated ELMs will be unable to keep up with the need for instant anears detection in IDS systems. Therefore, in this paper, we employ ELM as our function mental technique of IDS and train the network construct using samples that are chosen at random from the data set in a predetermined proportion, all in an effort to speed up the detection time, increase the detection accuracy, and limit the degree of over-fitting.

3 Proposed method

In this paper, the algorithmic ideas behind ELM have been introduced which is crucial for IDS detection method. In contrast to other algorithms for machine learning, such as back propagation neural network, ELM is a feed-forward neural network, as described in [4, 5]. The proposed hybrid ELM is a unique learning method that employs a neural network with just a single hidden layer followed by differential self-adaptation. Figure 1 shows the block diagram of the proposed method. This work also employs a probability-based multi-node attack detection method to track occurrence of any event in ad hoc network.



3.1 The extreme learning machine

Extreme learning machine (ELM) is an example of a single-hidden-layer feedforward neural network that has been shown to be useful for the detection of intrusions in ad hoc networks. ELM is a straightforward and effective method that doesn't need any training data to function properly. Instead, the output weights are calculated by applying a least-squares solution, and the weights of the hidden layer are given a random starting point when they are initialised. When it comes to IDS in ad hoc networks, ELM provides some benefits that standard neural networks do not have. ELM may be trained relatively quickly. This is due to the fact that the weights of the hidden layer are randomly initialised, while the weights of the output layer are computed using a solution based on the least squares. ELM has a high degree of precision. This is because the solution that uses the least squares guarantees that the output weights are optimised for the training data. ELM has a high tolerance for background noise. This is due to the fact that the hidden

layer's initialisation is based on random numbers, which helps to avoid the network from overfitting the training data. ELM has been found to be successful for detecting a number of intrusions in ad hoc networks, including denial-of-service attacks, flooding assaults, and unauthorised access attacks. These are only some of the types of attacks that may be detected with ELM.

Due to the lack of a pre-existing feedback error iteration calculation, this machine learning algorithm has a greater learning capacity, higher computing ability, quicker convergence, and faster training speed than other machine learning techniques.

The hypothesis is that there are N independent nodes in the network of the following form:

$$N = (x_i, y_i), i = 1...N$$
, where $x_i = [x_{i1}, x_{i2}, ..., x_{in}]^T \in H^{in}$ (1)

 $y_i = [y_{i1}, y_{i2}, \dots, y_{in}]^T \in H^{\text{out}}$, with x_i is matrix of input node. i.e. H^{out} and y_i is matrix of output nodes, i.e. H^{out} . In order to prove ELM, we need to rever the additive hidden nodes L.

ELM(x) = $\sum_{i=1}^{L} \beta_i G_i(\alpha_i.x_i + b_i)$, $\alpha_i \in H^{\text{in}}.b_i$ is bias consider node. The output weight of hidden node is $\beta_i = \beta_{i1}, \beta_{i2}, \ldots, \beta_{\text{in}}.G_i$ is the activation function of the ith hidden node's output. $\beta = \begin{bmatrix} \beta_1^T, \beta_2^T, \ldots, \beta_L^T \end{bmatrix}^T$ and $Y = \begin{bmatrix} T, y_2, \ldots, y_L^T \end{bmatrix}^T$ The goal of this machine learning training process is to determine a set of parameters that will provide an accurate representation of the training data so that nodes on the ad hoc network will undergo reliable communication. By simplifying Eq. (1) we get,

ELM(x) = $\sum_{i=1}^{L} \beta_i G_i(\alpha_i.x_i + b_i) = \gamma_i$, such that the output node matrix Y is written $Y = H\beta$. Here,

$$H = \begin{bmatrix} G(\alpha_{1}.x_{1} + b_{1}) & \cdots & G(\alpha_{L}.x_{1} + b_{1}) \\ G(\alpha_{1}... + a_{2}) & \cdots & G(\alpha_{L}.x_{2} + b_{2}) \\ \vdots & \vdots & \ddots & \vdots \\ \vdots & \ddots & \vdots \\ G(\alpha_{1}.x_{N} + b_{N}) & \cdots & G(\alpha_{L}.x_{N} + b_{N}) \end{bmatrix}$$

$$(2)$$

Here, H is the output matrix of the hidden layer. After the initialisation of a random input weight and bias of ELM, we are able to finish the ad hoc network training by identifying the solution of $H\beta = Y$. This brings the total number of steps involved in the process.

3.2 Multi-node Ad Hoc network: a probabilistic approach

In the Multi-Node Ad Hoc Network (MNAN) we use a simple approach to making decisions, and to choose nodes for reliable communication. Assuming that each node in the network is independent and nodes are uniformly distributed. The probabilistic approach can provide theoretical optimum result to choose the node. The probability of occurrence of attack (referred as an event or any intrusion) is always specified as p. Taking N votes as an example, we calculate the theoretical probability of occurrence of attack as $P = \sum_{j=\frac{N+1}{2}}^{N} C_N^j p^j (1-p)^{(N-j)}$, where C_N^j denotes that j events happened in N votes. It is

feasible to calculate the probability that an event will take place given the assumptions

that all occurrences are independent of one another and that the probabilities that the first event will take place are represented by the symbol p_1 . In other words, the probability that an event will take place may be computed given these conditions.

Since we know the probability of the ith event occurring is p_i and we have witnessed N events, we can use the method of moments to calculate its probability as

$$P = \sum_{j=\frac{N+1}{2}}^{N} C_N^j p^j \prod_{i=1}^j p_i^j (1-p)^{(N-j)}$$
(3)

The probability of occurrence of any event is to be related to the chanc of a single occurrence. This graphic clearly demonstrates that when p_i is less than half, the outcome improves as the probability of intrusion occurrence is low and vice ers. When p_i is more than half. Later in this paper we describe the proposed hybrological ELM. Algorithm as the core of our IDS and how we use the probabilistic approach in MN. Note make decisions.

3.3 Differential self-adaptation-based optimisation

In the DE method, N is the number of nodes. This the scaling factor, and c is the crossover rate. As we know the number of nodes in ad hoc network is case specific and it is not fixed, therefore we need an adaptive algor thm so that the performance at various evolutionary stages can have a large impact on F and c. Brest et al. [34] introduced a parameter adaption approach to the ose the scaling factor and crossover rate that outperforms the standard DE all orithm. There are three primary components of differential self-adaptation strategy (DSA.) which are number of nodes in network, crossover rate, and scaling factor [35].

For the ad hoc rety ork optimisation technique it is necessary to implement the fitness function in order to quantify the performance of the network in terms of metrics like as throughput, launcy, and dependability. The fitness function is a placeholder for these metrics. Another one of the parameters that has to be adjusted is the step size. The following optimisation steps are taken into account.

- 1. Minimise $f(x_i)$, where x_i is a goal matrix of input nodes of the ELM network.
- 2. As part of the DSAS procedure, the present nodes in the network are used in order to produce vector $y_{\text{adap}} = x_1 + f(x_2 x_3)$ where all nodes are mutually exclusive and $x_1 \neq x_2 \neq x_3 \neq i$.
- 3. The crossover rate is employed to create ad hoc nodes $adhoc_i$ between x_i and y_{adap} after any intrusion has taken place.
- 4. The ad hoc vector is represented as

$$adhoc_{i} = \begin{cases} y_{adap}, & \text{if}(rndreal(0, 1 < c \text{ or } i - rand_{j}) \\ x_{i}, & \text{otherwise} \end{cases}$$
 (4)

5. Consider a random real number rndreal(0,1) in the range [0,1] depending on the value of a random integer rand; that falls between the ranges [1, N]. This random real number will be in the range [0,1]. The selection operation is used to decide, on the basis of a one-to-one selection, whether of the trial node or the target node will sur-

vive until the next packet transmission. This determination is made by comparing the trial node to the target node such that

$$x_{i} = \begin{cases} y_{\text{adap}}, & \text{if} \left(f\left(y_{\text{adap}} \right) = f\left(x_{i} \right) \right) \\ x_{i}, & \text{otherwise} \end{cases}$$
 (5)

6. The objective function, $f(x_i)$, after optimisation is shown below. Throughout the course of packet transmission, f(.) and c_i are fine-tuned to optimise DE performance for each node.

$$f(x_{i,G+1}) = \begin{cases} F(x_L + \text{rand}_1 f(\text{adhoc}_i), & \text{if}(\text{rand}_2 < \tau_1) \\ f(\text{adhoc}_{i,G}), & \text{otherwise} \end{cases}$$
 (6a)

$$c_{i,G+1} = \begin{cases} \operatorname{rand}_3, & \text{if } (\operatorname{rand}_4 < \tau_2) \\ c_{i,G}, & \text{otherwise} \end{cases}$$
 (6b)

where $f\left(x_{i,G+1}\right)$ and $c_{i,G+1}$ are the function of optimate and adhoc node generation (G+1) and crossover rations in including in generation of adhoc node G+1, respectively; $\operatorname{rand}_{j}=1,2,3$ and 4 are random node numbers. The regulation of the formation of adhoc nodes and the crossover rate of nodes is accomplished by setting τ_1 and τ_2 equal to 0.1 in Eqs. (6a and 6b), respectively.

3.4 The proposed hybrid extrema learning model

The results acquired from the proposed Hybrid Extreme Learning Model (HELM) are adjusted by modifying the weights of the input variables and the hidden biases in order to attain more prevision in IDS detection. This is done in order to meet the goal of increased accuracy in IDS detection. In terms of generalisation performance, the HELM method, also mown as the hybrid extreme learning machine (ELM), is superior than the ELM approach [3]. The self-adaptive differential evolution method, the multinode probabilistic approach, and the extreme learning machine are integrated with the extreme learning machine in the recommended methodology. This is done in order to creation the network output weights. Because of this, it is possible to optimise the network input weights as well as the hidden node biases.

In the proposed HELM intrusion detection the information that is gathered may include user activity, network traffic, and system logs. Data collected from network traffic may be analysed to spot unusual patterns in that traffic, such as an increase in the number of packets coming from a certain source or heading to a specific location. The activity logs of a system may be examined in order to discover unusual occurrences, such as a rapid rise in the number of unsuccessful attempts to log in. Data on user activity may be analysed to discover unusual patterns of user behaviour, such as an abrupt rise in the amount of items that are being downloaded.

The characteristics that are extracted from the data may be utilised to portray the data in a manner that is more readily understood by the intrusion detection system. The ports that are being utilised by the source IP address and the destination IP address sort data packets that are being transmitted and extract information from network traffic data. The event type, the source and destination hosts, the time and date of the occurrence,

and any other relevant information may be retrieved from the system logs. The user's name, the names of the files that are being accessed, as well as the time and date of the access might be among the aspects that are derived from the data on the user's activity.

Once the model has been trained on the retrieved characteristics, it can be used to categorise the data as either normal or abnormal. This is done by comparing the trained model to the new data. When an anomaly is found by the model, it may be utilised to identify whether or not an intrusion has taken place based on the presence or absence of the anomaly.

To optimise the weights and biases of a neural network, a metaheuristic tec. nique known as the self-adaptive differential evolution method is used. It is a sto hast algorithm, which implies that it does not use a route that is deterministically guaranteed to lead to the desired result. Instead, it takes a haphazard approach to sea whing the space, experimenting with several permutations of weights and biase until a discovers a solution that satisfies the requirements specified. The multi-node probabilistic approach is used to the process of deriving the output weights of a round network. Therefore, first, the network is segmented into various nodes, and than, a probabilistic method is used to the task of assigning weights to the connections between the nodes.

3.4.1 Generation of the ad hoc nodes

The proposed HELM assumes the prese, ce of L hidden nodes and an activation function G_i , applied to a given nodes in n twork. Generation of the ad hoc nodes is set up as follows:

The adaptive vector adaptine includes all of the network's hidden nodes which are assigned as ad hounded vector

$$adhoc_{i} = \begin{bmatrix} x_{i,k,G}^{T}, \dots, x_{L,k,G}^{T}, y_{\text{adap}_{1,k,G}}, \dots, y_{\text{adap}_{L,k,G}} \end{bmatrix}$$

$$(7)$$

Sten 2 K 15% and output weight calculations

'it the help of the following equations, we will be able to calculate the RMSE with regare to each ad hoc vector as well as the output node matrix of the ELM network.

$$\beta_{k,G} = Y_{\text{adap}_{k,G}}.\text{adhoc}_i \tag{8}$$

$$RMSE_{k,G} = \sqrt{\frac{\sum_{i=1}^{N} \left\| \sum_{j=1}^{L} \beta_{j,G} \left(adhoc_{i,k,G}, y_{adap_{j},k,G}, x_{i} \right) - \tau_{1} \right\|}{m \times N}}$$
(9)

Then, RMSE value shows the modest positive tolerance rate. The ad hoc node vector with the lowest RMSE in the first generation of ELM is recorded as 1 and the one with the lowest RMSE is recorded as 0. All ad hoc vectors $adhoc_{i,k,G}$ produced at the G generation of ELM. The norm of the output weight is utilised as an extra criteria for the trial vector selection since it was shown in [36] that neural networks often display superior generalisation performance with smaller weights. As a result of this observation, the norm of the output weight is employed. The ad hoc node creation, crossover,

and node selection processes will continue until either the goal has been accomplished or the maximum number of learning cycles has been achieved.

3.5 Proposed HELM intrusion detection system

The following are the stages of our proposed HELM intrusion detection procedure. To serve as a standard of evaluation, we further use an ELM technique [3] for data classification. First, the raw TCP/IP dump data are processed using a data processing script to make it more accessible to computers. In the second step, "training", both proposed HELM and ELM are subjected to both "normal" data and "attacks". In the rase of binary classification, the basic characteristics correspond to the two classes of "normal" and "attack", whereas in the event of multi-class classification, the feature class correspond to "normal" and "various types of attack". The model is trained in a rig programme that can run tests as soon as the training is finished. The following steps are followed:

- 1. Consider N random nodes, L hidden nodes and G_i according function.
- 2. The individual parameter vectors for each node a initialised, with each vector containing all of the network's hidden node parameters. The three operations, i.e. ad hoc node generation, crossover, and selection of a pde, are carried out to produce the new node vector. The process is iterated until a group condition is satisfied.
- 3. Construct an ideal forecasting m_0 14 w th the highest testing accuracy by varying the type of G_i and increasing m_0 number of hidden nodes L progressively from one.
- 4. Determine the output weights β , t_{adap} and T.
- 5. We employ proposed H. LM and ELM to make predictions about the data points in the testing nodes data and compare their accuracy.

4 Results and dis ussion

The UNSW N. 15 data collection [37, 38] is used for the study of IDS. We use some criteria for assessing the efficacy of our approach. We use the detection accuracy and the detection are as our criteria to streamline the assessment process.

before optimisation, and the proposed method after optimisation in order to assess the impact that factor had on the performance of the model. The number of nodes that were contained inside the concealed layer was altered during each trial. Both the output weights of the network and the parameters of its hidden nodes were optimised with the aid of a self-adaptive differential evolution approach. The output weights of the network were calculated with the assistance of an extreme learning machine. It is quite evident that the technique that was presented has the potential to achieve a better degree of precision.

Tables 1 and 2 indicate the training and testing durations for datasets of the same size that were performed using ELM, the suggested method before optimisation, and the proposed technique after optimisation, respectively. Additionally, Table 1 shows the proposed approach before optimisation, and Table 2 shows the proposed technique after optimisation. When there is a greater amount of data being investigated, the training and testing periods for the recommended methodologies take a much longer amount

Table 1 Training time comparison

Number of testing data for Ad hoc nodes	ELM method	Proposed method before optimisation	Proposed method after optimisation
20	10.21	9.38	11.45
40	11.34	10.34	12.23
60	12.56	10.93	12.78
80	13.68	11.32	13.93
100	14.81	12.13	15.34

Table 2 Testing time comparison

Number of Training data for Ad hoc nodes	ELM method	Proposed method before optimisation	Proposed method
20	11.07	12.41	10.17
40	12.29	13.26	11.21
60	13.62	13.86	11.85
80	14.83	15.10	12.27
100	16.06	16.63	13.15

of time. The ELM methodology advances at a glacial pace if there are a bigger number of observations included into the malysis. In the end, the amount of time necessary for training and testing with the efferce methodologies, before they are optimised, takes longer than the time needed by ELM. During the course of our research, we construct a brand-new sub-data set by selecting instances at random from the master training data set. This allows us to better evaluate the results of our study. Figure 2 presents a comparison of the arrow that of time required to detect an intrusion and the level of accuracy achieved by the proposed method (both before and after optimisation). Figure 3 is a comparison chan that shows how the ELM approach compares to the proposed methodology over no of the number of ad hoc nodes and the accuracy of the proposed technique both before and after optimisation).

Ac ording to the findings, the strategy that was proposed works better than ELM did when it came to speed. The approach that was presented has the possibility of leading to better precision. When it comes to categorising network data for the purpose of intrusion detection, the findings of this comparison reveal that the strategy that was presented has a higher degree of scalability in comparison with the ELM method.

Before making a decision between ELM, the proposed approach before optimisation, and the proposed method after optimisation, the process of developing an intrusion detection system requires a comprehensive examination of the kind of intrusion that is most likely to occur. This is done before choosing between ELM, the proposed methodology before optimisation, and the proposed method after optimisation. Before deciding between ELM, the suggested technique before optimisation, and the proposed method after optimisation, this consideration has to take place. The fundamental ELM technique requires a much less amount of time to learn as compared to other methods' needed training periods. Techniques like as the user-to-root attack, on the other hand, may not create as many connections when an intrusion is found

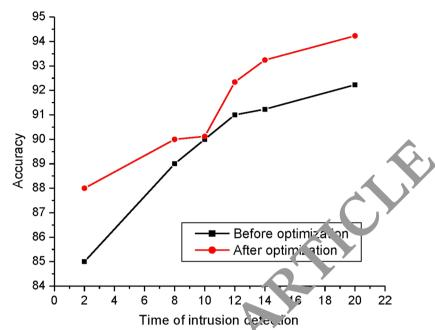


Fig. 2 Time of intrusion detection and accuracy comparison for proposed method (before optimisation and after optimisation)

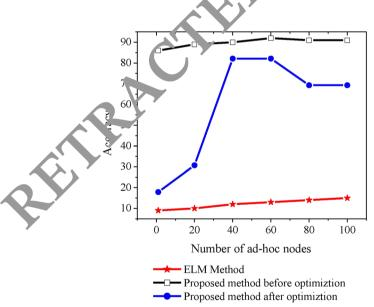


Fig. 3 Number of ad hoc nodes and accuracy comparison for proposed method (before optimisation and after optimisation) and ELM method

since they rely on the victim's weaknesses in order to get root access. On the other hand, if the attack is successful, the attacker could be able to get root access with each connection. Therefore, the precision of the detection is more important than its speed in this specific setting and scenario. The strategy that was proposed would be the most efficient one that is now available for spotting attacks of this kind.

The root mean square error (RMSE) is a useful metric for determining how accurate an optimisation technique is when applied to ad hoc nodes. When the RMSE is smaller, it means that the optimisation method has discovered a solution that is more optimal. Another important measure to consider is the difference in the number of ad hoc nodes that were formed before and after optimisation. If there is a greater number of ad hoc nodes in a network, it suggests that the network is more resilient and is able to manage a greater volume of traffic. A smaller RMSE suggests that the optimisation process has located a more optimal solution. A more resilient network that is able to accommodate more traffic and has a higher number of ad hoc nodes is indicated by that ne work. Therefore, it is possible to quantify the efficacy of the optimisation technique and the resilience of the network by combining the root mean squared error (RMSE) with the number of ad hoc nodes.

In addition, using the IoT network as a starting point, we evaluated the performance in terms of the ad hoc nodes that were established and calculated the pMSE with the methodology that was proposed. A comparison of the RMSE to the ad hoc nodes that were produced using the recommended technique before the optimisation was carried out is shown in Fig. 4. Figure 5 presents a comparison of the KMSE and ad hoc nodes that were constructed (after optimisation) using the approach that was provided.

5 Conclusion

The subject of intrusion detection is one that is experiencing tremendous growth now as a result of the rising number of adividuals who use the internet on a daily basis and the expansion of network-based services. Because of its capacity to automatically identify intrusions by users who are not permitted to access the current computer system, an intrusion detection system, commonly known as IDS which has emerged as an important component and strategy for the security of computer networks. One of the first states that are advised by this research is the utilisation of given

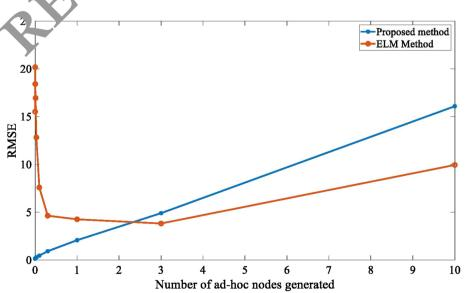


Fig. 4 Comparison of RMSE versus Ad hoc nodes generated (before optimisation) using proposed method

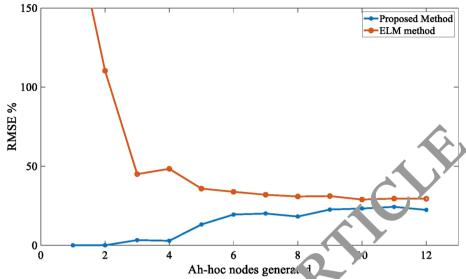


Fig. 5 Comparison of RMSE versus Ad hoc nodes generated (after optimistrion) using proposed method

computational approaches in intelligent. T in rusion detection systems. The ELM method makes use of a technique that gener, les random results in order to pick the input parameters. The method-based in rusion detection system that has been shown here would become trained by making use of data that has been acquired while being monitored by a gateway. One of our objectives for the foreseeable future is to evaluate the training speed and decent on accuracy of different techniques by incorporating them into a smart gateway. It augmenting the model with a multi-layer-based intrusion detection system.

Abbreviations

MNAN Multi-node Ad Hoc network
HELM Hyorid extreme learning model
DSAS Description of the second strategy
PS Particle swarm optimisation
SVM Support vector machine

NSL-KDL Network security laboratory-knowledge discovery in databases

SOM Self-organising map BP Back propagation

CNN Convolutional neural networks IDS Intrusion detection system

DE-ELM Differential evolutionary-extreme learning machines

KDD Knowledge discovery
ICS Industrial control systems

Author contributions

BL contributed to this manuscript in full.

Funding

No funding received.

Availability of data and materials

Data sharing not applicable to this article as no datasets were generated or analysed during the current study.

Declarations

Competing interests

The author declares that there is nothing to declare.

Received: 23 June 2023 Accepted: 22 August 2023 Published: 28 August 2023

References

- K. Ilgun, R.A. Kemmerer, P.A. Porras, State transition analysis: a rule-based intrusion detection approach. IEEE Trans. Softw. Eng. 21(3), 181-199 (1995)
- S.T. Ikram, A.K. Cherukuri, Improving accuracy of intrusion detection model using PCA and optimized SVM CIT. J. Comput. Inf. Technol. 24(2), 133-148 (2016)
- J. Anderson, Computer security threat monitoring and surveillance (1980), http://csrc.nist.gov/publications/history/
- G.B. Huang, Q.Y. Zhu, C.K. Siew. Extreme learning machine: a new learning scheme of feedforward neural in Proceedings of International Joint Conference on Neural Networks (IJCNN2004), vol. 2, pp. 985–990
- G.B. Huang, Q.Y. Zhu, C.K. Siew, Extreme learning machine: theory and applications. Neurocomputing 489-501 (2006)
- S. Espana-Boguera, F. Zamora-Martínez, M.J. Castro-Bleda, et al. Efficient BP algorithms for coneral feedorward neural networks, in International Work-Conference on the Interplay Between Natural and Artificial Co anut ition (Springer Berlin Heidelberg, 2007), pp. 327-336
- regate traffic. IEEE/ACM Trans. G. Thatte, U. Mitra, J. Heidemann, Parametric methods for anomaly detection in a Netw. 19(2), 512-525 (2011)
- M. Qin and K. Hwang. Frequent episode rules for internet anomaly detection, 1 Proceedings of the Network Computing and Applications, Third IEEE International Symposium. (IEEE Computers) Washington, 2004), pp. 161–168
- X. He, C. Papadopoulos, J. Heidemann, U. Mitra, U. Riaz, Remote detection of attleneck links using spectral and statistical methods. Comput. Netw. 53, 279-298 (2009)
- 10. W.W. Streilein, R.K. Cunningham, and S.E. Webster. Improved detection of tow-profile probe and denial-of-service attacks, in Proceedings of the 2001 Workshop on Statistical and Machine Learning Techniques in Computer Intrusion Detection, (2001)
- 11. C. Cortes, V. Vapnik, Support-vector networks. Mach. Lean. 20, 173-297 (1995)
- 12. G.-B. Huang, D.H. Wang, Y. Lan, Extreme learning prachines. Survey. Int. J. Mach. Lean. Cyber. **2**(2), 107–122 (2011)

 13. R. Storn, K. Price, Differential evolution—a simple and efficient heuristic for global optimization over continuous spaces. J Glob Optim 11(4), 341-359 (2004)
- 14. J. Ilonen, J.I. Kamarainen, J. Lampinen, Differential ever ution training algorithm for feedforward neural networks. Neural Process Lett 17, 93-105 (2003)
- 15. B. Subudhi, D. Jena, Differential evolution and levenberg marquardt trained neural network scheme for nonlinear system identification. Neural Proce Lett **2**1, 285–296 (2008)
- 16. Q.-Y. Zhu, A.-K. Qin, P.-N. Suganthan, Juang, Evolutionary extreme learning machine. Pattern Recog 38(10), 1759-1763 (2005)
- 17. S. Mukkamala, A. Sung-Detecing denial of service attacks using support vector machines, in Proceedings of the 12th IEEE International Conference or Fuzzy Systems, (2003)
- 18. M. Luo, L. Wang H. Z. rig, ... chen, A research on intrusion detection based on unsupervised clustering and support vector machine, in Information and Communications Security, ser. Lecture Notes in Computer Science, ed. by S. Qing, D. Gollmann, . Zh. (Springer, Heidelberg, 2003), pp.325-336
- 19. D. Kim J. Park, Net, ork-based intrusion detection with support vector machines, in Information Networking, ser. Lectar No.es if Computer Science. ed. by H.-K. Kahng (Springer, Heidelberg, 2003), pp.747–756
- ا عام العام on lesearc (in Security & Privacy, (1991)
- Nagrammai, M. Hemalatha, Effective approach toward intrusion detection system using data mining techniques. Egy. c. Inf. J. **15**(1), 37–50 (2014)
- 22. S. Powers, J. He, A hybrid artificial immune system and self organising map for network intrusion detection. Inf. Sci. **178**(15), 3024-3042 (2012)
- 23. T. Vuong, G. Loukas, D. Gan, A. Bezemskij, Decision treebased detection of denial of service and command injection attacks on robotic vehicles, in Proceedings of the IEEE International Workshop on Information Forensics & Security, (2016)
- L. Hui, X. Guan, X. Zan, H. Zhao, Network Intrusion detection based on support vector machine, in Proceedings of the International Conference on Management & Service Science, (2009)
- 25. C. Cheng, W. Tay, G. Huang, Extreme learning machines for intrusion detection, in Proceedings of the International Joint Conference on Neural Networks, (2012)
- 26. A. Zewairi, S. Almajali, A. Awajan, Experimental evaluation of a multi-layer feed-forward artificial neural network classifier for network intrusion detection system, in Proceedings of the International Conference on New Trends in Computing Sciences, (2018), pp 167-172
- 27. V. Vapink, The Nature of Statistical Learning Theory, (NewYork, 1995)
- 28. W. Shang, S. Zhang, M. Wan, P. Zeng, Modbus/TCP communication anomaly detection algorithm based on PSO-SVM. Acta Electron. Sin. 490-491(11), 1745-1753 (2013)
- 29. D. Wu, Z. Chen, W. Li, A novel intrusion detection model for a massive network using convolutional neural networks. IEEE Access 6, 50850-50859 (2018)
- 30. M. Ramadas, S. Ostermann, B. Tjaden, Detecting anomalous network traffic with self-organizing maps, in Lecture Notes in Computer Science, (2003), pp. 36-54
- 31. J. Fossaceca, T. Mazzuchi, S. Sarkani, MARK-ELM: application of a novel multiple kernel learning framework for improving the robustness of network intrusion detection. Expert Syst. Appl. 42(8), 4062-4080 (2015)

- 32. Y. Yu, S. Kang, H. Qiu, A new network intrusion detection algorithm: D. ROS-ELM, in *IEEJ Transactions on Electrical* and Electronic Engineering, (2018)
- 33. S. Huang, W. Chen, J. Li, Network intrusion detection oa. of on extreme learning machine and principal component analysis, J. Jilin Univ. (2017)
- 34. R. Storn, K. Price, Differential evolution-a simple. Identicant heuristic for global optimization over continuous spaces. J. Global Optim. 11, 341-359 (1997)
- 35. J. Brest, S. Greiner et al., Selfadapting cor un parameters in differential evolution: a comprehensive study on numerical benchmark problems. IEEE Trans Con., vt. 10, 646–657 (2006)
- 36. G.-B. Huang, L. Chen, C.K. Siew, Un /ersal approximation using incremental constructive feedforward networks with random hidden nodes. IEEE Trans loural N :tw **17**(4), 879–892 (2006)

 37. N. Moustafa, J. Slay, The evaluation of suction and y detection systems: statistical analysis of the UNSW-NB15
- data set and the comparisor with Standard St

Publisher's N te

Springer Nature remain eutral with regard to jurisdictional claims in published maps and institutional affiliations.

Submit your manuscript to a SpringerOpen® journal and benefit from:

- ► Convenient online submission
- ► Rigorous peer review
- ► Open access: articles freely available online
- ► High visibility within the field
- ► Retaining the copyright to your article

Submit your next manuscript at ▶ springeropen.com