REVIEW Open Access

Facilitating small group learning in the health professions



Annette Burgess^{1,2*}, Christie van Diggele^{2,3}, Chris Roberts^{1,2} and Craig Mellis⁴

Abstract

There is now good evidence that small group teaching provides a fruitful academic environment, which optimises learning, particularly in the healthcare setting, and especially when compared to lectures. An individual student's understanding of knowledge is increased when they are able to actively compare and build on their own understanding in conjunction with their peers. Small group teaching provides opportunities for learners to work collaboratively, and promotes team-building skills – skills that are essential to work within healthcare settings. The aim of this paper is to provide health professional students and early career health professionals involved in peer and near peer teaching, with an overview of approaches and tips to improve learner engagement when facilitating small groups.

Keywords: Small group learning, Team building skills, Facilitation, Peer assisted learning, Health professional students

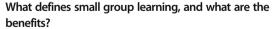
Background

Health professional education occurs in a variety of contexts, including those within university, hospital, community-based and clinical settings. Curricula activities at the university target development of students' knowledge of the basic sciences of healthcare (such as physiology, pathology, and anatomy), which are then integrated into the clinical setting, thus contextualising this knowledge. The clinical setting also plays a crucial role in developing students' clinical skills, communication skills, and professionalism. The clinical application of the basic sciences also occurs in case scenario based small group teaching methods, such as problem based learning (PBL), Team-based learning (TBL), Case based learning (CBL), in the university setting [1-7]; and communication skills, clinical skills, and procedural skills teaching in the clinical, patient-based setting [8, 9]. Compared to lecture based teaching, these small group methods provide a more fruitful

academic environment, and maximise student learning [10], and remain the preferred approach to pedagogy in health professional education [5].

An individual student's understanding of knowledge is increased when they are able to actively compare and build on their own understanding in conjunction with their peers [11–16]. Small group teaching provides opportunities for learners to work collaboratively with their peers, and promotes team building skills – skills that are essential to working within healthcare settings [17, 18]. However, all learning experiences are only as effective as the students' engagement with them. While some small group learning experiences are inviting and supportive, others may impede efforts to learn [19]. The aim of this paper is to provide health professional students and early career health professionals involved in peer and near peer teaching, with an overview of approaches and tips to improve learner engagement when facilitating small groups.

Full list of author information is available at the end of the article



The suggested ideal group size for small group learning is between five and eight people, with six often being considered 'optimal' [20, 21]. However, small group



© The Author(s). 2020 **Open Access** This article is licensed under a Creative Commons Attribution 4.0 International License, which permits use, sharing, adaptation, distribution and reproduction in any medium or format, as long as you give appropriate credit to the original author(s) and the source, provide a link to the Creative Commons licence, and indicate if changes were made. The images or other third party material in this article are included in the article's Creative Commons licence, unless indicated otherwise in a credit line to the material. If material is not included in the article's Creative Commons licence and your intended use is not permitted by statutory regulation or exceeds the permitted use, you will need to obtain permission directly from the copyright holder. To view a copy of this licence, visit http://creativecommons.org/licenses/by/4.0/. The Creative Commons Public Domain Dedication waiver (http://creativecommons.org/publicdomain/zero/1.0/) applies to the data made available in this article, unless otherwise stated in a credit line to the data.

^{*} Correspondence: Annette.burgess@sydney.edu.au

¹The University of Sydney, Faculty of Medicine and Health, Sydney Medical School - Education Office, The University of Sydney, Sydney, NSW 2006, Australia

²The University of Sydney, Faculty of Medicine and Health, Sydney Health Professional Education Research Network, The University of Sydney, Sydney, Australia

learning is not defined by the number of participants, and should not be confused with a lecture to small groups. In order for the lesson to be classed as a small group learning experience it must involve three key elements [22]: active participation, 'face-to-face' contact between participants, and purposeful activities. When implemented with all three elements in play, the small-group context offers many benefits, and enhances students' learning experiences in many ways. For example, small group learning has the potential to: [15, 16, 21, 23]

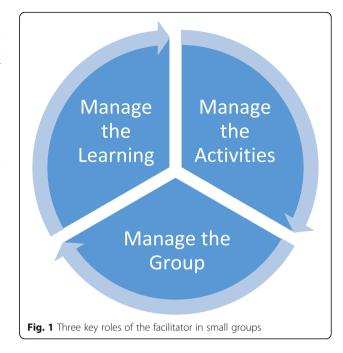
- Help address gaps in student knowledge
- Encourage self-directed learning
- Allow students to engage with a range of perspectives from their peers
- Allow students to test their ideas and attitudes with their peers
- Promote a willingness for students to share their ideas
- Provide opportunities for students to give and receive feedback
- Help students to develop skills in critical thinking and problem solving
- Help students to develop communication, teamwork and leadership skills.

What is the role of the facilitator in small group teaching?

Rather than being facilitator centred, small group teaching is designed to be learner focused [24]. Actively involving students in learning leads to increased interest, teamwork ability, improvement in self-directed learning and better retention of knowledge and skills [23, 24]. There are three main happenings (Fig. 1) that small group facilitators must manage simultaneously: the group, the activities and the learning [25, 26].

The role of the facilitator is to 'facilitate' the learning: lead the discussion, ask open-ended questions, guide the process and ensure active participation from students [26]. However, a range of roles may need to be adopted in order to respond to the way small groups function and interact. During a small group teaching session, the facilitator's specific roles include:

- Setting clear goals at the start of the session
- Facilitating the session and ensuring it runs on time
- Maintaining the flow of content, ensuring a logical sequence of learning, and provision of stimulating material and questions
- · Questioning students to check their understanding
- Encouraging students to ask questions throughout the session
- Clarifying areas that may cause misunderstanding or confusion for students



- Providing effective feedback
- Managing the group dynamics, including resolving conflict and unprofessional behaviour
- Critical reflection and lesson evaluation at the conclusion of the teaching session.

Small group interaction

There is a need to understand the internal dynamics of the group and how to manage different learners. Tuckman's (1965) framework provides a useful way of thinking about the ways in which group dynamics develop over time [26, 27]. According to Tuckman, there are five key phases in small group team development:

- 1. *Forming* the initial formation of a group. Facilitators are responsible for facilitating introductions, implementing ice-breaker tasks, explaining the activities and purpose of the group.
- Norming ideas are shared within the group and rules are developed. The facilitator is responsible for encouraging everyone to participate, clarifying ground rules, and ideas/suggestions the group may have regarding the process.
- Storming the group actively tries to perform the task, however some conflict may arise within the group. The facilitator assists by moderating conflicts and clarifying ideas.
- 4. *Performing* the group starts to form a team approach to performing the set tasks. The facilitator keeps the group focussed.
- 5. *Closure* includes 'adjourning' after each session, or, 'mourning', when a group has successfully

worked together, completed their tasks and dissolves (the final stage).

Strategies to consider as a facilitator

Initially, an appropriate culture needs to be established within the group [26]. In getting started, the facilitator should contribute to the creation of a positive and comfortable learning environment by:

- Ensuring the room is set up appropriately (consider seating, noise, privacy)
- Planning effective introductions ('ice breakers')
- Outlining expectations and ground rules (e.g. maintaining confidentiality)
- Learning and using the students' names
- Discussing and assigning roles and responsibilities to group members (eg. timekeeper; scribe)
- Determining the learning needs of individuals by asking questions or observing performance, and gaining and understanding of the learner's level of knowledge and skills.

Strategies that foster interactions between learners include: buzz groups, where students are given an opportunity to discuss a topic for a specific amount of time; role play/simulation; creation of a poster/drawing; and break out activities [26]. As demonstrated by comparing Fig. 2 with Fig. 3, using different forms of questioning to shift the students' focus helps to facilitate discussion and promote interaction [26, 28]. In Fig. 2, the small group is not working. This is a 'lecture' with no interaction between learners. In Fig. 3, the small group is working well, with lots of interaction between learners and the

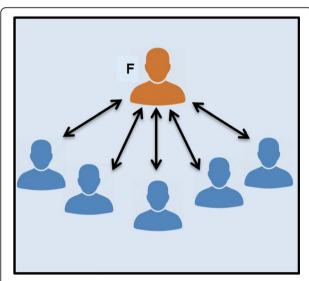


Fig. 2 Didactic interactions between the facilitator (F) and individual learners. (Adapted from McKimm & Morris, 2009) [26]

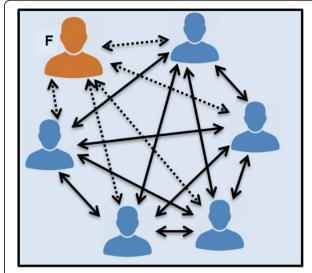


Fig. 3 Multiple, active interaction between the facilitator (F), individual learners and their peers. (Adapted from McKimm & Morris, 2009) [26]

facilitator, but the facilitator does not have a dominant role (i.e. they are facilitating).

Questioning in small group teaching

The use of frequent questions in small group facilitation helps to create a learner-centred approach to learning. This allows the facilitator to gain an understanding of the learning needs of individual students, enabling them to pitch their response and interactions at an appropriate level [29]. The use of questioning promotes clinical reasoning, encourages reflection, and enables the facilitator to monitor the learners' progress. For example, the use of closed questions requires only a single answer, while the use of open questions requires the learner to combine pieces of information and formulate an answer [30, 31]. Different questioning strategies promote different responses, stimulating deeper thinking, reflection and discussion. Some examples of questioning strategies include:

Evidence: 'What evidence is there to support that?' **Clarification:** 'Can you explain what that means?' **Explanation:** 'Why do you think that would be the case?'

Linking: 'How does this idea support what we mentioned earlier on?'

Hypothetical: 'What would happen if?'

Summary and synthesis: 'What are we still uncertain about?'

The appropriate use of questions has the capacity to arouse curiosity, and encourage critical thinking [31]. Importantly, questions can assist the facilitator in

assessing the extent of students' knowledge, and also helps the student to identify their own knowledge gaps. Figure 4 suggests how the use of questions can help promote synthesis of information.

Generally, there are three types of questions [31]:

- 1) Yes/No questions: basic form of questioning, very simple and does not stretch the learner.
- 2) *Closed questions:* there is a specific answer, enabling the questioner to check the knowledge of the learner, but not their level of understanding.
- 3) Open questions: there is generally no 'right' answer. Allows the questioner to probe further asking 'why' and 'how' type questions. This requires a good understanding of the topic, thinking skills, and problem solving.

In some circumstances, it can be useful to employ the technique of "Pose; Pause; Pounce" (Fig. 5) [31]. After questioning a learner, it is important to pause to allow the learner to register what you are asking, and to think about their response. It is important to allow for this silence and not jump in to rephrase the question immediately, or answer the question yourself [31].

Facilitator reflection

Critical reflection is considered an essential step to effective education in healthcare, and should be practiced by facilitators [31]. This involves thinking about the facilitation strategies used, how well they worked, if lesson goals were met, and how the teaching session can be improved in future [25]. Some examples of reflective questions include [31]:

- What went well during the lesson?
- What can be improved?
- Did the lesson cover the learning objectives I set at the start of the lesson?
- Was my questioning technique effective?

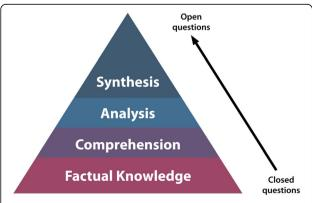


Fig. 4 The use of open questions promotes synthesis of information

- How well did I engage learners?
- Where can I improve next time?

Gaining feedback from learners can also assist in self-reflective practices [31]. This can be done verbally, by asking "what were the key messages" from the session, and what areas were "confusing" or "least well understood"? Additionally, written feedback may be sought. Having a peer observe facilitation provides another great source of feedback [24]. Tips for receiving feedback include: [26]

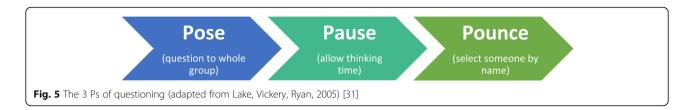
- \circ Be open to the feedback being given as it is intended to be helpful
- $^{\circ}$ Avoid instantly dismissing feedback that does not match self-reflection
- Avoid becoming defensive instead engage in constructive discussion
- Ask for specific examples to explain the feedback being given.

Resolving common problems in small group facilitation

Although small group teaching offers many advantages, it may pose some difficulties and limitations for the facilitator and students. Group problems commonly stem from [19, 26, 32]:

- Students being reluctant to engage in discussion with each other
- Students are not prepared for small group activities
- Individual 'free riders' failing to contribute (may be shy or disinterested)
- Individual students dominating discussion or being disruptive
- Attention being directed towards the facilitator, who is expected to provide answers
- Facilitator's questions don't go beyond the level of recall
- Facilitator's lack of attempt to get students to answer their own questions
- Facilitators providing insufficient/poor feedback
- Facilitators talking too much, lecturing rather than facilitating.

The facilitator should reflect on why the problem is occurring, what can be done differently to help overcome the problem, and how accountability for success can be shared with the student group [32]. Depending on the specific problem with the group dynamics, sometimes identifying the problem and sharing this perception with the group may prompt the group to solve the problem. However, specific and appropriate strategies may be needed. For example:



Individual dominant students: summarise points and divert the discussion to others; indicate time pressure; give the group specific tasks.

Quiet students: give them time to respond; divide the group into pairs for a task; positively reinforce any contribution.

Attention being directed towards the facilitator: build on students' responses to a limited extent by sharing clinical experiences or provide a clinical context where appropriate to heighten the relevance of the topic.

Students receiving insufficient feedback: schedule a time for student feedback throughout the session, or afterward.

Students attending unprepared for small group activities: ensure student accountability to their team members by including short tests at the beginning of class, which may also help to prevent late arrivals [32].

Conclusion

Small group teaching can be very rewarding, for both the learners and facilitators. However, successful small group facilitation requires appropriate facilitation methods to encourage active and purposeful participation, and enhance student learning. The facilitator's role is crucial in encouraging the learners to interact with the content, and with their peers. Self-reflective practices and the use of feedback provide a valuable means to improve small group facilitation skills.

Take-home message

- Ensure small group activities remain learner-centred, with active participation and purposeful activities.
- Pay attention to group dynamics to ensure achievement of tasks and effective group work.
- Use open questions to encourage clinical reasoning, and monitor learners' progress.
- Reflect on teaching experience, and gain feedback from participants.

Abbreviations

PBL: Problem based learning; TBL: Team-based learning; CBL: Case based learning

Acknowledgements

The authors have no acknowledgements to declare.

About this supplement

This article has been published as part of BMC Medical Education Volume 20 Supplement 2, 2020: Peer Teacher Training in health professional education. The full contents of the supplement are available online at URL. https://bmcmedicaleducation.biomedcentral.com/articles/supplements/volume-20-supplement-2.

Authors' contributions

AB, CVD and CM contributed to the drafting and writing of the manuscript. AB, CVD, CR, CM contributed to critical review of the manuscript. All authors read and reviewed the final version of the manuscript. The author(s) read and approved the final manuscript.

Funding

No funding was received.

Availability of data and materials

Not Applicable.

Ethics approval and consent to participate

Not Applicable.

Consent for publication

Not Applicable.

Competing interests

The authors have no competing interests to declare.

Author details

¹The University of Sydney, Faculty of Medicine and Health, Sydney Medical School - Education Office, The University of Sydney, Sydney, NSW 2006, Australia. ²The University of Sydney, Faculty of Medicine and Health, Sydney Health Professional Education Research Network, The University of Sydney, Sydney, Australia. ³The University of Sydney, Faculty of Medicine and Health, The University of Sydney, Sydney, Australia. ⁴The University of Sydney, Faculty of Medicine and Health, Sydney Medical School, Central Clinical School, The University of Sydney, Sydney, Australia.

Published: 3 December 2020

References

- Burgess A, McGregor D, Mellis C. Applying guidelines in a systematic review of team-based learning in medical schools. Acad Med. 2014;89(4):678–88.
- Dolmans D, Michaelsen L, Van Merrienboer J, Van der Vleuten C. Should we choose between problem-based learning and team-based learning? No, combine the best of both worlds! Med Teach. 2015;37:354–9.
- Reimschisel T, Herring AL, Huang J, Minor TJ. A systematic review of the published literature on team-based learning in health professions education. Med Teach. 2017;39(12):1227–37.
- Fatmi M, Hartling L, Hillier T, Campbell S, Oswald AE. The effectiveness of team-based learning on learning outcomes in health professions education: BEME guide no. 30. Med Teach. 2013;35(12):e1608–24.
- Kilgour JM, Grundy L, Monrouxe LV. A rapid review of the factors affecting healthcare students' satisfaction with small-group, active learning methods. Teach Learn Med. 2016;28(1):15–25.
- Polyzois I, Claffey N, Mattheos N. Problem-based learning in academic health education. A systematic literature review. Eur J Dent Educ. 2010;14: 55–64.
- 7. Thistlethwaite JE, Davies D, Ekeocha S, Kidd JM, MacDougall C, Matthews P, Purkis J, Clay D. The effectiveness of casebased learning in health

- professional education. A BEME systematic review: BEME guide no. 23. Med Teach. 2012;34(6):e421–44.
- Fox M, Winship C, Williams W, Leaf S, Boyd L, McKenna L, Williams B. Peerassisted teaching and learning in paramedic education: a pilot study. Int Paramed Pract. 2015;5:22–8.
- Ramni S, Leinster S. AMEE guide no. 34: teaching in the clinical environment. Med Teach. 2008;30:347–64.
- Ozgonul L, Alimoglu MK. Comparison of lecture and team-based learning in medical ethics education. Nurs Ethics. 2019;26(3):903–13. https://doi.org/10. 1177/0969733017731916.
- Topping KJ. The effectiveness of peer tutoring in further and higher education: a typology and review of the literature. High Educ. 1996;32(3): 321–45.
- 12. Ten Cate O, Durning S. Dimensions and psychology of peer teaching in medical education. Med Teach. 2007;29(6):564–52.
- Hurley KF, McKay DW, Scott TM, James BM. The supplemental instruction project: peer devised and delivered tutorials. Med Teach. 2003;25:404–7.
- 14. Burgess A, McGregor D. Peer teacher training for health professional students: a systematic review of formal programs. BMC Med Educ. 2018;18:264.
- Burgess A, Roberts C, van Diggele V, Mellis C. Peer teacher training program: interprofessional and flipped learning. BMC Med Educ. 2017;17:239.
- Burgess A, van Diggele C, Mellis C. Faculty development for junior health professionals. Clin Teach. 2018;15:1–8.
- Englander R, Cameron T, Ballard AJ, Dodge J, Bull J, et al. Toward a common taxonomy of competency domains for the health professionals and competencies for physicians. Acad Med. 2013;88:1088–94.
- Meo SA. Basic steps in establishing effective small group teaching sessions in medical schools. Pak J Med Sci. 2013;29(4):1071–6.
- Kitchen M. Facilitating small groups: how to encourage student learning. Clin Teach. 2012;9(1):3–8.
- Exley K, Dennick R. Small group teaching: tutorials, seminars and beyond. Abingdon: Routledge Falmer; 2004.
- 21. Jaques D, editor. Learning in groups: a handbook for improving group work. 3rd ed. Oxford: Routledge; 2004.
- 22. Newble D, Cannon R. A handbook for medical teachers. 4th ed. Dordrecht: Kluwer Academic Publishers; 2001.
- 23. Huggett N, Jeffries WB. An introduction to medical teaching. Netherlands: Springer; 2014. https://doi.org/10.1007/978-94-017-9066-6.
- Nasmith L, Daigle N. Small-group teaching in patient education. Med Teach. 1996;18(3):209–11.
- Sweet J, Huttly S, Taylor I. Effective learning and teaching in medical, dental and veterinary education. London: Kogan Page Limited; 2013.
- 26. McKimm J, Morris C. Small group teaching. Br J Hosp Med. 2009;70(11):654-7.
- Tuckman BW. Developmental sequence in small groups. Psychol Bull. 1965; 63:384–99.
- 28. Jacques D. The tutors' job. In: Jacques D, editor. Learning in groups. 3rd ed. London: Kogan; 2000. p. 155–80.
- Watts M, Pedrusa H. Enhancing university teaching through effective use of questioning. Birmingham: SEDA; 2006.
- Douglas CK, Hosokawa MC, Lawler FH. Learning in the clinical setting. In: A practical guide to clinical teaching in medicine. New York: Springer; 1988. p. 7–18.
- Lake FR, Vickery AW, Ryan G. Teaching on the run tips 7: effective use of questions. Med J Aust. 2005;182(3):126–7.
- 32. Edmunds S, Brown G. Effective small group learning: AMEE guide no.48. Med Teach. 2010;32:715.

Publisher's Note

Springer Nature remains neutral with regard to jurisdictional claims in published maps and institutional affiliations.

Ready to submit your research? Choose BMC and benefit from:

- fast, convenient online submission
- thorough peer review by experienced researchers in your field
- rapid publication on acceptance
- support for research data, including large and complex data types
- gold Open Access which fosters wider collaboration and increased citations
- maximum visibility for your research: over 100M website views per year

At BMC, research is always in progress.

Learn more biomedcentral.com/submissions

