
# RESEARCH





Effects of adverse childhood health experiences on cognitive function in Chinese middle-aged and older adults: mediating role of depression

Gaoling Wang<sup>1†</sup>, Yuqin Zhou<sup>1†</sup>, Jing Duan<sup>1</sup>, Qianqian Kan<sup>1</sup>, Zhaopeng Cheng<sup>1</sup> and Shaoliang Tang<sup>1\*</sup>

# Abstract

**Background** Adverse childhood experiences are critical factors in depression and cognitive decrease, but the effect of adverse childhood health experiences (ACHEs) on cognitive function and the role of depression have not been fully studied.

**Methods** Data were taken from the China Health and Retirement Longitudinal Study (CHARLS) of 2014 and 2018. This study used indicators of situational memory ability and mental status to measure cognitive capacity. Besides analyzing the different types of ACHEs, scores for ACHEs were calculated to represent the severity of ACHEs. The Center for Epidemiologic Studies Depression Scale (CES-D) was used to assess depression. The analysis of this study employed two different analytical strategies in order to examine the mediated effects of depression. We used Sobel's test and Baron and Kenny's causal step approach, which utilized a generalized least squares regression model. Furthermore, a logistic regression model was used to evaluate the robustness of the Karlson-Holm-Breen (KHB) approach.

**Results** In this study, 6301 individuals who met the requirements of the study were included. We found that being confined to bed (ACHE3) ( $\beta$ =-0.3846, p=0.022) in childhood had a negative impact on cognitive function. Similarly, ACHEs had a negative effect on cognitive function ( $\beta$ =-0.0819, p=0.090). And after the depression had been introduced into the model, the regression coefficient of ACHEs on cognitive function was no longer significant ( $\beta$ =-0.0170, p=0.727). The Sobel test showed that for ACHE3, the mediated proportion of the total effect of depression was 36.92%. While for ACHEs, the proportion of the mediated effect of depression was 70.11%. Finally, a robustness test of the mediating effect using the KHB method revealed that the mediating effect still existed. Further, based on different gender, age, and educational levels, the heterogeneity test indicated that the relationship between ACHEs and cognitive function and mediating effects of the depression were different as well as passing the robustness test of the interaction.

<sup>†</sup>Gaoling Wang and Yuqin Zhou contributed equally to the work and share the first authorship.

\*Correspondence: Shaoliang Tang 280098@njucm.edu.cn

Full list of author information is available at the end of the article



© The Author(s) 2023. **Open Access** This article is licensed under a Creative Commons Attribution 4.0 International License, which permits use, sharing, adaptation, distribution and reproduction in any medium or format, as long as you give appropriate credit to the original author(s) and the source, provide a link to the Creative Commons licence, and indicate if changes were made. The images or other third party material in this article are included in the article's Creative Commons licence, unless indicated otherwise in a credit line to the material. If material is not included in the article's Creative Commons licence and your intended use is not permitted by statutory regulation or exceeds the permitted use, you will need to obtain permission directly from the copyright holder. To view a copy of this licence, visit http://creativecommons.org/licenses/by/4.0/. The Creative Commons Public Domain Dedication waiver (http://creativecommons.org/publicdomain/zero/1.0/) applies to the data made available in this article, unless otherwise stated in a credit line to the data.

Page 2 of 16

**Conclusion** The decline in cognition had been shown to be correlated with ACHEs and depression mediated this relationship. Positive interventions might help to improve cognitive performance in individuals suffering from ACHEs and depression.

Keywords Adverse Childhood Health Experiences, Cognitive function, Depression, Middle-aged and older adults

# Introduction

The cognitive function of an individual is one of the most significant indicators of health [1]. Normal aging is accompanied by cognitive decline, and severe cognitive decline even results in mild cognitive impairment (MCI) [2]. As defined by Peterson in 1999, mild cognitive impairment (MCI) is a state that occurs between normal aging and dementia. It can be referred to as a transitional state between both types of disorders [3]. Indeed, the typical feature of the onset of dementia is MCI, which is one of the most prominent burdens of an aging population.

With the aging of the worldwide population, the number of people who suffer from dementia is predicted to increase to 82 million by 2030 and almost double by 2050 worldwide [4]. According to the data reported in the China Census Yearbook, China has 260 million people over 60 years old, accounting for 18.7% of the total population of 1.4 billion in 2019 [5]. Meanwhile, nearly 15.07 million people with dementia are aged 60 years and above in China, and this number accounts for approximately 25.5% of the entire population with dementia worldwide [6]. The number of people with dementia in China is already the highest in the world [7]. The study revealed that the incidence, mortality, and disabilityadjusted life year (DALY) rates of dementia in the Chinese population in 2019 tended to increase with age and had increased by more than 150% each year for the past three decades [8].

A number of factors contribute to cognitive decline, including education level [9, 10], socioeconomic status (SES) [11, 12], and chronic illnesses, such as strokes [13] and diabetes [14]. Recently, a growing number of studies have begun to focus on early life experiences, which appear to be associated with dementia and cognitive impairment in later life [15]. Based on the life-course perspective, it is considered that early life experiences are of great significance. Actually, there is no denying that early exposure plays out in adulthood, and it does not need to be physical for these early experiences to have an impact on later life health [16, 17], and this implies that early life experiences are associated with psychological changes that have a lasting effect on health in later life. Also, due to the particular sensitivity of cognitive function during childhood to environmental factors, such changes can also have a lasting impact on the quality of life throughout life [18]. In addition, according to the cumulative advantage/disadvantage theory, risk exposure over the course of a lifetime is cumulative, and disadvantages experienced at different points in time may have an impact on later health problems [19]. Even so, the majority of existing research had focused on the effects of adverse childhood experiences (ACEs) which included childhood abuse, poverty, or dysfunctional family functioning on adult health. For example, researchers have demonstrated that any adversity suffered during childhood has been associated with a wide range of health outcomes in adulthood, such as depression [20-23], immune dysfunction [24], cardiovascular disease [25-28], and disturbances in sleep [29]. Several studies have examined adverse childhood health status as well, suggesting that childhood health status remains a significant factor in functional health trajectories in old age [30]. A study conducted from The China Health and Retirement Longitudinal Study (CHARLS) in 2011 confirmed the existence of a significant link between the health of Chinese children and their adult health. A study for 7 598 Chinese adults over 45 found that caring for their childhood was critical to their health later in life [31]. However, in our review, there were no studies that included adverse experiences due to health problems in adverse childhood experiences (ACEs) and much less evidence of the impact of these childhood experiences on cognitive health in adults. We have proposed that adverse childhood health experiences (ACHEs) stand for poor health condition and the adverse experiences that result from health condition in childhood based on the definition of ACEs which stands for multiple adverse events that happened in childhood [32, 33]. In our study, we thought that this concept might be applied to health-related adverse childhood experiences (ACEs). At the same time, we proposed the following question: Do ACHEs affect cognitive function in Chinese middle-aged and older people?

Additionally, a substantial amount of research has been conducted on the relationship between ACEs and depression, suggesting that ACEs are risk factors for depression [20, 34, 35]. According to the sociological perspective of social integration and mental health, social integration at the community and organizational levels contributes to positive mental health [36–38]. It is generally understood that social integration refers to the extent to which people are interconnected within a society or community group. The main source of social integration for children is friendship networks, and the vast majority of friendship networks are developed at school and maintained [39]. School-age children who are recovering from illness, or who have ACHEs, such as dropping out of school

or being hospitalized, will be intermittently socialized throughout these experiences thereby failing to maintain friendship networks. According to our definition, ACHEs include poor health status during childhood. Whereas the consequences of poor health in children may accumulate over time and eventually result in chronic disease [40]. Meanwhile, children who suffer from pediatric or chronic illnesses are less likely to participate socially [41], thereby reducing their social integration. And it is clear from the evidence that there is an association between social integration during childhood and depression [42, 43]. As a result of what has been discussed above, it is reasonable to assume that there is a relationship between them.

Furthermore, it has been found that depression has been implicated as one of the risk factors for dementia, recent years have seen significant attention paid to depression because of its association with cognition [44], and significant correlations have been demonstrated in recent studies to suggest that depression is closely related to cognition [45–47]. Also, it is generally observed that depression plays a mediating role in studies of cognitive abilities [48–51]. Therefore, the purpose of this study was to investigate whether ACHEs have an impact on cognitive function in Chinese middle-aged and older adults through depression levels as a mediating variable.

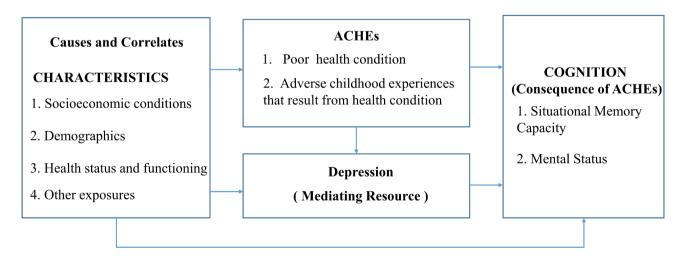
It is important to note that the concept of cumulative risk has previously been used by researchers for measuring ACEs, such as constructing a scale to measure the number of adverse experiences and using the outcomes of the scale as predictors of future outcomes [52], however, the severity of ACEs was not taken into consideration when the study was conducted. As part of a study to explore the relationship between ACHEs and cognitive function in Chinese middle-aged and older adults, we included the degree of exposure to ACHEs. The exposure score can be used to measure how ACHEs affect cognitive function.

According to the stress process model, it is critical to examine how stressors combine over the life course [53]. In our study, we proposed a conceptual framework (as shown in Fig. 1.) based on the literature and theories mentioned above and the stress process model. ACHEs were regarded as a primary stressor that might ultimately lead to adverse health outcomes (stress outcomes). Cognition was examined as a consequence of ACHEs in this study. Meanwhile, depression served as a mediator in the relationship between ACHEs and cognition.

# **Materials and methods**

# Study sample

This study utilized a cross-sectional design, and the data were primarily collected from the China Health and Retirement Longitudinal Study (CHARLS) that covered the years 2014 and 2018. CHARLS is a nationally representative survey of individuals aged 45 and older in China. In 2011, a baseline survey was conducted. Following that, three follow-up surveys were conducted in 2013, 2015, and 2018. There was a collection of information on middle-aged and older adults for demographic and lifestyle variables, and a life history interview was conducted in 2014 in order to gather data regarding childhood health experiences. Although many studies have focused on MCI in older adults [54-56], there are studies indicating that midlife represents the critical stage when the brain begins its transition to aging [57, 58], and the study on cognitive decline in the middle-aged and elderly population has become a research priority [59]. Therefore, it is acceptable to cover the middle-aged and elderly population in the study of cognitive function. Finally, there were 6301 middle-aged and older adults over the age of 50 in the total sample that were retained after missing



values for relevant variables were excluded. The process of sample screening is shown in Fig. 2.

# Variable

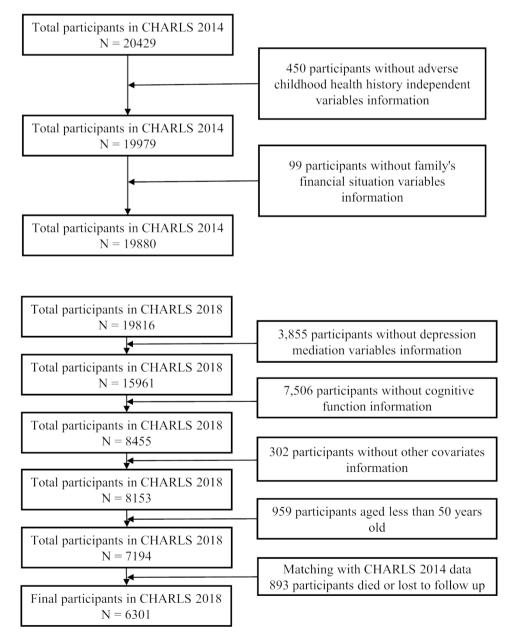
# **Cognitive function**

As part of the study, the cognitive function of middleaged and older adults was considered the dependent variable. There are several methods of measuring cognitive function in individuals in the literature, situational memory capacity and mental status are commonly used as a measure of cognitive function [60, 61].

The concept of situational memory refers to the ability to recall specific events in a given situation. As part of the

CHARLS questionnaire, the interviewer read ten words to the respondent and asked the participants to recall the words they heard three different times, and each word recalled was given a score of 1. It was calculated that the situational memory score, which ranged from 0 to 10, would be based on the average of the three recall scores.

Mental status was measured by the number of correct answers to five mathematical questions, whether the participants knew the year, month, day, week, and season at the time of the interview, and the ability of participants to redraw the picture. For every correct answer, 1 point would be given, and the total score was added to the mental state score, which was on a scale of 0 to 11, based



on the number of correct answers. After that, a cognitive function score was computed by adding the situational memory and mental state scores, where the cognitive function score ranged from 0 to 21.

### Adverse Childhood Health Experiences

Based on self-reports, health experiences during childhood (before the age of 15) were assessed among middle-aged and older adults over 50 years of age. In accordance with the CHARLS Life Interview Questionnaire, the items of the ACHEs in our study included: the health status compared to other children of the same age (ACHE1), missing school (ACHE2), being confined to bed (ACHE3), and length and frequency of hospitalizations (ACHE4 & ACHE5).

In order to represent the exposure level of ACHEs, we recoded ACHE1, about average and healthier were assigned a value of 0 [62]. The final results of the recoding are as follows: About average and Healthier=0, Somewhat less healthy=1, Much less healthy=2. In addition, the score increased by 1 point if each of another four items from ACHEs occurred. After the calculation was done, the score could be used to determine the degree that the adult had been exposed to ACHEs. The higher score means the more severe ACHEs. In this study, the total values ranged from 0 to 6.

### Depression

Depression was measured by using a revised 10-item version of the Center for Epidemiologic Studies Depression Scale (CES-D), which has been adapted in the CHARLS questionnaire [63]. A four-point scale was used to rate eight negative statements (e.g., I feel depressed) and two positive statements (e.g., I am happy). By reverse-scoring the two positive statements, we calculated the scores of the ten items, the higher the score, the more severe the depression. The 10-item CES-D scale was validated in a study conducted by Chen and Mui with elderly Chinese respondents [64]. And the CES-D-10 used in this study demonstrated reasonable internal consistency with  $\alpha$ =0.8049.

# Covariates

In this study, there were three aspects of covariates, including demographics, health status and functioning, and socioeconomic conditions. Age (50~60 years old) and 60~95 years old, gender (male and female), marriage (unmarried and married), education, and place of residence were included in the demographics; residences were categorized based on the CHARLS questionnaire options as Central of City/Town=1, Urban-Rural Integration Zone=2, Rural=3, and Special Zone=4, and education was coded as Illiterate=0, Elementary School=1, Middle School=2, High School=3, College or above =4.

Aside from chronic disease conditions (yes and no), sleep status, smoking and drinking habits, and activities of daily living (ADL) were included in health status and functioning. As part of the CHARLS questionnaire, respondents were asked to specify six activities of daily living (ADL) that they perform on a daily basis, which included dressing, bathing, eating, transferring, incontinence, and toileting [65]. ADL was treated as a dichotomous variable. In the event that any difficulty was reported, the reporter would be recognized as having difficulty with ADL [66]. Accordingly, we coded 0 for respondents with difficulty with ADL and 1 for respondents without such difficulties. In accordance with the Healthy China Initiative (2019–2030), sleeping more than seven hours at night was defined as enough sleep, whilst not enough sleep was defined as spending at least seven hours [67].

With the questionnaire, we assessed smoking and drinking status not only in the last 12 months but also in the questions "Do you still have the smoking habit or have you totally quit?" and "When did you quit or reduce drinking?". As part of our approach to estimating smoking and drinking covariates, we took into account quitting smoking and drinking as well as having a history of smoking and drinking. Finally, smoking and drinking habits were coded as dichotomous variables, where yes and no represent the presence or absence of a history of smoking and drinking.

According to fundamental cause theory (FCT), higher socio-economic status (SES) is associated with better health outcomes through health-promoting behaviors [68, 69], and there was evidence that indicated that health behaviors may be influenced differently by the economics and education of the SES [70]. In order to measure SES, variables such as the education of parents, the economic status of childhood families, and individual income were considered.

The question on the economic status of childhood families in the CHARLS 2014 questionnaire was as follows: "When you were a child before age 17, compared to the average family community/ village at that time, how was your family's financial situation", the question had four options, which were 1=a lot better off than them; 2=somewhat better off than them; 3=same as them; 4=somewhat worse off than them; 5=a lot worse off than them. Accordingly, we recoded worse as 0 for poor childhood family financial circumstances, similar to them as 1 for moderate childhood family financial circumstances, and better as 2 for good childhood family financial circumstances. Further, as a result of the complexity of the CHARLS income item and the fact that elderly individuals do not have fixed incomes, the final sum of individual income includes negative cases. Thus, we used household per capita expenditure (PCE) as a proxy for household per capita income and logarithmize it. The coding of the variables is shown in Table 1.

#### Statistical analysis

Firstly, we used the mean±standard deviation of continuous variables for describing the basic characteristics of participants, as well as proportions for categorical variables. Additionally, Judd and Kenny's suggestions [71], as well as Baron and Kenny's causal steps approach [72] were used to explore the relationship between adverse childhood health experiences (ACHEs), depression, and cognitive function.

As a result, the following three regression processes would be estimated, thereby validating the propagation of mediated effects:

They are first regressing the independent variable (X) on the mediating variable (M) to verify whether it is correlated (Fig. 3, path a). Second, a regression is carried out between the independent variable (X) and the dependent variable (Y) in order to verify the relevance of the relationship (Fig. 3, path c). Third, both the independent

Table 1 Coding of variables

Variable	Indicator Description and Assignment
Age	50~60 years old = 0, 60~95 years old = 1
Gender	Female = 0, Male = 1
Residence	Central of City/Town = 1, Urban-Rural Integration Zone = 2, Rural = 3, Special Zone = 4
Education	Illiterate = 0, Elementary School = 1, Middle School = 2, High School = 3, Col- lege or above = 4
Marital status	Unmarried = 0, Married = 1
Drink	No = 0, $Yes = 1$
Smoke	No = 0, Yes = 1
Sleep situation	Enough sleep (≥ 7 h/day) = 1, Non- enough sleep (< 7 h/day) = 0
ADL	Impaired = 0, Non-Impaired = 1
Chronic	No = 0, Yes = 1
ChildSES	Worse = 0, Same as them = 1, Better = 2
Paternal education level	Illiterate = 0, Non-illiterate = 1
Mother's education level	Illiterate = 0, Non-illiterate = 1
PCE	log of per capita expenditure
Depression	0~30
ACHEs	0~6
ACHE1 (Health Status)	About average or healthier = 0, Somewhat less healthy = 1, Much less healthy = 2
ACHE2 (Missing School)	No = 0, Yes = 1
ACHE3 (Confined to Bed)	No = 0, Yes = 1
ACHE4 (Hospitalized for a month or longer)	No=0, Yes=1
ACHE5 (Hospitalized more than three times)	No = 0, $Yes = 1$
Cognition	0~21

variable (X) and the mediating variable (M) will be regressed on the dependent variable (Y) to verify whether the mediating variable (M) is correlated with the dependent variable (Y) and also to test whether the effect of the independent variable (X) on the dependent variable (Y) is diminished by mediating variable (M) (Fig. 3, path b & path c'). In this case, it is regarded as fully mediated when the final effect of the independent variable (X) on the dependent variable (Y) is no longer significant.

It was our intention to test the mediating effects in the empirical evidence through the Sgmediation command in Stata software, as well as the significance tests used to analyze these mediating effects, which included the Sobel test [73], the Goodman test 1, and the Goodman test 2.

It is pertinent to note that the dependent variable in this study was the cognitive function of middle-aged and elderly people. As a continuous variable, it is possible to evaluate the cognitive ability of the sample, and using it as a categorical variable enabled us to determine whether the cognitive function of the sample was satisfactory or not.

Therefore, two methods of analysis would be employed in this study. Based on a generalized least squares regression model, we validated the mediating role of depression in the relationship between adverse childhood health experiences (ACHEs) and cognitive functioning. Then we used a logistic regression model based on the KHB method [74, 75] for robustness testing. STATA16 was used for the statistical analysis of all procedures.

# Results

# **Description statistics**

According to the results of descriptive statistics, the mean score of cognition is 13.79 ( $\pm$ 3.07). The characteristics of the participants are shown in Table 2. Among the 6301 respondents, more adults (55.69%) were over 60 years of age. Males constituted 57.18% of the sample, a substantial proportion of people live in rural areas (67.56%), and the majority of participants were elementary school educated (43.50%), married (89.95%), non-impaired in activities of daily living (50.94%), and had no history of smoking (51.94%) and drinking (55.64%). Further, compared with the father, the mother had a higher proportion of illiteracy (79.69%) when it comes to education level. In addition, the mean scores of PCE were 6.23 ( $\pm$ 0.94), the mean scores of depression were 7.37 ( $\pm$ 5.94), and the means of ACHEs were 0.29 ( $\pm$ 0.74).

Additionally, we provide additional information regarding the classification and continuum of adverse childhood health experiences (ACHEs) among middle-aged and older adults (*see Additional file* Table 1, *Additional file* Table 2, *and Additional file* Table 3). ACHE1 was observed in 732 (11.62%) middle-aged and older adults, whereas ACHE2 was observed in 314 (4.98%). The total

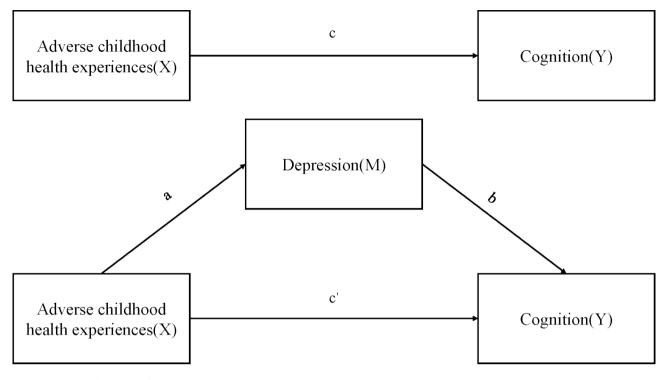


Fig. 3 Research Pathway Hypothesis

number of individuals with ACHE3 was 318 (5.05%), 162 (2.57%) had ACHE4, and 70 (1.11%) had ACHE5. The proportion of male middle-aged and older adults who suffered from adverse childhood health experiences was higher than that of female middle-aged and older adults and the proportion of older adults (60 to 95) who had ACHE2, ACHE3, and ACHE4 was higher than that of middle-aged adults (50 to 60). It should also be noted that the proportion of children with elementary school education was generally higher than the proportion of children with other levels of education for all types of ACHEs. Meanwhile, the t-test results did not indicate a significant difference in ACHEs among individuals of different genders and educational levels.

# **Relevance test**

According to Baron and Kenny's causal steps approach, we constructed basic regression models Model 1~Model 3 in order to validate hypotheses for our research and to investigate the relationship between different types of ACHEs and cognitive function as well as depression. As shown in Table 3, our analysis of Model 1 demonstrated a positive relationship between all five types of ACHEs after controlling for three aspects of covariates. This suggested that middle-aged and older adults who had a variety of ACHEs were more likely to develop depression with increasing levels of these experiences. In Model 2, it was observed that cognitive functioning decreased when a person had ACHE3 in childhood. As a result, the cognitive functioning score was reduced by 0.385 units for each unit increase in ACHE3. And after adding the depression variable to Model 3, the relationship between ACHE3 and cognitive function ceased to be significant.

The negative effects of different adverse childhood health experiences (ACHEs) may interact with one another, thus affecting the development of children psychologically and cognitively for a longer period of time. In addition to affecting the development of children physically and mentally, the negative effects of different ACHEs may interact. Accordingly, we also present the results of the generalized least squares regression for ACHEs, after controlling for all relevant variables, the regression model showed that ACHEs were associated with depression at a significance level of 1% and had a significant negative impact on cognitive functioning at a level of significance of 10%. Each unit increased ACHEs in a 0.082-unit decrease in cognitive functioning. As a result of including the depression variable in Model 3, it is evident that ACHEs no longer had significant effects on cognitive function.

# Mediation effect analysis

As a result of our research, the mediating effect of depression was 36.92% for ACHE3, while 70.11% of the total effect of ACHEs was mediated by depression, as shown in Table 4, according to the Sobel mediating effect test.

# **Table 2** Characteristics of participants from CHARLS

Table 2 Characteristics of participan           Characteristics	N / Mean±SD	%
Age	N/ Mean ± 30	/0
nge 50–60 years old	2792	44.31
	3509	
50–95 years old	3509	55.69
Gender	2.622	57.40
Male	3603	57.18
Female	2698	42.82
Residence		
Central of City/Town	1456	23.11
Jrban-Rural Integration Zone	556	8.82
Rural	4257	67.56
Special Zone	32	0.51
Education		
Illiterate	305	4.84
Elementary School	2741	43.50
Middle School	1991	31.60
High School	1089	17.28
College or above	175	2.78
Marital status		20
Married	5668	89.95
Jnmarried	633	10.05
	033	10.05
Drink	2705	44.20
Yes	2795	44.36
No	3506	55.64
Smoke		
Yes	3028	48.06
No	3273	51.94
Sleep		
0–7 h/day	3570	56.66
7–15 h/day	2731	43.34
ADL		
Impaired	3091	49.06
Non-Impaired	3210	50.94
Chronic		
Yes	2758	43.77
No	3543	56.23
ChildSES		
Worse	2281	36.20
Same as them	3291	52.23
Better	729	11.57
Paternal education level	127	11.77
	2901	45.00
Illiterate	2891	45.88
Non-illiterate	3410	54.12
Mother's education level		
lliterate	5021	79.69
Non-illiterate	1280	20.31
ACHE1		
About average or healthier	5569	88.38
Somewhat less healthy	486	7.71
Much less healthy	246	3.90
ACHE2		
Yes	314	4.98
No	5987	95.02
ACHE3		

## Table 2 (continued)

Characteristics	N / Mean ± SD	%	
Yes	318	5.05	
No	5983	94.95	
ACHE4			
Yes	162	2.57	
No	6139	97.43	
ACHE5			
Yes	70	1.11	
No	6231	98.89	
PCE, Mean $\pm$ SD	6.23±0.94		
ACHEs, Mean ± SD	0.29±0.74		
Depression, Mean $\pm$ SD	7.37±5.94		
Cognition, Mean ± SD	13.79±3.07		
Total	6301	100	

Abbreviations: ACHEs = adverse childhood health experiences. ADL = activities of daily living. PCE = per capita expenditure. SD = Standard Deviation.

Table 3 Regression results of ACHEs and their items

Variable	Model 1	Model 2	Model 3
	Depression	Cognition	Cognition
ACHE1	1.100***	-0.106	-0.018
	(0.173)	(0.081)	(0.081)
ACHE2	1.381***	0.105	0.215
	(0.336)	(0.161)	(0.158)
ACHE3	1.861***	-0.385**	-0.238
	(0.340)	(0.168)	(0.166)
ACHE4	1.147**	-0.282	-0.191
	(0.464)	(0.210)	(0.210)
ACHE5	2.739***	-0.155	0.064
	(0.752)	(0.308)	(0.306)
ACHEs	0.817***	-0.082*	-0.017
	(0.107)	(0.049)	(0.049)

Standard errors in parentheses \* p < 0.10, \*\* p < 0.05, \*\*\* p < 0.01; All control variables were included in the model

### Table 4 Results of the Sobel mediating effects test

	ACHE3	ACHEs
Sobel	-0.1471***	-0.0649***
	(Z= -5.27)	(Z= -7.09)
Goodman-1 (Aroian)	-0.1471***	-0.0649***
	(Z= -5.26)	(Z=-7.07)
Goodman-2	-0.1471***	-0.0649***
	(Z= -5.29)	(Z=-7.10)
Indirect effect	-0.1471***	-0.0649***
	(Z= -5.27)	(Z=-7.09)
Direct effect	-0.2512	-0.0276
	(Z= -1.57)	(Z=-0.58)
Total effect	-0.3983**	-0.0925*
	(Z= -2.47)	(Z=-1.92)
The proportion of total effect that is mediated	0.3692	0.7011

Standard errors in parentheses \* p < 0.10, \*\* p < 0.05, \*\*\* p < 0.01; All control variables were included in the model

In the meantime, we present the results of Baron and Kenny's causal stepwise method. Pathway a showed that ACHE3 ( $\beta$ =1.8605, p=0.000) was positively associated with depressive symptoms. Pathway b showed that depression was found to be associated with lower cognitive function ( $\beta$ =-0.0790, p=0.000) after the inclusion of all covariates and ACHE3. Pathway c showed that ACHE3 in childhood had a negative impact on cognitive function ( $\beta$ =-0.3846, p=0.022).

After introducing the variable of depression into the model, the regression coefficients of ACHE3 on cognitive function were no longer significant ( $\beta$ =-0.2376, p=0.152). Accordingly, depression fully mediates the relationship between ACHE3 and cognitive functioning (Fig. 4).

Similarly, adverse childhood health experiences (ACHEs) were positively associated with depressive symptoms ( $\beta$ =0.8174, p=0.000). After adding all covariates and ACHEs, depression was found to be associated with lower cognitive functioning ( $\beta$ =-0.0790, p=0.000) and ACHEs had a negative effect on cognitive function ( $\beta$ =-0.0819, p=0.090). After introducing the variable depression into the model, the regression coefficient of ACHEs on cognitive function was no longer significant ( $\beta$ =-0.0170, p=0.727). The relationship between ACHEs and cognitive functioning is fully mediated by depression as shown in Fig. 5. The findings confirmed the mechanism of the ACHEs on cognitive functioning, which is referred to "ACHEs - depression - cognitive function."

#### Heterogeneity analysis

Based on the previous results, we further explored the heterogeneity of the mediating role of depressive symptoms in the relationship between adverse childhood health experiences (ACHEs) and cognitive function across different groups. Among them, an examination of heterogeneity between gender groups was conducted using Model  $4\sim6$ ; an examination of heterogeneity

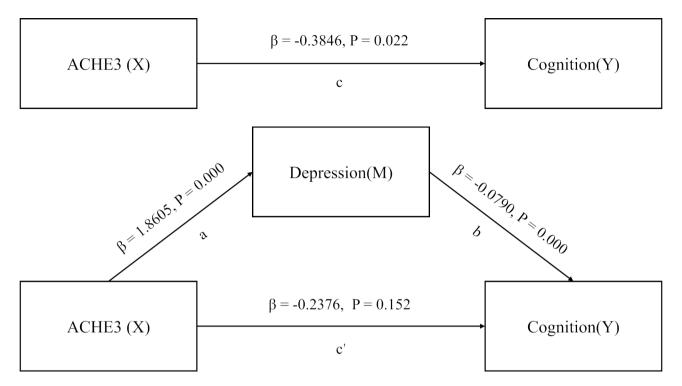


Fig. 4 Depression mediates the relationship between ACHE3 and cognition

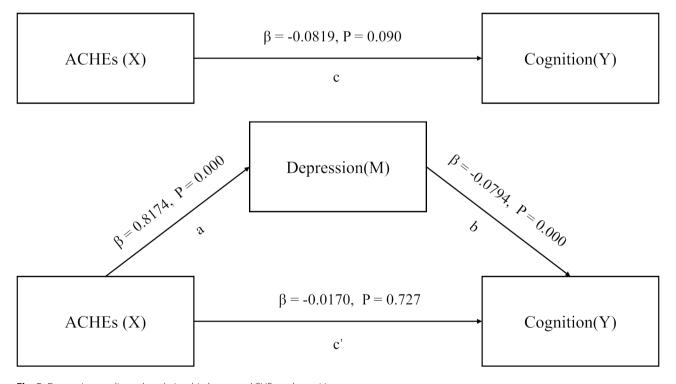


Fig. 5 Depression mediates the relationship between ACHEs and cognition

between ages was conducted using Model 7~9; and an examination of heterogeneity between educational levels was conducted using Model 10~12. Tables 5 and 6, and Table 7 show some differences in this mediating role among gender, age, and education level.

When it comes to gender differences, ACHEs were more detrimental to females than to males, with an increase of 1.052 units in depressive symptoms and a decrease of 0.138 units in cognitive function for each unit increase in adverse childhood health experiences

**Table 5** Results of the regression analysis of adverse childhood health experiences by gender

Gender	Model 4	Model 5	Model 6
	Depression	Cognition	Cognition
Male	0.651***	-0.045	0.007
	(0.116)	(0.062)	(0.061)
Female	1.052***	-0.138*	-0.057
	(0.159)	(0.077)	(0.077)

Standard errors in parentheses \* p < 0.10, \*\* p < 0.05, \*\*\* p < 0.01; All control variables were included in the model

**Table 6** Results of the regression analysis of adverse childhood health experiences by age

Age	Model 7	Model 8	Model 9
-	Depression	Cognition	Cognition
50~60	0.815***	0.003	0.069
	(0.135)	(0.067)	(0.066)
60~95	0.809***	-0.149**	-0.086
	(0.133)	(0.069)	(0.069)

Standard errors in parentheses \* p < 0.10, \*\* p < 0.05, \*\*\* p < 0.01; All control variables were included in the model

**Table 7** Results of the regression analysis of adverse childhood health experiences by education

Education	Model 10	Model 11	Model 12
	Depression	Cognition	Cognition
Illiterate	0.865*	-0.613**	-0.551**
	(0.518)	(0.252)	(0.251)
Elementary School	0.649***	-0.090	-0.036
	(0.146)	(0.072)	(0.072)
Middle School	1.259***	-0.039	0.061
	(0.174)	(0.089)	(0.089)
High School	0.426**	0.151	0.175
	(0.210)	(0.110)	(0.109)
College or above	0.957**	-0.330*	-0.327*
	(0.379)	(0.192)	(0.196)

Standard errors in parentheses \* p < 0.10, \*\* p < 0.05, \*\*\* p < 0.01; All control variables were included in the model

in middle-aged and older females. While the number of depressive symptoms increased by 0.651 units among middle-aged and older males who added ACHEs, cognitive function did not suffer a negative impact. As a result of including the variable of depressive symptoms in Model 6, ACHEs and cognitive functioning for female middle-aged and older adults were no longer correlated, suggesting that depression remained a mediating factor between ACHEs and cognitive functioning in female middle-aged and older adults.

Across age groups, adverse childhood health experiences (ACHEs) were positively associated with depressive symptoms in middle-aged and older adults. But with increasing scores of ACHEs, older adults were negatively associated with reduced cognitive function, while middle-aged adults did not have a significant impact on cognitive function. The results of this study indicated that ACHEs were more likely to affect older adults compared to middle-aged individuals. When depression was included in Model 9, the same insignificant association between cognitive function and ACHEs emerged, suggesting that depression might also play a mediating role between ACHEs and cognitive function in older adults.

As far as levels of education were concerned, ACHEs were consistently and negatively associated with cognitive function among illiterate and college-educated and above populations. In contrast, ACHEs were not associated with cognitive function among middle-aged and older adults with elementary, middle, and high school education. Consequently, ACHEs have a more profound cognitive impact on illiterate and college-educated and above populations than on those with other levels of education. It was also found that ACHEs were positively associated with depression in people with different levels of education. The association between ACHEs and cognitive functioning remained negative when depression was added to Model 12 for the illiterate and college-educated and above populations, but the coefficient was reduced, suggesting that depression might have a partially mediating role between ACHEs and cognitive function in these two populations.

# **Robustness analysis**

Based on the KHB method, which decomposes the effects of discrete and continuous variables and extends the decomposability of the linear model, we tested the robustness of mediating effects by using a logistic regression model. Consequently, cognitive function was treated as binary variables, our study used the criteria of aging-associated cognitive decline (AACD) to Categorize cognition. The AACD is widely used by clinicians and scholars to diagnose mild cognitive decline [76]. At 5-year intervals, we divided the respondents into different age groups. It should be noted that the cognitive scores above SDs from the mean (age-appropriate norms) were coded as 1 which implies that cognition is considered to be non-impaired, whereas the cognitive scores below SDs from the mean were coded as 0 which implies that cognition is considered to be impaired. And a score of  $\geq 10$  on the CESD-10 was defined as presenting depressive symptoms, as suggested by Andreson [77].

According to Table 8, we report the results of the KHB approach for calculating the mediating effect. After readjusting for the classification of continuous variables, it was found that the indirect effect of ACHE3 on cognitive function was -0.0504 (95% CI:  $-0.0788 \sim -0.0220$ ). As for ACHEs, it showed that the indirect effect on cognitive function was -0.0214 (95% CI:  $-0.0317 \sim -0.0111$ ). It is evident that the mediating effect persisted even after adjusting for the type of variables.

Effect	Variable	β	SE	Z	Р	95% CI	
						Lower	Upper
Indirect effect	ACHE3	-0.0504	0.0145	-3.48	0.001	-0.0788	-0.0220
	ACHEs	-0.0214	0.0053	-4.07	0.000	-0.0317	-0.0111
Table 9 The validation	on of heterogen	eity					
Variable	Мо	odel 5a	Model 8a	Model 10a	Мо	del 11a	Model 12a
Gender×Depression	-0.0	069***					
	(0.0	009)					
Age×Depression			-0.074***				
			(0.008)				
Education×Depressio	n			0.476***	-0.0	30***	-0.028***
				(0.004)	(0.0	04)	(0.007)

Table 8 Tota	al and direct health	n status and	mediators on	cognition

Standard errors in parentheses \* p < 0.10, \*\* p < 0.05, \*\*\* p < 0.01; All variables were included in the model

According to the heterogeneity test, there was heterogeneity in regression coefficients between Model 5, Model 8, Model 10, Model 11, and Model 12. Therefore, we introduced an interaction between stratified variables and depression in order to verify it. The heterogeneity verification models Model 5a~Model 12a were constructed by adding the letter "a" to the original model names, respectively and the results are presented in Table 9. There was still the possibility of observing a significant coefficient after the interaction was introduced. This indicated that there was variation among groups in the construction of the models and therefore, the heterogeneity test results were still valid.

## Discussion

We used cross-sectional data from the China Health and Retirement Longitudinal Study (CHARLS) of 2014 and 2018. It was found that adverse childhood health experiences (ACHEs) negatively correlated with cognitive function and that depression, according to mediation analysis, mediated the relationship between these two variables. As a result of the various types of adverse childhood health experiences, it is clear that being confined to bed (ACHE3) was negatively associated with cognitive function. Aside from that, based on different gender, age, and educational levels, the heterogeneity test indicated that the relationship between ACHEs and cognitive function and mediating effects of the depression were different.

According to our findings, the negative effects of ACHEs on cognitive function were consistent with those of previous studies. For example, a study on the 1983 Famine in Ghana, discovered that early childhood malnutrition was associated with significant, direct, and negative effects on cognitive development in adolescents and adults that persisted throughout their lives [78]. Similarly, another longitudinal study that involved over 6,100 older participants showed that early health adversity, such as being thinner than average at a young

age, was associated with slower cognitive decline as time progressed [79]. Based on an analysis of the early life epidemiology of Alzheimer's disease, it was also found that childhood physical illness negatively affected adult cognition and the structure of the brain as an adult [80].

There is no doubt that previous studies also supported the hypothesis that adverse childhood health experiences might contribute to depression. According to a study that was conducted on Chinese adolescents recently, childhood physical disabilities or long-term health problems had been shown to be associated with an increased risk of depression [81]. Furthermore, childhood trauma is known to be associated with adult depression, and it is believed that childhood trauma can be a risk factor in chronic depression as well [82-84]. From a neurobiological perspective, Yu et al. also found that the presence of a history of childhood trauma was associated with abnormal connectivity in the brains of adults with severe depression as a result of childhood trauma-related exposure to their environment [85]. As well previous studies had also connected poor childhood health with depressive symptoms. For example, Raposa et al. revealed that poor physical health in childhood might contribute to increased health-related stress and inadequate social function in adulthood, eventually leading to worsening depressive symptoms [86].

Depression has been shown to explain the mechanisms responsible for poor cognitive function and even dementia in some cases, and the significant differences in the relationship between depression and cognitive function due to age may be related to the reserve capacity theory of the brain. There is a definite correlation between depression and dementia in later life, which is a result of the brain reserve capacity theory first advocated by Satz, and the reserve threshold theory provides insight into the underlying mechanisms that may underlie the association of depression and dementia in later life [87]. A substantial amount of evidence suggested that depression

damages neurons through a variety of pathways, leading to reductions in cognitive reserve capacity and increased emergence of impaired cognition sooner or more frequently under the influence of depression. Depression, for example, has been linked to vascular disease in the frontal striatal region, particularly in those suffering from depression [88, 89]. Furthermore, it is associated with increased levels of glucocorticoids [90], amyloid deposition, and neurogenic fiber formation [91], all of which may result in hippocampal damage and increased brain damage, reducing the cognitive reserve threshold of the brain and result in cognitive impairment. Furthermore, this could explain why pathways leading to poor cognitive function were expressed earlier in the elderly early life when compared with middle-aged adults, and to the extent that the effects were more pronounced among older adults.

Depression was found to mediate the relationship between ACHEs and cognitive functioning, which is consistent with findings relating to ACEs. Evidence suggests that depressive symptoms may be indirectly responsible for cognitive decline following ACEs [48, 92]. It indicates that adverse childhood health experiences might lead to depression which can increase the risk of cognitive impairment in the middle-aged and elderly population. Additionally, we found that the mediating role of depression between adverse childhood health experiences and cognitive functioning was different by gender. Similarly, middle-aged and older Chinese women were more likely to suffer from cognitive impairment in a recent study [62]. Differences brought by gender can be explained by emotions, which are a significant component of psychopathology [93]. These emotions encompass cognitive processes that are low in intensity but relatively long in duration [94, 95], which can lead to explanations of gender differences. It has been reported that female brains contain only half as much of the neurotransmitter (cerebral serotonin) that influences their emotional behavior as brains of male brains when compared to their male counterparts [96]. According to Nolen-Hoeksema, the increased vulnerability of females to depression is mainly related to gender differences in coping with an initial lowering of emotion [97].

Only limited research had been conducted on the differential effects of adverse childhood health experiences on cognitive functioning at the educational level. Most previous studies have found that education is an important factor in cognitive development [98, 99]. A study using data from the Survey of Aging and Retirement (SHARE) of individuals approximately 60 years of age suggested that education was associated with a protective effect against cognitive decline [100]. In our study, we found that ACHEs had a more profound effect on cognitive functioning and that depression might play a mediating role between them, in populations who were illiterate or college-educated and above.

The main advantage of this study is that the data were from a database of the national population survey, which provided abundant data to explore the mediating effect. It turned out that we did find a mediating effect of depression and further verified the statistical significance as well as the effect proportion of the mediating effect based on the Sobel and KHB method. In spite of this, our study has several limitations that need to be considered. First, a cross-sectional design was used since adverse childhood health experiences are not likely to change over time. So that we were still unable to determine the sequential relationship between the occurrence of depression and cognitive decline, which prevented us from establishing a causal relationship between them. Future longitudinal studies will be needed to determine the generalizability and causality of the findings. Second, due to the fact that we used database data, we only considered partial types of adverse childhood health experiences and covariates. Therefore, it is necessary to include more types of adverse childhood health experiences and covariates such as resilience to ACHEs and depression in the study in the future. Third, although numerous potential covariates were controlled, confounding factors may still exist and affect our findings.

# Conclusion

In conclusion, the results of our study demonstrated that the negative effects of adverse childhood health experiences on cognitive function were mediated through depression. For one thing, this emphasizes the significance of policy development that focuses on the physical condition of children and reduces their psychological stress. For another, it also indicates that improvements in cognitive function probably require effective intervention strategies during childhood to prevent the onset of dementia in middle and old age through interventions in risk factors associated with cognitive function so as to increase brain cognitive reserve thresholds early in childhood development and to establish a foundation for delayed cognitive decline in middle and old age.

### Abbreviations

ACHEs	Adverse Childhood Health Experiences
ACEs	Adverse Childhood Experiences
CHARLS	China Health and Retirement Longitudinal Study
KHB	The Karlson-Holm-Breen Method
MCI	Mild Cognitive Impairment
DALY	The disability-adjusted life year
CES-D	The Center for Epidemiologic Studies Depression Scale
ADL	Activities of Daily Living
SES	Socio-economic Status
PCE	Per capita expenditure
SD	Standard Deviation

# **Supplementary Information**

The online version contains supplementary material available at https://doi. org/10.1186/s12889-023-16169-7.

Supplementary Material 1

### Acknowledgements

We are grateful to all volunteers and staff who participated in China Health and Retirement Longitudinal Study for collecting and providing data.

#### **Author Contributions**

Gaoling Wang contributed to conceptualization, formal analysis, writing – review & editing, supervision, and project administration. Yuqin Zhou contributed to data curation, formal analysis, methodology, validation, writing – original draft, and writing – review & editing. Jing Duan contributed to data curation and formal analysis. Qianqian Kan contributed to data curation and validation. Zhaopeng Cheng contributed to data curation, writing – review & editing, and visualization. Shaoliang Tang contributed to funding acquisition, project administration, resources, and supervision. All authors contributed to the article and approved the submitted version.

#### Funding

The research was supported by the National Natural Science Foundation of China (grant number 72074125).

### Declarations

### Ethics approval and consent to participate

All methods were carried out in accordance with relevant guidelines and regulations. All respondents gave informed written consent before they were interviewed, and the current study was reviewed and approved by the Biomedical Ethics Review Board of Peking University. Informed consent to participate was taken from parents/legal guardians of illiterate and minor participants. The ethical approval number is IRB00001052-11015.

#### **Consent for publication**

Not applicable.

#### **Competing interests**

The authors declare no competing interests.

#### Author details

<sup>1</sup>School of Health Economics and Management, Nanjing University of Chinese Medicine, 138 Xianlin Road, Qixia District, Nanjing, China

Received: 14 November 2022 / Accepted: 21 June 2023 Published online: 05 July 2023

#### References

- Deary IJ, Batty GD. Cognitive epidemiology. J Epidemiol Community Health. 2007;61:378–84.
- Denver P, McClean PL. Distinguishing normal brain aging from the development of Alzheimer's disease: inflammation, insulin signaling and cognition. Neural Regen Res. 2018;13:1719–30.
- Petersen RC, Smith GE, Waring SC, Ivnik RJ, Tangalos EG, Kokmen E. Mild cognitive impairment: clinical characterization and outcome. Arch Neurol. 1999;56:303–8.
- 4. Guzman-Martinez L, Maccioni RB, Farías GA, Fuentes P, Navarrete LP. Biomarkers for Alzheimer's Disease. Curr Alzheimer Res. 2019;16:518–28.
- China Census Yearbook. 2020. http://www.stats.gov.cn/tjsj/pcsj/rkpc/7rp/ indexch.htm.
- Ren R, Yin P, Wang Z, Qi J, Tang R, Wang J, et al. China Alzheimer's Disease Report 2021. Theory and Practice of Diagnostics. 2021;20:317–37.
- Jia L, Quan M, Fu Y, Zhao T, Li Y, Wei C, et al. Dementia in China: epidemiology, clinical management, and research advances. Lancet Neurol. 2020;19:81–92.

- Lu tianhuan, Yu chuanhua. Analysis of the current status and trends of dementia disease burden in China based on a global perspective. Chin J Disease Control Prev. 2022;26:684–90.
- Beydoun MA, Beydoun HA, Gamaldo AA, Teel A, Zonderman AB, Wang Y. Epidemiologic studies of modifiable factors associated with cognition and dementia: systematic review and meta-analysis. BMC Public Health. 2014;14:643.
- Schmand B, Smit J, Lindeboom J, Smits C, Hooijer C, Jonker C, et al. Low education is a genuine risk factor for accelerated memory decline and dementia. J Clin Epidemiol. 1997;50:1025–33.
- Zeng Y, Lum TYS, Chen Y-C. The intersectionality of life course socioeconomic status, race, and cognitive decline: an 18-year follow-up. Int J Geriatr Psychiatry. 2022;37.
- Melrose RJ, Brewster P, Marquine MJ, MacKay-Brandt A, Reed B, Farias ST, et al. Early Life Development in a multiethnic sample and the relation to late life cognition. The Journals of Gerontology: Series B. 2015;70:519–31.
- 13. Dik MG, Deeg DJH, Bouter LM, Corder EH, Kok A, Jonker C. Stroke and apolipoprotein E  $\epsilon$ 4 are independent risk factors for Cognitive decline. Stroke. 2000;31:2431–6.
- 14. Feinkohl I, Keller M, Robertson CM, Morling JR, McLachlan S, Frier BM, et al. Cardiovascular risk factors and cognitive decline in older people with type 2 diabetes. Diabetologia. 2015;58:1637–45.
- Wang X-J, Xu W, Li J-Q, Cao X-P, Tan L, Yu J-T. Early-life risk factors for dementia and cognitive impairment in later life: a systematic review and Meta-analysis. J Alzheimer's Disease. 2019;67:221–9.
- Binstock RH, George LK, Cutler SJ, Hendricks J, Schulz JH. Handbook of aging and the Social Sciences. Elsevier; 2011.
- Hendricks J. Considering Life Course Concepts. The Journals of Gerontology: Series B. 2012;67B:226–31.
- Richards M, Hatch SL. A life Course Approach to the Development of Mental Skills. The Journals of Gerontology: Series B. 2011;66B(suppl1):i26–35.
- Dannefer D. Cumulative Advantage/Disadvantage and the Life Course: crossfertilizing Age and Social Science Theory. The Journals of Gerontology: Series B. 2003;58:327–37.
- Chapman DP, Whitfield CL, Felitti VJ, Dube SR, Edwards VJ, Anda RF. Adverse childhood experiences and the risk of depressive disorders in adulthood. J Affect Disord. 2004;82:217–25.
- De Venter M, Demyttenaere K, Bruffaerts R. The relationship between adverse childhood experiences and mental health in adulthood. A systematic literature review. Tijdschrift voor Psychiatrie. 2013;55:259–68.
- 22. Ege MA, Messias E, Thapa PB, Krain LP. Adverse childhood experiences and geriatric depression: results from the 2010 BRFSS. Am J Geriatric Psychiatry. 2015;23:110–4.
- Cheong EV, Sinnott C, Dahly D, Kearney PM. Adverse childhood experiences (ACEs) and later-life depression: perceived social support as a potential protective factor. BMJ Open. 2017;7:e013228.
- Danese A, Moffitt TE, Harrington H, Milne BJ, Polanczyk G, Pariante CM, et al. Adverse childhood experiences and adult risk factors for age-related disease: Depression, inflammation, and clustering of metabolic risk markers. Arch Pediatr Adolesc Med. 2009;163:1135–43.
- Bellis MA, Hughes K, Leckenby N, Hardcastle KA, Perkins C, Lowey H. Measuring mortality and the burden of adult disease associated with adverse childhood experiences in England: a national survey. J Public Health. 2015;37:445–54.
- 26. Su S, Jimenez MP, Roberts CTF, Loucks EB. The role of adverse childhood Experiences in Cardiovascular Disease Risk: a review with emphasis on plausible mechanisms. Curr Cardiol Rep. 2015;17:88.
- Godoy LC, Frankfurter C, Cooper M, Lay C, Maunder R, Farkouh ME. Association of adverse childhood experiences with Cardiovascular Disease later in life: a review. JAMA Cardiol. 2021;6:228–35.
- Yuan M, Qin F, Zhou Z, Fang Y. Gender-specific effects of adverse childhood experiences on incidence of activities of daily life disability in middle-age and elderly chinese population. Child Abuse Negl. 2021;117:105079.
- Kajeepeta S, Gelaye B, Jackson CL, Williams MA. Adverse childhood experiences are associated with adult sleep disorders: a systematic review. Sleep Med. 2015;16:320–30.
- 30. Haas S. Trajectories of functional health: the 'long arm' of childhood health and socioeconomic factors. Soc Sci Med. 2008;66:849–61.
- 31. Wang Q, Zhang H, Rizzo JA, Fang H. The Effect of Childhood Health Status on Adult Health in China. Int J Environ Res Public Health. 2018;15:212.

- Affi TO. Chapter 3 considerations for expanding the definition of ACEs. In: Asmundson GJG, Affi TO, editors. Adverse childhood experiences. Academic Press; 2020. pp. 35–44.
- Li J, Lin S, Yan X, Pei L, Wang Z. Adverse childhood experiences and trajectories of ADL disability among middle-aged and older adults in China: findings from the CHARLS Cohort Study. J Nutr Health Aging. 2022;26:1034–41.
- Anda RF, Whitfield CL, Felitti VJ, Chapman D, Edwards VJ, Dube SR, et al. Adverse childhood experiences, alcoholic parents, and later risk of Alcoholism and Depression. PS. 2002;53:1001–9.
- Björkenstam E, Vinnerljung B, Hjern A. Impact of childhood adversities on depression in early adulthood: a longitudinal cohort study of 478,141 individuals in Sweden. J Affect Disord. 2017;223:95–100.
- Maton KI. Community settings as buffers of life stress? Highly supportive churches, mutual help groups, and senior centers. Am J Community Psychol. 1989;17:203–32.
- Aneshensel CS, Sucoff CA. The Neighborhood Context of adolescent Mental Health. J Health Soc Behav. 1996;37:293–310.
- Ross CE. Neighborhood Disadvantage and Adult Depression. J Health Soc Behav. 2000;41:177–87.
- Ueno K. The effects of friendship networks on adolescent depressive symptoms. Soc Sci Res. 2005;34:484–510.
- 40. Yao M. Relationships between Childhood Health Experience and Depression among older people: evidence from China. Front Psychol. 2021;12.
- Greca AML, Bearman KJ. Commentary: Children with Pediatric Conditions: can Peers' Impressions be managed? And what about their friends? J Pediatr Psychol. 2000;25:147–9.
- Strong C, Lee C-T, Chao L-H, Lin C-Y, Tsai M-C. Adolescent internet use, Social Integration, and depressive symptoms: analysis from a Longitudinal Cohort Survey. J Dev Behav Pediatr. 2018;39:318.
- Rosenquist JN, Fowler JH, Christakis NA. Social network determinants of depression. Mol Psychiatry. 2011;16:273–81.
- Agüera-Ortiz L, García-Ramos R, Grandas Pérez FJ, López-Álvarez J, Montes Rodríguez JM, Olazarán Rodríguez FJ et al. Depression in Alzheimer's Disease: a Delphi Consensus on etiology, risk factors, and Clinical Management. Front Psychiatry. 2021;12.
- Douglas KM, Gallagher P, Robinson LJ, Carter JD, McIntosh VV, Frampton CM, et al. Prevalence of cognitive impairment in major depression and bipolar disorder. Bipolar Disord. 2018;20:260–74.
- SUN D, SUN D, SUO J, ZHANG Q. The mediating role of depression in the relationship between social engagement and cognitive function in older persons. Chin J Disease Control Prev. 2022;26:212–7.
- Zhang X, Zhang R, Lv L, Qi X, Shi J, Xie S. Correlation between cognitive deficits and dorsolateral prefrontal cortex functional connectivity in first-episode depression. J Affect Disord. 2022;312:152–8.
- Lowry E, McInerney A, Schmitz N, Deschênes SS. Adverse childhood experiences and cognitive function in adulthood: examining the roles of depressive symptoms and inflammation in a prospective cohort study. Soc Psychiatry Psychiatr Epidemiol. 2022;57:2367–77.
- Meng L-D, Liu Y-C, Feng X, Zhai Y-X, Liu kun. The mediating role of depression on the relationship between housebound status and cognitive function among the elderly in rural communities: a cross-sectional study. Arch Gerontol Geriatr. 2018;78:58–63.
- Wang K, Maglalang DD, Woo B, De Fries CM, Hasche LK, Falcón LM. Perceived discrimination and cognitive function among older puerto ricans in Boston: the mediating role of depression. Int J Geriatr Psychiatry. 2022;37.
- Tonga JB, Eilertsen D-E, Solem IKL, Arnevik EA, Korsnes MS, Ulstein ID. Effect of self-efficacy on quality of life in people with mild cognitive impairment and mild dementia: the mediating roles of depression and anxiety. Am J Alzheimers Dis Other Demen. 2020;35:1533317519885264.
- 52. Evans GW, Li D, Whipple SS. Cumulative risk and child development. Psychol Bull. 2013;139:1342–96.
- Foster H, Brooks-Gunn J. Toward a stress process model of children's exposure to Physical Family and Community Violence. Clin Child Fam Psychol Rev. 2009;12:71–94.
- Katayama O, Lee S, Bae S, Makino K, Shinkai Y, Chiba I, et al. Modifiable risk factor possession patterns of Dementia in Elderly with MCI: a 4-Year repeated Measures Study. J Clin Med. 2020;9:1076.
- Vlachos GS, Kosmidis MH, Yannakoulia M, Dardiotis E, Hadjigeorgiou G, Sakka P, et al. Prevalence of mild cognitive impairment in the Elderly Population in Greece: results from the HELIAD Study. Alzheimer Disease & Associated Disorders. 2020;34:156–62.

- 56. Liu R, Tang S, Wang Y, Dong Y, Hou T, Ren Y, et al. Associations of sleep characteristics with mild cognitive impairment and dementia among chinese elderly people living in a rural area: a population-based study. Alzheimer's & Dementia. 2020;16:e042382.
- Debette S, Seshadri S, Beiser A, Au R, Himali JJ, Palumbo C, et al. Midlife vascular risk factor exposure accelerates structural brain aging and cognitive decline. Neurology. 2011;77:461–8.
- Ritchie K, Ritchie CW, Yaffe K, Skoog I, Scarmeas N. Is late-onset Alzheimer's disease really a disease of midlife? Alzheimer's & Dementia: Translational Research & Clinical Interventions. 2015;1:122–30.
- Merten N, Pinto AA, Paulsen AJ, Chen Y, Schubert CR, Cruickshanks KJ. Better cognitive function in younger generations - insights from two cohort studies of middle-aged to older adults in Wisconsin. Maturitas. 2022;162:31–6.
- 60. Wise DA. Explorations in the Economics of Aging. University of Chicago Press; 2011.
- Lei X, Hu Y, McArdle JJ, Smith JP, Zhao Y. Gender differences in cognition among older adults in China. J Hum Resour. 2012;47:951–71.
- Zhang K, Zhang W. Adverse childhood experiences and mild cognitive impairment in later life: exploring Rural/Urban and gender differences using CHARLS. J Appl Gerontol. 2022;41:1454–64.
- 63. Radloff LS, The CES-D, Scale. A self-report Depression Scale for Research in the General Population. Appl Psychol Meas. 1977;1:385–401.
- Chen H, Mui AC. Factorial validity of the Center for epidemiologic Studies Depression Scale short form in older population in China. Int Psychogeriatr. 2014;26:49–57.
- 65. Katz S, Downs TD, Cash HR, Grotz RC. Progress in Development of the index of ADL1. Gerontologist. 1970;10 1Part1:20–30.
- Jiang C, Zhu F, Qin T. Relationships between Chronic Diseases and Depression among Middle-aged and Elderly People in China: a prospective study from CHARLS. CURR MED SCI. 2020;40:858–70.
- 67. The People's Republic of China. Healthy China initiative (2019–2030). 2019. http://www.gov.cn/xinwen/2019-07/15/content\_5409694.htm. Accessed 11 Aug 2022.
- Link BG, Phelan J. Social Conditions as Fundamental Causes of Disease. J Health Soc Behav. 1995;80–94.
- Phelan JC, Link BG, Tehranifar P. Social Conditions as Fundamental Causes of Health Inequalities: theory, evidence, and Policy Implications. J Health Soc Behav. 2010;51 1suppl:28–40.
- Grol-Prokopczyk H. Use and opinions of prescription opioids among older american adults: Sociodemographic Predictors. The Journals of Gerontology: Series B. 2019;74:1009–19.
- 71. Judd CM, Kenny DA. Process analysis: estimating mediation in treatment evaluations. Eval Rev. 1981;5:602–19.
- Baron RM, Kenny DA. The moderator–mediator variable distinction in social psychological research: conceptual, strategic, and statistical considerations. J Personal Soc Psychol. 1986;51:1173–82.
- 73. Sobel ME. Asymptotic confidence intervals for indirect effects in structural equation models. Social Methodol. 1982;13:290–312.
- 74. Kohler U, Karlson KB, Holm A. Comparing coefficients of nested nonlinear probability models. Stata J. 2011;11:420–38.
- 75. Breen R, Karlson KB, Holm A. Total, direct, and Indirect Effects in Logit and Probit Models. Sociol Methods Res. 2013;42:164–91.
- Richards M, Touchon J, Ledesert B, Richie K. Cognitive decline in ageing: are AAMI and AACD distinct entities? Int J Geriatr Psychiatry. 1999;14:534–40.
- Ormel J, Oldehinkel AJ, Brilman El. The interplay and Etiological Continuity of Neuroticism, Difficulties, and life events in the etiology of Major and Subsyndromal, First and recurrent depressive episodes in later life. AJP. 2001;158:885–91.
- Ampaabeng SK, Tan CM. The long-term cognitive consequences of early childhood malnutrition: the case of famine in Ghana. J Health Econ. 2013;32:1013–27.
- Barnes LL, Wilson RS, Everson-Rose SA, Hayward MD, Evans DA, de Leon CFM. Effects of early-life adversity on cognitive decline in older African Americans and whites. Neurology. 2012;79:2321–7.
- Seifan A, Schelke M, Obeng-Aduasare Y, Isaacson R. Early Life Epidemiology of Alzheimer's Disease -. Crit Rev NED. 2015;45:237–54.
- Wang G-F, Han A-Z, Zhang G-B, Xu N, Xie G-D, Chen L-R, et al. The association between childhood physical disability or long-term health problems and depression among adolescents in China: mediating effect of childhood maltreatment. Asian J Psychiatry. 2019;46:105–10.

- Wiersma JE, Hovens JGFM, van Oppen P, Giltay EJ, van Schaik DJF, Penninx BWJH. The importance of Childhood Trauma and Childhood Life events for chronicity of depression in adults. J Clin Psychiatry. 2009;70:8733.
- Negele A, Kaufhold J, Kallenbach L, Leuzinger-Bohleber M. Childhood trauma and its relation to Chronic Depression in Adulthood. Depress Res Treat. 2015;2015:e650804.
- Huh HJ, Kim KH, Lee H-K, Chae J-H. The relationship between childhood trauma and the severity of adulthood depression and anxiety symptoms in a clinical sample: the mediating role of cognitive emotion regulation strategies. J Affect Disord. 2017;213:44–50.
- Yu M, Linn KA, Shinohara RT, Oathes DJ, Cook PA, Duprat R et al. Childhood trauma history is linked to abnormal brain connectivity in major depression. Proceedings of the National Academy of Sciences. 2019;116:8582–90.
- Raposa E, Hammen C, Brennan P, Najman J. The Long-Term Effects of maternal depression: early childhood Physical Health as a pathway to offspring depression. J Adolesc Health. 2014;54:88–93.
- Satz P. Brain reserve capacity on symptom onset after brain injury: a formulation and review of evidence for threshold theory. Neuropsychology. 1993;7:273–95.
- Alexopoulos GS, Meyers BS, Young RC, Campbell S, Silbersweig D, Charlson M. Vascular Depression" hypothesis. Arch Gen Psychiatry. 1997;54:915–22.
- Alexopoulos GS. The Vascular Depression Hypothesis: 10 years later. Biol Psychiatry. 2006;60:1304–5.
- Starkman MN, Gebarski SS, Berent S, Schteingart DE. Hippocampal formation volume, memory dysfunction, and cortisol levels in patients with Cushing's syndrome. Biol Psychiatry. 1992;32:756–65.
- Rapp MA, Schnaider-Beeri M, Grossman HT, Sano M, Perl DP, Purohit DP, et al. Increased hippocampal plaques and tangles in patients with Alzheimer Disease with a lifetime history of Major Depression. Arch Gen Psychiatry. 2006;63:161–7.

- Davis MC, Lemery-Chalfant K, Yeung EW, Luecken LJ, Zautra AJ, Irwin MR. Interleukin-6 and depressive Mood symptoms: Mediators of the Association between Childhood abuse and cognitive performance in Middle-Aged adults. Ann Behav Med. 2019;53:29–38.
- Davidson RJ. Anxiety and affective style: role of prefrontal cortex and amygdala. Biol Psychiatry. 2002;51:68–80.
- 94. Borod JC. Cerebral mechanisms underlying facial, prosodic, and lexical emotional expression: a review of neuropsychological studies and methodological issues. Neuropsychology. 1993;7:445–63.
- 95. Ekman P. An argument for basic emotions. Cogn Emot. 1992;6:169-200.
- Nishizawa S, Benkelfat C, Young SN, Leyton M, Mzengeza S, de Montigny C et al. Differences between males and females in rates of serotonin synthesis in human brain. Proceedings of the National Academy of Sciences. 1997;94:5308–13.
- 97. Nolen-Hoeksema S. Sex differences in unipolar depression: evidence and theory. Psychol Bull. 1987;101:259–82.
- 98. Banks J, Mazzonna F. The Effect of Education on Old Age Cognitive Abilities: evidence from a regression discontinuity design. Econ J. 2012;122:418–48.
- Fletcher J, Topping M, Zheng F, Lu Q. The effects of education on cognition in older age: evidence from genotyped siblings. Soc Sci Med. 2021;280:114044.
- 100. Schneeweis N, Skirbekk V, Winter-Ebmer R. Does Educ Improve Cogn Perform Four Decades After School Completion? Demography. 2014;51:619–43.

# **Publisher's Note**

Springer Nature remains neutral with regard to jurisdictional claims in published maps and institutional affiliations.