# **RESEARCH ARTICLE**

**Open Access** 

# Utilization of public health care by people with private health insurance: a systematic review and meta-analysis



Congcong Zhang<sup>1</sup>, Chenwei Fu<sup>1</sup>, Yimin Song<sup>1</sup>, Rong Feng<sup>1</sup>, Xinjuan Wu<sup>2\*</sup> and Yongning Li<sup>1\*</sup>

# **Abstract**

**Background:** The objective of this systematic review was to explore the association between private health insurance and health care utilization.

**Methods:** We searched the MEDLINE, EMBASE, and Cochrane Central Register of Controlled Trials (CENTRAL) electronic databases for relevant articles since 2010. Studies were eligible if they described original empirical research on the utilization of public health care by individuals with private health insurance, compared with individuals without private insurance. A pooled measure of association between insurance status with health care utilization was assessed through meta-analysis.

**Results:** Twenty-six articles were included in the final analysis. We found that patients with private insurance did not use more public health care than people without private insurance (P < 0.05). According to the subgroup analysis, people with private insurance were more likely to be hospitalized than people with no insurance (OR 1.67; 95% CI, 1.18 to 2.36).

**Conclusions:** People with private insurance did not increase their use of health care (outpatient services), compared to those without private insurance. Private health insurance coverage may ease the financial burden on patients and on the public health insurance system.

**Keywords:** Private health insurance, Health care utilization, Systematic review, Meta-analysis

# **Background**

As most countries across the world face rapidly escalating health expenditures, exorbitant out-of-pocket payments have resulted in high demand for supplementary private health insurance [1, 2]. For instance, in 2015, approximately 80% of households in the United States had to purchase at least one private health insurance plan, and more than 25% of Brazilians had private health insurance in 2019 [3, 4].

The role of private health insurance is fiercely debated. Some researchers believe that the use of private health insurance should be encouraged in order to ease the financial burden on patients and on social healthcare systems [5]. However, others maintain that the use of private health insurance will contribute to the current rapid increase in health expenditures, induce fragmentation of the healthcare system, and aggravate social inequity by increasing the gap in health care utilization between opposite ends of the socioeconomic spectrum [6, 7]. One of the critical controversies over private health insurance is its potential impact on health care utilization. If individuals with private health insurance increase their utilization of health care, the result will be inequity in health care



© The Author(s). 2020 **Open Access** This article is licensed under a Creative Commons Attribution 4.0 International License, which permits use, sharing, adaptation, distribution and reproduction in any medium or format, as long as you give appropriate credit to the original author(s) and the source, provide a link to the Creative Commons licence, and indicate if changes were made. The images or other third party material in this article are included in the article's Creative Commons licence, unless indicated otherwise in a credit line to the material. If material is not included in the article's Creative Commons licence and your intended use is not permitted by statutory regulation or exceeds the permitted use, you will need to obtain permission directly from the copyright holder. To view a copy of this licence, visit http://creativecommons.org/licenses/by/4.0/. The Creative Commons Public Domain Dedication waiver (http://creativecommons.org/publicdomain/zero/1.0/) applies to the data made available in this article, unless otherwise stated in a credit line to the data.

<sup>\*</sup> Correspondence: Wuxinjuan@pumch.cn; pumchcongcong@126.com

<sup>2</sup>Department of Nursing, Peking Union Medical College Hospital, No.1

Shuaifuyuan, Wangfujing Dongcheng District, Beijing 100730, China

<sup>1</sup>Department of International Medical Servicers, Peking Union Medical

College Hospital, No.1 Shuaifuyuan, Wangfujing Dongcheng District, Beijing

100730, China

Zhang et al. BMC Public Health (2020) 20:1153 Page 2 of 12

utilization between those who purchase private health insurance and those who do not.

Although previous studies have examined the effect of private insurance on the utilization of public health care in specific countries [3, 6], no study published to date has systematically investigated the issue on a global scale. However, it is necessary for stakeholders to understand the role that private insurance companies play the use of healthcare services from a macro perspective. The objective of this systematic review was to synthesize available evidence to compare the effect of private health insurance to the effect of having no (private) insurance or public health care insurance on the utilization of health care (inpatient and outpatient resources) among all kinds of patients worldwide.

## **Methods**

# Search strategy

This systematic review was performed in accordance with the recommendations of the Preferred Reporting Items for Systematic Reviews and Meta-Analyses (PRISMA) guidelines, but the review protocol was not registered [8]. Two reviewers searched MEDLINE, EMBASE, and the Cochrane Central Register of Controlled Trials (CEN-TRAL) databases for relevant articles published from January 1, 2010 to June 1, 2019. The search terms used included: "health insurance," "private or commercial health plan(s)," "private or commercial health insurance," "private or commercial health company," "health within six words around the word of utilization or utility," and "hospital within six words around the word of utilization or utility" (see detailed search strategies in Additional file 1). We searched for additional references by cross-checking the reference lists of the studies retrieved and of relevant reviews. We also contacted researchers in the field to identify trials that were eligible for inclusion.

# Inclusion and exclusion criteria

We included both prospective and retrospective longitudinal controlled studies in this systematic review. Studies were eligible if they described original empirical research on the utilization of health care by individuals with private health insurance. The eligibility criteria were: 1) original studies (randomized controlled trial, case-control, cohort, cross-sectional, or pre-post); 2) one group of study participants with private health insurance (exposure group); 3) one group of study participants without private insurance (control); 4) utilization of health care [outpatient services: emergency department (ED) visits, clinic visits; inpatient services: length of stay (LOS), hospitalization rate] as an outcome [9]; 5) publication in the English language in 2010 or later. Reviews, commentaries, protocols, editorials, case reports, qualitative research, and letters were excluded. Studies on diagnostic support (e.g., radiology, clinical pathology) were also excluded. If two articles were found to derive from the same study, only the original study was included. However, if different target outcomes were reported, then both papers were included.

# Study selection

Titles and abstracts were first screened for relevance by two independent reviewers, and full-text articles with potential eligibility were downloaded for further assessment. When consensus could not be reached, disagreements were resolved by consulting a third author.

#### Data collection

Data were collected with an extraction form validated in pilot studies. The data items extracted in this review were as follows: (1) The surname of the first author with the year in which the paper was published; (2) study design; (3) country in which the study was conducted; (4) full report or abstract; (5) target population; (6) target exposure group; (7) target control group; (8) target outcomes [emergency department (ED) visits, clinic visits, length of stay (LOS), and/or hospitalization rate]; (9) the numerical data included the number of visits to the ED, the percentages of visits to the ED, the rates of hospitalization, the rates of outpatient office visits, and the length of inpatient stays (days).

# **Quality assessment**

Risk of bias was assessed independently by two reviewers. We applied the ROBINS I tool to assess the risk of bias among non-randomized intervention studies [10]. Risk of bias was assessed at the study level, and these results were used to inform a GRADE evidence assessment [11].

# Statistical analysis

We performed meta-analyses of the studies to obtain a pooled estimate for the utilization of health care by individuals with private health insurance, compared with individuals without private health insurance. Odds ratios [with 95% confidence intervals (CIs)] were obtained for the rates of visits to the ED, the percentages of ED visits, and the rates of hospitalization with Review Manager 5.3 software [12]. Using the same software program, mean differences were obtained for the rates of outpatient office visits and the length of inpatient stay (days). Pvalues < 0.05 were considered as statistically significant. Between-study heterogeneity was measured using Cochrane's Q-test and the Higgins  $I^2$  statistic (P < 0.10or  $I^2 > 50\%$ ) was considered as statistically significant heterogeneity [13]. When heterogeneity was present, a random-effect model (Der Simonian and Laird method) was applied. The fixed-effect model was used in the absence of between-study heterogeneity (P > 0.10 or  $I^2 <$ 

Zhang et al. BMC Public Health (2020) 20:1153 Page 3 of 12

50%). As sensitivity analysis to confirm the robustness of our results, we performed a subgroup analysis for the control arm of no private health insurance in order to distinguish individuals with no insurance from individuals with public insurance.

#### Results

## Study selection

A total of 8727 articles were selected by searching the selected electronic databases, and an additional five records were identified by cross-checking the reference lists of retrieved studies or relevant reviews. After excluding duplicates and screening titles and abstracts, we obtained 181 articles for full-text review. We eliminated 155 papers from among the 181 originally identified, based on our inclusion and exclusion criteria. Ultimately, 26 articles were included in the analysis (Fig. 1).

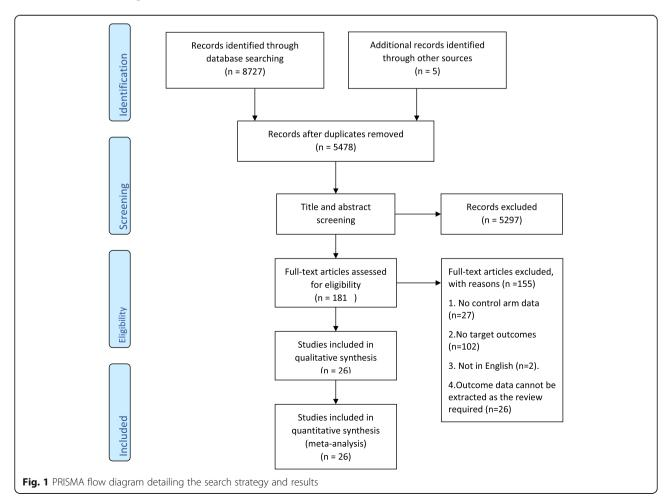
## Study characteristics

The basic characteristics and target outcomes of included studies are listed in Table 1. All included articles (n = 26) were observational studies, in the form of abstract (n = 6) or full report (n = 20). The studies included

in the meta-analysis had been conducted in the United States (57.7%, 15/26), Brazil (11.5%, 3/26), South Korea (7.7%, 2/26), Australia (7.7%, 2/26), India (7.7%, 2/26), Japan (3.8%, 1/26), and Germany (3.8%, 1/26). The study populations ranged from healthy controls to patients with specific diseases or medical conditions. Among the 26 studies included, 13 (50%) focusing on the comparison between private insurance and both no insurance and public insurance, 8 (30.8%) on the comparison between private insurance and no public insurance, and 5 studies (19.2%) compared private insurance with a lack of insurance.

#### Risk of bias

We evaluated risk of bias for all full reports included in the meta-analysis (n = 20) with the ROBINS I tool. We did not assess the risk of bias in abstracts because there was insufficient information for the evaluation of methodological quality. Figure 2a shows the risk of bias for each cohort. Evaluations for each domain are shown in Fig. 2b. These figures did not include studies reported as abstracts only.



Outpatient service (outpatient visits) and inpatient services (rate of hospitalization)

Inpatient service (LOS)

No insurance and public insurance

Private insurance

Patients with breast cancer

Retrospective cohort study

India

Abstract

Abraham

et al. [17] 2017 No private insurance

Private health insurance

Adults ≥18 years of age.

Retrospective case control

Brazil

Full report

Araujo et al. [18] 2017

			outpatient of	isits)
	Target Outcome(s)	Inpatient service (LOS)	Outpatient service (ED visit and outpatient visit) and inpatient service (rate of hospitalization)	Outpatient service (outpatient v
	Target Control Group (s)	Nondisabled public insurance Inpatient service (LOS)	Public insurance and no insurance	No insurance and two kinds of Outpatient service (outpatient visits) public insurance
	Target Exposure Group	Private insurance	Private insurance	Private insurance
	Study Population	Patients with nonvariceal upper gastrointestinal hemorrhage	The Affordable Care Act (ACA) target population	Patients with breast, oral and Private insurance ovarian cancer
cluded articles	Author, year Full Country Study Design of Report or publication Abstract	Retrospective cohort study	Retrospective cohort study	Retrospective cohort study
of the in	Country	The United States	The United States	India
ıracteristic	Full Report or Abstract	Full report	Full report	Abstract
Table 1 Cha	Author, year of publication	Abougergi et al. [14] 2019	Abraham et al. [15] 2014	Abraham et al. [16]

	Outpatient service (ED visit and outpatient visit) and inpatient service (rate of hospitalization)	Outpatient service (outpatient visits) and inpatient services (rate of hospitalization)	Outpatient service (outpatient visits)	Outpatient service (outpatient visits)	Outpatient service (outpatient visits)	Outpatient service (ED visit)	Outpatient service (ED visit and outpatient visit) and inpatient service (inpatient LOS and rate of hospitalization)	Outpatient service (ED visit)	Inpatient service (LOS)
	Public insurance (Medicaid)	No insurance and public insurance	No insurance and public insurance	No insurance coverage	No insurance and public insurance (Medicare and Medicaid)	Public insurance (Medicare and Outpatient service (ED visit) Medicaid)	No insurance and public insurance (Medicare and Medicaid)	No health insurance and public health insurance	Public insurance (Medicare)
	Commercial insurance (qualified health plans, QHPs)	Private insurance	Private insurance	Private health insurance	Private health insurance	Private insurance	Private insurance	Private health insurance	Private health insurance
	Adults aged 18–64 years	Population of California counties	Adult diabetic patients	Household survey population Private health insurance	Patients with non-emergency Private health insurance visits	noninstitutionalized US civilian population	Individuals with epilepsy	Patients ages 18 to 54 years with acute asthma	Inpatient patients
study	Retrospective cohort study	Retrospective cohort study	Retrospective cohort study	Retrospective cohort study	Retrospective case control study	Cross-sectional household interview survey	Retrospective cohort study	Retrospective case control study	Retrospective cohort study
	The United States	The United States	The United States	Brazil	The United States	The United States	The United States	The United States	The United
	Abstract	Full text	Abstract	Full	Full	Full	Full	Full	Full report
	Bhandari et al. [19] 2018	Cunningham et al. [20] 2018	Dabbous et al. [21] 2014	Fontenelle et al. [22] 2018	Gandhi et al. [23] 2014	Ginde et al. [24] 2012	Halpern et al. Full [25] 2011 repo	Hasegawa et al. [26] 2014	Henke et al. [27] 2013

_
D,
0
$\supset$
2
₹
5
9
$\leq$
S
ŭ
Ŭ
$\equiv$
⊏
$\sigma$
$\overline{C}$
ŭ
Ō
ゔ
( )
č
=
Φ
£
ō
0
S
$\underline{\underline{\circ}}$
St
Ľ
Ū
t
ă
_
g
_
$\cup$
_
۸.
<u>•</u>
◙
<u>ल</u>
_

	מומרורווזוור		ממום ביומומרירווזיורים כן מוזר וויכוממרים מוניכורים (בסוימוזים מים ביומומרים (בסוימוזים מים ביומומרים (בסוימוזים	Originaca)			
Author, year of publication	Full Report or Abstract	Country	Study Design	Study Population	Target Exposure Group	Target Control Group (s)	Target Outcome(s)
		States					
Hullegie et al. [28] 2010	I. Full report	Germany	Retrospective cohort study	West German individuals	Private insurance	Public insurance	Outpatient service (outpatient visit) and inpatient service (inpatient LOS)
Jeon et al. [29] 2013	Full report	South Korea	Retrospective cohort study	Adults participating in Korea Health Panel Survey (KHPS)	Private insurance	No private insurance	Outpatient service (outpatient visit) and inpatient service (inpatient LOS and rate of hospitalization)
Leach et al. [30] 2012	Full report	Australia	Retrospective cohort study	Participants aged 15–93 years old	Private health insurance	No insurance	Outpatient service (outpatient visit)
Mandsager et al. [31] 2015	Full report	The United States	Retrospective cohort study	Health center patients	Private insurance	Public insurance	Outpatient service (outpatient visit)
Pomerantz et al. [32] 2013	Abstract	Brazil	Retrospective cohort study	Survey adults in Brazil	Private insurance	Public insurance	Outpatient service (ED visits) and inpatient service (inpatient LOS and rate of hospitalization)
Rice et al. [33] 2014	Full report	The United States	Retrospective cohort study	Diabetic Patients	private/employer- sponsored insurance (ESI)	Public insurance (Medicaid)	Outpatient service (ED visits) and inpatient service (inpatient LOS)
Sarkar et al. [34] 2017	Full report	The United States	Retrospective cohort study	Population of children with special health care needs (CSHCN) in Ohio	Private insurance	Public insurance (Medicaid)	Outpatient service (ED visits) and inpatient service (rate of hospitalization)
Shmueli et al. [35] 2014	. Full report	Australia	Retrospective cohort study	Inpatients of the public New South Wales hospitals	Private insurance	Public insurance	Inpatient service (inpatient LOS)
Terveen et al. [36] 2015	. Abstract	The United States	Retrospective cohort study	Pediatric ophthalmic inpatients	Private insurance	Public insurance (Medicaid)	Inpatient service (inpatient LOS)
Yoshioka et al. [37] 2010	Full report	Japan	Retrospective cohort study	Community-dwelling frail elderly people	Private insurance provided by private care management agencies	Public insurance provided by social welfare corporations or public agencies)	Outpatient service (outpatient visit)
You et al. [38] 2018	Full report	South Korea	Retrospective cohort study	Diabetes outpatients	Supplementary private health insurance (SPHI)	Without SPHI	Outpatient service (outpatient visits) and inpatient services (rate of hospitalization)
Young et al. [39] 2009	Full report	The United States	Retrospective cohort study	Children with autism	Private insurance	Public insurance (Medicaid)	Outpatient service (outpatient visits)
Abbreviations:	10S length o	f ctay FD en	Ahhraviations: 105 langth of stay E) americancy department				

Abbreviations: LOS length of stay, ED emergency department

Zhang et al. BMC Public Health (2020) 20:1153 Page 6 of 12

# Utilization of outpatient services

All detailed data extraction results can be found in Additional file 1.

#### FD visits

We used the data from 5 studies, which collectively included > 500,000,000 participants, to determine the odds ratio (OR) for a comparison of the rates of ED visits among people with private insurance, compared to people without private insurance [15, 19, 20, 25, 34]. The pooled results yielded an OR of 1.01 (95% CI 0.58–1.76) (Fig. 3a). There was no significant difference between people with private insurance and people without private insurance in the rate of ED visits. The results of subgroup analysis showed that this OR was similar for people with public insurance and people with no insurance (Fig. 4a).

Three included studies, which included 285,570 participants, reported the percentage of study participants who had visited the ED [24, 26, 32]. The proportion of those with private insurance who visited the ED was similar to the proportion of people without private insurance who visited the ED. The OR for pooled results was 0.65 (95% CI 0.27–1.60). See Fig. 3b

The results of subgroup analysis (Fig. 4b) showed that there was no significant difference between the percentage of people with private insurance who visited the ED and either those with public insurance or those with no insurance at all.

## Rate of outpatient office visits

We used the data from 7 studies, which included 120,887 participants, to determine the mean difference in the rate of outpatient office visits between people with private insurance and people without private insurance. After pooling the results, the mean difference was -0.19 (95% CI -0.29 to -0.09) (see forest plot in Fig. 3c). People with private insurance were significantly less likely to visit the hospital as outpatients than people without private insurance. According to the subgroup analysis, people with private insurance were less likely to visit the outpatient office, compared to people with public insurance, and also compared to people without insurance (P <0.05) (see forest plot in Fig. 4c). In Additional file 1, we present the data pertaining to outpatient visits that could not be included in the meta-analysis (9 articles) [15-18, 21, 25, 32, 37, 38]. The favorable results (more outpatient visits) for both people with private insurance and people without private insurance were reported.

# Utilization of inpatient services Inpatient LOS

We used the data from 4 studies, which included 304, 431 participants, to determine the mean difference in LOS (days) between people with private insurance and people without private insurance [27–29, 33]. The mean difference in pooled results was 2.01 (95% CI – 0.15 to 4.17, Fig. 3d). There was no significant difference between people with private insurance and people without private insurance in terms of inpatient LOS.

According to the subgroup analysis (Fig. 4d), compared to people with public insurance, people with private insurance were more likely to stay longer in the hospital (mean difference (days) = 2.82, 95% CI 0.38-5.27). While there was only one study left for compared to people without private insurance with the results of mean difference of LOS (-1.30, 95% CI -2.15 to -0.45), which means the favorite result (longer of LOS) for people without private insurance.

In Additional file 1, we list the data for the mean difference in LOS from 6 articles that could not be included in the meta-analysis [14, 16, 19, 25, 35, 36]. Favorable results (longer LOS) for both people with private insurance and people without private insurance were reported.

# Rate of hospitalization

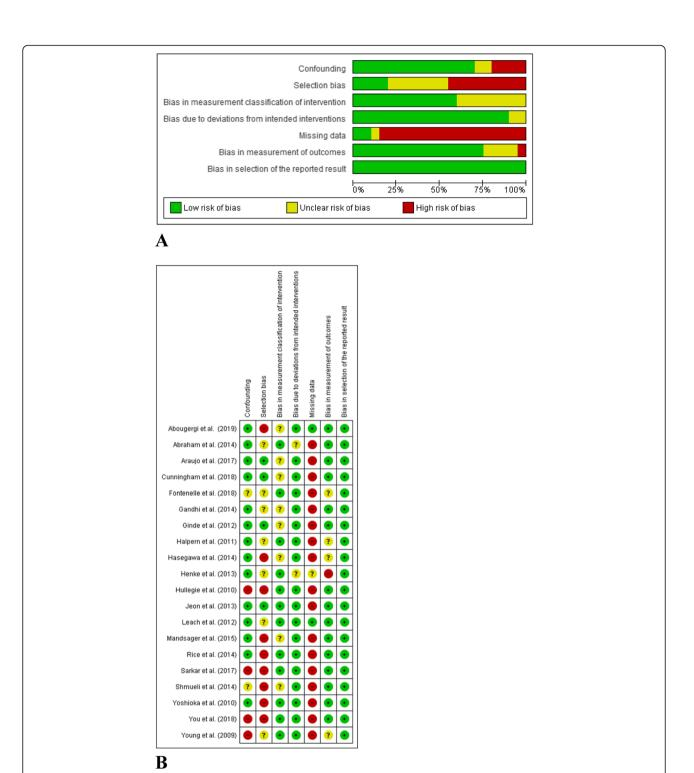
We used the data from 7 studies, which included > 500,000,000 participants in determining the OR for the rate of hospitalization among those with private insurance, compared with those without private insurance [15, 20, 25, 29, 32, 34, 38]. The OR for the pooled results was 1.00 (95% CI 0.58–1.70) (see forest plot in Fig. 3e). There was no significant difference in the rate of hospitalization between people with private insurance and people without private insurance.

According to the subgroup analysis (Fig. 4e), those with public insurance and those with private insurance had similar rates of hospitalization (OR = 0.72, 95% CI 0.33-1.60). Compared to people with no insurance, people with private insurance were more likely to be hospitalized (OR 1.67; 95% CI, 1.18-2.36).

# The certainty of the evidence (GRADE)

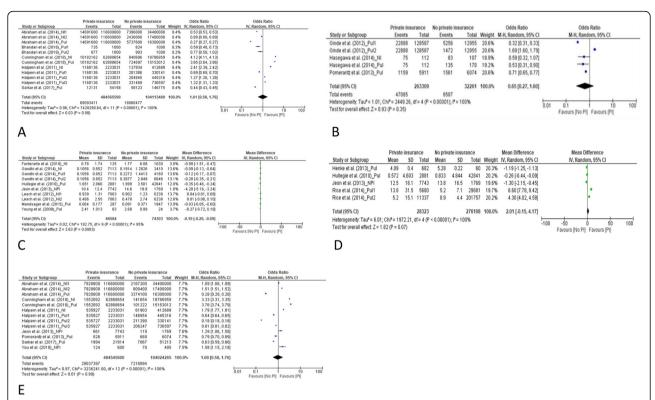
The certainty of the evidence ranged from low to moderate. The observational study design meant the GRADE rating started as moderate certainty (Table 2), and almost all studies (except Abougergi et al. 2019) were missing data. Furthermore, we considered it likely that possible biases and confounding factors would have had a significant impact on the results presented in abstract form only.

Zhang et al. BMC Public Health (2020) 20:1153 Page 7 of 12



**Fig. 2** Risk of bias assessment. **a** Risk of bias graph: review authors' judgements about each risk of bias item presented as percentages across all included full reported studies (*n* = 20). **b** Risk of bias summary: review authors' judgements about each risk of bias item for each included full reported study

Zhang et al. BMC Public Health (2020) 20:1153 Page 8 of 12



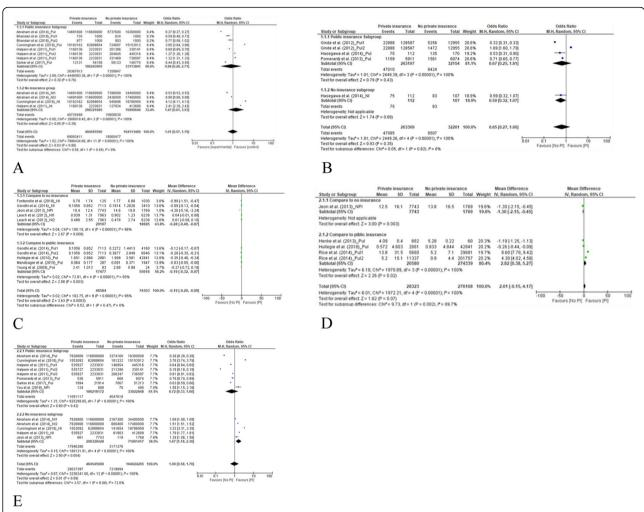
**Fig. 3** Forest plots of the total pooling results. **a** for comparison of the rates of emergency department visits between private insurance and no private insurance. **b** for comparison of the percentages of emergency department visits between those with private insurance and those without private insurance. **c** for comparison of the rates of outpatient office visits between private insurance and no private insurance. **d** for comparison of the rates of outpatient office visits between private insurance. **e** for comparison of the length of inpatient stay (days) between those with private insurance and those without private insurance

# Discussion

In this systematic review, we investigated whether people with private insurance were more likely to utilize health care than those without private insurance. According to the results of the meta-analysis, the utilization was similar between those with and those without private health insurance. For the target outcome of outpatient office visits, people with private insurance were less likely to visit the outpatient office than people without private insurance (mean difference = -0.19 (95% CI -0.29 to -0.09)). In theory, people with private insurance should have more access to health care. However, our results indicate that there was no significant increase in the consumption of healthcare services among individuals with private health insurance. In one of the dimensions examined, those with private health insurance coverage actually used fewer of the health care available to them. One possible explanation is that the utilization of medical services was more directly correlated with the need for the service than with insurance coverage, as suggested by previous studies [40– 42]. Private health insurance coverage does not appear to increase the utilization of health care and may ease the financial burdens on patients and social health insurance plans.

The results of subgroup analysis to identify differences between those without insurance and those with public insurance showed that most results were consistent with the total pooled results. For LOS, people with private insurance were more likely to stay longer in the hospital, compared to people with public insurance (mean difference (days) = 2.82, 95% CI 0.38–5.27). With regard to the rate of hospitalization, compared to people without any insurance, people with private insurance were more likely to be hospitalized (OR 1.67; 95% CI, 1.18–2.36). As inpatient services are more tightly linked to medical necessity than outpatient services, these results reflect the potential for private insurance to relieve patients' financial burden.

To our best knowledge, this systematic review is the first review to assess the impact of private insurance coverage on the utilization of health care across the globe. This study strictly followed the standards for Zhang et al. BMC Public Health (2020) 20:1153 Page 9 of 12



**Fig. 4** Forest plots of subgroup analysis according to the control of public insurance and no health insurance. **a** for comparison of the rates of emergency department visits between private insurance and no private insurance. **b** for comparison of the percentages of emergency department visits between those with private insurance and those without private insurance. **c** for comparison of the rates of outpatient office visits between private insurance and no private insurance. **d** Comparison of the length of inpatient stay (days) between those with private insurance and those without private insurance. **e** Comparison of the rates of hospitalization between individuals with private insurance and those with no private insurance

systematic reviews, including explicit eligibility criteria, duplicated independent assessments of eligibility, and a comprehensive literature search. One limitation of this study was that more than half of the included studies were conducted in the United States, which restricted the external validity of the results. Another limitation of this review is that the results may have been confounded by selection bias due to divergences in methodology among health care systems. Next, the evidence of this present study has temporal limitations. Studies on this topic were conducted prior to 2010. However, we restricted the search period to years from 2010 onward in order to focus our investigation on current insurance policy. Finally, as there is no standardized tool for the

assessment of abstract quality, all abstracts included in the review were not graded in terms of quality. This fact may limit the ability of other researchers to extrapolate from the results reported here. Additional studies will be necessary to explore these issues.

# **Conclusion**

People with private insurance did not increase their utilization of health care (outpatient services), compared to those without private insurance. Private health insurance coverage may ease the financial burdens on patients and on the public health insurance system.

Page 10 of 12 Zhang et al. BMC Public Health (2020) 20:1153

Certaint	Certainty assessment						№ of patients		Effect		Certainty	Importance
№ of studies	Study design	Risk of bias	Risk of Inconsistency Indirectness Imprecision Other bias	Indirectness	Imprecision	Other considerations	[PI]	[NPI]	Relative (95% CI)	Absolute (95% CI)		
Percen	Percentage of ED visits	ts										
2	observational serious serious <sup>b</sup> studies	serious	serious <sup>b</sup>	not serious	not serious not serious none	none	47,085/263309 (17.9%)	8507/32261 (26.4%)	<b>OR 0.65</b> (0.27 to 1.60)	<b>75 fewer per 1000</b> (from 176 fewer to 101 more)	00M MO7	IMPORTANT
Rate of	Rate of ED visits											
12	observational serious serious <sup>b</sup> studies	serious	serious <sup>b</sup>	not serious	not serious not serious none	none	69,093,411/ 484565590 (14.3%)	18,060,477/ 104113489 (17.3%)	<b>OR 1.01</b> (0.58 to 1.76)	<b>1 more per 1000</b> (from 65 fewer to 96 more)	MO7	IMPORTANT
Rate of	Rate of outpatient visits	its										
10	observational serious not serious studies	serious		not serious	not serious none	none	46,584	74,303	I	MD <b>0.19 lower</b> (0.29 lower to 0.09 lower)	<b>ФФФ</b> О MODERATE	IMPORTANT
npatie	Inpatient length of say	<u>~</u>										
10	observational serious serious <sup>b</sup> studies	serious	serious <sup>b</sup>	not serious	not serious	none	28,323	276,108	1	MD <b>2.01 higher</b> (0.15 lower	мол ФФ00	IMPORTANT
Rates c	Rates of hospitalization	uc										
13	observational serious serious <sup>b</sup> studies	serious	serious <sup>b</sup>	not serious	not serious not serious none	none	29,037,397/ 484545600 (6.0%)	7,218,894/ 104024265 (6.9%)	<b>OR 1.00</b> (0.58 to 1.70)	<b>0 fewer per 1000</b> (from 28 fewer to 43 more)	MO7	IMPORTANT

CI Confidence interval, OR Odds ratio, MD Mean difference, PI private insurance, NPI no private insurance Explanations

<sup>a</sup> All included full reports had the problem of missing data

<sup>b</sup> Favorable results for both people with private insurance and people without private insurance were reported

<sup>c</sup> Having the problem of missing data and some data came from abstracts

Zhang et al. BMC Public Health (2020) 20:1153 Page 11 of 12

# **Supplementary information**

**Supplementary information** accompanies this paper at https://doi.org/10. 1186/s12889-020-08861-9.

#### Additional file 1.

#### Abbreviations

PRISMA: Preferred Reporting Items for Systematic Reviews and Meta-Analyses; CENTRAL: Cochrane Central Register of Controlled Trials; ED: Emergency department; LOS: Length of stay; CIs: Confidence intervals; OR: Odds ratio

## Acknowledgments

I am grateful to my department leaders and my family for their great encouragement, support and help to this project.

#### Authors' contributions

CZ was responsible for the search strategy, designing, testing of the data extraction form, and writing the initial draft. YL and XW provided input for the design, analyses and reporting. XW was responsible for the conception, designing of the survey and critical review the final draft. CZ and CF were involved in designing and testing of the data extraction form. CZ, CF, YS and RF contributed to quality checking of the data and the manuscript writing. All authors contributed to the protocol and approved the final manuscript.

#### Funding

This research did not receive any specific grant from funding agencies in the public, commercial, or not-for-profit sectors.

#### Availability of data and materials

The datasets used during the current study are available from the corresponding author on reasonable request.

# Ethics approval and consent to participate

The present project is a systematic review based on review of publicly reported literature, which does not require ethics review.

# Consent for publication

Not applicable.

## Competing interests

The authors declare that they have no competing interests.

Received: 20 January 2020 Accepted: 6 May 2020 Published online: 23 July 2020

## References

- Tamblyn R, Laprise R, Hanley JA, Abrahamowicz M, Scott S, Mayo N, et al. Adverse events associated with prescription drug cost-sharing among poor and elderly persons. Jama. 2001;285:421–9.
- Manning WG, Newhouse JP, Duan N, Keeler EB, Leibowitz A, Marquis MS. Health insurance and the demand for medical care: evidence from a randomized experiment. Am Econ Rev. 1987;77:251–77.
- Fontenelle LF, Sarti TD, Camargo MBJ, Maciel ELN, Barros AJD. Utilization of the Brazilian public health system by privately insured individuals: a literature review. Cad Saude Publica. 2019;35:e00004118.
- Barnett JC, Vornovitsky MS. Health insurance coverage in the United States: 2015. Washington, DC: US Government Printing Office; 2016.
- 5. Iglehart JK. Canada's health care system. In: Mass Medical Soc; 1986.
- Sohn M, Jung M. Effects of public and private health insurance on medical service utilization in the National Health Insurance System: national panel study in the Republic of Korea. BMC Health Serv Res. 2016;16:503.
- Bodenheimer T. Should we abolish the private health insurance industry? Int J Health Serv. 1990;20:199–220.
- Moher D, Liberati A, Tetzlaff J, Altman DG. Preferred reporting items for systematic reviews and meta-analyses: the PRISMA statement. Int J Surg. 2010:8:336–41.
- Carrasquillo O. Health Care Utilization. In: Gellman MD, Turner JR, editors. Encyclopedia of Behavioral Medicine. New York: Springer New York; 2013. p. 909–10.

- Sterne JA, Hernan MA, Reeves BC, Savovic J, Berkman ND, Viswanathan M, et al. ROBINS-I: a tool for assessing risk of bias in non-randomised studies of interventions. Bmj. 2016;355:i4919.
- Guyatt GH, Oxman AD, Vist GE, Kunz R, Falck-Ytter Y, Alonso-Coello P, et al. GRADE: an emerging consensus on rating quality of evidence and strength of recommendations. Bmj. 2008;336:924–6.
- Manager R: Version 5.0. In.: The Nordic Cochrane Centre, The Cochrane Collaboration Copenhagen, Denmark; 2008.
- DerSimonian R, Laird N. Meta-analysis in clinical trials. Control Clin Trials. 1986:7:177–88.
- Abougergi MS, Avila P, Saltzman JR. Impact of insurance status and race on outcomes in Nonvariceal upper gastrointestinal hemorrhage: a nationwide analysis. J Clin Gastroenterol. 2019;53:E12–E8.
- Abraham JM. How might the affordable care Act's coverage expansion provisions influence demand for medical care? Milbank Q. 2014;92:63–87.
- Abraham PS, Greene M. The impact of different types of payer on healthcare resource utilization and costs among cancer patients in India. Value Health. 2017;20(5):A131.
- Abraham PS, Greene M, Eguale T, Rodriguez-Monguio R, Seoane-Vazquez E. Impact of payer on healthcare resource utilization and costs among breast cancer patients in India. Value Health. 2017;20(5):A128.
- Araujo MEA, Silva MT, Galvao TF, Pereira MG. Prevalence of health services usage and associated factors in the Amazon region of Brazil: A populationbased cross-sectional study. BMJ Open. 2017;7(11) (no pagination).
- Bhandari NR, Chopra DA, Kathe N, Moore G, Lewis K, Li C, et al. Contrasting utilization of inpatient hospitalizations and emergency department visits between medicaid and commercially insured arkansans. Value Health. 2018; 21(Supplement 1):S131.
- Cunningham P, Sheng Y. Trends in preventable inpatient and emergency department utilization in California between 2012 and 2015. Med Care. 2018;56:544–50.
- Dabbous FM, Dorey J, Thokagevistk K, Toumi M. Impact of health insurance status on health care resource utilization among diabetic patients in the United States. Value Health. 2014;17(3):A252.
- Fontenelle LF, Camargo MBJ, Bertoldi AD, Goncalves H, Maciel ELN, Barros AJD. Utilization of basic health units of FHS according to private health insurance. Revista de Saude Publica. 2018;52:55.
- Gandhi SO, Grant LP, Sabik LM. Trends in nonemergent use of emergency departments by health insurance status. Med Care Res Rev. 2014;71:496– 521.
- 24. Ginde AA, Lowe RA, Wiler JL. Health insurance status change and emergency department use among US adults. Arch Intern Med. 2012;172:
- Halpern MT, Renaud JM, Vickrey BG. Impact of insurance status on access to care and out-of-pocket costs for U.S. individuals with epilepsy. Epilepsy Behav. 2011:22:483–9.
- Hasegawa K, Sullivan AF, Tovar Hirashima E, Gaeta TJ, Fee C, Turner SJ, et al.
   A Multicenter Observational Study of US Adults with Acute Asthma: Who Are the Frequent Users of the Emergency Department? J Allergy Clin Immunol: In Pract. 2014;2:733–40.e3.
- Henke RM, Maeda JL, Marder WD, Friedman BS, Wong HS. Medicare and commercial inpatient resource use: impact of hospital competition. Am J Manag Care. 2013;19:e238–e48.
- Hullegie P, Klein TJ. The effect of private health insurance on medical care utilization and self-assessed health in Germany. Health Econ. 2010;19:1048–62.
- Jeon B, Kwon S. Effect of private health insurance on health care utilization in a universal public insurance system: a case of South Korea. Health Policy. 2013;113:69–76.
- Leach LS, Butterworth P, Whiteford H. Private health insurance, mental health and service use in Australia. Aust N Z J Psychiatry. 2012;46:468–75.
- Mandsager P, Lebrun-Harris LA, Sripipatana A. Health center patients' insurance status and healthcare use prior to implementation of the affordable care act. Am J Prev Med. 2015;49:545–52.
- 32. Pomerantz D, Machado M, DiBonaventura M. The impact of private versus public insurance on health status, work productivity and health care utilization for individuals residing in Brazil. Value Health. 2013;16(3):A76.
- Rice JB, Desai U, Cummings AK, Birnbaum HG, Skornicki M, Parsons NB. Burden of diabetic foot ulcers for medicare and private insurers. Diabetes Care. 2014;37:651–8.
- Sarkar M, Earley ER, Asti L, Chisolm DJ. Differences in health care needs, health care utilization, and health care outcomes among children with

Zhang et al. BMC Public Health (2020) 20:1153 Page 12 of 12

- special health care needs in Ohio: a comparative analysis between Medicaid and private insurance. J Public Health Manag Pract. 2017;23:e1–9.
- 35. Shmueli A, Savage E. Private and public patients in public hospitals in Australia. Health Policy. 2014;115:189–95.
- Terveen DC, Hsu BS, Tufty GT. The impact of insurance status on hospital resource utilization in pediatric ophthalmic inpatients. J AAPOS. 2015;19(4): e65.
- Yoshioka Y, Tamiya N, Kashiwagi M, Sato M, Okubo I. Comparison of public and private care management agencies under public long-term care insurance in Japan: a cross-sectional study. Geriatr Gerontol Int. 2010;10:48– 55
- 38. You CH, Choi JH, Kang S, Oh EH, Kwon YD. Association between supplementary private health insurance and visits to physician offices versus hospital outpatient departments among adults with diabetes in the universal public insurance system. PLoS ONE. 2018;13(4) (no pagination).
- Young A, Ruble L, McGrew J. Public vs. private insurance: cost, use, accessibility, and outcomes of services for children with autism spectrum disorders. Res Autism Spectr Disord. 2009;3:1023–33.
- 40. Geil P, Million A, Rotte R, Zimmermann KF. Economic incentives and hospitalization in Germany. J Appl Econ. 1997;12:295–311.
- Riphahn RT, Wambach A, Million A. Incentive effects in the demand for health care: a bivariate panel count data estimation. J Appl Econ. 2003;18: 387–405.
- 42. Jürges H. Health insurance status and physician behavior in Germany. Schmollers Jahr. 2009;129:297.

# **Publisher's Note**

Springer Nature remains neutral with regard to jurisdictional claims in published maps and institutional affiliations.

# Ready to submit your research? Choose BMC and benefit from:

- fast, convenient online submission
- thorough peer review by experienced researchers in your field
- rapid publication on acceptance
- support for research data, including large and complex data types
- gold Open Access which fosters wider collaboration and increased citations
- maximum visibility for your research: over 100M website views per year

# At BMC, research is always in progress.

Learn more biomedcentral.com/submissions

