
## **RESEARCH ARTICLE**

**Open Access** 





Anouk Overbeek<sup>1\*</sup>, Judith A. C. Rietjens<sup>1</sup>, Lea J. Jabbarian<sup>1</sup>, Johan Severijnen<sup>2</sup>, Siebe J. Swart<sup>3</sup>, Agnes van der Heide<sup>1</sup> and Ida J. Korfage<sup>1</sup>

## **Abstract**

**Background:** Frail older adults are increasingly expected to self-manage their health and healthcare. We assessed the extent to which this group is able to take up this responsibility by measuring their level of activation as patients (i.e. their knowledge, skills and confidence to self-manage their health and healthcare). Further, we studied which characteristics of older adults were associated with patient activation.

**Methods:** In this cross-sectional study 200 frail, competent adults (median age 87 years) participated. Participants were community-dwelling adults who received home care and residents of care homes. Data were collected via personal interviews in participants' homes. The main outcome measure was patient activation assessed by the short version of the Patient Activation Measure (PAM-13; range: 0–100). The PAM distinguishes four levels of increasing activation with level 1 indicating poor patient activation and level 4 adequate patient activation. Other studied variables were: multimorbidity, type of residency, frailty (Tilburg Frailty Index), mental competence (Mini Mental State Examination), health-related quality of life (SF-12), satisfaction with healthcare (subscale Patient Satisfaction Questionnaire) and personal characteristics (age, gender, marital status, educational level). Regression analyses were performed to investigate which variables were associated with patient activation.

**Results:** Participants had a median PAM score of 51. Thirty-nine percent had level 1 activation, 31% level 2, 26% level 3 and 5% level 4. Fifty-nine percent of community dwelling adults had level 1 or 2 activation versus 81% of care home residents (p = 0.007). Mental competence (Effect: 0.52, Cl: 0.03–1.01, p = 0.04) and health-related quality of life (Effect: 0.15, Cl: 0.01–0.30, p = 0.04 for physical health; Effect: 0.20, Cl: 0.07–0.34, p = 0.003 for mental health) were positively associated with patient activation. Frailty (Effect: -1.06, Cl: -1.75 – -0.36, p = 0.003) was negatively associated with patient activation.

**Conclusions:** The majority of this frail and very old study population, especially those with a lower health-related quality of life, may be unable to self-manage their health and healthcare to the level expected from them. The increasing population of frail older adults may need help in managing their health and healthcare.

**Keywords:** Patient activation, Patient activation measure, Older adults, Health-related quality of life, Frailty

## **Background**

"Frailty is a process of an accumulation of physical, psychological and/or social deficits in functioning which increase the chance of adverse health outcomes (functional disabilities, admission to an institution, death) [1]." In the Netherlands, around 27% of older adults aged 65 and over are frail. This percentage includes older adults

living independently (of whom one quarter are frail) and older people living in an institution, e.g. a care home (of whom three-quarters are frail) [1].

Currently, governments in many Western countries including the Netherlands are reforming their healthcare sectors [2] and develop policies that aim to reduce institutional care, thereby encouraging frail older adults to remain community-dwelling [3, 4]. Since these efforts align with the preferences of many older adults [5], these policies may well be successful. However, their success relies on the degree of older adults' ability to manage

Full list of author information is available at the end of the article



<sup>\*</sup> Correspondence: a.overbeek@erasmusmc.nl

<sup>&</sup>lt;sup>1</sup>Department of Public Health, Erasmus MC, PO Box 2040, 3000, CA, Rotterdam, the Netherlands

their lives, health and healthcare by themselves while community-dwelling [6], where possible assisted by (informal) caregivers. The question is whether frail older adults have sufficient abilities to do so. Older adults often have lower health literacy skills than younger adults [7] and often find it difficult to take an active role in healthcare decision-making [8]. This suggests that the levels of patient activation in older adults may be relatively low.

Patient activation refers to the motivation, knowledge, skills and confidence that equip adults to be actively engaged in their health and healthcare [9]. Hibbard et al. came up with the following conceptual definition of patient activation: "Those who are activated believe patients have important roles to play in self-managing care, collaborating with providers, and maintaining their health. They know how to manage their condition and maintain functioning and prevent health declines; and they have the skills and behavioral repertoire to manage their condition, collaborate with their health providers, maintain their health functioning, and access appropriate and high-quality care [9]." According to Hibbard et al., activation is developmental in nature and involves four increasing levels [9]. Cross-sectional studies among populations with a range of conditions and economic backgrounds reported that adults' activation levels were positively related to their health status (e.g. healthrelated quality of life, which refers to the perceived wellbeing in physical, mental and social domains of life), healthy behaviors (e.g. physical activity, healthy diet), appropriate use of healthcare systems (e.g. not delaying doctor visits) and satisfaction with care services [10, 11]. Females, younger adults and those with higher education and income levels have been shown to have higher activation levels [12, 13]. Longitudinal studies suggest that the level of patient activation is also predictive of future health outcomes [14, 15]. For instance, Hibbard et al. assessed activation levels of adults with chronic conditions [15]. After four years of follow-up, less activated adults had "significant worse levels of medication adherence, getting recommended care, health behaviors, functional health, emergency department use, and hospitalizations" than the most activated adults [15].

Until now, only few studies have investigated patient activation among older adults [16–19]. The studied adults were not necessarily frail and their mean ages varied from 71 [17] to 77 [18]. Investigating patient activation among frail, very old adults is relevant because this population has high needs for healthcare and is more and more expected to manage their lives, health and healthcare by themselves. In this explorative study we determined the degree of patient activation in frail, very old adults. Furthermore, we aim to assess which personal (age, gender, marital status and education) and

other characteristics (multimorbidity, type of residency, frailty level, mental competence, physical health, mental health and satisfaction with healthcare) are associated with patient activation in this population.

#### Methods

#### Study design and population

This study had a cross-sectional design. We used data from the baseline assessment in a cluster randomised controlled trial on the effects of Advance Care Planning. Information on the study protocol of the trial can be found elsewhere [20]. The study population consisted of both community-dwelling older adults who received regular care from a home care organisation, such as assistance with activities of daily living (ADL), self-care or domestic help, and older adults residing in one of 16 residential care homes of a large long term care organisation in Rotterdam, the Netherlands. In Netherlands, adults are admitted to residential care homes if they are no longer able to live on their own home due to illness, disabilities and/or old age. They can get assistance with ADL, self-care, medication use and/ or domestic help 24 h a day. However, the medical care and treatment provided by residential care homes is very limited and residents are required to manage this by themselves (e.g. by consulting their general practitioner or other physicians). Dutch nursing homes on the other hand, employ their own medical, paramedical and psychosocial staff, including a specially trained nursing home physician. Their residents are often more disabled and need more help with ADL than residential care home residents [21].

To be eligible for participation, adults had to be ≥75 years, frail and mentally competent. Frailty was operationalised as a score of ≥5 on the Tilburg Frailty Index (TFI, range 0–15) [22]. The TFI consists of a physical (range: 0–8), psychological (range: 0–4) and a social domain (range: 0–3). Mental competency was based on the score of the Mini Mental State Examination (MMSE, range 0–30) [23]. MMSE scores between 0 and 16 are indicative of mental incapacity [24], therefore we used a score of ≥17 as criterion for inclusion. The care staff initially indicated which adults were likely eligible. Eligibility was subsequently confirmed by the research team using the instruments described above.

## Measures

Personal interviews were conducted during the period March 2014 – April 2015. Through a subscale of the TFI, we collected socio-demographic data on age, gender, marital status, multimorbidity (2 diseases or chronic disorders) and education level. Education level was defined as the highest educational qualification achieved (low = none or primary education; middle =

secondary education; high = higher professional or university education). To determine the degree of knowledge, skills and confidence for self-management of health and healthcare, we used the short version of the Patient Activation Measure (PAM-13) [9, 13]. The PAM consists of 13 statements, such as "I know how to prevent problems with my health" and "I am confident that I can tell a doctor my concerns, even when he or she does not ask". The four answer options range from "disagree strongly" to "agree strongly" and a fifth response option is "not applicable". We used a conversion table provided by the developers (Insignia Health) to calculate a standardised activation score ranging from 0 to 100 (the PAM score). Besides the PAM score, with higher scores indicating more activation, the conversion table automatically calculates four levels of patient activation. At level one (PAM scores ≤47.0), adults "tend to be overwhelmed with the task of managing their health and may not feel ready to take an active role". At level two (PAM scores between ≥47.1 and ≤55.1), adults "realise that they have a role to play in their healthcare, but may lack the knowledge and confidence to manage their health and healthcare". At level three (PAM scores between ≥55.2 and ≤72.4), adults "are beginning to take action, but may still lack some confidence to manage all aspects of their health". At level 4 (PAM scores ≥72.5), adults can manage their health and care, but "struggle with being able to maintain the behaviours they have already adopted" [25]. The PAM is a reliable and valid measure with good psychometric properties [9, 13] and has been shown to be valid in a study of multimorbid older adults with a mean age of 77 [18].

Further, we added outcome variables to the questionnaire that were found relevant for patient activation in previous research [10, 11]. Generic health-related quality of life was measured with the 12-Item Short Form Survey (SF-12) [26] which generates a physical component score (PCS) and a mental component score (MCS, range: 0–100). SF-12 scores of our frail and old study population were compared with the SF-12 scores of the general population aged  $\geq$ 75 years, using data of "Statistics Netherlands" [27]. General satisfaction with healthcare was measured by one subscale (2 items) of the Patient Satisfaction Questionnaire (PSQ-18; range: 1–5) [28].

## Statistical analysis

Since the scores of the TFI and MMSE were not normally distributed, we decided to report the median and interquartile range (IQR) for all continuous variables including the PAM score, which was normally distributed. A chi-squared test investigated the association between type of residency and PAM levels. Further, we investigated associations between age, gender, marital status,

education, multimorbidity, type of residency, frailty level, mental competence, physical health, mental health and satisfaction with healthcare on the one hand, and the PAM score on the other hand using univariate linear regression analysis. To assess whether each of our continuous variables was linearly related to the PAM score, we added a quadratic term of the continuous variable to each model. If continuous variables appeared to be nonlinearly associated with the outcome we used a spline function to assess the association between that variable and the outcome (PAM). A multiple linear regression analysis was performed to investigate which variables were associated with the PAM score while controlling for personal characteristics (age, gender, marital status, education). In this multiple regression analysis, we only included variables that were significantly associated with patient activation in univariate analyses. We controlled the residual plot for each included variable. Analyses were performed using IBM SPSS statistics V.22 and using R.

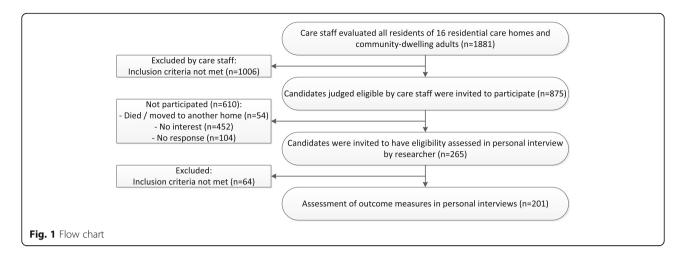
#### **Ethics**

The independent Ethics committee of Rotterdam (Medisch Ethische Toetsingscommissie) proved approval for the study to be performed. Potential candidates received a letter with study information and had the possibility to ask questions in the first personal interview. If candidates were willing to participate and eligible, a second personal interview was arranged. During this interview, written informed consent was obtained.

#### Results

Care staff evaluated 1881 individuals for possible participation in total, of whom 1006 were excluded because they did not fulfil the inclusion criteria. We approached the remaining 875 individuals. 610 out of 875 potential candidates did not participate (54 died or moved to another home, 452 indicated they were not interested and 104 did not respond). The remaining 265 candidates were willing to participate, of whom 201 were indeed eligible and participated (Fig. 1).

Data of one person were excluded due to responding "not applicable" too often (≥4 times) when completing the PAM. The median and mean age of participants was 87 years (Table 1). We found a median of 31 for the physical health (mean score = 32, compared to a mean score of 41 for the general older population [27]) and a median of 51 for the mental health (mean score = 51, compared to a mean score of 53 for the general older population [27]). Since the quadratic term of the PSQ score (subscale "General Satisfaction") was significant, indicating a non-linear association between the PSQ score and the PAM score, we calculated a spline



function (Fig. 2), which showed a significant relationship of the PSQ and the PAM.

#### Patient activation

The median PAM score was 51 (IQR: 10.3, range: 33–100). Most adults reported activation level 1 (39%), followed by activation level 2 (31%), activation level 3 (26%) and activation level 4 (5%; Table 1). Care home residents more often reported lower activation levels (levels 1 and 2; n = 73, 81%) than community-dwelling adults (n = 65, 59%, p = 0.007, Table 2).

Being community dwelling (compared to care home residents; Effect: 2.74, Cl: 0.12–5.36, p=0.04), the degree of mental capacity (Effect: 0.57, Cl: 0.06–1.07, p=0.03), physical health (Effect: 0.20, Cl: 0.07–0.33, p=0.004) and mental health (Effect: 0.27, Cl: 0.15–0.40, p<0.001) and satisfaction with healthcare (Effect: 1.99, Cl: 0.37–3.62, p<0.001) were positively associated with PAM scores. Education level (Effect: -4.74, Cl: -9.28 – -0.21 for high educated adults compared to low educated adults, p=0.05) and frailty (Effect: -1.64, Cl: -2.24 – -1.04, p<0.001) were negatively associated with PAM scores (Table 3).

Multiple regression analysis (Table 4) confirmed these findings, however, the association between satisfaction with healthcare and PAM scores was no longer significant.

## **Discussion**

This study describes a frail, very old population with lower levels of physical functioning than the general older population [27]. A majority of frail older adults in our study had low activation levels (levels 1 and 2 of the PAM). Low activation levels were in particular present among those with a lower health-related quality of life and among care home residents. However, more than half of community dwelling adults had suboptimal activation levels (levels 1 and 2) as well.

Compared to other study populations, such as younger adults with chronic physical disorders (mean PAM scores: 57 [14] - 69 [29] or community-dwelling older adults with lower mean ages (77, mean PAM score: 57 [18] and 74, mean PAM score: 66 [17]), the mean activation score of our participants (mean PAM score: 52) was rather low. This could be related to our participants' advanced age.

In accordance with previous findings [10, 11], health was positively associated with patient activation in our study. Unlike earlier studies, we found no significant association between age and patient activation [12, 13], which may not be surprising given the homogeneous age of our study population (≥73 years). Unexpectedly, we found higher activation levels among those with low versus high education levels in univariate analyses. This finding could partly be due to a selection effect. In the Netherlands, life expectancy of adults with lower educational levels is 76.6 years for men and 80.2 years for women, while life expectancy for highly educated adults is 82.6 years for men and 86.9 years for women [30]. This boils down to a difference of 6 to 7 years. The mere fact that the low-educated participants in our study, with a median age of 87, were still alive, mentally competent and able and willing to engage in this research indicates that their health situation and everyday functioning was better than that of the majority of their lowly educated peers.

Due to healthcare reforms in the Netherlands, admission policies for residential care homes have become more restrictive. Adults who previously would have been admitted to residential care homes now have to remain community-dwelling, while receiving care at home. This results in an increasing number of community-dwelling frail older adults. For these healthcare reforms to be successful, frail older adults at least partly need to manage their lives, health and healthcare by themselves [6]. However, the low levels of patient activation as found in

Table 1 Characteristics of the study population

Sample characteristic	Sample description $(n = 200)$
Age, median (IQR, range)	87 (7.8, 73–102)
Gender, n (%)	
- female	140 (70)
Marital status, n (%)	
- married / cohabiting	39 (20)
- never married	16 (8)
- divorced	10 (5)
- widow(er)	135 (68)
Education level, n (%)	
- high	21 (11)
- middle	104 (52)
- low	74 (37)
- missing	1
Multimorbidity, n (%)	
- yes	95 (48)
-missing	1
Type of residency, n (%)	
- community-dwelling	110 (55)
- care home	90 (45)
Frailty	
Tilburg Frailty Index (TFI), median (IQR, range) <sup>a</sup>	7 (3.0, 5-14)
- physical domain, median (IQR, range) <sup>b</sup>	5 (2.0, 1-8)
- psychological domain, median (IQR, range) <sup>c</sup>	1 (1.0, 0-4)
- social domain, median (IQR, range) <sup>d</sup>	2 (1.0, 0-3)
Competence	
Mini Mental State Examination (MMSE), median (IQR, range) <sup>e</sup>	27 (4.0, 20-30)
Patient activation	
Patient Activation Measure (PAM), median (IQR, range) <sup>f</sup>	51 (10.3, 33-100)
Activation levels based on PAM score, $n$ (%) <sup>9</sup>	
- level 1 (≤47.0)	77 (39)
- level 2 (≥47.1 and ≤ 55.1)	61 (31)
- level 3 (≥55.2 and ≤72.4)	52 (26)
- level 4 (≥72.5)	10 (5)
Generic health-related quality of life	
SF-12	
- physical health component score (PCS-12), median (IQR, range) <sup>h</sup>	31 (11.9, 10-68)
- mental health component score (MCS-12), median (IQR, range) <sup>h</sup>	51 (13.1, 22-75)
Satisfaction with healthcare	
Subscale "General Satisfaction" of the Patient Satisfaction Questionnaire (PSQ-18), median (IQR, range) <sup>i</sup>	4 (1.0, 1.5-5)
- score 1.00- 2.00, n (%)	14 (7)

**Table 1** Characteristics of the study population (Continued)

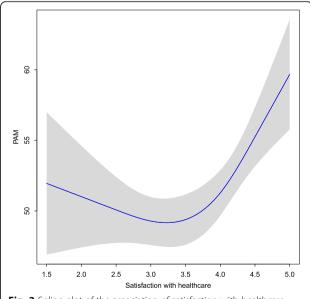
Sample characteristic	Sample description (n = 200)
- score 2.50- 3.50, n (%)	79 (40)
- score 4.00- 5.00, n (%)	107 (54)

<sup>a</sup>TFI, normal range 0–15. Higher scores indicate worse functioning. <sup>b</sup> TFI physical domain, normal range 0–8. <sup>c</sup> TFI psychological domain, normal range 0–4. <sup>d</sup> TFI social domain, normal range 0–3. <sup>e</sup> MMSE, normal range 0–30. Higher scores indicate better functioning. <sup>f</sup> PAM, normal range 0–100. Higher scores indicate a higher degree of engagement in health behavior. <sup>g</sup> Higher levels indicate a higher degree of engagement in health behavior. <sup>h</sup> SF-12, normal range 0–100. Higher scores indicate better functioning. <sup>i</sup> Subscale PSQ-18, normal range 1–5. Higher scores indicate better functioning

our study indicate that the majority of frail older adults may not have the abilities, knowledge, skills and confidence to adequately engage to this level of selfmanagement. This may have several consequences for their health and healthcare.

First of all, many older adults have multiple chronic conditions, often associated with disabilities, poor functional status and poor quality of life [31]. Their health and healthcare is further compromised if they also have low activation levels, as shown by Hibbard et al. [15].

A second possible consequence of older adults' limited self-management skills is a higher number of hospital (re-)admissions and an increasing use of complex emergency care. As shown by Hibbard et al., less activated adults had higher rates of hospitalisations and emergency department visits than higher activated adults [10]. An increasing use of complex emergency care has been already observed in the Netherlands [32]. According to employees of emergency departments and ambulance control rooms of two Dutch provinces, this is due



**Fig. 2** Spline plot of the association of satisfaction with healthcare (x-axis) with the score on the Patient Activation Measure (PAM, y-axis)

Table 2 Activation levels by type of residency

Type of residency	Activation levels, n (%)			
	Level 1	Level 2	Level 3	Level 4
Community dwelling, $n = 110$	37 (34)	28 (26)	39 (36)	6 (6)
Care home, $n = 90$	40 (44)	33 (37)	13 (14)	4 (4)

**Table 3** Univariate linear regression between personal and other characteristics of older adults, and patient activation

other characteristics of older adults, and patient activation			
	Patient Activation Measure (PAM), $n = 200$		
	Effect (95% CI)	<i>p</i> -value	
Age (per year)	-0.05 (-0.28-0.19)	.71	
Gender		.97	
- female	-0.05 (-2.92 – 2.82)		
- male	Ref		
Marital status		.85	
- married / cohabiting	1.35 (-2.02 – 4.73)		
- never married	-0.01 (-4.92 – 4.90)		
- divorced	-0.90 (-6.98 – 5.19)		
- widow(er)	Ref		
Education level <sup>a</sup>		.05	
- high	-4.74 (-9.280.21)		
- middle	-2.93 (-5.720.14)		
- low	Ref		
Multimorbidity <sup>a</sup>			
- yes	2.14 (-0.49 – 4.77)	.11	
- no	Ref		
Type of residency		.04	
- community dwelling	2.74 (0.12 – 5.36)		
- care home	Ref		
Frailty		<.001	
Tilburg Frailty Index (TFI, per point)	-1.64 (-2.241.04)		
Competence		.03	
Mini Mental State Examination (MMSE, per point)	0.57 (0.06 – 1.07)		
Generic health-related quality of life			
SF-12			
- physical health component score (PCS-12, per point)	0.20 (0.07 – 0.33)	.004	
- mental health component score (MCS-12, per point)	0.27 (0.15 – 0.40)	<.001	
Satisfaction with healthcare			
Subscale "General Satisfaction" of the Patient Satisfaction Questionnaire (PSQ-18), interquartile distance (4 vs. 3)	1.99 (0.37 – 3.62)	<.001	

<sup>&</sup>lt;sup>a</sup>Missing = 1

**Table 4** Multiple linear regression between characteristics of older adults and patient activation<sup>a</sup>

	Patient Activation Measure (PAM), $n = 199$	
	Effect (95% CI)	<i>p</i> -value
Type of residency		.009
- community dwelling	3.49 (0.89 – 6.09)	
- care home	Ref	
Frailty		.003
Tilburg Frailty Index (TFI, per point)	-1.06 (-1.75 – -0.36)	
Competence		.04
Mini Mental State Examination (MMSE, per point)	0.52 (0.03 – 1.01)	
Generic health-related quality of life		
SF-12		
- physical health component score (PCS-12, per point)	0.15 (0.01 – 0.30)	.04
- mental health component score (MCS-12, per point)	0.20 (0.07 – 0.34)	.003
Satisfaction with healthcare		.06
Subscale "General Satisfaction" of the Patient Satisfaction Questionnaire (PSQ-18), interquartile distance (4 vs. 3)	0.84 (-0.71 – 2.40)	

 $<sup>^{\</sup>mathrm{a}}$ The model is adjusted for age, gender, marital status and education. Adjusted R squared = 0.237

to higher numbers of community dwelling frail older adults as a consequence of recent policy chances that aim to reduce institutional care [32]. Also, general practitioners from all over the country and the primary care branch association have reported to experience greater work burden due to more urgent care demands outside office hours from frail older adults, who now remain community-dwelling [33].

Third, limited self-management skills of older adults may result in a higher than expected need of (informal) caregiver assistance. Recent studies already demonstrated an increasing need for informal caregiver assistance [34]. This has been associated with high levels of caregiver burden and several health-related problems, such as sleep-disturbances and depressive symptoms [35, 36].

Previous studies have shown that patient activation can be improved by e.g. clinical-based or community-based interventions, which allow adults to be supported in the development of their self-management skills [10, 11]. However, as these studies were performed in young and middle-aged adults [10, 11], it is unknown whether patient activation is still modifiable in frail, older adults. It has been argued that efforts to promote patient activation are ethically justified because of two reasons. First, the right to self-determination of adults will be addressed by allowing them to set health goals and by promoting their ability to accomplish these goals [37]. The

second justification is a consequentialist one: evidence shows that efforts to promote patient activation are likely to produce better health and health care outcomes [37]. However, expecting adults to actively promote their own health and healthcare is only justified when they have the capacity to do so and when others create a realistic opportunity for them to do so [37], e.g. by delivering healthcare tailored to their care needs and activation levels.

This study has several strengths. We conducted personal interviews assuring that participants understood the questions correctly and that we interpreted their answers appropriately. Furthermore, we were able to include study participants with the exceptionally high median age of 87 years. There are some limitations, which should be considered when interpreting the findings. The response rate of our study was modest. Therefore, our findings are not necessarily generalisable to all frail, older adults who receive care. Furthermore, our study population consisted of mentally competent older adults who were able and willing to engage in research and who were potentially more interested in conversations about health and healthcare than decliners. This may have resulted in an overestimation of the level of patient activation in this population. On the other hand, the TFI may be more likely to identify people who have lower levels of activation. Finally, this study had a crosssectional design. We were not able to draw conclusions concerning the direction of associations between health characteristics and patient activation.

### **Conclusions**

The majority of this frail and very old study-population, especially those with a lower health-related quality of life, may be unable to manage their health and health-care to the level expected of them. The increasing population of frail older adults may need help in managing their health and healthcare.

#### Acknowledgements

We thank Clare Aitken for improving the linguistic quality of our manuscript.

#### Funding

This work was supported by the Netherlands Organisation for Health Research and Development (Den Haag, the Netherlands; project number 837001009), Foundation Theia (Leiden, the Netherlands; project number 2013204) and Laurens, a care organisation in Rotterdam, the Netherlands. The funding bodies had no role in the design of the study, the collection, analysis and interpretation of data and in writing the manuscript.

#### Availability of data and materials

The datasets analysed during the current study are not publicly available due to the terms of consent to which the participants agreed but are available from the corresponding author on reasonable request.

#### Authors' contributions

All authors (AO, JACR, LJJ, JS, SJS, AvdH and IJK) have made substantial contributions to the conception (JACR, AvdH and IJK) and design (AO, JACR, LJJ, JS, SJS, AvdH and IJK) of the study, to the acquisition of data (AO, LJJ)

and to the draft and critical revision of the manuscript (AO, JACR, LJJ, JS, SJS, AvdH and IJK). All authors read and approved the final manuscript.

#### Ethics approval and consent to participate

The independent Ethics committee of Rotterdam (Medisch Ethische Toetsingscommissie) proved approval for the study to be performed (MEC-2013-516, NL.46444.078.13). Written informed consent was sought and received from all participants.

#### Consent for publication

Not applicable.

#### Competing interests

The authors declare that they have no competing interests.

#### **Publisher's Note**

Springer Nature remains neutral with regard to jurisdictional claims in published maps and institutional affiliations.

#### **Author details**

<sup>1</sup>Department of Public Health, Erasmus MC, PO Box 2040, 3000, CA, Rotterdam, the Netherlands. <sup>2</sup>Laurens, Rotterdam, the Netherlands. <sup>3</sup>Swinhove Groep, Zwijndrecht, the Netherlands.

Received: 14 March 2017 Accepted: 19 December 2017 Published online: 05 January 2018

#### References

- Van Campen C. Frail older persons in the Netherlands. The Hague: The Netherlands Institute for Social Resarch; 2011.
- Blanchette C, Tolley E. Public- and private-sector involvement in health-care systems: a comparison of OECD countries. Parliamentary Research Branch, Library of Parliament: Canada; 2001.
- 3. Verbeek-Oudijk D, Eggink E. De grens van extramuralisering is nog niet bereikt. Tijdschr Gerontol Geriatr. 2014;45(4):188–96.
- 4. OECD. Long-term Care for Older People. Paris: OECD Publishing; 2005.
- Fields NL, Dabelko-Schoeny H. The encyclopedia of adulthood and aging: aging in place. New York, United States: John Wiley & Sons, Inc.; 2016.
- Cramm JM, Twisk J, Nieboer AP. Self-management abilities and frailty are important for healthy aging among community-dwelling older people; a cross-sectional study. BMC Geriatr. 2014;14(1):28.
- Kutner M, Greenburg E, Jin Y, Paulsen C. The health literacy of America's adults: results from the 2003 National Assessment of adult literacy. Washington, DC: U.S. Department for Education, National Center for Education Statistics; 2006.
- Légaré F, Thompson-Leduc P. Twelve myths about shared decision making. Patient Educ Couns. 2014;96(3):281–6.
- Hibbard JH, Stockard J, Mahoney ER, Tusler M. Development of the Patient Activation Measure (PAM): conceptualizing and measuring activation in patients and consumers. Health Serv Res. 2004;39(4p1):1005–26.
- Hibbard JH, Greene J. What the evidence shows about patient activation: better health outcomes and care experiences; fewer data on costs. Health Aff (Millwood). 2013;32(2):207–14.
- Hibbard JH. Patient activation and the use of information to support informed health decisions. Patient Educ Couns. 2017;100(1):5–7.
- Hibbard JH, Greene J, Becker ER, Roblin D, Painter MW, Perez DJ, et al. Racial/ethnic disparities and consumer activation in health. Health Aff (Millwood). 2008;27(5):1442–53.
- Hibbard JH, Mahoney ER, Stockard J, Tusler M. Development and testing of a short form of the patient activation measure. Health Serv Res. 2005;40(6p1):1918–30.
- Remmers C, Hibbard J, Mosen DM, Wagenfield M, Hoye RE, Jones C. Is Patient activation associated with future health outcomes and healthcare utilization among patients with diabetes? J Ambul Care Manage. 2009;32(4):320–7.
- Hibbard JH, Greene J, Shi Y, Mittler J, Scanlon D. Taking the long view how well do patient activation scores predict outcomes four years later? Med Care Res Rev. 2015;72(3):324–37.
- Tan KK. Chan SW-C, Wang W, Vehviläinen-Julkunen K. A salutogenic program to enhance sense of coherence and quality of life for older people in the community: a feasibility randomized controlled trial and process evaluation. Patient Educ Couns. 2016;99(1):108–16.

- Frosch DL, Rincon D, Ochoa S, Mangione CM. Activating seniors to improve chronic disease care: results from a pilot intervention study. J Am Geriatr Soc. 2010;58(8):1496–503.
- Skolasky RL, Green AF, Scharfstein D, Boult C, Reider L, Wegener ST. Psychometric properties of the patient activation measure among multimorbid older adults. Health Serv Res. 2011;46(2):457–78.
- Greene J, Hibbard JH, Tusler M. How much do health literacy and patient activation contribute to older adults' ability to manage their health? Washington, DC: AARP Public Policy Institute; 2005.
- Korfage IJ, Rietjens JA, Overbeek A, Jabbarian LJ, Billekens P, Hammes BJ, et al. A cluster randomized controlled trial on the effects and costs of advance care planning in elderly care: study protocol. BMC Geriatr. 2015;15(1):87.
- Schols JM, Crebolder HF, van Weel C. Nursing home and nursing home physician: the Dutch experience. J Am Med Dir Assoc. 2004;5(3):207–12.
- Gobbens RJJ, van Assen MALM, Luijkx KG, Wijnen-Sponselee MT, Schols JMGA. The Tilburg frailty indicator: psychometric properties. J Am Med Dir Assoc. 2010;11(5):344–55.
- Folstein MF, Folstein SE, McHugh PR. "Mini-mental state": a practical method for grading the cognitive state of patients for the clinician. J Psychiatr Res. 1975;12(3):189–98.
- Etchells E, Darzins P, Silberfeld M, Singer PA, McKenny J, Naglie G, et al. Assessment of patient capacity to consent to treatment. J Gen Intern Med. 1999;14(1):27–34.
- Stepleman L, Rutter M-C, Hibbard J, Johns L, Wright D, Hughes M. Validation of the patient activation measure in a multiple sclerosis clinic sample and implications for care. Disabil Rehabil. 2010;32(19):1558–67.
- Ware JE Jr, Kosinski M, Keller SD. A 12-item short-form health survey: construction of scales and preliminary tests of reliability and validity. Med Care. 1996;34(3):220–33.
- Statistics Netherlands. Health, lifestyle, use of medical facilities. Den Haag. 2010. http://statline.cbs.nl/Statweb/publication/?DM=SLEN&PA= 03799eng&D1=148-149&D2=26&D3=0&D4=l&LA=EN&HDR=T,G3&STB= G1,G2&VW=T. Accessed 17 Jan 2017.
- 28. Marshall GN, Hays RD. The patient satisfaction questionnaire short-form (PSQ-18). Santa Monica: RAND; 1994.
- Rask KJ, Ziemer DC, Kohler SA, Hawley JN, Arinde FJ, Barnes CS. Patient activation is associated with healthy behaviors and ease in managing diabetes in an indigent population. Diabetes Educ. 2009;35(4):622–30.
- Statistics Netherlands. Health expectancy; by education level. Den Haag. 2016. http://statline.cbs.nl/Statweb/publication/?DM=SLNL&PA= 71885NED&D1=a&D2=a&D3=0,14&D4=a&D5=0&D6=l&WW=T. Accessed 1 July 2016.
- 31. Salive ME. Multimorbidity in older adults. Epidemiol Rev. 2013;35:75–83.
- Pronk I. Spoedeisende hulp overvol met kwetsbare ouderen. Trouw, Amsterdam. 2016. https://www.trouw.nl/home/spoedeisende-hulp-overvol-met-kwetsbare-ouderen~a11aaa70/. Accessed 24 Aug 2016.
- InEEN. Persbericht Huisartsenposten zien een toename van de zorgvraag. Utrecht. 2016. https://ineen.nl/nieuws/2017/06/14/persbericht-huisartsenpostenzien-een-toename-van-de-zorgvraag/. Accessed 24 Aug 2016.
- Ankuda CK, Levine DA. Trends in caregiving assistance for home-dwelling, functionally impaired older adults in the United States, 1998-2012. J Am Med Assoc. 2016;316(2):218–20.
- Verbakel E. Informal caregiving and well-being in Europe: what can ease the negative consequences for caregivers? J Eur Soc Policy. 2014;24(5):424–41.
- Given CW, Given B, Stommel M, Collins C, King S, Franklin S. The caregiver reaction assessment (CRA) for caregivers to persons with chronic physical and mental impairments. Res Nurs Health. 1992;15(4):271–83.
- Danis M, Solomon M. Providers, payers, the community, and patients are all obliged to get patient activation and engagement ethically right. Health Aff (Millwood). 2013;32(2):401–7.

# Submit your next manuscript to BioMed Central and we will help you at every step:

- We accept pre-submission inquiries
- Our selector tool helps you to find the most relevant journal
- We provide round the clock customer support
- Convenient online submission
- Thorough peer review
- Inclusion in PubMed and all major indexing services
- Maximum visibility for your research

Submit your manuscript at www.biomedcentral.com/submit

