# NANO IDEA

**Open Access** 



# Investigation on Periodically Surface-Corrugated Long-Period Gratings Inscribed on Photonic Crystal Fibers

Young-Geun Han

# Abstract

Transmission characteristics of periodically surface-corrugated long-period gratings (LPGs) inscribed on photonic crystal fibers (PCFs) using a wet-etching technique were experimentally investigated. A conventional wet method was implemented to periodically engrave the silica cladding region of the PCFs resulting in the periodic surface corrugation in the PCF. After applying the external strain to the PCF with the periodic surface micro-ridges, periodic modulation of refractive index based on the photoelastic effect is induced resulting in the formation of the PCF-based LPG. Increasing the applied strain successfully improves the extinction ratio of the resonant peak of the PCF-based LPG without the resonant wavelength shift. We also measured the transmission characteristics of the PCF-based LPG with variations in temperature and ambient index.

Keywords: Long-period gratings, Photonic crystal fiber, Strain sensor, Temperature-insensitivity

### Background

Long-period fiber gratings (LPGs) have been of interest to optical communication systems and optical sensors because of their various advantages, such as wavelengthselective nature, mass production, compatibility, easy installation, and electromagnetic immunity [1]. The LPGs based on the periodic modulation of the refractive index in the core region of the conventional single-mode fiber (SMF) can couple the fundamental core mode to cladding modes [1, 2]. Since the cladding modes is readily affected by external perturbation change, like strain, temperature, bending, and ambient index, the LPG has usually been exploited to realize highly sensitive fiberoptic sensors. With a conventional SMF with the germanium-doped core, essentially, periodic exposures of the SMF to UV laser is capable of inducing refractive index change in the core resulting in the formation of LPGs [1]. However, the photo-induced refractive index change is not usually applicable to fabricate the LPG if optical fibers like silica fibers or photonic crystal fibers (PCFs) have no photosensitivity. The PCF typically has the periodic structure of axially aligned air holes in the silica cladding along the entire fiber length [3]. The PCF has many advantages, such as the endless flexibility in design and fabrication, low nonlinearities, and so on [3]. Since the PCF is typically composed of pure silica and air holes along the fiber length, it is impossible to induce the UV-induced photo-refractive index change. To fabricate LPGs using PCFs, structural deformation technique with  $CO_2$  laser has been exploited [4–6]. The femtosecond laser-induced LPG after filling cladding holes in the PCF was also reported [7]. One of the drawbacks in the previous methods, however, was asymmetrical or oneside deformation of the surface of the PCF. To fabricate LPGs with symmetric deformation, a mirror-assisted symmetric exposure technique with CO<sub>2</sub> laser was proposed [8]. In this paper, we investigate on the transmission characteristics of the LPG based on the PCF. The azimuthally symmetric and periodic micro-ridges on the surface of the silica cladding in the PCF are successfully produced by using a wet-etching technique. Transmission characteristics of the periodically surfacecorrugated LPGs inscribed on the PCF are observed. The applied strain effectively changes the transmission characteristics of the proposed PCF-based LPGs because



© The Author(s). 2017 **Open Access** This article is distributed under the terms of the Creative Commons Attribution 4.0 International License (http://creativecommons.org/licenses/by/4.0/), which permits unrestricted use, distribution, and reproduction in any medium, provided you give appropriate credit to the original author(s) and the source, provide a link to the Creative Commons license, and indicate if changes were made.

Correspondence: yghan@hanyang.ac.kr

Department of Physics and the Research Institute for Research Institute for Natural Sciences, Hanyang University, 222 Wangsimni-ro, Seongdong-gu, Seoul 133-791, South Korea

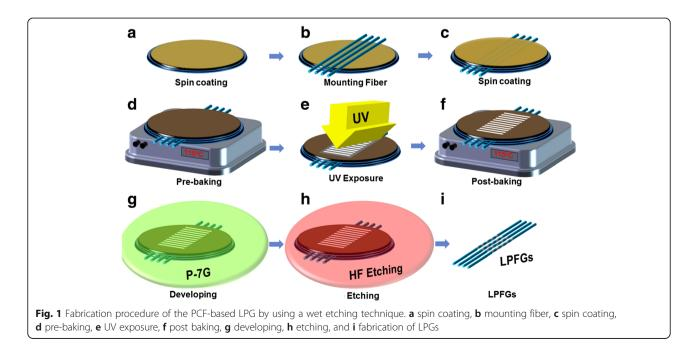
of photoelastic effect. Increasing temperature makes the extinction ratio of the proposed PCF-based LPG diminished because of the reduction of photoelastic effect. We also measure the transmission characteristics of the proposed PCF-based LPG with variations in ambient index.

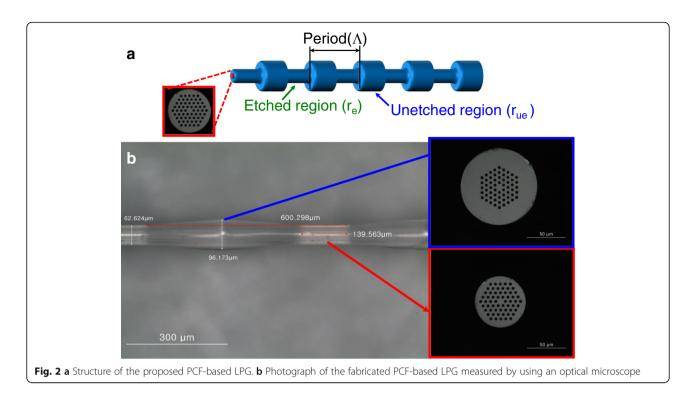
### **Experiments and Discussion**

Figure 1 shows the fabrication process of the PCF-based LPG by using a wet-etching method [9, 10]. In the proposed technique, we exploited the UV polymer to induce the azimuthally symmetric and periodic micro-ridges on the surface of the PCF. The UV polymer with a thickness of 120 µm was coated on the silicon substrate by using a spin coater. We put the PCF on the silicon substrate with the UV polymer and covered it by using the same UV polymer with the same thickness. During the pre-baking process in the hot plate at a temperature of 115 °C, the undesirable solvent in the UV polymer was vaporized. We prepared the sample based on the PCF that was entirely surrounded by the UV polymer as seen in Fig. 1. Then, we periodically exposed the sample to the UV lamp by using an amplitude mask with a grating period of 600 mm and a total length of 2 cm. The post-baking procedure was additionally required to completely eliminate the remaining solvent in the UV polymer in the sample. The polymer regions irradiated by the UV lamp in the sample were removed by using a developer resulting to the periodic and symmetric pattern of the polymer on the surface of the PCF. Then, the sample was soaked in hydrofluoric acid (HF) solution. The UV-polymer-patterned silica cladding regions of the PCF protected penetration of HF solution. Contrarily, the silica cladding sections of the PCF without the polymer coating were gradually engraved by HF solution. We disposed of the remained periodic polymer by using the acetate solution. Consequently, we successfully realized the PCF-based LPG with azimuthally symmetric and periodic micro-ridges on the surface of the PCF as seen in Fig. 1.

Figure 2a shows the schematic structure of the proposed PCF-based LPG. Figure 2b exhibits the photography of the surface of the fabricated LPG inscribed on the PCF measured by using an optical microscope. The azimuthally symmetric and periodic deformation in the PCF was evidently observed. The diameter of the PCF with and without corrosion was reduced and measured to be ~62.6 and 96.2  $\mu$ m, respectively. The grating period was measured to be ~600  $\mu$ m, which was consistent with that of the amplitude mask. The hexagonal array structure of air holes in the PCF should be maintained incipiently in the etched and the unetched regions as seen in Fig. 2b.

By considering periodic micro-ridges in the PCF, the cross-sections between the etched and the unetched cladding regions were apparently different because of the different amount of the remained silica cladding areas in the PCF. It means that the applied strain is capable of inducing different effective index change based on the photoelastic effect in the etched and the unetched regions with different diameters [9, 10]. Since the PCF in the experiment has the azimuthally symmetric and periodic micro-ridges, the periodic index modulation based on the photoelastic effect along the PCF length must be created by strain, which results in the formation of the PCF-based LPG. Consequently, mode coupling between the core and the cladding modes in the proposed PCF-





based LPG successfully produces the harmonic resonant peaks in the transmission spectrum. The transmission (T) of the PCF-based LPG is critically changed by the applied strain, which can be theoretically described as [9, 10]

$$T \cong \cos^2\left(\overline{\kappa}l_{\rm pcf}\right) = \cos^2\left[\sigma_e\left(\frac{r_{ue}^2}{r_e^2} - 1\right)\varepsilon l_{\rm pcf}\right],\tag{1}$$

where  $\overline{\kappa}$  is the average coupling coefficient.  $l_{\rm PCF}$  is the total length of the PCF-based LPG.  $\sigma_e$  is the photoelastic coefficient.  $r_{\rm e}$  and  $r_{\rm ue}$  are the radii of the etched and the unetched cladding regions in the PCF, respectively.  $\varepsilon$  is the applied strain. The proposed PCF-based LPG with the periodic structure of the surface corrugations has the particular index change based on photoelastic effect and intrinsically structural index change [9, 10]. Since the micro-ridges are periodically patterned in the silica of the PCF, the averaged effective refractive index of the cladding mode will play important role in the mode coupling between the core and the cladding modes and the variation of the periodic structural index of the core mode can be negligible [9, 10]. The resonant wavelength  $(\lambda_p)$  of the proposed PCF-based LPG with periodic micro-ridges can be written as [9, 10]

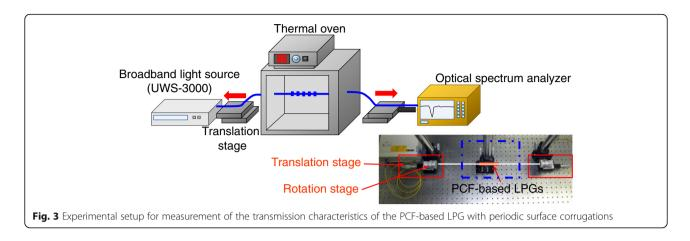
$$\lambda_p = \frac{\Lambda(n_{co} - \overline{n}_{cl})}{1 + (\overline{\kappa}_{cl} - \kappa_{co})\frac{\Lambda}{2\pi}},\tag{2}$$

where  $\Lambda$  is the grating period.  $n_{co}$  is the effective refractive index of the core mode.  $\overline{n}_{cl}$  is the averaged effective index of the cladding mode.  $\overline{\kappa}_{cl}$  and  $\kappa_{co}$  are the

self-coupling coefficients of the average cladding mode and the core mode, respectively.

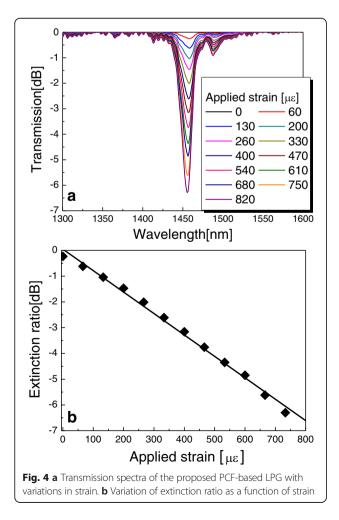
Figure 3 shows the experimental scheme for measurement of the transmission characteristics of the PCFbased LPG with periodic surface corrugations. The photograph for the experimental setup was shown in the inset. The measurement setup is composed of a broadband light source, linear translation and rotation stages, and an optical spectrum analyzer. Both ends of the PCF-LPG were positioned at two rotation stages on two linear translation stages. A distance between two stages was 30 cm. Strain was applied to the PCF-based LPG by moving the two linear translation stage outwards.

Figure 4a depicts the transmission spectra of the proposed PCF-based LPG with periodic micro-corrugations as the applied strain changes. When we applied strain to the proposed PCF-based LPG, the resonant peak resulting from the mode coupling between core and cladding modes based on the photoelastic effect was induced in the transmission spectrum. Increasing the applied strain makes the extinction ratio strong because of the improvement of the mode coupling based on the photoelastic effect [9, 10]. In Fig. 4b, the variation of extinction ratio was measured to be -6.89 when the applied strain was 800 µɛ. However, the resonant wavelength was not severely shifted by the applied stain. Since the variations of the effective refractive indices based on the photoelastic effect in the core and the cladding regions are approximately the same, two self-coupling strengths in the core and the cladding modes are also equal [9, 10].



Therefore, the resonant wavelength of the PCF-based LPG was not critically changed by the applied strain.

Figure 5a exhibits the transmission spectra of the proposed PCF-based LPG with variations in temperature. The conventional LPG inscribed on the SMF has strong temperature dependence and the resonant wavelength must be shifted depending on the doping materials like

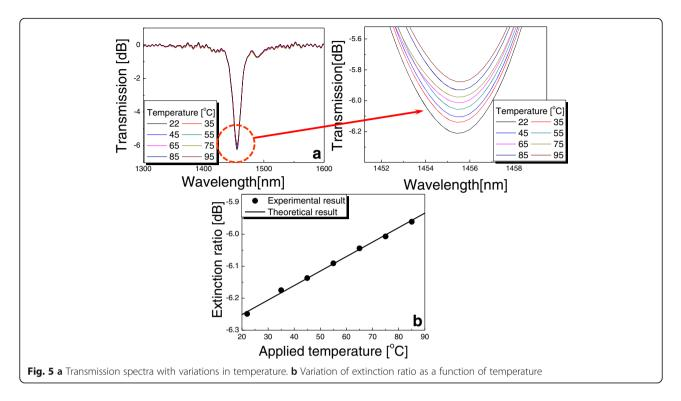


germanium and boron in the core region [11, 12]. The resonant wavelength of the proposed PCF-based LPG with periodic micro-ridges, however, was not changed by temperature because the PCF was composed of a single material like silica only. As seen in Fig. 5b, the extinction ratio was reduced by temperature because the photoelastic effect was diminished by increasing temperature. Figure 5c shows theoretical and experimental results on the variation of extinction ratio of the proposed PCFbased LPG as a function of temperature. By considering Eq. (2) and thermos-optic coefficient of silica  $(0.55 \times 10^{-6})$ [13], the variation of extinction ratio of the PCF-based LPG was theoretically analyzed. Extinction ratio of the PCF-based LPG was gradually decreased by temperature, which was measured to be  $-4.5 \times 10^{-3}$  dB/°C. As seen in Fig. 5c, the theoretical result is in good agreement with the experimental one.

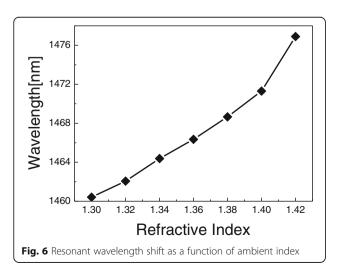
Figure 6 shows the resonant wavelength shift of the PCF-based LPG as a function of ambient index. Increasing ambient index makes the resonant wavelength shift to longer wavelengths. Since the dispersion of the core mode in the PCF is higher than that of the cladding mode, ambient index affects the variation of the effective refractive index of the core mode more than that of the cladding mode [14]. Therefore, the resonant wavelength of the PCF-based LPG with periodic micro-ridges is shifted to longer wavelengths with variations in ambient index as seen in Fig. 6. The ambient index sensitivity of the proposed PCF-based LPG with periodic micro-ridges was measured to be ~108.9 nm/RIU.

## Conclusion

We fabricated the LPG based on the PCF by periodically etching the silica cladding in the PCF with a wet-etching technique. The azimuthally symmetric and periodic micro-corrugations were successfully patterned on the surface of the silica cladding of the PCF. The applied strain effectively induces the mode coupling between the core and the cladding modes based on the photoelastic



effect, which results in the resonant peak in the transmission spectrum. Increasing strain makes the transmission peak depth of the PCF-based LPG with periodic micro-ridges strong because of the photoelastic effect. Since the photoelastic effect is reduced by temperature, the extinction ratio of the proposed PCF-based LPG was reduced by increasing temperature. The temperature sensitivity of the transmission was measured to be  $-4.5 \times 10^{-3}$  dB/°C. We also measured the transmission characteristics of the proposed PCF-based LPG with variations in ambient index. In the PCF, the dispersion of the core mode is higher than that of the cladding mode. Since ambient index affects the variation of the effective



refractive index of the core mode more than that of the cladding mode, increasing ambient index makes the resonant wavelength of the proposed PCF-based LPG shift to longer wavelengths. The ambient index sensitivity was measured to be ~108.9 nm/RIU. We believe that the experimental results are very useful for many applications to optical communications, fiber-optic sensors, instrument measurement, etc.

#### Acknowledgements

This work was supported by the Basic Science Research Program through the National Research Foundation of Korea, funded by the Ministry of Education, Science and Technology (NRF-2015R1D1A1A09060875).

#### Received: 17 January 2017 Accepted: 28 February 2017 Published online: 04 April 2017

#### References

- 1. Vengsarkar AM, Lemaire PJ, Judkins JB, Bhatia V, Erdogan T, Sipe JE (1996) Longperiod fiber gratings as band-rejection filters. J Lightwave Technol 14:58-65
- Patrick HJ, Williams GM, Kersey AD, Pedrazzani JR, Vengsarkar AM (1996) 2 Hybrid fiber Bragg grating/long period fiber grating sensor for strain/ temperature discrimination. IEEE Photon Technol Lett 8:1223-1225 3
- Knight JC (2003) Photonic crystal fibers. Nature 424:847-851
- Rindorf L, Jensen JB, Dufva M, Pedersen LH, Hoiby PE, Bang O (2006) 4. Photonic crystal fiber long-period gratings for biochemical sensing. Opt Express 14:8224-8231
- Jin L, Jin W, Ju J (2009) Directional bend sensing with a CO<sub>2</sub>-laser-inscribed 5 long period grating in a photonic crystal fiber. J Lightwave Technol 27: 4884-489
- He Z, Tian F, Zhu Y, Lavlinskaia N, Du H (2011) Long-period gratings in 6 photonic crystal fiber as an optofluidic label-free biosensor. Biosensors and Bioelectronics 26:4774-4778
- 7. Liu S, Luo M, Ji Q (2014) Sensing characteristics of femtosecond laserinduced long period gratings by filling cladding holes in photonic crystal fiber. J Lightwave Technol 32:2287-2292

- Tian F, Kanka J, Zou B, Chiang KS, Du H (2013) Long-period gratings inscribed in photonic crystal fiber by symmetric CO<sub>2</sub> laser irradiation. Opt Express 21:13208–13218
- 9. Lin CY, Wang LA (2001) Corrugated long-period fiber gratings as strain, torsion, and bending sensor. J Lightwave Technol 19:1159–1168
- Kwon OJ, Shin M, Han YG (2014) Fabrication of microridge long-period gratings inscribed on polarization-maintaining fibers. Nanoscale Res Lett 9:39–43
- Lee MH, Jo JY, Kim DW, Kim Y, Kim KH (2016) Comparative study of uniform and nonuniform grating couplers for optimized fiber coupling to silicon waveguides. J Opt Soc Korea 20:291–299
- Han YG, Lee SB, Kim CS, Jin U, Kang U, Paek C, Chung Y (2003) Simultaneous measurement of temperature and strain using dual longperiod fiber gratings with controlled temperature and strain sensitivity. Opt Express 11:476–481
- Yoon MS, Kang CJ, Han YG (2015) Effect of a waist diameter of a microtapered polarization-maintaining fiber on temperature and ambient index sensitivities. J Lightwave Technol 33:2585–2590
- Zhu Y, He Z, Du H (2008) Detection of external refractive index change with high sensitivity using long-period gratings in photonic crystal fiber. Sensor Actuator B 131:265–269

# Submit your manuscript to a SpringerOpen<sup>™</sup> journal and benefit from:

- Convenient online submission
- Rigorous peer review
- Immediate publication on acceptance
- ► Open access: articles freely available online
- ► High visibility within the field
- Retaining the copyright to your article

Submit your next manuscript at > springeropen.com