

RESEARCH Open Access

Bioconversion of xylose, hexoses and biomass to ethanol by a new isolate of the white rot basidiomycete *Trametes versicolor*

Kenji Okamoto*, Atsushi Uchii, Ryuichi Kanawaku and Hideshi Yanase

Abstract

Second-generation bioethanol production requires the development of economically feasible and sustainable processes that use renewable lignocellulosic biomass as a starting material. However, the microbial fermentation of xylose, which is the principal pentose sugar in hemicellulose, is a limiting factor in developing such processes. Here, a strain of the white rot basidiomycete *Trametes versicolor* that was capable of efficiently fermenting xylose was newly isolated and characterized. This strain, designated KT9427, was capable of assimilating and converting xylose to ethanol under anaerobic conditions with a yield of 0.44 g ethanol per 1 g of sugar consumed. In culture medium containing low yeast extract concentrations, xylose consumption and ethanol productivity were enhanced. Adjusting the initial pH between 3.0 and 5.0 did not markedly influence xylose fermentation. *T. versicolor* KT9427 also produced ethanol from glucose, mannose, fructose, cellobiose and maltose at yields ranging from 0.45 to 0.49 g ethanol per 1 g of sugar consumed. In addition, strain KT9427 exhibited favourable conversion of non-pretreated starch, cellulose, xylan, wheat bran and rice straw into ethanol compared to common recombinant yeast strains. Taken together, the present findings suggest that *T. versicolor* KT9427 is a promising candidate for environmentally friendly ethanol production directly from lignocellulosic biomass.

Keywords: Xylose; Biomass; Ethanol; Fermentation; White rot basidiomycete

Background

Lignocellulosic biomass, which is composed of the carbohydrate polymers cellulose, hemicelluloses and lignin, is the most abundant and inexpensive material containing available sugars for bioconversion to ethanol. Bioethanol represents a sustainable and renewable transportation fuel that is a promising and environmentally friendly alternative to gasoline because it reduces the emission of greenhouse gases that contribute to global warming. Currently, nearly all bioethanol produced worldwide is derived from sugar or starchy crops. However, second-generation bioethanol production requires the development of economically feasible and sustainable industrial processes that utilize renewable lignocellulosic materials, including cellulose and hemicellulose, which do not compete with food sources (Hayes 2009).

^{*} Correspondence: okamoto@bio.tottori-u.ac.jp Department of Chemistry and Biotechnology, Graduate School of Engineering, Tottori University, 4-101 Koyama, Tottori 680-8552, Japan



Consolidated bioprocessing (CBP) using a single microbial species capable of one-step conversion of lignocellulosic biomass to ethanol has received considerable recent attention for cost-effective bioethanol production (Lynd et al. 2005; Xu et al. 2009). For the effective utilization of lignocellulosic biomass, the fermentation of not only hexoses, but also pentose sugars, is critical. In particular, the efficient microbial utilization of xylose, which is the principal pentose sugar of the hemicellulose component of lignocellulosic biomass (Gírio et al. 2010), is required for developing efficient CBP processes. However, the most commonly used yeast species for bioethanol production, Saccharomyces cerevisiae, is unable to ferment xylose (Barnett 1976), and only a few species capable of efficiently fermenting this sugar, including Pachysolen tannophilus, Candida spp., Kluyveromyces marxianus and Pichia stipitis, have been identified among naturally occurring fungi (Schneider et al. 1981; Jeffries 1981; Margaritis and Bajpai 1982; Gong et al. 1983; du Preez and van der Walt 1983; Toivola et al. 1984). Ascomycetes including *Monilia* sp.,

Fusarium oxysporum, Neurospora crassa and Paecilomyces lilacinus, and Zygomycetes including Mucor indicus and Rhizopus oryzae are also able to convert xylose to ethanol (Gong et al. 1981; Suihko and Enari 1981; Desphande et al. 1986; Mountfort and Rhodes 1991; Millati et al. 2005). As a biocatalyst for the efficient conversion of lignocellulosic biomass into ethanol it is preferable to utilize a microbe that possesses the ability to ferment various types of carbohydrates, which is a characteristic not observed in the above mentioned xylose-fermenting yeasts, ascomycetes and zygomycetes.

Basidiomycetes are considered to be the most capable microorganisms for lignocellulose degradation in nature. A number of white rot basidiomycetes are particularly suited for the biological pretreatment or simultaneous saccharification and fermentation of lignocellulosic biomass (Taniguchi et al. 2005; Bak et al. 2009; Jeya et al. 2009; Shi et al. 2009; Dias et al. 2010). Whereas there are a few studies on white rot basidiomycetes, including Phanerochaete chrysosporium, Flammulina velutipes, Peniophora cinerea and Trametes suaveolens, which produce ethanol from hexose sugars (Kenealy and Dietrich 2004; Mizuno et al. 2009; Okamoto et al. 2010), and T. hirsuta, which exhibits relatively favourable fermentation of xylose (Okamoto et al. 2011). However, the xylose consumption and ethanol conversion rates of T. hirsuta are too slow for industrial applications, as achieving high ethanol productivity from lignocellulosic biomass requires near complete xylose consumption in a short period of time. During the exploration for basidiomycetes with enhanced fermentation abilities, we identified a strain of T. versicolor that was capable of efficiently converting not only hexose sugars, but also xylose, to ethanol. Although T. versicolor is a well-known white rot basidiomycete with respect to the secretion of ligninolytic enzymes, such as laccases (Bourbonnais and Paice 1992), details of the fermentation system of this basidiomycete remains largely uncharacterized.

The aim of the present study was to characterize the ability of *T. versicolor* to ferment xylose and evaluate the potential of this basidiomycete for efficient bioethanol production by CBP.

Materials and methods

Chemicals

All chemicals used were the highest grade available. Glucose, fructose, mannose, agar powder, KH_2PO_4 , $(NH_4)_2SO_4$ and $MgSO_4 \cdot 7H_2O$ were purchased from Nacalai Tesque, Inc. (Kyoto, Japan). Malt extract and yeast extract were purchased from Becton, Dickinson and Company (BD, Franklin Lakes, NJ). Starch from corn, crystalline cellulose Sigmacell type 20 and xylan from birchwood were purchased from Sigma-Aldrich (St. Louis, MO).

Microorganism and culture conditions

The T. versicolor strain used in this study, KT9427, was isolated from fruiting bodies on decaying wood in Tottori Prefecture, Japan. Strain KT9427 was determined to be dikaryotic because the formation of clamp connections, which are involved in the distribution of nuclei during mitosis, was observed microscopically. Fungal cultures were maintained on MYG medium agar slants, consisting of 10 g/l malt extract, 4 g/l yeast extract, 4 g/l glucose and 15 g/l agar powder, incubated at 28°C and then stored at 4°C. Subcultures were routinely made every six months. For fermentation experiments, T. versicolor strain KT9427 was grown on a MYG agar plate at 28°C for 7 days and three 0.5-cm² pieces of the resulting mycelial mat were inoculated into a 500-ml Erlenmeyer flask containing 50 ml MYG liquid medium. After incubation for 7 days at 28°C, cells were harvested and transferred aseptically to a 500-ml Erlenmeyer flask containing 50 ml T1 medium (20 g/l xylose, 1 g/l yeast extract, 10 g/l KH_2PO_4 , 2 g/l $(NH_4)_2SO_4$ and 0.5 g/l $MgSO_4 \cdot 7H_2O_4$ pH 4.7 for fermentation at 28°C without shaking. Xylose in T1 medium was replaced by other carbon sources at the identical concentration when the fermentation characteristics of T. versicolor towards various sugars and lignocellulosic materials were evaluated. Oxygen-limited and anaerobic conditions for the static cultures were generated by the absence or presence, respectively, of nitrogen gas in the headspace of the culture flasks, which were capped with silicon rubber plugs (As One Co., Ltd., Osaka, Japan). For aerobic conditions, the cultures were grown at 28°C in 500-ml Erlenmeyer flasks containing 50 ml T1 medium and capped with Silicosen stoppers (Shin-Etsu Polymer Co., Ltd., Tokyo, Japan), which is an air-permeable sponge plug made from silicone resin, with shaking at 180 rpm on a rotary shaker BR-33FL (Taitec Co., Ltd., Saitama, Japan).

Determination of strain identity

Identification of strain KT9427 was based on standard morphological and biochemical analyses that were conducted at TechnoSuruga Laboratory Co., Ltd. (Shizuoka, Japan). The strain identity was confirmed by sequencing of the 28S rDNA D1/D2 domain. DNA was extracted from mycelia using a DNeasy Plant Mini kit (Qiagen, Hilden, Germany) according to the manufacturer's instructions, and PCR was performed using puReTaq Ready-To-Go PCR Beads (GE Healthcare, Buckinghamshire, England). Partial sequences were amplified with two primers (NL1 and NL4) targeting the D1/D2 domain (O'Donnell 1993). DNA sequencing was performed using an ABI Prism 3130x1 Genetic Analyzer System (Applied Biosystems, Foster City, CA). DNA sequences were compared with those of the GenBank database using the BLAST program (Altschul et al. 1997), and multiple alignments were conducted using ClustalW (Thompson et al. 1994). Most *T. versicolor* strains deposited in the GenBank/EMBL/DDBJ databases, including those under accession numbers AM269878, AY333793, AY684159, DQ208416 and DQ208417, had 100% sequence identity to 28S rDNA of strain KT9427. According to the morphological, biochemical and phylogenetic analyses, strain KT9427 was identified as *T. versicolor*. The 28S rDNA sequence from *T. versicolor* strain KT9427 determined in this study has been deposited in the GenBank/EMBL/DDBJ databases under accession number AB604944.

Analytical methods

At periodic intervals during the fermentation experiments, 1-ml samples were collected in a clean bench or anaerobic chamber, as required based on the culture condition, centrifuged for 10 min at $15,000 \times g$ in an Eppendorf benchtop centrifuge, and then filtered through a 0.22-µm membrane filter (Millex-GP; Millipore Corp., Billerica, MA). Ethanol, xylose, xylitol, glucose, mannose, fructose, cellobiose and maltose concentrations in the culture filtrates were determined by high-performance liquid chromatography (HPLC; Shimadzu Co., Ltd., Kyoto, Japan) equipped with a refractive index detector RID-10A and a Shodex KS-801 or SP0810 column (8.0 mm × 300 mm; Showa Denko Co., Ltd., Tokyo, Japan). The HPLC system was operated at 80°C using a distilled water mobile phase at a flow rate of 0.6 ml/min. The composition of wheat bran and rice straw were analyzed using the NREL Laboratory Analytical Procedures (Sluiter et al. 2008). Reducing sugars liberated during the fermentation were measured using the dinitrosalicylic acid (DNS) method (Miller 1959). The concentrations of starch and glucose in the culture filtrates during fermentation on corn starch and wheat bran were determined using an F-kit for starch (Roche Diagnostics, Manheim, Germany) and Glucose C2 test kit (Wako Pure Chemical Industries, Ltd.), respectively. The theoretical yield of ethanol was defined as 0.51 g ethanol per 1 g glucose (2 mol of ethanol per 1 mol of glucose) or 0.51 g ethanol per 1 g xylose (1.67 mol of ethanol per 1 mol of xylose).

Results

Isolation of xylose-fermenting strain

Seventeen *T. versicolor* isolates collected from many locations in Japan were tested for xylose fermentation under oxygen-limited conditions. Although the fermentation performance varied among strains, all of the isolates produced ethanol with yields of 0.32-0.40 g ethanol g per 1 g xylose consumed (Figure 1), indicating that these strains have the capability to ferment xylose to ethanol. Among the examined strains, isolate No. 10 exhibited the highest xylose consumption rate and yield of ethanol. Therefore, this strain, designated KT9427, was selected for further experimental analyses.

Effect of aeration on xylose fermentation

The consumption and fermentation of xylose by *T. versicolor* KT9427 were first investigated under three different aeration conditions (Figure 2). When strain KT9427 was cultured under aerobic, oxygen-limited and anaerobic conditions, xylose was completely consumed after 72, 96 and 96 h of fermentation, respectively, with maximum ethanol concentrations of 5.2, 7.9 and 8.8 g/liter, respectively. These results indicated that the maximum ethanol yield and volumetric ethanol productivity during xylose fermentation by *T. versicolor* occurred under anaerobic conditions. Thus, the fermentation ability of strain KT9427 was further examined under anaerobic conditions.

Effect of initial pH on xylose fermentation

The xylose fermentation ability of *T. versicolor* KT9427 cultured in T1 medium at initial pHs ranging from 2 to 5 was investigated (Figure 3). A maximum ethanol concentration of 8.8 g/l was reached after 96 h of fermentation at pHs of 3 and higher. Although xylose consumption was slightly delayed at pH 2.5, requiring 120 h to be completely

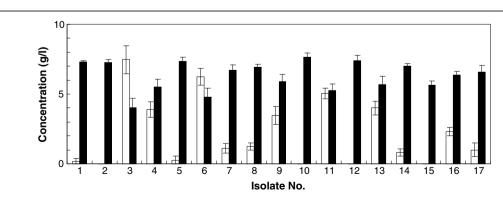


Figure 1 Ethanol production from xylose by *T. versicolor* **isolates after 120 h of fermentation.** Bars indicate ethanol (black) and residual xylose (white) concentrations.

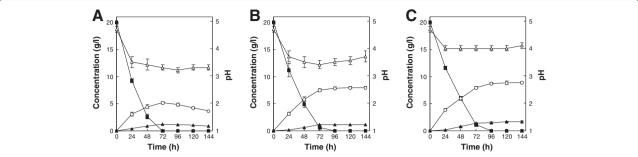


Figure 2 Ethanol production from xylose by *T. versicolor* KT9427 under aerobic (A), oxygen-limited (B) and anaerobic conditions (C). Symbols represent xylose (filled squares), xylitol (filled triangles), ethanol (open circles) and pH (open triangles). Error bars indicate standard deviations of the means from three independent experiments.

depleted, the final ethanol concentration was similar to those achieved at the higher pHs. However, at an initial pH 2.0, xylose consumption and ethanol production were dramatically reduced.

Production of ethanol from hexose sugars

The fermentation performance of strain KT9427 was next investigated in T1 medium containing one of several different hexose sugars as the sole carbon source at an initial concentration of 20 g/l. The monosaccharides glucose, mannose and fructose were completely consumed within 72, 72 and 96 h, respectively (Figure 4A, B and C). Maximum ethanol concentrations of 9.2, 8.9 and 9.1 g/l, which corresponded to ethanol yields of 0.46, 0.45 and 0.46 g ethanol per 1 g sugar consumed, respectively, were reached in the glucose-, mannose- and fructose-

supplemented media, respectively. When *T. versicolor* was cultured in T1 medium containing 20 g/l of either cellobiose or maltose as the sole carbon source, both types of disaccharides were completely consumed within 96 h, and glucose was liberated in the culture medium during the first 72 h of fermentation (Figure 4D and E). The maximum ethanol concentrations in the respective cultures were 9.8 and 9.5 g/l, which corresponded to yields of 0.49 and 0.48 g ethanol per 1 g sugar consumed, respectively.

Direct ethanol production from starch, cellulose, xylan, wheat bran and rice straw

As it was demonstrated that *T. versicolor* could assimilate and effectively ferment a broad spectrum of carbon sources, the direct fermentation performance of this basidiomycete on starch, cellulose, xylan, wheat bran

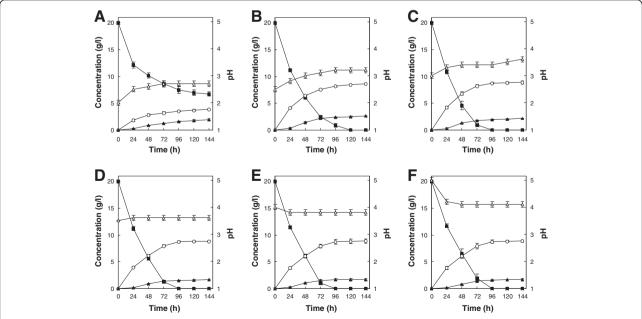


Figure 3 Ethanol production from xylose by *T. versicolor* KT9427 at an initial pH of 2 (A), 2.5 (B), 3 (C), 3.5 (D), 4 (E) and 5 (F). Symbols represent xylose (filled squares), xylitol (filled triangles), ethanol (open circles) and pH (open triangles). Error bars indicate standard deviations of the means from three independent experiments.

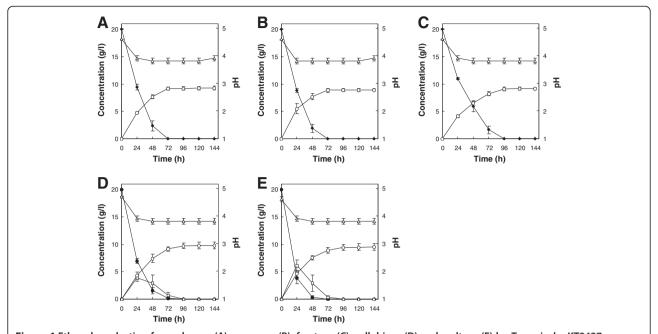


Figure 4 Ethanol production from glucose (A), mannose (B), fructose (C), cellobiose (D) and maltose (E) by *T. versicolor* KT9427. Symbols represent hexose monosaccharide (filled diamonds), disaccharide (filled circles), liberated glucose (open squares), ethanol (open circles) and pH (open triangles). Error bars indicate standard deviations of the means from three independent experiments.

and rice straw, was also evaluated. Because large-scale, cost-effective CBP processes for bioethanol production will likely require the use of raw, untreated lignocellulosic starting materials, the five examined carbon sources were not pre-treated by hydrolysis with acid, alkali or enzymes, although the commercially manufactured cellulose and xylan had likely been purified by various pre-treatment processes. When T. versicolor KT9427 was cultured in T1 medium supplemented with 20 g/l corn starch without pH adjustment, a maximum ethanol concentration of 9.8 g/l was reached after 96 h of fermentation (Figure 5A). A small amount of reducing sugar was detected in the culture medium during the first 72 h of fermentation and was attributed to the rapid uptake and conversion of starch. The direct production of ethanol by T. versicolor from the other four carbon sources was also confirmed. Using T1 medium supplemented with 20 g/l crystalline cellulose (Sigmacell type 20) or birchwood xylan without pH adjustment, maximum ethanol concentrations of 4.7 and 4.4 g/l, respectively, were achieved after 96 h of fermentation (Figure 5B and C). Finally, when cells were cultured in T1 medium supplemented with either 20 g/l wheat bran or rice straw without pH adjustment, maximum ethanol concentrations of 5.0 and 4.8 g/l, respectively, were observed after 96 h of fermentation (Figure 5D and E).

Discussion

With the exception of several fungal species, most alcoholfermenting fungi characterized to date are incapable of converting xylose into ethanol. Here, we demonstrated that T. versicolor is able to efficiently assimilate and convert xylose into ethanol under both oxygen-limited and anaerobic conditions. T. versicolor has also been observed to produce ethanol from xylose under aerobic conditions with shaking. A similar property has also been found in zygomycete strains (Millati et al. 2005). Generally, xylose-fermenting yeasts require oxygen for xylose metabolism, but exhibit maximum ethanol yields under oxygen-limited conditions (Ligthelm et al. 1988). However, du Preez et al. (1984) reported that aeration enhanced ethanol productivity by Candida shehatae and Pachysolen tannophilus, and no ethanol formation was detected under anaerobic conditions by the zygomycete Mucor indicus or the representative xylosefermenting yeast P. stipitis (Karimi et al. 2006). In contrast, here, reduced aeration resulted in increased ethanol production from xylose by T. versicolor, a trend that is in agreement with that observed for the fermentation of hexose sugars. Therefore, our findings suggest that T. versicolor possesses a different xylose fermentation mechanism from those of yeasts and zygomycetes characterized previously, and that anaerobic conditions yield the highest ethanol productivity. During the fermentation of xylose by T. versicolor, xylitol accumulated at levels that were influenced by the degree of oxygen limitation. This result suggests that the conversion of xylose to ethanol in T. versicolor is also controlled by the rate of xylose metabolism

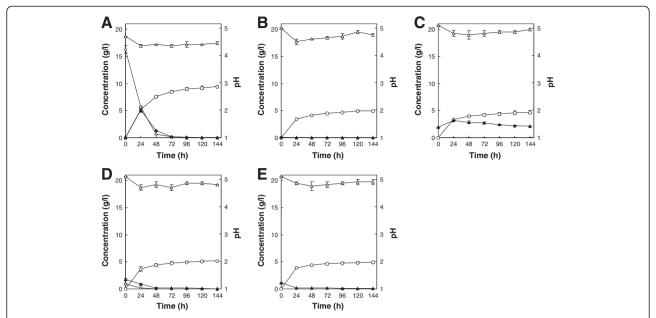


Figure 5 Ethanol production from starch (A), cellulose (B), xylan (C), wheat bran (D) and rice straw (E) by *T. versicolor* KT9427. Symbols represent starch (open diamonds), reducing sugar (filled triangles), ethanol (open circles) and pH (open triangles). Error bars indicate standard deviations of the means from three independent experiments.

and may be closely influenced by the redox imbalance between the conversion of xylose to xylitol and xylitol to xylulose.

When the initial pH of the culture medium was lowered from 5.0 to 3.0, xylose fermentation by T. versicolor was not significantly affected. Furthermore, although an initial medium pH of 2.5 resulted in a slightly decreased rate of xylose consumption, the ethanol yield was not markedly affected. As the pH of the medium dropped, however, xylitol accumulation tended to increase. This response may be due to inhibition of the pentose phosphate pathway, which is one pathway used by T. versicolor for xylose conversion at low pH, without corresponding inhibition of the pathway responsible for the conversion of pyruvate to ethanol. Although a further drop in pH to 2.0 dramatically inhibited xylose consumption during fermentation, a relatively good ethanol yield (0.32 g ethanol per 1 g of xylose consumed) was obtained. Although P. tannophilus is also able to ferment xylose at pH 2.5, the ethanol yield (0.20 g/g xylose consumed) under this condition is extremely low (Slininger et al. 1982), and most xylose-fermenting yeasts show optimal activity in the region of pH 4.0 – 5.5 (du Preez et al. 1986; Slininger et al. 1990). To our knowledge, efficient ethanol production at low medium pH has not been reported in any other xylose-fermenting microorganism to date. Our results indicate that the pH limit for efficient xylose fermentation by T. versicolor is approximately pH 2.5, indicating that pH control may not be essential during large-scale fermentations.

T. versicolor exhibited relatively efficient ethanol production from not only xylose, but also from various hexose sugars. The examined hexose sugars were consumed within 96 h and converted to ethanol with maximum yields of 0.45 – 0.49 g ethanol/g sugar, which were superior to the vields obtained for xylose fermentation under similar conditions. Notably, the fermentation performance of *T. versi*color reported here is the highest among the main species of white rot basidiomycetes with fermentability that have been isolated to date (Kenealy and Dietrich 2004; Mizuno et al. 2009; Okamoto et al. 2010, 2011). Thus, T. versicolor represents a suitable candidate for use in ethanol production from the hydrolyzate of lignocellulosic biomass, which typically contains glucose, mannose and xylose, as this fungus is able to assimilate and ferment a wide spectrum of sugars with good ethanol yield.

In our fermentation experiments, *T. versicolor* produced ethanol directly from starch, which was rapidly decomposed and assimilated by cells. The ethanol yield (0.49 g ethanol per 1 g starch) of this naturally occurring basidiomycete was superior to that of a recombinant starch-utilizing strain of *S. cerevisiae*, which was previously reported to produce 61.8 g/l ethanol from 200 g starch after 72 h of fermentation (Shigechi et al. 2004), corresponding to a yield of 0.31 g ethanol per 1 g starch. The present findings suggest that *T. versicolor* secretes functional starch-degrading enzymes that are closely linked to the fermentation of ethanol.

T. versicolor was capable of directly fermenting crystalline cellulose to ethanol with relatively good yield compared to

those of previously characterized ascomycete Aspergillus species and zygomycete Rhizopus species (Skory et al. 1997). Most previous lignocellulosic bioethanol studies have examined the simultaneous saccharification and fermentation (SSF) of crystalline cellulose, such as Avicel and Sigmacell, with natural yeasts or recombinant bacteria and achieved high ethanol yields through the addition of external cellulase (Ingram and Doran 1995; Spindler et al. 1998). Considering that *T. versicolor* does not require the hydrolysis pre-treatment of cellulose polymers for their subsequent saccharification, this basidiomycete is a promising candidate for ethanol production from cellulosic substrates, including birchwood xylan, which was directly converted into ethanol. Although a recombinant strain of xylan-utilizing Klebsiella oxytoca was reported to produce 7.8 g/l ethanol from 40 g birchwood xylan after 60 h of fermentation (Burchhardt and Ingram 1992), the conversion process consisted of two steps, hydrolysis and fermentation, whereas that of *T. versicolor* occurs in a single fermentation step. A recombinant xylan-utilizing strain of S. cerevisiae was also reported to produce 7.1 g/l ethanol from 100 g non-pretreated birchwood xylan after 62 h of fermentation (Katahira et al. 2004); however, this yield is lower than that of the genetically unmodified strain of T. versicolor characterized here, which produced 4.0 g/l ethanol from 20 g/l non-pretreated birchwood xylan after 48 h of fermentation. Although hydrolysis products, such as glucose and xylose, were not detected at significant levels in the culture medium during the fermentation of either cellulose or xylan, both of these polymers might be accessible and hydrolyzed into monomer sugars or disaccharides. Based on the analysis of culture medium using the DNS method, it appears that T. versicolor rapidly assimilates sugars liberated from polysaccharides in the medium after hydrolysis. To our knowledge, little evidence exists for direct ethanol production from microcrystalline cellulose or xylan by basidiomycetes. Thus, our present findings indicate that T. versicolor secretes highly active enzymes that are involved in polymer hydrolysis and ethanol production, and make this basidiomycete a suitable candidate for CBP.

To further explore the fermentation properties of *T. versicolor*, fermentation experiments with wheat bran and rice straw as representative lignocellulosic starting materials were conducted. The monosaccharides glucose, xylose and galactose present in the wheat bran, which was composed of 35.7% (wt/wt) glucose (mainly in the form of starch), 16.9% (wt/wt) xylose, 9.7% (wt/wt) arabinose, 1.0% (wt/wt) galactose, 7.8% (wt/wt) lignin, 17.5% (wt/wt) crude protein, 6.8% (wt/wt) crude fat and 4.6% (wt/wt) ash, are considered to be the main fermentable sugars (total 10.7 g/l with 100% recovery). *T. versicolor* was estimated to convert wheat bran to ethanol at 92% of the theoretical yield, indicating that this basidiomycete

is able to hydrolyze and ferment the hemicellulose fraction in lignocellulosic biomass. In the case of rice straw, which was composed of 29.9% (wt/wt) glucose, 15.6% (wt/wt) xylose, 3.2% (wt/wt) arabinose, 3.5% (wt/wt) mannose, 2.3% (wt/wt) galactose, 19.7% (wt/wt) lignin and 17.8% (wt/wt) ash, the fermentable sugars glucose, xylose, galactose and mannose (total 10.3 g/l with 100% recovery) served as readily available carbon sources. Despite differences in the linkage of glucose units between the starch found in wheat bran and the cellulose present in rice straw, T. versicolor was also able to convert rice straw to ethanol at 91% of the theoretical yield. Using similar approaches, direct ethanol production from lignocellulosic material by N. crassa and F. oxysporum previously resulted in yields of 0.074 and 0.109 g ethanol per 1 g alkali-pretreated brewer's spent grain, respectively (Xiros et al. 2008; Xiros and Christakopoulos 2009). Even after taking into account the different forms and sugar composition of the source materials, these ethanol yields are markedly lower than the yields of 0.248 g ethanol per 1 g nonpretreated wheat bran and 0.239 g ethanol per 1 g nonpretreated rice straw observed in the present study. The ethanol yields of T. versicolor are also superior to those from the fermentation of lignocellulosic biomass by T. hirsuta (Okamoto et al. 2011), a result that is likely due to differences in the fermentability of xylose between these two species.

To our knowledge, this is the first report to describe the efficient fermentation of xylose and xylose-containing lignocellulosic biomass by a white rot basidiomycete. T. versicolor was capable of assimilating a broad spectrum of carbon sources and displayed a favorable ability to ferment xylose, which is abundant in agricultural residues such as wheat bran and rice straw. These properties indicate that T. versicolor is a promising microorganism for the production of bioethanol from lignocellulosic biomass. In addition, the use of this basidiomycete for industrial bioethanol production would have clear advantages over S. cerevisiae and P. stipitis, as T. versicolor is able to directly convert starch, cellulose, xylan, wheat bran and rice straw into ethanol without the need for costly pre-treatment processing. Optimization of the fermentation conditions is expected to further enhance ethanol productivity and lower xylitol accumulation by T. versicolor.

In conclusion, *T. versicolor* appears to possess well-balanced conversion systems for the direct production of ethanol from various starting materials without the need for genetic engineering, and is potentially an ideal microbe for CBP of bioethanol and lignocellulose-based biorefinery processes.

Competing interests

The authors declare that they have no competing interests.

Authors' contributions

KO designed the methods and experiments, analyzed and interpreted the data, and wrote the manuscript. AU carried out the experimental work. RK helped in the fermentation studies. HY participated in the data analysis. All authors read and approved the final manuscript.

Acknowledgements

This study was supported in part by a Grant-in-Aid for Scientific Research (No. 24510099) from the Ministry of Education, Culture, Sports, Science and Technology of Japan, and "Sekisui Chemical, Innovations Inspired by Nature" Research Support Program of Sekisui Integrated Research, Inc. The authors are thankful to Fumi Yamamoto for valuable technical assistance.

Received: 30 December 2013 Accepted: 20 February 2014 Published: 3 March 2014

References

- Altschul SF, Madden TL, Schäffer AA, Zhang J, Zhang Z, Miller W, Lipman DJ (1997) Gapped BLAST and PSI-BLAST: a new generation of protein database search programs. Nucleic Acids Res 25:3389–3402
- Bak JS, Ko JK, Choi I-G, Park Y-C, Seo J-H, Kim KH (2009) Fungal pretreatment of lignocellulose by *Phanerochaete chrysosporium* to produce ethanol from rice straw. Biotechnol Bioeng 104:471–482
- Barnett JA (1976) The utilization of sugars by yeasts. Adv Carbohydr Chem Biochem 32:125–234
- Bourbonnais R, Paice MG (1992) Demethylation and delignification of kraft pulp by *Trametes versicolor* laccase in the presence of 2,2*azinobis-(3-ethylbenzthiazoline-6-sulfonate). Appl Microbiol Biotechnol 36:823–827
- Burchhardt G, Ingram LO (1992) Conversion of xylan to ethanol by ethanologenic strains of *Escherichia coli* and *Klebsiella oxytoca*. Appl Environ Microbiol 58:1128–1133
- Desphande V, Keskar S, Mishra C, Rao M (1986) Direct conversion of cellulose to ethanol by *Neurospora crassa*. Enzyme Microb Technol 8:149–152
- Dias AA, Freitas GS, Marques GSM, Sampaio A, Fraga IS, Rodrigues MAM, Evtuguin DV, Bezerra RMF (2010) Enzymatic saccharification of biologically pre-treated wheat straw with white-rot fungi. Bioresour Technol 101:6045–6050
- du Preez JC, van der Walt JP (1983) Fermentation of p-xylose to ethanol by a strain of *Candida shehatae*. Biotechnol Lett 5:357–362
- du Preez JC, Prior BA, Monteiro AMT (1984) The effect of aeration on xylose fermentation by Candida shehatae and Pachysolen tannophilus. Appl Microbiol Biotechnol 19:261–266
- du Preez JC, Bosch M, Prior BA (1986) Xylose fermentation by *Candida shehatae* and *Pichia stipitis*: effects pH, temperature and substrate concentration. Enzyme Microb Technol 8:360–364
- Gírio FM, Fonseca C, Carvalheiro F, Duarte LC, Marques S, Bogel-Łukasik R (2010) Hemicelluloses for fuel ethanol. Bioresour Technol 101:4775–4800
- Gong C-S, Maun CM, Tsao GT (1981) Direct fermentation of cellulose to ethanol by a cellulolytic filamentous fungus, *Monilia* sp. Biotechnol Lett 3:77–82
- Gong C-S, Claypool TA, Mccracken LD, Maun CM, Ueng PP, Tsao GT (1983) Conversion of pentoses by yeasts. Biotechnol Bioeng 25:85–102
- Hayes DJ (2009) An examination of biorefining processes, catalysts and challenges. Catal Today 145:138–151
- Ingram LO, Doran JB (1995) Conversion of cellulosic materials to ethanol. FEMS Microbiol Rev 16:235–241
- Jeffries TW (1981) Conversion of xylose to ethanol under aerobic conditions by Candida tropicalis. Biotechnol Lett 3:213–218
- Jeya M, Zhang Y-W, Kim I-W, Lee J-K (2009) Enhanced saccharification of alkali-treated rice straw by cellulase from *Trametes hirsuta* and statistical optimization of hydrolysis conditions by RSM. Bioresour Technol 100:5155–5161
- Karimi K, Emtiazi G, Taherzadeh MJ (2006) Production of ethanol and mycelial biomass from rice straw hemicellulose hydrolyzate by *Mucor indicus*. Process Biochem 41:653–658
- Katahira S, Fujita Y, Mizuike A, Fukuda H, Kondo A (2004) Construction of a xylan-fermenting yeast strain through codisplay of xylanolytic enzymes on the surface of xylose-utilizing Saccharomyces cerevisiae cells. Appl Environ Microbiol 70:5407–5414
- Kenealy WR, Dietrich DM (2004) Growth and fermentation responses of Phanerochaete chrysosporium to ${\rm O_2}$ limitation. Enzyme Microb Technol 34:490–498

- Ligthelm ME, Prior BA, du Preez JC (1988) The oxygen requirements of yeasts for the fermentation of p-xylose and p-glucose to ethanol. Appl Microbiol Biotechnol 28:63–68
- Lynd LR, van Zyl WH, McBride JE, Laser M (2005) Consolidated bioprocessing of cellulosic biomass: an update. Curr Opin Biotechnol 16:577–583
- Margaritis A, Bajpai P (1982) Direct fermentation of D-xylose to ethanol by *Kluyveromyces marxianus* strains. Appl Environ Microbiol 44:1039–1041
- Millati R, Edebo L, Taherzadeh MJ (2005) Performance of *Rhizopus, Rhizomucor*, and *Mucor* in ethanol production from glucose, xylose, and wood hydrolyzates. Enzyme Microb Technol 36:294–300
- Miller GL (1959) Use of dinitrosalicylic acid reagent for determination of reducing sugar. Anal Chem 31:426–428
- Mizuno R, Ichinose H, Maehara T, Takabatake K, Kaneko S (2009) Properties of ethanol fermentation by *Flammulina velutipes*. Biosci Biotechnol Biochem 73:2240–2245
- Mountfort DO, Rhodes LL (1991) Anaerobic growth and fermentation characteristics of *Paecilomyces lilacinus* isolated from mullet gut. Appl Environ Microbiol 57:1963–1968
- O'Donnell K (1993) *Fusarium* and its near relatives. In: Reynolds DR, Taylor JW (eds) The fungal holomorph: mitotic, meiotic and pleomorphic speciation in fungal systematics. CAB International, Wallingford, pp 225–233
- Okamoto K, Imashiro K, Akizawa Y, Onimura A, Yoneda M, Nitta Y, Maekawa N, Yanase H (2010) Production of ethanol by the white-rot basidiomycetes *Peniophora cinerea* and *Trametes suaveolens*. Biotechnol Lett 32:909–913
- Okamoto K, Nitta Y, Maekawa N, Yanase H (2011) Direct ethanol production from starch, wheat bran and rice straw by the white rot fungus *Trametes hirsuta*. Enzyme Microb Technol 48:273–277
- Schneider H, Wang PY, Chan YK, Maleszka R (1981) Conversion of p-xylose into ethanol by the yeast *Pachysolen tannophilus*. Biotechnol Lett 3:89–97
- Shi J, Sharma-Shivappa RR, Chinn M, Howell N (2009) Effect of microbial pretreatment on enzymatic hydrolysis and fermentation of cotton stalks for ethanol production. Biomass Bioenergy 33:88–96
- Shigechi H, Koh J, Fujita Y, Matsumoto T, Bito Y, Ueda M, Satoh E, Fukuda H, Kondo A (2004) Direct production of ethanol from raw corn starch via fermentation by use of a novel surface-engineered yeast strain codisplaying glucoamylase and α-amylase. Appl Environ Microbiol 70:5037–5040
- Skory CD, Freer SN, Bothast RJ (1997) Screening for ethanol-producing filamentous fungi. Biotechnol Lett 19:203–206
- Slininger PJ, Bothast RJ, Van Cauwenberge JE, Kurtzman CP (1982) Conversion of p-xylose to ethanol by the yeast *Pachysolen tannophilus*. Biotechnol Bioeng 24:371–384
- Slininger PJ, Bothast RJ, Ladisch MR, Okos MR (1990) Optimum pH and temperature conditions for xylose fermentation by *Pichia stipitis*. Biotechnol Bioeng 35:727–731
- Sluiter A, Hames B, Ruiz R, Scarlata C, Sluiter J, Templeton D, Crocker D (2008) Determination of structural carbohydrates and lignin in biomass. NREL Laboratory Analytical Procedures. http://www.nrel.gov/biomass/analytical_procedures.html
- Spindler DD, Wyman CE, Mohagheghi A, Grohmann K (1998) Thermotolerant yeast for simultaneous saccharification and fermentation of cellulose to ethanol. Appl Biochem Biotechnol 17:279–293
- Suihko M-L, Enari T-M (1981) The production of ethanol from p-glucose and p-xylose by different *Fusarium* strains. Biotechnol Lett 3:723–728
- Taniguchi M, Suzuki H, Watanabe D, Sakai K, Hoshino K, Tanaka T (2005) Evaluation of pretreatment with *Pleurotus ostreatus* for enzymatic hydrolysis of rice straw. J Biosci Bioeng 100:637–643
- Thompson JD, Higgins DG, Gibson TJ (1994) CLUSTAL W: improving the sensitivity of progressive multiple sequence alignment through sequence weighting, position-specific gap penalties and weight matrix choice. Nucleic Acids Res 22:4673–4680
- Toivola A, Yarrow D, van den Bosch E, van Dijken JP, Scheffers WA (1984) Alcoholic fermentation of p-xylose by yeasts. Appl Environ Microbiol 47:1221–1223
- Xiros C, Christakopoulos P (2009) Enhanced ethanol production from brewer's spent grain by a *Fusarium oxysporum* consolidated system. Biotechnol Biofuels 2:4, doi:10.1186/1754-6834-2-4

- Xiros C, Topakas E, Katapodis P, Christakopoulos P (2008) Hydrolysis and fermentation of brewer's spent grain by *Neurospora crassa*. Bioresour Technol 99:5427–5435
- Xu Q, Singh A, Himmel ME (2009) Perspectives and new directions for the production of bioethanol using consolidated bioprocessing of lignocellulose. Curr Opin Biotechnol 20:364–371

doi:10.1186/2193-1801-3-121

Cite this article as: Okamoto *et al.*: Bioconversion of xylose, hexoses and biomass to ethanol by a new isolate of the white rot basidiomycete *Trametes versicolor*. *SpringerPlus* 2014 3:121.

Submit your manuscript to a SpringerOpen[®] journal and benefit from:

- ► Convenient online submission
- ► Rigorous peer review
- ▶ Immediate publication on acceptance
- ► Open access: articles freely available online
- ► High visibility within the field
- ► Retaining the copyright to your article

Submit your next manuscript at ▶ springeropen.com