ORIGINAL ARTICLE



Why do people continue using mobile wallets? An empirical analysis amid COVID-19 pandemic

Ajimon George¹ · Prajod Sunny²

Received: 27 April 2022 / Revised: 22 June 2022 / Accepted: 20 July 2022 / Published online: 6 August 2022 © The Author(s), under exclusive licence to Springer Nature Limited 2022

Abstract

This paper aims to formulate and test a comprehensive model by integrating the strengths of the TAM and IS success model and the addition of two constructs, namely promotional offers and situational influence, to explain the continued usage intention of mobile wallets. Using an online survey, data were gathered from 588 mobile wallet users who had prior experience using mobile wallets for more than six months. The data were examined using the partial least square-structural equation modelling to investigate relationships between variables and test the hypothesised model. The proposed model disclosed 62.6% of the variance in continued usage intention. The situational influence of COVID-19 emerged as the strongest predictor, followed by satisfaction. This study offers valuable insights to service providers and policymakers involved in executing and deploying mobile wallet services. For academicians, this research presents a comprehensive framework that investigates the continued usage of mobile wallets.

Keywords Mobile wallets \cdot Continuance intention \cdot COVID-19 \cdot Technology acceptance model (TAM) \cdot Information systems success model

Introduction

Mobile wallets have become increasingly popular every year since their inception in India. The availability of smartphones at a bargain price coupled with low-cost Internet data plans paved the way for the mobile wallet revolution. India recorded more than 25 billion real-time remittances in 2020, the largest globally, beating even China (Chadha 2021). Further, unified payments interface (UPI) helped accelerate the adoption rate of mobile wallets, processing 38 billion transactions totalling 226 billion USD during the calendar year 2021 alone (Panda 2022). However, COVID-19 fuelled it to greater heights as social distancing became the norm and buyers and vendors favoured contactless payments.

 Ajimon George ajimon.george@mariancollege.org
 Prajod Sunny prajodsunny@kecollege.ac.in

¹ Research and PG Department of Commerce, Marian College Kuttikkanam (Autonomous), Peermade 685531, India

² Department of Commerce, Kuriakose Elias College Mannanam, Kottayam, India Over time, the way people pay for goods and services has changed, and specific industries would not even exist if not for online payment solutions, particularly mobile wallets. A cashless society is safer from robberies as the retailers have less cash to keep on their premises, while the customer has the advantage of various ways to pay (Most Preferred Payment Methods in India 2022). Integrating mobile wallets into the payment infrastructure of e-commerce and online marketplaces enabled seamless and swift transactions (Monteiro 2021). These businesses offer a plethora of additional services through mobile wallets, such as loyalty schemes, discount coupons, and cash backs. Such promotional offers contribute to repeated shopping in online marketplaces and more customer engagement in mobile wallets (Pomford 2022).

Further, the Reserve Bank of India (RBI) has issued a framework to allow transactions of negligible value in offline mode, which will augment the number of transactions (Mundhra 2022) and mitigate the burden on a bank's system resources. The digital payments firm, Pine Labs, observed that the RBI had created robust structures and security controls to empower customers to use electronic remittance systems with trust (Faridi 2022). Secure online payments have become a critical issue, and safeguarding customers

against cyber-attacks has become crucial for service providers, increasing the demand for payment solutions (Payment Security Market 2021). Likewise, a flexible and customercentric service results in the large-scale adoption of mobile wallets (Pomford 2022). Secure and prompt service leads to customer trust, resulting in the continued usage of mobile wallets.

COVID-19 has had a devastating impact worldwide, including in India, and it is here to stay at least during the near future. Its repercussions are unfathomable, particularly in industries that rely on personal interactions, such as restaurants, entertainment, and accommodation. In this scenario, mobile wallets facilitate non-cash transactions through contactless payments, reducing consumers' anxiety (Saraswati et al. 2021). Consequently, mobile wallets can benefit both customers and merchants as it helps to avoid physical contact, which is the only strategy to help contain the spread of COVID-19. However, little empirical work has been done to assess the effects of COVID-19, promotional offers, and the mediating effect of trust on mobile wallet usage. Therefore, the study addresses three research questions. First, what is the extent to which the situational influence of COVID-19 affects the continuance intention of mobile wallets? Second, do promotional offers push users to use mobile wallets repeatedly? And finally, does trust mediate the relationship between continued usage intention and mobile wallets' security and service quality? Our objective is to examine how the constructs of technology adoption and the situational influence of COVID-19, promotional offers, and trust drive the continued usage intention of mobile wallets. Accordingly, we intend to formulate a comprehensive model founded on prior technology acceptance and newly identified constructs. Therefore, this research is a significant step in enabling service providers and policymakers to determine the elements that affect the continued usage of mobile wallets.

The remaining sections of the paper are organised as follows. The second section consists of the theoretical background, followed by literature review, research hypotheses, and the proposed model in the third. The fourth section consists of research methodology, succeeded by presenting quantitative data in the fifth. The findings are scrutinised in the following section. The implications are outlined in the seventh section, and the final part discusses limitations and instructions for future researchers of the topic.

Theoretical background and terminology

The existing theories and models, in particular the diffusion of innovation (DOI), theory of planned behaviour (TPB), technology acceptance model (TAM) 1 and 2, and unified theory of acceptance and use of technology (UTAUT), are widely used and have produced valuable insights into the behavioural responses of individuals towards a new, disruptive technology (Hillmer 2009). Further, DeLone and McLean (2003) revised the information systems (IS) success model, asserting that information quality (IQ), system quality (SYQ), and service quality (SQ) affect usage intention through satisfaction (SA). Though these models explained behavioural intention (BI) and usage exceptionally, Chandra et al. (2010) put forward a trust-theoretic model that integrated trust (TR) and its antecedents to the m-payment situation. Accordingly, the current study has employed the structural framework of prior models and expanded it, using promotional offers (PO) and situational influence (SI) as two new constructs.

TAM and UTAUT

TAM and UTAUT are two principal frameworks defining individuals' BI towards innovative technology. TAM, proposed by Davis (1989), suggests that perceived usefulness (PU) and perceived ease of use (PE) are fundamental determinants of user acceptance. Later, UTAUT was developed, which was further extended to create the UTAUT2 (Venkatesh et al. 2012). Among them, only PU and PE provided consistent results in adopting new technology. Social influence on BI was identified as inconsiderable in studies related to mobile wallets (Chopdar and Sivakumar 2019; Shin 2009; Singh and Srivastava 2018). Likewise, hedonic motivation, price value, and facilitating conditions were inconsequential in predicting the BI to adopt m-payments (Slade et al. 2015). Nevertheless, the explanatory power of PU and PE in TAM and UTAUT has been tested successfully all the same by adding relevant constructs such as TR (Shin 2009) and perceived security (PS) (Schierz et al. 2010; Swilley 2010) as extensions.

IS model

The IS success model, later updated, explains that SYQ, IQ, and SQ affect SA and usage intention, leading to a personal and organisational impact (DeLone and McLean 2003). It has been used substantially to predict the adoption of numerous novel technologies. Zhou (2013) integrated TR into the IS success model to investigate the continued usage intention (CUI) of mobile payment technologies, while Gao et al. (2015) performed an identical study in the context of mobile purchases. More recently, Alghamdi and Basahel (2021) used the IS success model to study the CUI of mobile payment by integrating COVID-19 as a moderating variable. Considering SYQ coincides with PE and IQ coincides with PU conceptually, it prompted us to integrate only SQ and SA into our model.

Mobile wallets and related terms

The critical component distinguishing mobile wallets from other payment methods is the mobile device, i.e. the smartphone used to transfer monetary value. Mobile payment represents all payment solutions using smartphones, such as mobile banking, NFC-enabled payments, and mobile wallets. In this study, we focus on mobile wallets only. We exclude mobile banking applications since they are a gateway to a customer's bank account. Most banks have their own independent mobile wallet application and mobile banking application.

A mobile wallet is a mobile payment application that has the functionality to replace a conventional wallet by making payments and storing membership, loyalty, and travel cards. They also store personal and sensitive information such as passport details, credit card information, online shopping accounts, and PIN codes in an encrypted form (Shin 2009). Customers can also use mobile wallets to make remote and proximity payments. While remote payments can be effected independent of the user's location, proximity payments are performed locally whereby the mobile device communicates with the point of sale terminal using near-field communication technologies or by scanning a QR code (Chandra et al. 2010).

Literature review and hypotheses development

Perceived usefulness and perceived ease of use

PU and PE are two of the most important predictors of BI. Davis (1989) defined PU from an organisational point of view as "the degree to which a person believes that using a particular system would enhance his or her job performance", while PE is defined as "the degree to which a person believes that using a particular system would be free of effort". He also suggested that PE may be more of a precursor to PU than a direct determinant of usage.

PU is an essential determinant of continued information technology usage intentions (Thong et al. 2006). It was also found to positively affect the usage intentions in the mobile wallet framework in numerous contemporary studies (Chawla and Joshi 2019; Singh and Sinha 2020; Wu et al. 2017). Notwithstanding, PU affected SA in IT continuance (Thong et al. 2006) and mobile wallet usage (Kumar et al. 2018). If a mobile wallet is user-friendly, it is natural that it will increase its usefulness. PE was found to significantly affect PU in numerous and diverse fields of information technology, not to mention mobile wallets (Chawla and Joshi 2019). As a result, the ensuing theories are proposed: H1: PE positively affects the PU of mobile wallets.

H2a: PU positively affects the SA of using a mobile wallet.

H2b: PU positively affects the CUI of mobile wallets.

Trust

Even in the face of considerable leaps in security technologies, numerous reports have revealed many frauds, leading many to distrust mobile wallets, thereby hindering their growth. TR is an emotional state where one trusts another subject to the satisfactory behaviour of the other (Singh and Sinha 2020). Wei et al. (2009) define TR as how individuals believe that using a particular technology is safe and poses no harm to privacy. Likewise, building trust in a service provider provides a compelling experience for mobile wallet users; lacking it can lead to an undermined experience (Zhou 2013).

Empirical studies have revealed that TR is an essential determinant of the inclination to use mobile data services (Lu et al. 2008), online shopping (Wen et al. 2011), m-banking (Hanafizadeh et al. 2014), m-commerce (Wei et al. 2009), Internet banking (Alalwan et al. 2015), and numerous other fields of technological innovations. Ondrus and Pigneur (2006) posit that as regards payment solutions, a high level of TR is an essential requirement since fraudulent activities are frequent and involve an element of financial risk. TR proved to be among the most important predictor of intention in the mobile wallet context (Chawla and Joshi 2019; Shaw 2014; Shin 2009; Singh and Sinha 2020; Zhou 2013). Likewise, TR was a significant determinant of SA in numerous studies associated with mobile wallets (Cao et al. 2018). Consequently, the following hypotheses are recommended:

H3a: TR positively affects the SA of using a mobile wallet.

H3b: TR positively affects the CUI of mobile wallets.

Service quality

SQ results from the consumer comparing expected service with perceived service. Accordingly, it examines the disparities between customer expectancies and actual service (Parasuraman et al. 1985). A customer will be satisfied if the service provided is superior to the expected benefit. Since service is intangible, it is arduous for a business to understand how consumers perceive their service. Unless a service provider can understand how a customer evaluates their service, they will not be able to influence these evaluations. The success of an e-commerce business is predominantly dependent on electronic SQ (George and Kumar 2014). Gefen (2002) suggests that despite the lack of a human service provider, SQ leads to increased TR as regards e-commerce. Similarly, Gao et al. (2015) established that SQ significantly affected TR when purchasing through smartphones. Several researchers also suggested that SQ must be improved to ensure TR (Liu et al. 2011). As a result, we propose that SQ affects TR positively.

H4: SQ positively affects TR in mobile wallets.

Promotional offers

When launching a novel technology, most businesses offer PO as a sales incentive to cost-sensitive customers (Sunny and George 2018). The benefits provided for downloading and using mobile wallets, such as value-added services and other incentives, have a substantial effect on developing the users' attitudes towards mobile wallets and increasing the intention to use mobile wallets (Aydin and Burnaz 2016). The entry of new mobile wallet service providers has increased the competition in the mobile wallet scenario, and PO could become the main distinguishing factor (George and Sunny 2021).

Cashbacks and rewards, along with the absence of transaction fees, were found to be the primary rationale behind the adoption and usage of mobile wallets in a study conducted in the national capital of India (Bagla and Sancheti 2018). PO was found to considerably affect the adoption of m-shopping (Madan and Yadav 2018) and mobile wallets (Madan and Yadav 2016). As a result, the following hypothesis must be tested:

H5: PO positively affect the CUI of mobile wallets.

Perceived security

Shin (2009) defines PS in mobile payments as "the degree to which a customer believes that using a particular mobile payment procedure will be secure". Further, it is defined as how confident people feel that their valuables and personal information are safe when using a mobile wallet (Fan et al. 2018). PS is of utmost importance when transacting money through electronic mediums, and it was one of the fundamental stumbling blocks to mobile banking adoption (Singh and Srivastava 2018). A high-security perception instilled TR among students using mobile cloud storage services (Arpaci 2016). It was revealed that PS favourably affected TR while using e-government services (Alharbi et al. 2017).

PS was found to affect TR positively, signifying that when users have a favourable impression of mobile wallet security, they are likely to TR mobile wallets (Fan et al. 2018). It was empirically tested and proved to be factual from the perspective of an Indian mobile wallet user asserting the significance of security on TR (Kumar et al. 2018). Therefore, this research argues that PS affects TR positively.

H6: PS positively affects TR in mobile wallets.

Situational influence

Ross and Robertson (2003) define situational factors as "all factors that do not relate to the decision-maker as an individual or to the decision alternatives" (Nguyen et al. 2020). Such factors play an essential role in moulding the actions of an individual. These factors can increase or decrease the usage of mobile wallets. In this context, COVID-19 seems to be a situational factor affecting the use of mobile wallets ("COVID-19 accelerates mobile wallet adoption" 2021). Accordingly, this is an opportune moment to research this matter under discussion.

Internal and external situational factors can influence a person's decision-making process. The SI of COVID-19 had a significant and positive impact on buying books on the Internet (Nguyen et al. 2020). The pandemic has affected how people transact with others, and "contactless" has become the norm, especially while making payments, as transacting using physical cash can transmit the contagious virus. Hence, the following hypothesis must be tested:

H7: SI positively affects the CUI of mobile wallets.

Satisfaction

Generally, customer SA is a feeling or judgement by customers towards a product or service when they have used it. In service industries, it has been addressed in two ways: as a function of disconfirmation and perception (Mohammed and Ward 2006). A consumer's SA level depends on the consumer's initial expectations of a product or service and the disparity between the assumptions and the performance of that product or service (Thong et al. 2006). The anticipation of a customer based on information available online or from word of mouth, or based on others' experience and the extent to which it is met can be referred to as the process of evaluation. SA is crucial in establishing long-term customer relationships apart from winning repeat business (Lee et al. 2008).

SA positively impacts the intention to shop using mobile phones (Agrebi and Jallais 2015; Natarajan et al. 2017) and use mobile banking (Srivastava and Vishnani 2021). It was discovered to be an important factor in explaining the CUI of mobile wallet services in China (Cao et al. 2018), not to mention in India (Singh et al. 2017). Kumar et al. (2018) found SA positively affects mobile wallet CUI from a developing country perspective. Hence, we recommend testing the positive effect of SA on CUI: H8: SA positively affects the CUI of mobile wallets.

The mediating function of trust and satisfaction

Empirical tests have revealed that TR is a mediator between PS and intention to use Govt. services on the Internet (Alharbi et al. 2017). It was also established that the relationship between SQ and CUI is mediated by TR (Gao et al. 2015; Zhou 2013).

H9a: TR positively mediates the relationship between PS and CUI of mobile wallets.

H9b: TR positively mediates the relationship between SQ and CUI of mobile wallets.

Though many studies have modelled PU and TR as antecedents of SA and CUI, the mediation effect of SA between the two constructs of PU and TR and CUI is scant in the literature. We assert that if a mobile wallet user perceives it as useful and trustworthy, it will positively affect SA, resulting in greater CUI. Hence, the following hypotheses must be tested:

H9c: SA positively mediates the relationship between PU and CUI of mobile wallets.

H9d: SA positively mediates the relationship between TR and CUI of mobile wallets.

Continued usage intention

The survival of information technology depends on its adopters' CUI of that technology. If the excitement deteriorates following the initial adoption, that technology will undergo decreased usage and subsequently fall into disuse (Thong et al. 2006). Accordingly, CUI is postulated to measure how strongly users believe they will re-use mobile wallet services

Fig. 1. Research model

or post-adoption behaviour. Premised on the relationships established in the previous sections, we tender a research model as outlined in Fig. 1 to be tested solely against mobile wallet usage.

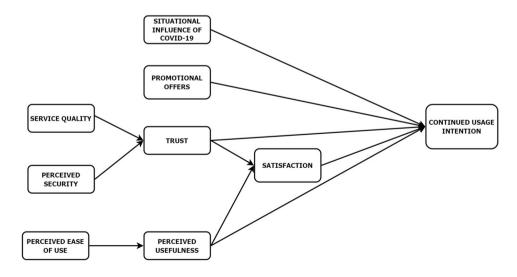
Research methodology

Population and sample of the study

A structured questionnaire was devised using Google forms and distributed among mobile wallet users in Kerala. Snowball sampling approach was used since it helps achieve a large sample size in a relatively small time frame (Kosinski et al. 2015). The data were accumulated for two months over the course of COVID-19 pandemic, from August 2020 to September 2020. The link to access the survey was sent through e-mail and other social media channels. The initial respondents were urged to forward it to as many as possible to obtain a large sample size. A total of 650 responses were received, among which 62 respondents had a mobile wallet usage experience of fewer than six months. The remaining 588 responses were used for the present study while assuring the respondents of the confidentiality of their feedback. The sample size in this study comfortably exceeded the rule of thumb of ten times the largest number of structural paths directed at a specific construct in the structural model (Hair et al. 2014). The descriptive statistics are given in Table 1.

Measures

The questionnaire was prepared in English and had two sections. Section 1 consisted of demographic questions, while Sect. 2 consisted of several items to measure the constructs of the study. The research includes nine constructs, each being measured using multiple items adapted from the



Demographic vari-	Groups	Frequency	Percentage
able	Gloups	requeitey	Tereentage
Gender	Male	332	56.5
	Female	256	43.5
Age	18–28	298	50.7
	29–39	190	32.3
	40–50	68	11.6
	51 and above	32	5.4
Highest level of education	Undergraduate	183	31.1
	Professional Degree	195	33.2
	Post-graduate	210	35.7
Profession	Student	136	23.1
	Self-employed	152	25.9
	Employee	236	40.1
	Business	64	10.9
Monthly income	Up to 30,000	288	49
	30,001-60,000	140	23.8
	60,001 and above	160	27.2

 Table 1 Descriptive statistics of respondents. Source: Authors' survey

extant literature and modified to fit the context. The study was conducted in two stages, with stage 1 being a pilot study to refine the questionnaire to remove any issues regarding clarity or understandability. Few items were modified based on the comments received after the pilot study. Also, the survey adopted a five-point Likert scale ranging from "1" signifying "strongly disagree" to "5" meaning "strongly agree". Appendix documents the measurement items and their respective sources.

Data analysis and procedure

PLS-SEM

Structural equation modelling (SEM) is a statistical technique for testing and assessing causal relations and has the potential to distinguish between structural and measurement models. Partial least square-structural equation modelling (PLS-SEM) employing Smart-PLS 3 was used in this study as it is a variance-based technique. It is also proficient in testing mediation by employing the bootstrapping approach. PLS-SEM is not sensitised to small sample sizes, and the thumb rule proposed by Gefen et al. (2000) is considered to determine the adequate sample size. Social sciences research employs PLS-SEM to efficiently handle sample size and normality concerns while testing complicated structural models (Hair et al. 2014). It also includes the twofold investigation of the measurement and structural models (Sahibzada et al. 2020a, b).

Measurement model assessment

Assessment of the measurement model ensures that the constructs exhibit acceptable indicator loading, convergent validity (CV), composite reliability (CR), and discriminant validity (DV) and are feasible for further analysis (Sahibzada et al. 2020a, b). The primary step is to examine the loadings of the indicators, and all 41 loadings in this study were higher than the suggested threshold value of 0.60 (Hair et al. 2014). CV is the extent to which the various items under each construct are measuring the same concept and is tested by assessing the CR and the average variance extracted (AVE) for the measures (Chandra et al. 2010; Hair et al. 1998). The CR and AVE of all the constructs are more significant than the recommended values of 0.70 (Field 2005) and 0.50 (Wong 2013), respectively, establishing reliability and CV (Table 2). Moreover, the acceptable limit of Cronbach's alpha (CA) of a construct of 0.7 (Bagozzi and Yi 1988) was also fulfilled. All the constructs had a CA of 0.83 or more, indicating internal consistency and reliability.

Further, DV is established by confirming the guidelines proposed by Fornell and Larcker (1981), wherein the square root of each factor's AVE should be greater than the correlation coefficients between the factor under consideration and other factors. Table 3 exhibits the results of DV. In conclusion, the outcomes of the measurement model indicate that the model qualifies for structural assessment.

Structural model assessment

Following the validation of the measurement model, the proposed hypotheses were tested. The significance of the path coefficients was calculated using a bootstrapping procedure with 5000 samples. Table 4 shows the outcome of the direct relationships between the constructs. The VIF (variance inflation factor) values in Table 2 were below 5, implying the absence of collinearity issues in the data. The R^2 values for SA, TR, and CUI were 0.335, 0.495, and 0.626, respectively. The R^2 values support the model's in-sample predictive power (Sarstedt et al. 2014) since it is above 0.10 (Falk and Miller 1992). The results reveal that the proposed model successfully predicts the CUI of mobile wallets. The findings indicate that all hypotheses barring H1 were supported. SI ($\beta = 0.358$, p < 0.001) was found to have the most significant effect on the CUI of mobile wallets among all constructs. The model is outlined in Fig. 2. Table 5 reports the R^2 values and the predictive relevance of the endogenous variables. The blindfolding technique was used to procure Stone–Geisser's Q^2 values, and the results convey that the model has adequate predictive relevance since the Q^2 values are greater than zero.

Table 2 Item loadings, VIF, reliability, and convergent validity. Source: Authors'

survey

Constructs	Indicator	Loading	VIF	α	CR	AVE
Perceived ease of use	PE1	0.895	2.329	0.909	0.925	0.712
	PE2	0.792	2.188			
	PE3	0.880	2.974			
	PE4	0.872	2.869			
	PE5	0.772	2.517			
Perceived usefulness	PU1	0.814	2.144	0.879	0.912	0.675
	PU2	0.816	2.591			
	PU3	0.894	3.332			
	PU4	0.801	1.960			
	PU5	0.778	1.946			
Trust	TR1	0.815	2.547	0.916	0.935	0.708
	TR2	0.873	3.671			
	TR3	0.918	4.561			
	TR4	0.875	3.156			
	TR5	0.821	2.285			
	TR6	0.736	1.868			
Promotional offers	PO1	0.871	2.241	0.871	0.920	0.794
	PO2	0.905	2.451			
	PO3	0.896	2.257			
Satisfaction	SA1	0.888	2.241	0.846	0.907	0.765
	SA2	0.821	1.757			
	SA3	0.912	2.606			
Situational influences	SI1	0.881	2.970	0.922	0.941	0.762
	SI2	0.871	2.759			
	SI3	0.874	3.012			
	SI4	0.887	3.115			
	SI5	0.850	2.491			
Service quality	SQ1	0.804	2.336	0.830	0.886	0.661
1 2	SQ2	0.828	2.412			
	SQ3	0.836	1.832			
	SQ4	0.783	1.622			
Perceived security	PS1	0.821	2.011	0.877	0.910	0.670
5	PS2	0.700	1.591			
	PS3	0.869	2.476			
	PS4	0.866	2.478			
	PS5	0.826	2.249			
Continued usage	CU1	0.847	2.478	0.909	0.932	0.733
	CU2	0.860	2.592			
	CU3	0.852	2.519			
	CU4	0.879	2.993			
	CU5	0.842	2.477			

Discussion

Mediation effects

Bootstrapping in PLS-SEM was performed to ascertain the mediating effects since it could be applied to minimal sample sizes despite making no assumption about the sampling distribution (Hair et al. 2014). Table 6 establishes that hypotheses H9a and H9b are supported with full mediation, while hypotheses H9c and H9d are supported with partial mediation.

This study is intended to investigate the relationships in mobile wallet usage using the CUI framework in the Indian context. The SI of the COVID-19 pandemic was the most significant predictor of the CUI of mobile wallets. This is consistent with the findings of Ali et al. (2021) and Nguyen et al.(2020), which prove that the SI of COVID-19 drives

Table 3 Discriminant validity(Fornell and Larcker criterion).Source: Authors' survey

	CU	PE	PO	PS	PU	SA	SI	SQ	TR
CU	0.856								
PE	-0.057	0.844							
PO	0.487	-0.010	0.891						
PS	0.427	-0.099	0.324	0.819					
PU	0.581	-0.065	0.314	0.298	0.822				
SA	0.590	-0.043	0.405	0.426	0.464	0.875			
SI	0.659	-0.033	0.289	0.377	0.670	0.405	0.873		
SQ	0.453	-0.035	0.370	0.441	0.383	0.352	0.416	0.813	
ΓR	0.580	-0.082	0.363	0.651	0.437	0.515	0.494	0.527	0.84

Bold elements are the square root of the AVE for each construct

Table 4Structural modelresults/outcome of hypothesis(direct relationships). Source:Authors' survey

Hypotheses	Relationship	β	SD	<i>t</i> -value	<i>p</i> -value	Decision
H1	$PE \rightarrow PU$	-0.065	0.065	0.999	0.159	Not supported
H2a	$PU \rightarrow SA$	0.294	0.038	7.713	0.000***	Supported
H2b	$PU \rightarrow CU$	0.091	0.040	2.290	0.011**	Supported
H3a	$TR \rightarrow SA$	0.387	0.034	11.468	0.000***	Supported
H3b	$TR \rightarrow CU$	0.168	0.041	4.059	0.000***	Supported
H4	$SQ \rightarrow TR$	0.297	0.033	8.981	0.000***	Supported
Н5	$PO \rightarrow CU$	0.192	0.031	6.238	0.000***	Supported
H6	$PS \rightarrow TR$	0.520	0.033	15.970	0.000***	Supported
H7	$SI \rightarrow CU$	0.358	0.045	7.929	0.000***	Supported
H8	$SA \rightarrow CU$	0.236	0.036	6.481	0.000***	Supported

***p<0.01; **p<0.05

online businesses. Businesses reluctant to accept mobile wallet services were forced to adopt such services to receive contactless payments.

Although there have been numerous studies integrating the TAM and IS frameworks to study the BI to adopt mobile wallets, the integrated framework in this research provides a greater understanding of CUI during the course of COVID-19. Fear of contracting COVID-19 will have a major impact on technology adoption (Al-Maroof et al. 2020), while Rafdinal and Senalasari (2021) established that if the mobile wallet applications are useful, they will result in easy adoption during a pandemic. The significant impact of PU in adopting mobile wallets and their CUI during the pandemic is established in the study adhering to the findings of Daragmeh et al. (2021). Moreover, PU was a substantial determinant of SA, which conforms to the findings of Humbani and Wiese (2019) and Chaveesuk et al. (2022).

SA emerged as a critical factor in predicting the CUI of mobile wallets, signifying that a satisfied mobile wallet user will continue using it, consistent with the findings of Alghamdi and Basahel (2021). Mobile wallet service providers should integrate different payment scenarios such

as QR code payments, UPI payments, recharges, bill payments, and toll payments to enhance the user experience. Further, partnerships with different brands can increase usage of the application and the number of transactions. By providing a broad avenue to make payments for various use cases, the users will not feel the need to use cash anymore. Consequently, the users will be satisfied, and a satisfied user will form positive assessments resulting in CUI. Also, the mediation analysis results in Table 6 indicate that TR fully mediates the relationships between CUI and mobile wallets' PS and SQ. Likewise, SA partially mediated the relationship between CUI and mobile wallets' TR and PU.

Implications

Theoretical contributions

Having studied the various factors influencing the CUI of mobile wallets during the course of COVID-19, our research presents several significant contributions to the existing knowledge. Often, the users sign up for mobile wallet usage SI1

PO1

PO2

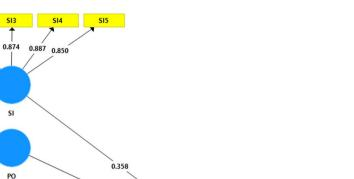
SI2

0.881 0.871

0 871

0.896

4-0.905



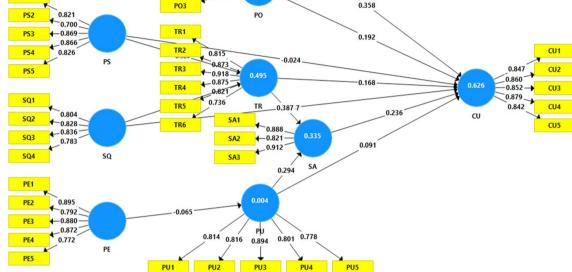


Fig. 2 Path coefficients and their significance

Table 5Predictive relevance ofthe endogenous latent construct.Source:Authors' survey

PS1

Endogenous variable	R^2	Q^2
SA	0.335	0.251
TR	0.495	0.348
CU	0.626	0.452

to avail of the sign-up bonus and discontinue its use after a few transactions. Consequently, this study is pivotal and exclusive in unearthing the factors responsible for the CUI of mobile wallets during COVID-19. The study advances the existing literature by developing an integrated model using TAM, IS model, TR, PO, and SI. This model offers valuable insights into the various direct and indirect relationships between the multiple constructs from the extant literature with its high predictive power. The incorporation of PO and its ability to impact the CUI of mobile wallets is a distinctive contribution of this study. Additionally, no studies integrated the SI of COVID-19 pandemic in the context of mobile wallets. Such a study has meaningful implications for emerging economies like India while considering its colossal population, the untapped user base, and the dangers of the pandemic.

Table 6 Results of mediation analysis. Source: Authors' survey

	Total effects	Cotal effects		Direct effects		Indirect effects			
	Coefficient	<i>p</i> -value	Coefficient	<i>p</i> -value		Coefficient <i>t</i> -value		<i>p</i> -value	
PS—CU	0.111	0.000***	-0.024	0.252	PS-TR-CU	0.088	4.118	0.000***	
SQ—CU	0.114	0.000***	0.037	0.104	SQ-TR-CU	0.050	3.356	0.000***	
PU—CU	0.161	0.000***	0.091	0.011**	PU-SA-CU	0.069	4.447	0.000***	
TR—CU	0.260	0.000***	0.168	0.000***	TR-SA-CU	0.091	5.593	0.000***	

***p < 0.01; **p < 0.05

Managerial implications

This study on the CUI of mobile wallet users during the COVID-19 pandemic is relevant for augmenting and reinforcing the clientele of mobile wallet service providers. The SI of the COVID-19 pandemic was the most significant predictor of the CUI of mobile wallets. Service providers can take advantage of COVID-19 to boost the adoption rate of mobile wallets and their CUI. Since mobile wallets eliminate the need to engage with people and surfaces directly, it reduces the likelihood of getting infected by the transmittable virus. Governments, service providers, health workers, and merchants can work hand-in-hand to promote mobile wallets to maintain social distancing and consequently contain its spread through contactless payments.

The study reveals that TR fully mediates the relationship between CUI and mobile wallets' PS and SQ. Enhanced security features and quality service strengthen users' TR in mobile wallets. PS is of utmost importance in building TR, and mobile wallet service providers can use it as a distinguishing feature. Service providers should not be misguided by the rise in the number of people using mobile wallets, as some can be forceful adoption due to the COVID-19 pandemic. They should try to mitigate security concerns by educating consumers on securing their mobile wallets from unauthorised use, fraud, and other potential risks. Secure and reliable applications with encryption, biometric, and two-stage authentication features can enhance the feeling of being protected. Besides, the results also indicate that SQ is an essential element in the usage of mobile wallets after initial adoption. Prompt and professional services should be the hallmark of an excellent mobile wallet service provider. This, combined with personalised services like locationbased offers, will result in the CUI of mobile wallets. Failing this, mobile wallets may undergo a sharp decline in their user base once the pandemic is over.

Likewise, TR and PU influence SA and CUI. First, service providers should build TR by providing competent service, prompt transactions, and reliable service. The governments should also bring about regulations to stimulate the development of mobile wallets while ensuring the safety and security of the transactions. The legal frameworks should be conceived keeping the customer's best interests in mind. It will enhance the reputation and goodwill of the service provider. Second, the application's usefulness should be improved through an easy-touse interface. To improve mobile wallets' usefulness, the service providers should also incorporate more use cases such as wearable device integration, spend analysis, and bill-splitting. Thus, the PU and TR in mobile wallets make a customer satisfied and content, resulting in CUI. Hence, managers should concentrate on improving PU, TR, and SA because a satisfied customer will have a positive feeling towards mobile wallets, resulting in continuous use.

Also, this study revealed that PO affects CUI significantly. Consequently, service providers should offer PO such as referral bonuses and discounts to induce customers to use mobile wallets frequently. Using mobile wallets frequently will form a habit and contribute towards loyalty to that service provider. Also, service providers should compensate users by giving loyalty rewards to enhance their commitment and usage. Further, joining hands with different brands to offer discount vouchers on their products can increase the time a user spends on the mobile wallet application.

Limitations and recommendations for further research

Though this study broadens our understanding of mobile wallet continuance intention, we also acknowledge its limitations. First, the study was carried out in Kerala, India, and whether the results can be generalised to other parts of the country and other nations needs further investigation. Also, since snowball sampling was used, the sample may not represent the population precisely, which can be rectified by employing alternative sampling methods such as the quota sampling method. Second, mobile banking applications were not included in the study's purview since such applications do not truly represent a mobile wallet. Third, apart from the variables considered in this study, other variables may affect the CUI, viz. hedonic motivation and habit. Hence, such variables should be incorporated to better elucidate the CUI of mobile wallets in the future. Fourth, there is a need to understand different stakeholders' perceptions, such as merchants, network providers, and the government, as each stakeholder has a role to play in the success of novel technologies. Lastly, a longitudinal study should derive more insights concerning CUI as user behaviour changes based on circumstances, especially after the pandemic.

Appendix

Constructs, items, and references

Constructs	Measuring items	References	Constructs	Measuring items	References
Perceived ease of use	PE1—Learning to operate mobile wallets would be easy for me PE2—I would find it easy to get mobile wallets to do what I want them to do PE3—I would find mobile wallets easy to use PE4—It is easy to become skillful at using mobile wallets PE5—My interac- tion with mobile wallets is clear and understandable	Davis (1989)	Trust	TR1—I trust mobile wallet platforms to be competent and effective in handling my trans- actions TR2—I trust mobile wallet service providers to keep customer's interests in mind TR3—I trust mobile wallet systems to be reliable and trustworthy TR4—I believe the legal frameworks for mobile wallets are adequate to protect the custom-	TR1—Singh and Srivastava (2018) TR2, TR3—Kumar et al. (2018) TR4, TR5, TR6— Chandra et al. (2010)
Perceived usefulness	PU1—Using mobile wallets would enable me to make payments quickly PU2—Using mobile wallets makes handling payments easier PU3—Using mobile wallets would make	Davis (1989)		rrs TR5—I believe the mobile wallet ser- vice providers have a good reputation TR6—I feel the mobile wallet service providers have a reputation for being honest	
	it easier to make payments PU4— Using mobile wal- lets would enhance the effectiveness in making payments PU5—I would find mobile wallets useful to make payments		Promotional offers	PO1—I would like to benefit from promotions offered by mobile wallets PO2—I would like to use mobile wallets as long as promo- tions are offered PO3—Promotional offers prompt me to use mobile wallets frequently	Aydin and Burnaz (2016)
			Satisfaction	SA1—I feel satisfied with using mobile wallets SA2—I feel con- tented and pleased using mobile wallets SA3—Overall, I am satisfied with the financial services	Zhou (2013)

I am using with mobile wallets

Measuring items	References	Constructs	Measuring items	References
SII—There are significant health risks associated with using physical notes and coins during the COVID- 19 pandemic SI2—Most busi- nesses started accepting contact- less payments dur- ing the COVID-19 pandemic SI3—Mobile wallet service providers offer more sales promotions during the COVID-19 pandemic SI4—Mobile wallet service providers partnered with	Nguyen et al. (2020)	Perceived security	PS1—I feel secure putting my credit card information on my mobile wallet PS2—I feel confident putting personal information on my mobile wallet PS3—I feel safe transacting on my mobile wallet PS4—I feel my privacy is protected on my mobile wallet PS5—I am comfort- able in conducting financial transac- tions on my mobile wallet CU1—I intend to	Swilley (2010) CU1, CU2, CU4—
service providers to extend contactless payments to all situations SI5—Using contact- less payments was a trend during the COVID-19 pandemic			continue using mobile wallets CU2—I will always try to use a mobile wallet CU3—I intend to continue using mobile wallets than any alternative means	Venkatesh et al. (2012) CU3, CU5—Kumar et al. (2018)
SQ1—Mobile wallet provides on-time services SQ2—Mobile wallet provides prompt responses SQ3—Mobile wallet provides profes- sional services SQ4—Mobile wallet	Zhou (2013)		CU4—I intend to use mobile wallets frequently CU5—I intend to continue using mobile wallets rather than discon- tinue their use	
	SII—There are significant health risks associated with using physical notes and coins during the COVID- 19 pandemic SI2—Most busi- nesses started accepting contact- less payments dur- ing the COVID-19 pandemic SI3—Mobile wallet service providers offer more sales promotions during the COVID-19 pandemic SI4—Mobile wallet service providers partnered with online sellers and service providers to extend contactless payments to all situations SI5—Using contact- less payments was a trend during the COVID-19 pandemic SQ1—Mobile wallet provides on-time services SQ2—Mobile wallet provides prompt responses SQ3—Mobile wallet provides profes- sional services	SI1—There are significant health risks associated with using physical notes and coins during the COVID- 19 pandemicNguyen et al. (2020)19 pandemic SI2—Most busi- nesses started accepting contact- less payments dur- ing the COVID-19 pandemicNguyen et al. (2020)SI3—Most busi- nesses started accepting contact- less payments dur- ing the COVID-19 pandemicNguyen et al. (2020)SI3—Most busi- nesses started accepting contact- less payments dur- ing the COVID-19 pandemicNguyen et al. (2020)SI3—Most busi- nesses started accepting contact- less payments to all situationsNguyen et al. (2020)SI4—Mobile wallet service providers payments to all situationsSita- Sita- Using contact- less payments was a trend during the COVID-19 pandemicSQ1—Mobile wallet provides on-time servicesZhou (2013) provides prompt responsesSQ3—Mobile wallet provides profes- sional servicesSQ4- Mobile wallet	SII—There are significant health risks associated with using physical notes and coins during the COVID- 19 pandemic Perceived security SI2—Most busi- nesses started accepting contact- less payments dur- ing the COVID-19 pandemic Perceived security SI3—Mobile wallet service providers offer more sales promotions during the COVID-19 pandemic Continued usage SI4—Mobile wallet service providers to extend contactless payments to all situations Continued usage SI5—Using contact- less payments was a trend during the COVID-19 pandemic Continued usage SI5—Using contact- less payments to all situations Zhou (2013) SQ1—Mobile wallet provides on-time services Zhou (2013) provides on-time services SQ2—Mobile wallet provides proffe- sional services SQ4—Mobile wallet Supprovides wallet	SII—There are significant health risks associated with using physical notes and coins during the COVID-1 19 pandemic SI2—Mobile walletPerceived securityPSI—I feel secure putting my credit card information on my mobile walletSI2—Most busi- nesses started accepting contact- less payments dur- motione sellers and service providers pandemicPS1—I feel secure putting my credit card information on my mobile walletSI3—Mobile wallet service providers partnered with continue sellers and situationsPS3—I feel safe transacting on my mobile walletSQ1—Mobile wallet struct providers pandemicPS4—I feel my privacy is protected on my mobile walletSQ1—Mobile wallet structors providers to extend contactless pandemicContinued usageSQ1—Mobile wallet structorsCu1—I intend to continue using mobile walletSQ1—Mobile wallet structorsZhou (2013) provides on-time servicesSQ1—Mobile wallet servicesZhou (2013) provides on-time servicesSQ3—Mobile wallet SQ3—Mobile walletZhou (2013) provides on-time servicesSQ4—Mobile walletZhou (2013) explored sonal servicesSQ4—Mobile walletZhou (2013) rather than discon- tinue their use

Declarations

Conflict of interest On behalf of all authors, the corresponding author states that there is no conflict of interest.

References

- Agrebi, S., and J. Jallais. 2015. Explain the intention to use smartphones for mobile shopping. *Journal of Retailing and Consumer Services* 22 (2015): 16–23. https://doi.org/10.1016/j.jretconser. 2014.09.003.
- Al-Maroof, R.S., S.A. Salloum, A.E. Hassanien, and K. Shaalan. 2020. Fear from COVID-19 and technology adoption: The impact of Google Meet during Coronavirus pandemic. *Interactive Learning Environments*. https://doi.org/10.1080/10494820.2020.1830121.
- Alalwan, A.A., Y.K. Dwivedi, and M.D. Williams. 2015. Consumer adoption of internet banking in Jordan: Examining the role of hedonic motivation, habit, self-efficacy and trust. *Journal of Financial Services Marketing* 20 (2): 145–157.
- Alghamdi, M., and S. Basahel. 2021. COVID-19 and continuance intention to use mobile payment technology: A moderated mediation model. *International Journal of Human Potentials Management* 3 (2): 1–18.
- Alharbi, N., M. Papadaki, and P. Dowland. 2017. The impact of security and its antecedents in behaviour intention of using e-government services. *Behaviour & Information Technology* 36 (6): 620–636. https://doi.org/10.1080/0144929X.2016.1269198.
- Ali, S., N. Khalid, H.M.U. Javed, and D.M.Z. Islam. 2021. Consumer adoption of online food delivery ordering (Ofdo) services in pakistan: The impact of the covid-19 pandemic situation. *Journal of Open Innovation: Technology, Market, and Complexity* 7 (1): 1–23. https://doi.org/10.3390/joitmc7010010.
- Arpaci, I. 2016. Understanding and predicting students ' intention to use mobile cloud storage services. *Computers in Human Behavior* 58 (2016): 150–157. https://doi.org/10.1016/j.chb.2015.12.067.
- Aydin, G., and S. Burnaz. 2016. Adoption of mobile payment systems: A study on mobile wallets. *Journal of Business, Economics and Finance JBEF* 5 (1): 73–92. https://doi.org/10.17261/Pressacade mia.2016116555.
- Bagla, R.K., and V. Sancheti. 2018. Gaps in customer satisfaction with digital wallets : Challenge for sustainability. *Journal of Management Development* 37 (6): 442–451. https://doi.org/10.1108/ JMD-04-2017-0144.
- Bagozzi, R.R., and Y. Yi. 1988. On the evaluation of structural equation models. *Journal of the Academy of Marketing Science* 16: 74–94.
- Cao, X., L. Yu, Z. Liu, M. Gong, and L. Adeel. 2018. Understanding mobile payment users' continuance intention: A trust transfer perspective. *Internet Research* 28 (2): 456–476. https://doi.org/ 10.1108/IntR-11-2016-0359.
- Chadha, S. 2021. *Explained: How India is outpacing the world in digital payments*. Times of India. https://timesofindia.indiatimes. com/business/india-business/explained-how-india-is-outpacing-the-world-in-digital-payments/articleshow/88580555.cms
- Chandra, S., S.C. Srivastava, and Y.-L. Theng. 2010. Evaluating the role of trust in consumer adoption of mobile payment systems : An empirical analysis. *Communications of the Association for Information Systems* 27 (1): 561–588.
- Chaveesuk, S., B. Khalid, and W. Chaiyasoonthorn. 2022. Continuance intention to use digital payments in mitigating the spread of COVID-19 virus. *International Journal of Data and Network Science* 6 (2): 527–536. https://doi.org/10.5267/j.ijdns.2021.12.001.
- Chawla, D., and H. Joshi. 2019. Consumer attitude and intention to adopt mobile wallet in India—An empirical study. *International Journal of Bank Marketing* 37 (7): 1590–1618. https://doi.org/10. 1108/IJBM-09-2018-0256.
- Chopdar, P.K., and V.J. Sivakumar. 2019. Impulsiveness and its impact on behavioural intention and use of mobile shopping apps: A mediation model. *International Journal of Business Innovation*

and Research 19 (1): 29–56. https://doi.org/10.1504/IJBIR.2019. 099754.

- COVID-19 accelerates mobile wallet adoption across Asia-Pacific, finds GlobalData. 2021. Global Data. https://www.globaldata. com/covid-19-accelerates-mobile-wallet-adoption-across-asiapacific-finds-globaldata/.
- Daragmeh, A., J. Sági, and Z. Zéman. 2021. Continuous intention to use e-wallet in the context of the covid-19 pandemic: Integrating the health belief model (hbm) and technology continuous theory (tct). Journal of Open Innovation: Technology, Market, and Complexity 7 (2): 132. https://doi.org/10.3390/joitmc7020132.
- Davis, F.D. 1989. Perceived usefulness, perceived ease of use, and user acceptance of information technology. *MIS Quarterly* 13 (3): 319–340. https://doi.org/10.2307/249008.
- DeLone, W.H., and E.R. McLean. 2003. The DeLone and McLean model of information systems success: A ten-year update. *Journal* of Management Information Systems 19 (4): 9–30. https://doi.org/ 10.1080/07421222.2003.11045748.
- Falk, R.F., and N.B. Miller. 1992. A primer for soft modeling. Akron: University of Akron Press.
- Fan, J., M. Shao, Y. Li, and X. Huang. 2018. Understanding users ' attitude toward mobile payment use: A comparative study between China and the USA. *Industrial Management & Data Systems* 118 (3): 524–540. https://doi.org/10.1108/IMDS-06-2017-0268.
- Faridi, O. 2022. QR payments for businesses in India have become popular, expected to see greater adoption in 2022, Pine Labs reveals. Crowdfund Insider. https://www.crowdfundinsider.com/2022/01/ 185365-qr-payments-for-businesses-in-india-have-become-popul ar-expected-to-see-greater-adoption-in-2022-pine-labs-reveals/.
- Field, A. 2005. Discovering statistics using SPSS, 2nd ed. London: Sage Publications Ltd. https://doi.org/10.1348/000709906X 100611.
- Fornell, C., and D.F. Larcker. 1981. Evaluating Structural Equation Models with unobservable variables and measurement error. *Journal of Marketing Research* 18 (1): 39–50.
- Gao, L., K.A. Waechter, and X. Bai. 2015. Understanding consumers' continuance intention towards mobile purchase: A theoretical framework and empirical study—A case of China. *Computers in Human Behavior* 53 (December 15): 249–262. https://doi.org/10. 1016/j.chb.2015.07.014.
- Gefen, D. 2002. Customer loyalty in e-commerce. *Journal of the Association for Information Systems* 3: 27–51.
- Gefen, D., D. Straub, and M.-C. Boudreau. 2000. Structural equation modeling and regression: Guidelines for research practice. *Communications of the Association for Information Systems* 4: 1–79. https://doi.org/10.17705/1cais.00407.
- George, A., and G.S.G. Kumar. 2014. Impact of service quality dimensions in internet banking on customer satisfaction. *Decision* 41 (1): 73–85. https://doi.org/10.1007/s40622-014-0028-2.
- George, A., and P. Sunny. 2021. Developing a research model for mobile wallet adoption and usage. *IIM Kozhikode Society & Management Review* 10 (1): 82–98. https://doi.org/10.1177/22779 75220965354.
- Hair, J.F.J., W. C. Black, B.J. Babin, and R.E. Anderson 1998. *Multi-variate data analysis*.
- Hair, J.F.J., G.T.M. Hult, C. Ringle, and M. Sarstedt. 2014. A primer on partial least squares structural equation modeling (PLS-SEM). *International Journal of Research & Method in Education*. https:// doi.org/10.1080/1743727x.2015.1005806.
- Hanafizadeh, P., M. Behboudi, A.A. Koshksaray, and M.J.S. Tabar. 2014. Mobile-banking adoption by Iranian bank clients. *Telematics and Informatics* 31 (1): 62–78. https://doi.org/10.1016/j.tele. 2012.11.001.
- Hillmer, U. 2009. Existing theories considering technology adoption. *Technology Acceptance in Mechatronics*. https://doi.org/10.1007/ 978-3-8349-8375-6_3.

- Humbani, M., and M. Wiese. 2019. An integrated framework for the adoption and continuance intention to use mobile payment apps. *International Journal of Bank Marketing* 37 (2): 646–664. https:// doi.org/10.1108/IJBM-03-2018-0072.
- Kosinski, M., S.C. Matz, S.D. Gosling, V. Popov, and D. Stillwell. 2015. Facebook as a research tool for the social sciences: Opportunities, challenges, ethical considerations, and practical guidelines. *American Psychologist* 70 (6): 543–556. https://doi.org/10. 1037/a0039210.
- Kumar, A., A. Adlakaha, and K. Mukherjee. 2018. The effect of perceived security and grievance redressal on continuance intention to use M-wallets in a developing country. *International Journal* of Bank Marketing 36 (7): 1170–1189. https://doi.org/10.1108/ IJBM-04-2017-0077.
- Lee, Y.K., C.K. Lee, S.K. Lee, and B.J. Babin. 2008. Festivalscapes and patrons' emotions, satisfaction, and loyalty. *Journal of Business Research* 61 (1): 56–64. https://doi.org/10.1016/j.jbusres. 2006.05.009.
- Liu, C., Y.M. Guo, and C. Lee. 2011. The effects of relationship quality and switching barriers on customer loyalty. *International Jour*nal of Information Management 31 (1): 71–79. https://doi.org/10. 1016/j.ijinfomgt.2010.05.008.
- Lu, J., C. Liu, C.-S. Yu, and K. Wang. 2008. Determinants of accepting wireless mobile data services in China. *Information & Management* 45 (1): 52–64. https://doi.org/10.1016/j.im.2007.11.002.
- Madan, K., and R. Yadav. 2016. Behavioural intention to adopt mobile wallet : A developing country perspective. *Journal of Indian Business Research* 8 (3): 227–244. https://doi.org/10.1108/ JIBR-10-2015-0112.
- Madan, K., and R. Yadav. 2018. Understanding and predicting antecedents of mobile shopping adoption: A developing country perspective. Asia Pacific Journal of Marketing and Logistics 30 (1): 139–162. https://doi.org/10.1108/APJML-02-2017-0023.
- Mohammed, A.H., and T. Ward. 2006. The effect of automated service quality on Australian banks' financial performance and the mediating role of customer satisfaction. *Marketing Intelligence and Planning* 24 (2): 127–147. https://doi.org/10.1108/0263450061 0653991.
- Monteiro, L. 2021. 3 top e-wallets paving the way for a cashless India. IBS Intelligence. https://ibsintelligence.com/ibsi-news/3-top-ewallets-paving-the-way-for-a-cashless-india/.
- Most preferred payment methods in India. 2022. Analytics Insight. https://www.analyticsinsight.net/most-preferred-payment-metho ds-in-india/.
- Mundhra, L. 2022. UPI in 2021: PhonePe, Google Pay lead market share. Inc42. https://inc42.com/buzz/phone pe-google-pay-led-upi-txn-with-total-83-market-share-in-2021/.
- Natarajan, T., S.A. Balasubramanian, and D.L. Kasilingam. 2017. Understanding the intention to use mobile shopping applications and its influence on price sensitivity. *Journal of Retailing and Consumer Services* 37: 8–22. https://doi.org/10.1016/j.jretconser. 2017.02.010.
- Nguyen, H.V., H.X. Tran, L. Van Huy, X.N. Nguyen, M.T. Do, and N. Nguyen. 2020. Online book shopping in Vietnam: The impact of the COVID-19 pandemic situation. *Publishing Research Quarterly* 36 (3): 437–445. https://doi.org/10.1007/s12109-020-09732-2.
- Ondrus, J., and Y. Pigneur. 2006. Towards a holistic analysis of mobile payments: A multiple perspectives approach. *Electronic Commerce Research and Applications* 5 (3): 246–257. https://doi.org/ 10.1016/j.elerap.2005.09.003.
- Panda, S. 2022. UPI signs off 2021 on a high: Dec transaction value crosses Rs 8 trillion. Business Standard. https://www.businessstandard.com/article/finance/upi-ends-calendar-year-2021-withrecord-high-transactions-in-dec-122010100411_1.html.

- Parasuraman, A., V.A. Zeithaml, and L.L. Berry. 1985. A conceptual model of service quality and its implications for future research. *Journal of Marketing* 49 (4): 41–50.
- Payment Security Market. 2021. Meticulous Market Research Pvt. Ltd. https://www.meticulousresearch.com/product/payment-secur ity-market-5237
- Pomford, P. 2022. What's behind the large-scale adoption of digital wallets among consumers? The Times of India. https://timesofind ia.indiatimes.com/blogs/voices/whats-behind-the-large-scaleadoption-of-digital-wallets-among-consumers/.
- Rafdinal, W., and W. Senalasari. 2021. Predicting the adoption of mobile payment applications during the COVID-19 pandemic. *International Journal of Bank Marketing* 39 (6): 984–1002. https://doi.org/10.1108/IJBM-10-2020-0532.
- Ross, W.T., and D.C. Robertson. 2003. A typology of situational factors: Impact on salesperson decision-making about ethical issues. *Journal of Business Ethics* 46 (3): 213–234. https://doi.org/10.1023/A:1025563624696.
- Sahibzada, U.F., C. Jianfeng, K.F. Latif, Z. Shafait, and H.F. Sahibzada. 2020a. Interpreting the impact of knowledge management processes on organizational performance in Chinese higher education: Mediating role of knowledge worker productivity. *Studies in Higher Education*. https://doi.org/10.1080/ 03075079.2020.1793930.
- Sahibzada, U.F., C. Jianfeng, K.F. Latif, S.A. Shah, and H.F. Sahibzada. 2020b. Refuelling knowledge management processes towards organisational performance: Mediating role of creative organisational learning. *Knowledge Management Research and Practice*. https://doi.org/10.1080/14778238.2020.1787802.
- Saraswati, D.A., P.S. Desvi, N.S. Putra, and E. Hendriana. 2021. Examination of the extended UTAUT model in mobile wallet continuous usage intention during the COVID-19 outbreak. *Turkish Online Journal of Qualitative Inquiry (TOJQI)* 12 (6): 1320–1335. https://doi.org/10.13140/RG.2.2.14102.06723.
- Sarstedt, M., C.M. Ringle, J. Henseler, and J.F. Hair. 2014. On the emancipation of PLS-SEM. A commentary on Rigdon (2012). *Long Range Planning* 47 (3): 154–160.
- Schierz, P.G., O. Schilke, and B.W. Wirtz. 2010. Understanding consumer acceptance of mobile payment services: An empirical analysis. *Electronic Commerce Research and Applications* 9 (3): 209–216. https://doi.org/10.1016/j.elerap.2009.07.005.
- Shaw, N. 2014. The mediating influence of trust in the adoption of the mobile wallet. *Journal of Retailing and Consumer Services* 21 (4): 449–459. https://doi.org/10.1016/j.jretconser.2014.03. 008.
- Shin, D.-H. 2009. Towards an understanding of the consumer acceptance of mobile wallet. *Computers in Human Behavior* 25 (6): 1343–1354. https://doi.org/10.1016/j.chb.2009.06.001.
- Singh, N., and N. Sinha. 2020. How perceived trust mediates merchant's intention to use a mobile wallet technology. *Journal of Retailing and Consumer Services* 52: 101894. https://doi.org/10. 1016/j.jretconser.2019.101894.
- Singh, N., S. Srivastava, and N. Sinha. 2017. Consumer preference and satisfaction of M-wallets : A study on North Indian consumers. *International Journal of Bank Marketing* 35 (6): 944–965. https:// doi.org/10.1108/IJBM-06-2016-0086.
- Singh, S., and R.K. Srivastava. 2018. Predicting the intention to use mobile banking in India. *International Journal of Bank Market*ing 36 (2): 357–378. https://doi.org/10.1108/IJBM-12-2016-0186.
- Slade, E., M. Williams, Y. Dwivedi, and N. Piercy. 2015. Exploring consumer adoption of proximity mobile payments. *Journal of Strategic Marketing* 23 (3): 209–223. https://doi.org/10.1080/ 0965254X.2014.914075.
- Srivastava, S., and S. Vishnani. 2021. Determinants of mobile bank usage among the bank users in North India. *Journal of Financial*

Services Marketing 26 (1): 34–51. https://doi.org/10.1057/ s41264-020-00083-9.

- Sunny, P., and A. George. 2018. Determinants of behavioral intention to use mobile wallets—A conceptual model. *Journal of Management (JOM)* 5 (5): 52–62.
- Swilley, E. 2010. Technology rejection : The case of the wallet phone. Journal of Consumer Marketing 27 (4): 304–312. https://doi.org/ 10.1108/07363761011052341.
- Thong, J.Y.L., S.J. Hong, and K.Y. Tam. 2006. The effects of postadoption beliefs on the expectation-confirmation model for information technology continuance. *International Journal of Human Computer Studies* 64 (9): 799–810. https://doi.org/10.1016/j.ijhcs. 2006.05.001.
- Venkatesh, V., J.Y.L. Thong, and X. Xu. 2012. Consumer acceptance and use of information technology: Extending the unified theory of acceptance and use of technology. *MIS Quarterly* 36 (1): 157–178.
- Wei, T.T., G. Marthandan, A.Y.-L. Chong, K.-B. Ooi, and S. Arumugam. 2009. What drives Malaysian m-commerce adoption? An empirical analysis. *Industrial Management and Data Systems* 109 (3): 370–388. https://doi.org/10.1108/02635570910939399.
- Wen, C., V.R. Prybutok, and C. Xu. 2011. An integrated model for customer online repurchase intention. *Journal of Computer Information Systems* 52 (1): 14–23.
- Wong, K.K.K.-K. 2013. Partial least squares structural equation modeling (PLS-SEM) techniques using SmartPLS. *Marketing Bulletin* 24 (1): 1–32.
- Wu, J., L. Liu, and L. Huang. 2017. Consumer acceptance of mobile payment across time: Antecedents and moderating role of diffusion stages. *Industrial Management & Data Systems* 117 (8): 1761–1776. https://doi.org/10.1108/IMDS-08-2016-0312.
- Zhou, T. 2013. An empirical examination of continuance intention of mobile payment services. *Decision Support Systems* 54 (2): 1085–1091. https://doi.org/10.1016/j.dss.2012.10.034.

Publisher's Note Springer Nature remains neutral with regard to jurisdictional claims in published maps and institutional affiliations.

Springer Nature or its licensor holds exclusive rights to this article under a publishing agreement with the author(s) or other rightsholder(s); author self-archiving of the accepted manuscript version of this article is solely governed by the terms of such publishing agreement and applicable law.

Ajimon George is a Professor, Principal, and Research Guide at Marian College Kuttikkanam (Autonomous). The Department of Economic Affairs, Ministry of Finance, Government of India, has selected him to serve as a lecturer in commerce on deputation to Sherubtse College, Bhutan, under the Technical Co-operation Scheme (TCS) of Colombo Plan from 2005 to 2008. He has published 35 research papers in various journals. He has presented a research paper on Internet banking at the 2013 World Finance and Banking Symposium meetings held at the Central University of Finance and Economics, Beijing (China). He was on the conference committee as a reviewer of research papers at the World Conference on Banking and Finance held in July 2014 in Venice, Italy.

Prajod Sunny is an Assistant Professor at K E College, Mannanam and a PhD candidate at Marian College Kuttikkanam (Autonomous). He has published a research paper in IIM Kozhikode Society and Management Review. His primary research interest is in mobile wallets, and his current focus is on the impact of COVID-19 on the payments industry.