**Review Paper** 

# A concise review on performance improvement of solar stills

S. Shankara Narayanan<sup>1</sup> · Apurv Yadav<sup>2</sup> · Mohammad Nadeem Khaled<sup>2</sup>

Received: 31 October 2019 / Accepted: 18 February 2020 / Published online: 28 February 2020 @ Springer Nature Switzerland AG 2020

#### Abstract

Conversion of saline water into freshwater by the use of solar thermal energy is known as solar desalination and the devices used for carrying out solar desalination are known as solar stills. The major problem faced by the solar stills is that they have low productivity and therefore unable to meet the high demand for freshwater. Over the years, several researchers have worked on improving the productivity of solar stills. Preheating of feed water, forced convection and energy storage are some of the methods used to increase their efficiencies. Some of these methods are discussed in the present review. The main aim of the current review is to provide the researchers with an idea to select the appropriate method for the improvement in the performance of currently available solar stills.

Keywords Solar stills · Design modifications in solar stills · Performance of solar stills

# 1 Introduction

Almost 75% of the earth's surface is covered by water. Only 0.014% of this water is fit for human consumption. Most of the water present is in the form of brackish sea water which cannot be used directly [1]. The scarcity of clean freshwater is at a critical stage today in several countries. This type of crisis adversely affects agricultural and industrial sectors which are essential for human survival and development. Therefore, there is an extensive need for utilization and development of water distillation systems. Electrodialysis and reverse osmosis are two common techniques used for water distillation. In electrodialysis, a number of cells are connected in parallel between two electrodes. These cells have various cation and anion exchange membranes that form dilute solution and concentrated solution compartments. When an electric field is applied, the salt ions are transported from one solution to another through these membranes [2]. The schematic of one cell pair electrodialysis is shown in Fig. 1.

Reverse osmosis process has a semi-permeable membrane that provides a tortuous pathway to the water flow onto the permeate side. To overcome the osmotic pressure, another pressure has to be applied. These membranes can reject monovalent ions, molecules and other contaminants [3]. The schematic of reverse osmosis is shown in Fig. 2. However, these methods are expensive, complex and require skilled manpower for their operation and maintenance. Also, they are not portable which restricts their usage in remote areas. Solar distillation is a cheap and promising methodology for desalination applications. Solar radiation transmits through the glass cover of the still and is absorbed by the dark-colored insulator basin. This heat energy is then transferred to the water. Water also receives thermal energy through convection and radiation and evaporates. The water vapors condense on the inner surface of the sloped glass cover and trickle down towards the distillate container, while the impurities remain at the bottom of the basin [4]. The schematic of a conventional solar distillation unit is shown in Fig. 3.

S. Shankara Narayanan, shankar334@gmail.com | <sup>1</sup>Material Research Laboratory, Department of Physics, School of Basic Sciences and Research, Sharda University, Greater Noida, Uttar Pradesh 201310, India. <sup>2</sup>Department of Engineering, Amity University, Dubai 345019, United Arab Emirates.



SN Applied Sciences (2020) 2:511 | https://doi.org/10.1007/s42452-020-2291-5

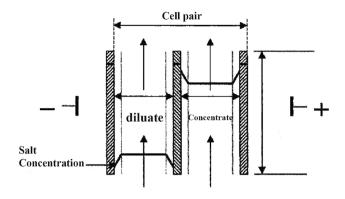


Fig. 1 Schematic diagram of one cell pair electrodialysis [2]

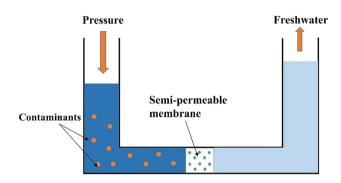


Fig. 2 Schematic diagram of reverse osmosis process

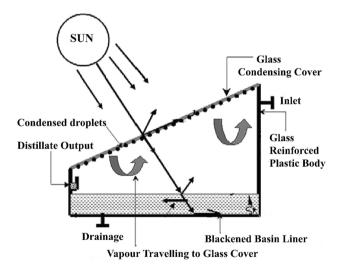


Fig. 3 Conventional solar distillation unit [4]

There are several extensive studies on the testing of solar still for water desalination. These studies took into consideration the effect of factors such as ambient temperature, solar radiation intensity, wind velocity, water depth, glass cover temperature and other parameters.

SN Applied Sciences A Springer Nature journal The reported efficiency of single slope solar water distillation was in the range of 35-45% and productivity was less than  $5L/m^2$  per day. Many types of design modifications have been applied by the researchers to overcome the low efficiency [5].

Modification of solar stills to make it compatible with small scale applications makes it imperative to have a clear understanding of the factors which affect the performance and productivity of a solar still. Intensity of sunlight [6], depth of basin water [7], thickness of glass cover [8], slope of glass cover [9], wind velocity [10], temperature difference between water and glass plate [11], free surface area of water [12] selective surface coatings [13] and insulation [14] are some of the factors which influence the working of a solar still. Meteorological parameters such as sunlight intensity and wind velocity cannot be controlled, but regulation of other controllable parameters has been used to study the effect on the productivity of solar stills. The present review aims to provide concise data for the researchers, involved in the design of a solar still, to gain quick insight into how different parameters affect the performance of solar stills.

# 2 Classification of solar stills

Active and passive solar stills are two major classification of solar stills. The stills in which sunlight is used directly to evaporate the water comes under the category of passive solar stills. They do not rely on any external devices and operate on the Zeroth law of thermodynamics. In the active solar stills, some additional setup is used to enhance the heat transfer to accelerate evaporation. It can be done through some design modification, integration of an additional device or the combination of both. The solar stills can be further sub-classified into the following three categories.

# 2.1 Basin still

It is the most simple or conventional type of solar still. It is depicted in Fig. 3 and its mechanism has already been discussed above.

# 2.2 Wick still

The design of a wick type solar still is presented in Fig. 4. The wick is a porous material or cloth which is kept at the bottom of the container. The sunlight falling on it transmits through the glass and absorbed by the wick's surface. Due to capillary action, the water flowing through the wick rises to its surface and gets heated by the absorbed thermal energy. The heated water evaporates and gets

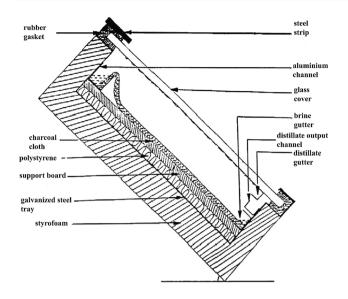


Fig. 4 Wick-type solar still [15]

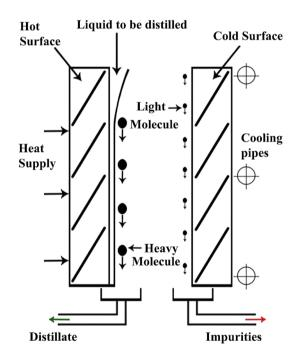


Fig. 5 Schematic diagram of diffusion still

condensed on the inner side of the glass plate by losing its latent heat of evaporation. These condensed droplets trickle down on the sloped glass surface and get collected in a container through the drainage provided for it.

### 2.3 Diffusion still

In this type of still, two surfaces which are maintained at hot and cold temperatures are held parallel to each other. The schematic of diffusion still is presented in Fig. 5. The gap thickness between these surfaces is kept very small to suppress convective heat transfer. The hot surface acts as a membrane between the cold side and the glass cover. Thermal energy from the sun is absorbed by the front side of this membrane. As water flows through the membrane, it evaporates and diffuses through the gap and gets condensed on the cold side. This water then gets collected into a container due to gravity. There have been many design modifications in the solar still since its conception. These modifications incorporated regulation of parameters affecting the solar still performance, the coupling of two or more distillation processes or the addition of a separate mechanism to enhance the productivity of the stills.

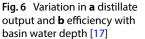
# 3 Parameters affecting the productivity of solar stills

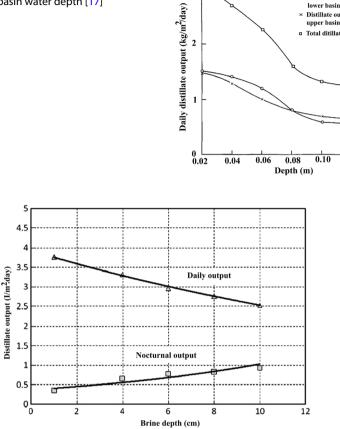
#### 3.1 Climatic conditions

The increase in the intensity of solar radiation improves the efficiency and productivity of the solar still. Particularly, solar stills achieve their highest efficiency during the afternoon as during that time maximum solar radiation intensity reaches the earth which increases the temperature of the water and facilitates a faster evaporation rate. The speed of wind flowing over the glass plate also has a significant effect on the performance of solar still. As the wind speed increases, convective heat transfer from the top of the glass surface reduces its temperature. Due to this, more distillate condenses on the inner surface of the glass plate, increasing the productivity of the still.

#### 3.2 Basin water depth

Several researchers have focused on the effect of water depth in increasing the productivity of a solar still. It is found to be an important factor and the rate of evaporation in a still is found to be inversely proportional to basin water depth [16]. Tiwari, Sumegha and Yadav [17] investigated the effect of seven different depths of basin water (0.02 m, 0.04 m, 0.06 m, 0.08 m, 0.10 m, 0.12 m and 0.14 m) as shown in Fig. 6. The daily distillate output was found to be above 3 kg/m<sup>2</sup> at 0.02 m of water depth while it reduced continuously on increasing the depth and at a depth of 0.14 m, output decreased to only around 1.2 kg/m<sup>2</sup>. Elango and Murugavel [18] conducted experiments on the single and double basin, double slope solar stills with varying basin depth. In both cases, the productivity of the units was found to decrease with increasing water depth. Rajamanickam and Ragupathy [19] investigated the influence of water depth on solar stills and obtained similar results. Khalifa





(a)

Fig. 7 Daily and nocturnal productivity with basin water depth [20]

and Mahmood [20] tested the productivity of a solar still by varying the basin water depth by 1, 4, 6, 8 and 10 cm. The productivity was found to decrease by increasing the water depth as shown in Fig. 7. However, nocturnal productivity was found to increase with the increase in water depth. Experiments were also conducted by researchers on solar stills with deep basins [21]. As the depth of basin water is increased, there was a continuous decrease in the daily productivity of the still, while the overnight productivity followed a reverse trend. The results of the experiment are depicted in Fig. 8. In a solar still, as the depth of the basin water increases the volume and volumetric heat capacity of water increases. Due to the increase in volumetric heat capacity, the temperature of water reduces for the same solar intensity. This consequently leads to a low evaporation rate. During the night, the heat energy absorbed by the water is released and desalination continues to take place. As more volume of water absorbs more energy, the evaporation for the shallow basin is less compared to a deep basin at night [22]. The basin water depth in the range of 2-6 cm has been recommended in most of the studies

SN Applied Sciences A SPRINGER NATURE journal

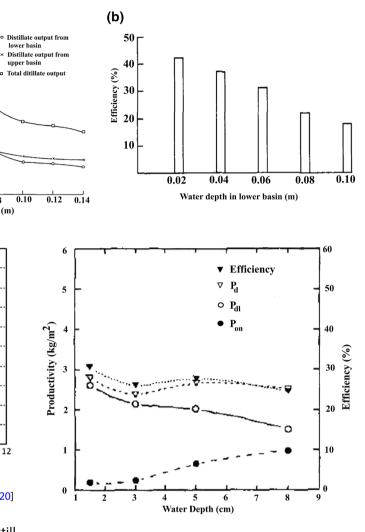


Fig. 8 Effect of change in basin water depth on efficiency and daily, daylight and overnight productivity [21]

[23]. The effect of basin water depth on the productivity of solar stills in some of the studies has been presented in Table 1.

### 3.3 Slope of the cover

It is observed that the slope of the cover of solar still directly affects its productivity [24]. A suitable inclination maximizes the absorption of sunlight and increases the flow of condensed droplets into the condensate container. The angle of slope should be such that it minimizes the reflection of sunlight from the cover and also that a sufficient amount of condensed droplets trickles down to the collector instead of falling in the basin water [25]. As the change in slope brings about a number of changes in the still, its effect on the productivity of the still is the resultant of, but not limited to, following parameters:

S. no.	Type of still	Location latitude	Tilt angle	Season/month	Brine depth range (cm)	Productivity enhancement (%)	References
1	Double slope	11′39° N	11°	Winter	1, 2.5, 5 and 7.5	11	[19]
2	Single slope	28′37° N	10°	November	2,4,6 and 8	34	[ <mark>92</mark> ]
3	Single slope	28′37° N	28′37°	Winter	5,10 and 15	8	[93]
4	Double slope	30′58° N	5°	-	0.5, 2, 3 and 4	23	[94]
5	Plastic	18′15° N	20°	Winter	2, 4, 6, 8, 10 and 12	34	[95]

Table 1 Summary of works on solar still related to brine depth

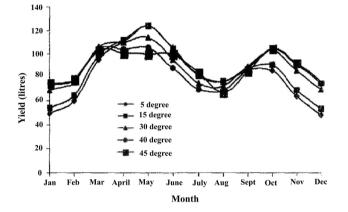


Fig. 9 Performance of solar still at different cover angles [26]

- 1. The volume of air between the water surface and condensing cover. The increasing slope will increase the volume of air to be saturated. This will reduce the productivity of the still.
- 2. An increase in the slope increases the amount of reflected radiations by the cover which reduces the yield of the still.
- 3. If the slope is too low, the speed of the droplets flowing on the inner surface of the cover will reduce. This will increase the chances of droplets falling in the basin instead of the condensate collector.
- 4. An increase in the slope will increase the surface area of the cover which means an increase in thermal losses.

Singh and Tiwari [26] investigated the annual yield of active and passive solar stills with varying climatic conditions at different locations and found that maximum yield is achieved when the slope of the cover is same as the latitude of the place. The results for these locations are shown in Fig. 9. Khalifa and Mahmood [20] discovered that by varying the slope of glass cover alone could alter the productivity of a still by approximately 63%. Bilal et al. [27] investigated five different tilt angles of condensing cover of a solar still (15°, 25°, 35°, 45° and 55°) at Jordan (latitude 30'58°) and found out that highest yield occurred at 35°.

Velmurugan et al. [28] conducted experiments by inclining the cover plate at 10° at Madurai (latitude 9'92) and found promising results. Some of the researchers kept a different slope than the latitude. Al-hassan and Algarni [29] carried out experiments on a single basin solar still with an inclination of 45° at Syria (latitude 34'80). Ehssan et al. [30] kept the inclination at 30° in Egypt (latitude 26'82). Thus, the slope of the glass cover in the range of latitude angle  $\pm$  10° was deemed permissible by many researchers. For places with higher latitude than 20°, only single slope stills are preferable since in double slope still, one side will remain shaded for most of the time [31, 32]. Based on the review, the glass cover inclination close to the latitude of the location would be optimum to absorb maximum radiation.

#### 3.4 Thickness of the cover

The selective transmissivity of glass to transmit high frequency (high energy) radiation while blocking low frequency radiations makes it an excellent cover material for a solar still [33]. Ghoneyem and lleri [6] experimented on a solar still by varying the glass cover thickness by 3, 5 and 6 mm and found that using a 3 mm thick glass cover, the highest yield is obtained. As glass is a heat insulator, more thickness of glass will reduce the heat transfer from the top surface of the glass to the inside of the still; hence there will be a limit to the temperature achieved by the water present inside. However, a very thin layer will reduce the condensation rate at the glass cover. The glass cover thickness in the range of 3–5 mm has been found as optimal by many researchers [34–36].

#### 3.5 Material of the cover

The transmissivity of the cover material is an important parameter as discussed in the previous section. Other than that, the thermal conductivity of the cover also influences the yield of the solar still. Dimri et al. [37] investigated the yield of a solar still with three different condensing covers, namely copper, glass and plastic. The maximum yield was observed in the case of copper and minimum yield in the case of plastic as shown in Fig. 10. But, due to the

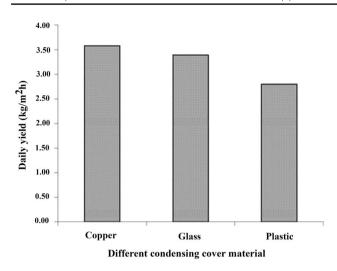


Fig. 10 Effect of various cover material on the yield of solar still [37]

vast cost difference between glass and copper, for a more cost-effective solar still, glass condensing cover is justified. However, there is very limited literature available on the effect of material cover and this area could be further explored.

#### 3.6 Water-glass cover temperature difference

As the heat transfer between two surfaces is directly proportional to the temperature difference between them, the water-glass cover temperature difference is a major driving force for the mechanism of a solar still. Abu-Hijleh [38] cooled the top of the glass cover with water and observed a 6% increase in the efficiency of the still. Mousa [39] also observed a 20% increase in the efficiency of solar still by the use of water cooling film on the glass cover. Al-Garni [40] increased the temperature of the water by using a heater and observed a 370% enhancement in the productivity of the still due to the increased temperature difference between water and glass cover. Murugavel et al. [41] also used an electric resistance heater to heat the water and found an increase in productivity as the temperature difference is increased. Increased temperature of the water will increase the evaporation rate and the reduced temperature of glass cover will increase the condensation rate on its inner surface. Therefore, higher the water-glass cover temperature difference, more will be the productivity of the still.

## 3.7 Insulation material and thickness

During sunlight absorption, excess heat energy is absorbed by the basin water of a solar still. Unless there is proper insulation, this excess energy will be lost from the sides of the basin as waste heat. Hashim et al. [42]

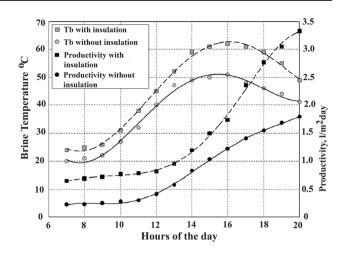


Fig. 11 Effect of insulation on productivity and brine temperature [45]

fabricated five different types of solar stills, one without insulation and other four with plywood, glasswool-plywood, hay-plywood and 5 mm thick air gap as insulation. The productivities of solar stills were found to increase by 82%, 130%, 126% and 74%, respectively for stills with insulation compared to uninsulated solar still. Karaghouli and Alnaser [43] reported an increase of 15% in the monthly average daily output of a solar still by the use of insulation. Sahoo et al. [14] observed that thermocol as an insulation material increases the efficiency by 11%. Styrofoam, Polyurethane, wooden box with saw dust [21, 27, 44] have also been used as insulation materials by many researchers. Khalifa and Hamood [45] reported that proper insulation thickness can increase the efficiency of a still by 80%. The effect of insulation on productivity and brine temperature is depicted in Fig. 11. Abdallah and Badran [46] investigated different insulation thickness in a solar still and found that the productivity of still with 6 cm thick insulation increased by 80% in comparison to 3 cm thick insulation. This is because the increased thickness of the insulation reduces the heat loss to the surroundings and the heat is supplied back to the water. In view of these findings, proper insulating materials should be used for the reduction of thermal losses from the sides and the base of the solar still.

#### 3.8 Surface area of evaporation

Alaudeen et al. [12] reported that the productivity of solar still is directly proportional to the free surface area of the water as it increases the evaporation rate. More surface area means more absorber area that is exposed to direct sunlight, hence more increase in temperature of the water. Velumurugan et al. [47] integrated fins with solar stills to enlarge the surface area and reported an improvement of 30% in the average daily production. Other studies have also confirmed this conclusion [48]. Kwatra [49] introduced multiple basins in a greenhouse type solar still to increase the area of evaporation and observed an increase of 19.6% in the productivity of solar cells. Different methods to increase the evaporation area have been discussed further in the review.

# 4 Design modifications in solar stills to enhance the effect of design parameters

The performance of the solar stills can be enhanced by varying some operational parameters like increasing the inlet water temperature or by modification in the design of the still, the use of external and internal reflectors, stepped basin, use of wicks or coupling of external heating source.

#### 4.1 Use of energy storage materials

The intermittent nature of solar energy makes it imperative that energy storage methods should be employed to increase the productivity of the still when there is no sunlight, especially at nights. Nocturnal productivity in a solar still can be enhanced by the usage of energy storage materials at the base like sand, gravel, rock pebbles. Ward [50] used black polycarbonate as an energy absorbing material at the bottom of the still and observed high productivity. Naim and El Kawi [51] found that charcoal bed at the basin enhanced the productivity by 15%. Naim and El Kawi [52] also performed experiments using phase change materials as energy absorbing material and found a significant increase in productivity. Tabrizi et al. [53] investigated the use of paraffin wax as an energy storage material in a weirtype cascade solar still. While the daily productivity of the still with paraffin was lesser than that without paraffin, the nocturnal productivity of the former still was found to be higher. Shalaby et al. [54] also reported that the use of paraffin in a still with v-corrugated absorber increases the nocturnal productivity by 72.7%. The modified still is presented in Fig. 12. Velmurugan et al. [55] found that the pebbles are suitable energy storage materials in a solar still as they are a good absorber of energy during sunlight and release it at night. Hitesh [56] reported a 65% increase in the distillate output by the use of black granite gravel. The use of black gravel and rubber as energy storage materials have been reported by Nafey [57] to increase the productivity by 19% and 20% respectively. Omara and Kabeel [58] investigated different types of sands as energy storage materials and found 42% enhancement by the use of black sand beds.

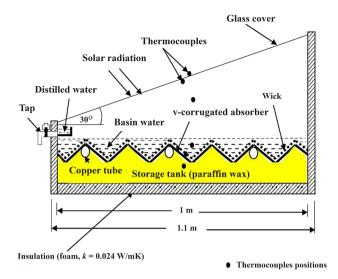


Fig. 12 Corrugated absorber single-basin solar still using PCM [54]

### 4.2 Use of porous materials

Usage of porous materials as absorber surfaces in solar still makes its top surface wet due to capillary effect due to which a thin layer of water is formed on the top. A thin layer of water means higher surface to volume ratio which helps in raising the water temperature quickly, consequently resulting in more productivity. Most of the solar still employing porous materials are known as wick-type still. Arunkumar et al. [59] introduced carbon impregnated foam in a still and found a 35% increase in the productivity. Nafey et al. [60] reported a productivity increase of 15% and 40% at a brine depth of 3 cm and 6 cm, respectively by the use of a floating black perforated plate of aluminum. Rashidi et al. [61] observed the use of a reticular porous layer in the still which increases hourly productivity and efficiency. Abdallah et al. [62] investigated three different porous materials, namely coated metallic, uncoated metallic wiry sponge and black rocks and found nocturnal yield enhancement by 28%, 43% and 60% respectively. Minasian and Al-Karaghouli [63] found that use of a blackened jute cloth increases the productivity by 85%. Sengar et al. [64] also obtained a higher yield by using jute cloth. Some studies have also reported black light cotton cloth as an effective productivity enhancer for solar stills [65-67]. Omara et al. [68] reported about a 90% increase in productivity by the use of a corrugated wick.

### 4.3 Use of reflectors

Reflectors are inexpensive and beneficial in increasing the distillate yield of a solar still. They are used to concentrate the solar radiation on the desired area which increases the heat flux received by that area. Waste heat energy from

the still is also reduced by the use of reflectors [69]. Many types of external and internal reflectors have been used by the researchers for increasing the efficiency of the stills [36]. Tamini [70] reported that the efficiency of a still can be increased by installing mirrors on its side walls. The efficiency curve of a solar still with reflectors is presented in Fig. 13. Abdallah et al. [71] found that by using mirrors on the internal walls, the thermal performance of the still was

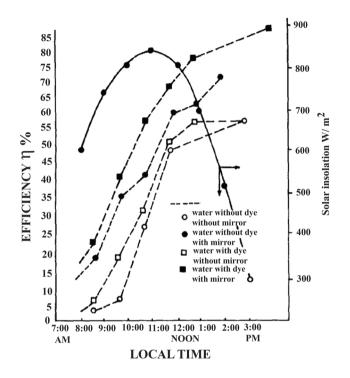


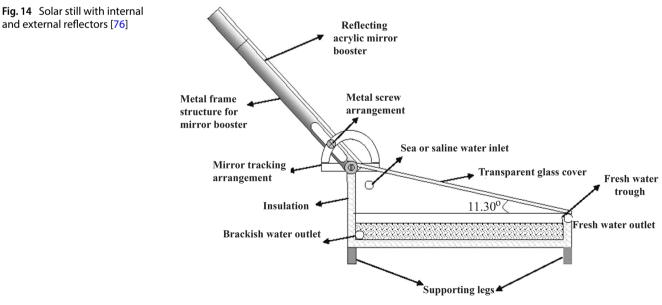
Fig. 13 Effect of reflectors on the efficiency of solar still [70]

Fig. 14 Solar still with internal

improved by 30%. Karimi et al. [72] performed numerical modelling of a still with internal reflectors on front and side walls and observed an 18% increase in the efficiency. The efficiency of a stepped solar still of 53% was increased to 56% by the use of internal reflectors [73]. Tanaka and Nakatake [74] investigated the effect of a vertical flat plate external reflector on a tilted wick solar still and found a 9% enhancement in the productivity. In another analysis by Tanaka and Nakatake [75], it is reported that a simple modification of adding a reflector with one-step azimuth tracking could increase the productivity of tilted wick solar still by 41%. Shanmugan et al. [76] used an external acrylic mirror to boost the performance of a solar still. The setup is depicted in Fig. 14. The mirror can be adjusted to the sun angle and it reflects the excess radiation to the water. The still efficiency was found to increase by 45%. El-Samodany [77] conducted an experimental study on a stepped solar still with internal and external reflectors and found a 165% increase in distillate production in comparison to conventional still. Khalifa and Ibrahim [78] reported that the use of an internal reflector and a combination of the internal and external reflectors can boost the productivity of a solar still by 19.9% and 35.5%, respectively.

### 4.4 Use of fins

The utilization of fins in the solar stills has been found to cause a significant improvement in their performance. Preheating time for the brine reduces due to the extended evaporation surface area and an increase in the absorber area. Velmurugan et al. [28] observed a 45% increase in the productivity of the stills by the use of fins. Alaian et al. [79] investigated the use of pin fins in a solar still and reported



**SN Applied Sciences** A SPRINGER NATURE journal

a productivity rise of 23%. Ayuthaya et al. found use of fins increases the productivity of the still by 15.5% compared to the conventional still [80]. Srivastava and Agrawal [81] reported that winter and summer yield of solar stills with the fin is 15% and 48% higher respectively than the conventional solar stills. The effect of fins on the component temperature during winter and summer is shown in Fig. 15.

### 4.5 Use of integrated structures

Researchers have coupled a number of external devices and processes with the solar still to increase their thermal performance which leads to an increase in productivity. The integration of various improvement technologies has been done to increase the yield of a solar still. Tiris et al. [82] conducted an experimental analysis on a solar still by using a flat plate collector and found that the yield was increased by about 100%. Rai and Tiwari [83] combined a flat plate collector with a solar still and observed a 24% enhancement in the daily productivity. The schematic of a solar distillation unit with a flat plate collector is shown in Fig. 16. Another design of a parabolic shaped concentrator integrated with solar stills has also been found to increase its performance [84]. The schematic of this design is presented in Fig. 17. Abdel-Rehim et al. [85] modified

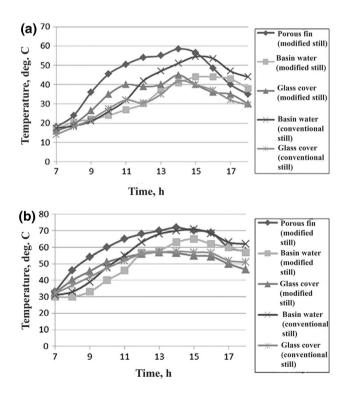


Fig. 15 Effect of fin on the yield of solar stills in **a** winter and **b** summer [81]

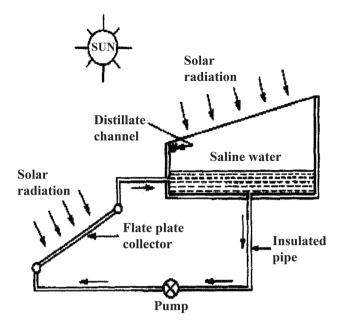


Fig. 16 Schematic of a solar still with flat plate collector [26]

the design of a solar still by integrating a parabolic trough collector, a simple heat exchanger and a focal pipe. A productivity enhancement of 18% is observed over the conventional still. Shafii et al. [86] coupled a conventional solar still with evacuated tube collectors (ETC) and thermoelectric modules. The use of ETC increased the yield of the system by 5%. Kumar et al. [87] developed a thermal model of a solar still integrated with ETC and predicted an improved performance. Figure 18 shows the schematic of this model. The integration of heat pipes to the solar still is used to transfer the heat to it, which increases evaporation and hence productivity [88]. Abad et al. [89] integrated pulsating heat pipes as a high performing thermal device to a solar still and observed remarkable production rate. Figure 19 shows the setup with pulsating heat pipes. El-Sebaii et al. [90] coupled a conventional solar still to a shallow solar pond in Tanta (latitude 30'47). Numerical and experimental analysis was carried out with

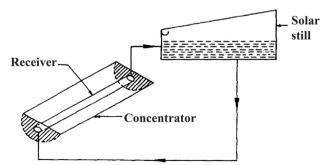
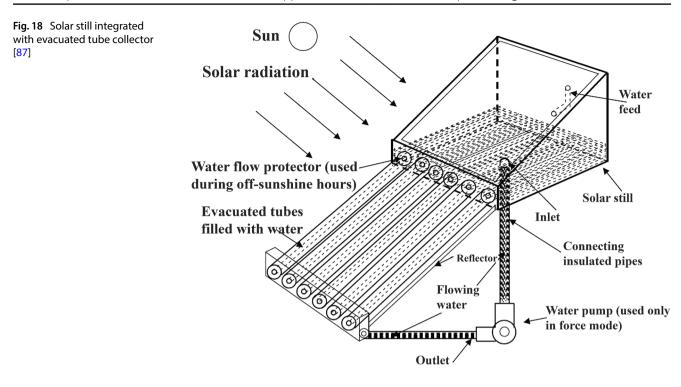


Fig. 17 Solar stills integrated with parabolic concentrator [84]

SN Applied Sciences A Springer Nature journal



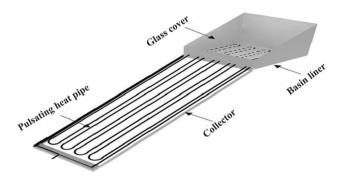
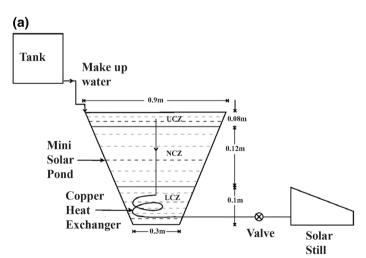


Fig. 19 Pulsating heat pipe coupled with solar still [89]

a good agreement. The daily productivity was found to be enhanced by 52.36%. Velmurugan and Srithar [91] also integrated a solar pond to the conventional still and the productivity increased by 27.6%. The schematic of the setup and the results obtained are shown in Fig. 20. Integration with solar pond increases the temperature difference between the glass cover and basin water which results in a higher rate of heat transfer.



(b) 0.7 • Without Pond Date: 3.4.06 ▲ With Pond Date: 10.4.06 0.6 Productivity, l/m<sup>2</sup> 0.5 Experimental ····· Theoretical 0.4 0.3 0.2 01 0.0in. 12 14 16 Time, hrs

Fig. 20 a Solar pond integrated solar still and b Effect on productivity [91]

SN Applied Sciences A Springer Nature journal

#### Table 2 Literature on the modifications in solar stills and their effects on the productivity/efficiency of solar stills

S. no.	Type of solar still	Location/latitude	Tilt angle	Temperature (°C)	Integration/modified parameter	Effect
1	Single slope single basin [37]	New Delhi (28°35′ N)	28.35°	19	Flat plate collector, condensing cover	Daily yield increases by 6%
2	Single slope single basin [38]	Irbid (32°55' N)	-	30	Cooling of glass cover	6% increase in efficiency
3	Single slope single basin [39]	Irbid (32°55′ N)	_	30	Cooling of glass cover	20% increase in efficiency
4	Double slope single basin [40]	Dhahran (26° N)	35°	25	Heater in the basin	370% increase in produc- tivity
5	Single slope single basin/double basin [43]	Isa Town (26°16′ N)	36°	26	Styrobore Insulation	15% increase in monthly daily output
6	Single slope single basin [46]	Amman (31°95' N)	32°	30	Sun tracking system	22% productivity enhancement
7	Greenhouse multi basin [49]	Chennai (13°08′ N)	-	38	Evaporation area	19.6% gain in yield
8	Single slope single basin [59]	Chennai (13°08′ N)	13°	38	carbon impregnated foam	35% productivity enhancement
9	Single slope single basin [70]	Irbid (32°55' N)	45°	30	Mirrors on side walls and black dye	Increase in hourly pro- ductivity
10	single slope stepped basin [77]	Kafr El-Sheikh (31°11′ N)	30°	18	Reflectors and con- denser	165% higher productivity
11	Single slope single basin [79]	Mansoura (31°04' N)	17°	-	Pin-finned wick	23% increase in produc- tivity
12	single slope single basin [91]	Madurai (9°92′ N)	10°	30	Solar pond integration	7.8% productivity enhancement
13	Single Slope Single Basin [92]	Jordan (30°58′ N)	35°	20	Flat plate collector	Productivity increases by 36%
14	Single SLOPE SINGLE BASIN [93]	Baghdad (33°31′ N)	30°	28	Double pass internal condenser	Productivity increases by 7%
15	Passive double slope single basin [94]	New Delhi (28°35′ N)	30°	25	Addition of nanopar- ticles	Daily yield increases by 12.2%
16	Hemishpherical single basin [95]	Coimbatore (11° N)	-	32	Hemispherical top cover	Efficiency enhanced to 42%
17	Single slope single basin [96]	11° N	25°	-	Energy storage material	20% increase in yield
18	Single slope single basin [97]	23°12′	30°	-	Glass cover Thickness	Lower glass cover thick- ness increases yield
19	Double slope single basin [98]	Jordan (30°58′ N)	35°	25	Absorber material (black dye)	Productivity enhance- ment of 60%
20	Double slope single basin [99]	Wadi El-dwaser (21°5′ N)	30°	-	Vibratory harmonic effect	Productivity increases by 70%
21	Single slope single basin [100]	Irbid (32°55' N)	23°	21 °C	Sponge cubes	273% increase in still production
22	Single slope single basin [101]	Tanta (30°78′ N)	15°	-	Finned basin liner	13.7% higher productiv- ity
23	Single slope single basin [102]	Amman (31°95' N)	32°	30	Asphalt basin and sprinkler	51% productivity increase
24	Double slope single basin [103]	Sohag (26°33′ N)	26.5°	-	Parabolic trough col- lector	89% increase in summer productivity
25	Single slope single basin [104]		35°	-	PCM absorber and flat plate collector	Nocturnal productivity increased
26	Single slope single basin [105]	(30°78′ N)	30.47°	-	Graphite absorbing material	80.05% increase in daily productivity

#### Table 2 (continued)

S. no.	Type of solar still	Location/latitude	Tilt angle	Temperature (°C)	Integration/modified parameter	Effect
27	Pyramidal single basin [106]	Chennai (13°08' N)	30°	38	Fresnel lens	Faster reduction in pH of contaminated water
28	Single slope single basin [107]	Borg El-Arab (30°91' N)	31°	32	forced air cooing with PV and PCM	Daily yield increases by 19.4%
29	Single slope single basin [108]	Baghdad (33°31′ N)	30°	28	Nanoparticle enhanced PCM	60.53% increase in yield

# **5** Conclusions

A review of research works dealing with different modifications in solar stills for the improvement of their productivity is carried out. A summary of the works studied for this review with modifications and their effects are presented in Table 2. The major conclusions of this review are as follows:

- The reduction of basin water depth increases the rate of evaporation, consequently increasing productivity.
- The cover tilt angle and direction also play important roles. The cover inclination angle equal to the latitude angle of location receives maximum solar radiation. It helps in getting maximum yield from the still.
- The optimum thickness of insulation according to the design of the still reduces the heat loss and increase the thermal efficiency of the still.
- Porous absorber materials in the basins increase the yield by as much as 273%.
- Sun tracking system is efficient in improving the performance of the system.
- The integration of solar still with heat exchangers or collectors increases the thermal efficiency and productivity of the system.
- 165% increase in productivity can be obtained by using reflectors and condensers.

Acknowledgements The authors would like to thank Material Research Laboratory, Physics Department of Sharda University, U.P. India and Amity University, Dubai.

# **Compliance with ethical standards**

**Conflict of interest** The authors declare that there is no conflict of interest.

# References

- 1. Kabeel AE (2009) Performance of solar still with a concave wick evaporation surface. Energy 34(10):1504–1509
- Lee HJ, Sarfert F, Strathmann H, Moon SH (2002) Designing of an electrodialysis desalination plant. Desalination 142(3):267–286
- 3. Greenlee LF, Lawler DF, Freeman BD, Marrot B, Moulin P (2009) Reverse osmosis desalination: water sources, technology, and today's challenges. Water Res 43(9):2317–2348
- 4. Tiwari AK, Tiwari GN (2007) Thermal modeling based on solar fraction and experimental study of the annual and seasonal performance of a single slope passive solar still: the effect of water depths. Desalination 207(1–3):184–204
- Velmurugan V, Kumaran SS, Prabhu VN, Srithar K (2008) Productivity enhancement of stepped solar still–performance analysis. Therm Sci 12(3):153–163
- 6. Ghoneyem A, lleri A (1997) Software to analyze solar stills and an experimental study on the effects of the cover. Desalination 114(1):37–44
- Singh AK, Tiwari GN, Sharma PB, Khan E (1995) Optimization of orientation for higher yield of solar still for a given location. Energy Convers Manag 36(3):175–181
- 8. Zurigat YH, Abu-Arabi MK (2004) Modelling and performance analysis of a regenerative solar desalination unit. Appl Therm Eng 24(7):1061–1072
- 9. Tiwari GN, Thomas JM, Khan E (1994) Optimisation of glass cover inclination for maximum yield in a solar still. Heat Recovery Syst CHP 14(4):447–455
- 10. El-Sebaii AA (2000) Effect of wind speed on some designs of solar stills. Energy Convers Manag 41(6):523–538
- 11. Tiwari GN, Garg HP (1985) Effect of water flow over the glass cover of a single basin solar still with an intermittent flow of waste hot water in the basin. Energy Convers Manag 25(3):315–322
- Alaudeen A, Johnson K, Ganasundar P, Abuthahir AS, Srithar K (2014) Study on stepped type basin in a solar still. J King Saud Univ-Eng Sci 26(2):176–183
- Madhukeshwara N, Prakash ES (2012) An investigation on the performance characteristics of solar flat plate collector with different selective surface coatings. Int J Energy Environ 3(1):99–108
- Sahoo BB, Sahoo N, Mahanta P, Borbora L, Kalita P, Saha UK (2008) Performance assessment of a solar still using blackened surface and thermocol insulation. Renew Energy 33(7):1703–1708
- 15. Mahdi JT, Smith BE, Sharif AO (2011) An experimental wicktype solar still system: design and construction. Desalination 267(2–3):233–238
- 16. Taghvaei H, Taghvaei H, Jafarpur K, Estahbanati MK, Feilizadeh M, Feilizadeh M, Ardekani AS (2014) A thorough

investigation of the effects of water depth on the performance of active solar stills. Desalination 347:77–85

- 17. Tiwari GN, Sumegha C, Yadav YP (1991) Effect of water depth on the transient performance of a double basin solar still. Energy Convers Manag 32(3):293–301
- 18. Elango T, Murugavel KK (2015) The effect of the water depth on the productivity for single and double basin double slope glass solar stills. Desalination 359:82–91
- 19. Rajamanickam MR, Ragupathy A (2012) Influence of water depth on internal heat and mass transfer in a double slope solar still. Energy procedia 14:1701–1708
- 20. Khalifa AJN, Hamood AM (2009) On the verification of the effect of water depth on the performance of basin type solar stills. Sol Energy 83(8):1312–1321
- Aboul-Enein S, El-Sebaii AA, El-Bialy E (1998) Investigation of a single-basin solar still with deep basins. Renew Energy 14(1-4):299-305
- 22. Manokar AM, Murugavel KK, Esakkimuthu G (2014) Different parameters affecting the rate of evaporation and condensation on passive solar still–a review. Renew Sustain Energy Rev 38:309–322
- 23. Al-Hinai H, Al-Nassri MS, Jubran BA (2002) Effect of climatic, design and operational parameters on the yield of a simple solar still. Energy Convers Manag 43(13):1639–1650
- 24. Nafey AS, Abdelkader M, Abdelmotalip A, Mabrouk AA (2000) Parameters affecting solar still productivity. Energy Convers Manag 41(16):1797–1809
- 25. Aybar HŞ, Egelioğlu F, Atikol U (2005) An experimental study on an inclined solar water distillation system. Desalination 180(1–3):285–289
- Singh HN, Tiwari GN (2004) Monthly performance of passive and active solar stills for different Indian climatic conditions. Desalination 168:145–150
- 27. Akash BA, Mohsen MS, Nayfeh W (2000) Experimental study of the basin type solar still under local climate conditions. Energy Convers Manag 41(9):883–890
- Velmurugan V, Gopalakrishnan M, Raghu R, Srithar K (2008) Single basin solar still with fin for enhancing productivity. Energy Convers Manag 49(10):2602–2608
- 29. Al-hassan GA, Algarni SA (2013) Exploring of water distillation by single solar still basins. Am J Clim Change 2(01):57
- Nassef, E. M., El-Abd, M. Z., & El-Tawil, Y. A. (2013, February). Study of the performance of solar still". In 2nd International Conference on Energy Systems and Technologies (pp. 18-21)
- Fath HE, El-Samanoudy M, Fahmy K, Hassabou A (2003) Thermal-economic analysis and comparison between pyramidshaped and single-slope solar still configurations. Desalination 159(1):69–79
- 32. Murugavel KK, Chockalingam KK, Srithar K (2008) Progresses in improving the effectiveness of the single basin passive solar still. Desalination 220(1–3):677–686
- Lindblom, J. (2003). Solar thermal technologies for seawater desalination: state of the art. Renewable Energy Systems, Lulea° University of Technology, Sweden
- Naim, M. M., & El Kawi, M. A. A. (2003). Non-conventional solar stills Part 1. Non-conventional solar stills with charcoal particles as absorber medium. *Desalination*, 153 (1-3), 55-64
- 35. Dev R, Tiwari GN (2009) Characteristic equation of a passive solar still. Desalination 245(1–3):246–265
- Tanaka H (2009) Experimental study of a basin type solar still with internal and external reflectors in winter. Desalination 249(1):130–134
- Dimri V, Sarkar B, Singh U, Tiwari GN (2008) Effect of condensing cover material on yield of an active solar still: an experimental validation. Desalination 227(1–3):178–189

- Abu-Hijleh BA (1996) Enhanced solar still performance using water film cooling of the glass cover. Desalination 107(3):235–244
- Mousa HA (1997) Water film cooling over the glass cover of a solar still including evaporation effects. Energy 22(1):43–48
- 40. Al-Garni AZ (2012) Enhancing the solar still using immersion type water heater productivity and the effect of external cooling fan in winter. Appl Sol Energy 48(3):193–200
- 41. Murugavel KK, Chockalingam KSK, Srithar K (2009) Modeling and verification of double slope single basin sol still using laboratory and actual solar conditions. JJMIE 3(3):228–235
- 42. Hashim AY, Al-Asadi JM, Taha WA (2009) Experimental investigation of symmetrical double slope single basin solar stills productivity with different Insulation. J Kufa-physics 1(2):26–32
- 43. Al-Karaghouli AA, Alnaser WE (2004) Performances of single and double basin solar-stills. Appl Energy 78(3):347–354
- 44. El-Bassuoni AMA (1986) Enhanced solar desalination unit: modified cascade still. Sol wind technol 3(3):189–194
- 45. Khalifa AJN, Hamood AM (2009) Effect of insulation thickness on the productivity of basin type solar stills: an experimental verification under local climate. Energy Convers Manag 50(9):2457–2461
- Abdallah S, Badran OO (2008) Sun tracking system for productivity enhancement of solar still. Desalination 220(1–3):669–676
- Velmurugan V, Srithar K (2011) Performance analysis of solar stills based on various factors affecting the productivity—a review. Renew Sustain Energy Rev 15(2):1294–1304
- Xiao G, Wang X, Ni M, Wang F, Zhu W, Luo Z, Cen K (2013) A review on solar stills for brine desalination. Appl Energy 103:642–652
- 49. Kwatra HS (1996) Performance of a solar still: predicted effect of enhanced evaporation area on yield and evaporation temperature. Sol Energy 56(3):261–266
- 50. Ward J (2003) A plastic solar water purifier with high output. Sol Energy 75(5):433–437
- Naim, M. M., & El Kawi, M. A. A. (2003). Non-conventional solar stills Part 1. Non-conventional solar stills with charcoal particles as absorber medium. *Desalination*, 153(1-3), 55-64
- Naim, M. M., & El Kawi, M. A. A. (2003). Non-conventional solar stills Part 2. Non-conventional solar stills with energy storage element. *Desalination*, 153(1-3), 71-80
- 53. Tabrizi FF, Dashtban M, Moghaddam H (2010) Experimental investigation of a weir-type cascade solar still with built-in latent heat thermal energy storage system. Desalination 260(1–3):248–253
- Shalaby SM, El-Bialy E, El-Sebaii AA (2016) An experimental investigation of a v-corrugated absorber single-basin solar still using PCM. Desalination 398:247–255
- Velmurugan V, Pandiarajan S, Guruparan P, Subramanian LH, Prabaharan CD, Srithar K (2009) Integrated performance of stepped and single basin solar stills with mini solar pond. Desalination 249(3):902–909
- Panchal HN (2015) Enhancement of distillate output of double basin solar still with vacuum tubes. J King Saud Univ-Eng Sci 27(2):170–175
- Nafey AS, Abdelkader M, Abdelmotalip A, Mabrouk AA (2001) Solar still productivity enhancement. Energy Convers Manag 42(11):1401–1408
- Omara ZM, Kabeel AE (2014) The performance of different sand beds solar stills. Int J Green Energy 11(3):240–254
- 59. Arunkumar T, Kabeel AE, Raj K, Denkenberger D, Sathyamurthy R, Ragupathy P, Velraj R (2018) Productivity enhancement of solar still by using porous absorber with bubble-wrap insulation. J Clean Prod 195:1149–1161

- 60. Nafey AS, Abdelkader M, Abdelmotalip A, Mabrouk AA (2002) Enhancement of solar still productivity using floating perforated black plate. Energy Convers Manag 43(7):937–946
- Rashidi S, Rahbar N, Valipour MS, Esfahani JA (2018) Enhancement of solar still by reticular porous media: experimental investigation with exergy and economic analysis. Appl Therm Eng 130:1341–1348
- 62. Abdallah S, Abu-Khader MM, Badran O (2009) Effect of various absorbing materials on the thermal performance of solar stills. Desalination 242(1–3):128–137
- 63. Minasian AA, Al-Karaghouli AA (1995) An improved solar still: the wick-basin type. Energy Convers Manag 36(3):213–217
- Sengar SH, Mohod AG, Kh YP, Modak SP, Gupta DK (2011) Design and development of wick type solar distillation system. Int J Sci Technol Educ Res 2(8):125–133
- 65. Murugavel KK, Srithar K (2011) Performance study on basin type double slope solar still with different wick materials and minimum mass of water. Renew Energy 36(2):612–620
- 66. Abdul-Wahab SA, Al-Hatmi YY (2013) Performance evaluation of an inverted absorber solar still integrated with a refrigeration cycle and an inverted absorber solar still. Energy Sustain Dev 17(6):642–648
- 67. Murugavel KK, Chockalingam KK, Srithar K (2008) An experimental study on single basin double slope simulation solar still with thin layer of water in the basin. Desalination 220(1–3):687–693
- Omara ZM, Kabeel AE, Abdullah AS, Essa FA (2016) Experimental investigation of corrugated absorber solar still with wick and reflectors. Desalination 381:111–116
- Omara ZM, Kabeel AE, Abdullah AS (2017) A review of solar still performance with reflectors. Renew Sustain Energy Rev 68:638–649
- 70. Tamini A (1987) Performance of a solar still with reflectors and black dye. Sol wind technol 4(4):443–446
- Abdallah S, Badran O, Abu-Khader MM (2008) Performance evaluation of a modified design of a single slope solar still. Desalination 219(1–3):222–230
- 72. Estahbanati MK, Ahsan A, Feilizadeh M, Jafarpur K, Ashrafmansouri SS, Feilizadeh M (2016) Theoretical and experimental investigation on internal reflectors in a single-slope solar still. Appl Energy 165:537–547
- 73. Omara ZM, Kabeel AE, Younes MM (2013) Enhancing the stepped solar still performance using internal reflectors. Desalination 314:67–72
- 74. Tanaka H, Nakatake Y (2007) Improvement of the tilted wick solar still by using a flat plate reflector. Desalination 216(1–3):139–146
- Tanaka H, Nakatake Y (2009) One step azimuth tracking tiltedwick solar still with a vertical flat plate reflector. Desalination 235(1–3):1–8
- 76. Shanmugan S, Rajamohan P, Mutharasu D (2008) Performance study on an acrylic mirror boosted solar distillation unit utilizing seawater. Desalination 230(1–3):281–287
- 77. El-Samadony YAF, Abdullah AS, Omara ZM (2015) Experimental study of stepped solar still integrated with reflectors and external condenser. Exp Heat Transf 28(4):392–404
- Khalifa AJN, Ibrahim HA (2011) Experimental study on the effect of internal and external reflectors on the performance of basin type solar stills at various seasons. Desalin Water Treat 27(1–3):313–318
- 79. Alaian WM, Elnegiry EA, Hamed AM (2016) Experimental investigation on the performance of solar still augmented with pinfinned wick. Desalination 379:10–15
- 80. Ayuthaya RPN, Namprakai P, Ampun W (2013) The thermal performance of an ethanol solar still with fin plate to increase productivity. Renew Energy 54:227–234

- 81. Srivastava PK, Agrawal SK (2013) Winter and summer performance of single sloped basin type solar still integrated with extended porous fins. Desalination 319:73–78
- Tiris C, Tiris M, Erdalli Y, Sohmen M (1998) Experimental studies on a solar still coupled with a flat-plate collector and a single basin still. Energy Convers Manag 39(8):853–856
- 83. Rai SN, Tiwari GN (1983) Single basin solar still coupled with flat plate collector. Energy Convers Manag 23(3):145–149
- Singh SK, Bhatnagar VP, Tiwari GN (1996) Design parameters for concentrator assisted solar distillation system. Energy Convers Manag 37(2):247–252
- Abdel-Rehim ZS, Lasheen A (2007) Experimental and theoretical study of a solar desalination system located in Cairo. Egypt. Desalin 217(1–3):52–64
- 86. Shafii MB, Shahmohamadi M, Faegh M, Sadrhosseini H (2016) Examination of a novel solar still equipped with evacuated tube collectors and thermoelectric modules. Desalination 382:21–27
- 87. Kumar S, Dubey A, Tiwari GN (2014) A solar still augmented with an evacuated tube collector in forced mode. Desalination 347:15–24
- Chong TL, Huang BJ, Wu PH, Kao YC (2014) Multiple-effect diffusion solar still coupled with a vacuum-tube collector and heat pipe. Desalination 347:66–76
- 89. Abad HKS, Ghiasi M, Mamouri SJ, Shafii MB (2013) A novel integrated solar desalination system with a pulsating heat pipe. Desalination 311:206–210
- 90. El-Sebaii AA, Ramadan MRI, Aboul-Enein S, Salem N (2008) Thermal performance of a single-basin solar still integrated with a shallow solar pond. Energy Convers Manag 49(10):2839–2848
- 91. Velmurugan V, Srithar K (2007) Solar stills integrated with a mini solar pond—analytical simulation and experimental validation. Desalination 216(1-3):232-241
- 92. Badran OO, Al-Tahaineh HA (2005) The effect of coupling a flat-plate collector on the solar still productivity. Desalination 183(1–3):137–142
- 93. Ahmed ST (1988) Study of single-effect solar still with an internal condenser. Sol wind technol 5(6):637–643
- 94. Sahota L, Tiwari GN (2016) Effect of Al2O3 nanoparticles on the performance of passive double slope solar still. Sol Energy 130:260–272
- 95. Arunkumar T, Jayaprakash R, Denkenberger D, Ahsan A, Okundamiya MS, Tanaka H, Aybar HŞ (2012) An experimental study on a hemispherical solar still. Desalination 286:342–348
- 96. Sakthivel M, Shanmugasundaram S (2008) Effect of energy storage medium (black granite gravel) on the performance of a solar still. Int J Energy Res 32(1):68–82
- 97. Panchal HN, Shah PK (2012) Effect of varying glass cover thickness on performance of solar still: in a winter climate conditions. Int J Renew Energy Res (IJRER) 1(4):212–223
- Akash BA, Mohsen MS, Osta Ö, Elayan Y (1998) Experimental evaluation of a single-basin solar still using different absorbing materials. Renew Energy 14(1–4):307–310
- 99. Eldalil KM (2010) Improving the performance of solar still using vibratory harmonic effect. Desalination 251(1-3):3-11
- 100. Bassam A, Abu-Hijleh K, Rababa'h HM (2003) Experimental study of a solar still with sponge cubes in basin. Energy Convers Manag 44(9):1411–1418
- El-Sebaii AA, Ramadan MRI, Aboul-Enein S, El-Naggar M (2015) Effect of fin configuration parameters on single basin solar still performance. Desalination 365:15–24
- Badran OO (2007) Experimental study of the enhancement parameters on a single slope solar still productivity. Desalination 209(1–3):136–143

SN Applied Sciences

A SPRINGER NATURE journal

- 103. Fathy M, Hassan H, Ahmed MS (2018) Experimental study on the effect of coupling parabolic trough collector with double slope solar still on its performance. Sol Energy 163:54–61
- Al-harahsheh M, Abu-Arabi M, Mousa H, Alzghoul Z (2018) Solar desalination using solar still enhanced by external solar collector and PCM. Appl Therm Eng 128:1030–1040
- 105. Kabeel AE, Abdelgaied M, Eisa A (2018) Enhancing the performance of single basin solar still using high thermal conductivity sensible storage materials. J Clean Prod 183:20–25
- 106. Sriram V, Kondraganti V, Lokireddy CTR, Jeevahan J, Joseph GB, Durai Raj RB, Mageshwaran G (2019) Investigation of effect of the Fresnel lens on the performance of the double slope single basin solar still. Int J Ambient Energy. https://doi.org/10.1080/01430750.2018.1563810
- 107. Elbar ARA, Hassan H (2019) Experimental investigation on the impact of thermal energy storage on the solar still performance coupled with PV module via new integration. Sol Energy 184:584–593
- Chaichan MT, Kazem HA (2018) Single slope solar distillator productivity improvement using phase change material and Al2O3 nanoparticle. Sol Energy 164:370–381

**Publisher's Note** Springer Nature remains neutral with regard to jurisdictional claims in published maps and institutional affiliations.