BRIEF REPORT



Real-World Adherence to Tetrabenazine or Deutetrabenazine Among Patients With Huntington's Disease: A Retrospective Database Analysis

Daniel O. Claassen · Rajeev Ayyagari · Viviana Garcia-Horton ·

Su Zhang · Jessica Alexander · Sam Leo

Received: September 13, 2021 / Accepted: November 26, 2021 / Published online: December 14, 2021 © The Author(s) 2021

ABSTRACT

Introduction: Chorea, a common clinical manifestation of Huntington's disease (HD). involves sudden, involuntary movements that interfere with daily functioning and contribute to the morbidity of HD. Tetrabenazine and deutetrabenazine are FDA-approved to treat chorea associated with HD. Compared to tetrabenazine, deutetrabenazine has a unique pharmacokinetic profile leading to more consistent systemic exposure, less frequent dosing, and a potentially more favorable safety/tolerability profile. Real-world adherence data for these medications are limited. Here, we evaluate realworld adherence patterns with the vesicular

Supplementary Information The online version contains supplementary material available at https://doi.org/10.1007/s40120-021-00309-5.

D. O. Claassen (⊠) Vanderbilt University Medical Center, 1161 21st Avenue South A-0118, Nashville, TN 37232, USA e-mail: daniel.claassen@vumc.org

R. Ayyagari · S. Zhang Analysis Group, Inc., Boston, MA, USA

V. Garcia-Horton Analysis Group, Inc., New York, NY, USA

J. Alexander Teva Pharmaceuticals, West Chester, PA, USA

S. Leo Teva Pharmaceuticals, Parsippany, NJ, USA monoamine transporter 2 inhibitors, tetrabenazine and deutetrabenazine, among patients diagnosed with HD.

Methods: Insurance claims data from the Symphony Health Solutions Integrated Dataverse (05/2017-05/2019) were retrospectively analyzed for patients diagnosed with HD (ICD-10-CM code G10). Patients were categorized into cohorts based on treatment. Outcomes included adherence, which was measured by proportion of days covered (PDC), adherence rate (PDC > 80%), and discontinuation rates during the 6-month follow-up period (after a 30-day dose stabilization period).

Results: Patient demographic characteristics between the deutetrabenazine (N = 281) and tetrabenazine (N = 101) cohorts were comparable at baseline. Mean \pm SD PDC was significantly higher in the deutetrabenazine versus tetrabenazine cohort $(78.5\% \pm 26.7\%)$ vs. $69.3\% \pm 31.4\%$; *P* < 0.01). Similarly, a higher adherence rate was observed in the deutetrabenazine versus tetrabenazine cohort, though the difference was not statistically significant (64.1% vs. 55.4%; *P* = 0.1518). Discontinuation rates were significantly lower in the deutetrabenazine versus tetrabenazine cohort during the 6-month follow-up period (1 month, 3.5% vs. 9.2%; 3 months, 14.7% vs. 23.3%; 6 months, 25.4% vs. 37.2%; *P* < 0.05).

Conclusions: Results from this real-world analysis indicate that patients treated with deutetrabenazine are more adherent to

× ·

Neurol Ther (2022) 11:435-448

treatment and have lower discontinuation rates compared with patients in the tetrabenazine cohort. However, a potential limitation is overestimated adherence, as claims for prescription fills may not capture actual use. Additional research is warranted to explore the differences in adherence patterns between treatments, which may inform treatment decision-making.

Keywords: Adherence patterns; Deutetrabenazine; Huntington's disease; Tetrabenazine; Treatment discontinuation

Key Summary Points

The vesicular monoamine transporter 2 (VMAT2) inhibitors tetrabenazine and deutetrabenazine are approved by the US Food and Drug Administration to treat chorea associated with Huntington's disease (HD).

Real-world adherence data for VMAT2 inhibitors to treat HD chorea are limited.

This analysis of a large database of United States claims showed that significantly higher proportions of patients in the deutetrabenazine versus the tetrabenazine cohort were adherent to treatment, as measured by the proportion of days covered.

In addition, discontinuation rates were lower among patients in the deutetrabenazine compared with the tetrabenazine cohort.

INTRODUCTION

Huntington's disease (HD) is a hereditary, progressive, and ultimately fatal neurodegenerative disease characterized by disruptions in motor function, emotional-behavioral control, and cognitive capacity. It is the most common hereditary neurodegenerative disorder globally, with a worldwide prevalence of 2.71 per 100,000 and an annual incidence of 0.38 per 100,000 in 2012 [1]. Chorea is a hallmark of HD, affecting $\sim 90\%$ of patients. Chorea associated with HD involves sudden, involuntary movement that can affect any muscle and can interfere with daily functioning and increase the risk of injury [2]. Thus, HD can significantly impact quality of life, with patients often experiencing loss of employment, ability to raise a family, and decision-making ability due to their symptoms [3, 4].

Currently, there is no cure for HD, and available therapies are focused on symptom management and supportive care to optimize quality of life [5]. HD patients with moderateto-severe chorea may benefit from treatment with pharmacologic therapy with dopaminedepleting agents that inhibit presynaptic vesicular monoamine transporter type 2 (VMAT2), such as tetrabenazine or deutetrabenazine. The VMAT2 inhibitor tetrabenazine was approved by the US Food and Drug Administration (FDA) in 2008 [6], but has been used for decades in other countries to treat HD chorea and other hyperkinetic movement disorders. Deutetrabenazine is a novel, selective VMAT2 inhibitor that was approved by the FDA for the treatment of chorea associated with HD and tardive dyskinesia in 2017 [7]. Deutetrabenazine is a deuterated form of the VMAT2 inhibitor tetrabenazine. Deuteration of the molecule results in a unique pharmacokinetic profile that leads to more consistent systemic exposure, less frequent dosing, and a potentially more favorable safety and tolerability profile compared with tetrabenazine [8–15]. There have not been any head-to-head trials to directly compare the efficacy and safety of tetrabenazine and deutetrabenazine; however, an indirect comparison of clinical trial data reported that deutetrabenazine had a significantly better tolerability profile than tetrabenazine in patients with HD [16]. Real-world adherence data for these medications are also limited. This study evaluated real-world adherence patterns with tetrabenazine and deutetrabenazine among adult patients diagnosed with HD.

METHODS

Data Source

Data were extracted from the Symphony Health Solutions' (SHS) Integrated Dataverse (May 2017-May 2019), an insurance claims database that links health-care data for approximately 280 million people in the United States from 3 basic sources: pharmacy point-of-service sales, switch/network (clearing house) transactions, and additional direct prescriptions, medical, and hospital claims data feeds [17]. The database reflects pharmacy claims in all stages of processing, submitted medical claims, and includes physician National Provider Identifier numbers for the prescribing physician. In addition, the database includes various payment types (e.g., cash, Medicaid, Medicare, and commercial insurance payments), and is representative of patients in the United States in terms of age and sex. This database was well suited for this study, as it captures approximately 90% of all prescription claims filled at US retail pharmacies, representing over 75% of the United States population (i.e., more than 260 million people) annually, and includes data from specialty pharmacies which dispense tetrabenazine and deutetrabenazine. The data were delivered in a de-identified format in compliance with the Health Insurance Portability and Accountability Act of 1996 and its implementing regulations (HIPAA).

Study Design

This retrospective study described the realworld patterns of adherence to deutetrabenazine or tetrabenazine among patients with HD (Fig. 1). Patients were categorized into 2 different cohorts based on index treatment (i.e., tetrabenazine or deutetrabenazine). The index date was defined as the date of the first claim for either tetrabenazine or deutetrabenazine. The baseline period was defined as the 6-month period before the index date, while the followup period was defined as 30 days after the index date up to 6 months (or end of data, whichever was first). The initial 30 days, including the index date, were considered as a period of dose stabilization.

Sample Selection

Eligible patients were those with > 1 claim with a diagnosis of HD (i.e., International Classification of Diseases, 10th Revision, Clinical Modification [ICD-10-CM] code of G10) and ≥ 1 prescription claim for tetrabenazine or deutetrabenazine between May 2017 and May 2019 who were aged between 18 and 65 years. Patients with > 1 pharmacy claim prior to the baseline period were included as a washout to capture the first observable claim of tetrabenazine or deutetrabenazine. From this, patients with continuous clinical activity (>1 medical and > 1 pharmacy claim) during the baseline period were included. Finally, patients were also included who (1) did not discontinue index treatment within 30 days from the index date, (2) had an index date which was > 30 days prior to the data cutoff date, (3) had \geq 30 total days of supply of index treatment, and (4) had > 1-day supply of index treatment during the time period from 30 days after the index date and up to 6 months later or the data cutoff date. whichever was earlier.

Outcomes and Analyses

Patient characteristics were described during the baseline period. Outcomes of this analysis included adherence as measured by the proportion of days covered (PDC) for the index treatment; the adherence rate, which was defined as the proportion of patients with PDC > 80% during the follow-up period; and the proportion of patients who discontinued index treatment during the follow-up period, as determined by Kaplan–Meier analysis.

Patient characteristics during the baseline period were compared overall in each cohort and separately for each cohort according to adherence status [i.e., adherent (PDC > 80%)] and nonadherent (PDC \leq 80%)]. Mean and standard deviation (SD) were calculated for continuous variables, and counts and percentages were calculated for categorical variables.

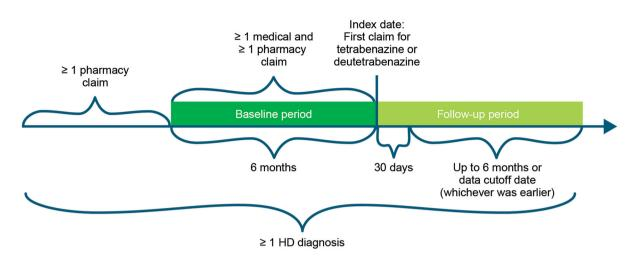


Fig. 1 Study design. HD Huntington's disease

Wilcoxon rank-sum tests were used to compare continuous variables, and Fisher's exact tests were used to compare categorical variables between the 2 cohorts.

PDC distributions were described using mean (SD), adherence rates were described using counts and percentages, and Kaplan–Meier analysis was used to characterize the proportions of patients who discontinued their index treatment during the follow-up period. Wilcoxon rank-sum tests were used to compare the distribution of PDC, and Fisher's exact tests were used to compare adherence rates between the 2 cohorts. Statistical comparisons of time to discontinuation between the 2 cohorts were conducted using a log-rank test.

Compliance with Ethics Guidelines

Our study is based on de-identified data collected from the SHS Integrated Dataverse, which were used with permission. Our study does not contain any experimental data with human or animal participants. This analysis was deemed exempt from institutional review board oversight and we did not obtain informed consent, as the data was delivered in a deidentified format in compliance with the HIPAA of 1996 and its implementing regulations.

RESULTS

Patient Characteristics in the Overall Study

In total, 281 patients met the selection criteria for inclusion into the deutetrabenazine cohort and 101 patients met the selection criteria for inclusion into the tetrabenazine cohort (Fig. 2). Patients in the 2 cohorts had comparable baseline demographic characteristics at (Table 1). Most patients were between 38 and 65 years of age, and more than half of the patients in both cohorts were female. Overall, there were differences in the type of health-care coverage between cohorts (P < 0.001), with more patients in the deutetrabenazine cohort versus the tetrabenazine cohort having commercial coverage, and fewer patients having Medicaid coverage. Additionally, higher proportions of patients in the deutetrabenazine cohort initiated the index treatment in later years compared with patients in the tetrabenazine cohort (P < 0.001). The mean (SD) time from index date to the last observed medical/pharmacy activity (i.e., the duration of follow-up) was shorter in the deutetrabenazine cohort versus the tetrabenazine cohort [209.9 (142.0) days vs. 289.1 (155.7) days; P < 0.001]. Among patients who were diagnosed with HD before their index date, the mean (SD) time between the first diagnosis of HD and index

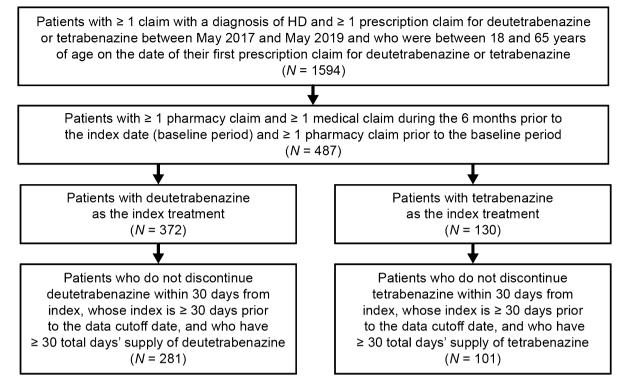


Fig. 2 Sample selection. *HD* Huntington's disease, *ICD-10-CM International Classification of Diseases, 10th Revision, Clinical Modification.* There were 11 patients with both deutetrabenazine and tetrabenazine claims; 10 patients had their first tetrabenazine claim before their

date was significantly longer in the deutetrabenazine versus the tetrabenazine cohort [353.4 days (214.3) days vs. 257.6 (165.2) days; P < 0.001].

No notable differences in comorbidity and treatment history profiles were observed between cohorts except that a higher proportion of patients in the deutetrabenazine cohort versus the tetrabenazine cohort had dysphagia at baseline (14.9% vs. 5.0%; P < 0.01) and a lower proportion had dystonia (3.6% vs. 9.9%; P < 0.05) and tachycardia (0.7% vs. 4.0%; P < 0.05; Table 1). The most common concomitant treatments at baseline were antidepressants (> 60%), anticonvulsants (37–40%), and antipsychotics (~ 37%) in both cohorts.

Patients in the deutetrabenazine cohort were significantly more likely to have any baseline all-cause outpatient visits (P < 0.05), but less likely to have any all-cause other visits (e.g.,

first deutetrabenazine claim, while 1 patient had their first deutetrabenazine claim before their first tetrabenazine claim

home health, hospital outpatient pharmacy, intermediate care facility, laboratory, long-term care facility, and other facilities) compared to the tetrabenazine cohort (P < 0.05). Other all-cause health-care resource utilization (HCRU) was not significantly different between the 2 cohorts.

Adherence Analyses

Adherence as measured by PDC was significantly higher in the deutetrabenazine cohort versus the tetrabenazine cohort [mean (SD): 78.5% (26.7) vs. 69.3% (31.4); P < 0.01; Fig. 3]. The deutetrabenazine cohort showed a higher adherence rate (i.e., the proportion of patients with PDC > 80%) compared to the tetrabenazine cohort, though the difference was not statistically significant (64.1% vs. 55.4%; P = 0.1518). In addition, 75% of patients in the

	Deutetrabenazine cohort $(N = 281)$	Tetrabenazine cohort (N = 101)	P value
Demographics			
Age category (years), n (%)			
18–27	10 (3.6%)	9 (8.9%)	0.1024
28-37	20 (7.1%)	11 (10.9%)	
38-47	61 (21.7%)	22 (21.8%)	
48-57	87 (31.0%)	22 (21.8%)	
58-65	103 (36.7%)	37 (36.6%)	
Male, <i>n</i> (%)	110 (39.1%)	44 (43.6%)	0.4785
Health plan type ^a , n (%)			
Medicare	113 (40.2%)	37 (36.6%)	< 0.001
Commercial	53 (18.9%)	0 (0.0%)	
Medicaid	50 (17.8%)	36 (35.6%)	
Other ^b	19 (6.8%)	13 (12.9%)	
Unspecified	46 (16.4%)	15 (14.9%)	
Index year, n (%)			
2017	3 (1.1%)	12 (11.9%)	< 0.001
2018	160 (56.9%)	69 (68.3%)	
2019	118 (42.0%)	20 (19.8%)	
Observed disease duration ^c			
Patients assessed, <i>n</i> (%)	254 (90.4%)	79 (78.2%)	< 0.01
Observed disease duration, mean \pm SD (days)	353.4 ± 214.3	257.6 ± 165.2	< 0.001
Duration of follow-up, mean \pm SD			
Time from index date to end of data ^d (days)	229.0 ± 146.1	313.4 ± 156.9	< 0.001
Time from index date to last observed medical/ pharmacy activity (days)	209.9 ± 142.0	289.1 ± 155.7	< 0.001
CCI score, mean \pm SD	0.4 ± 0.8	0.4 ± 1.0	0.6716
Selected comorbidities in the CCI, n (%)			
Dementia	23 (8.2%)	9 (8.9%)	0.8352
Chronic pulmonary disease	19 (6.8%)	7 (6.9%)	1.0000
Diabetes without chronic complication	12 (4.3%)	7 (6.9%)	0.2933
Cerebrovascular disease	7 (2.5%)	2 (2.0%)	1.0000

Table 1 Patient characteristics at baseline

Table 1 continued

	Deutetrabenazine cohort $(N = 281)$	Tetrabenazine cohort (N = 101)	P value
Any malignancy, including leukemia and lymphoma, except for malignant neoplasm of skin	7 (2.5%)	1 (1.0%)	0.6867
Peripheral vascular disease	4 (1.4%)	3 (3.0%)	0.3871
Mild liver disease	3 (1.1%)	2 (2.0%)	0.6110
Psychiatric comorbidities, <i>n</i> (%)			
Depressive disorders	60 (21.4%)	24 (23.8%)	0.6745
Anxiety disorders	53 (18.9%)	15 (14.9%)	0.4486
Substance-related and addictive disorders	31 (11.0%)	18 (17.8%)	0.0851
Bipolar and related disorders	23 (8.2%)	8 (7.9%)	1.0000
Trauma- and stressor-related disorders	10 (3.6%)	3 (3.0%)	1.0000
ADD/ADHD	5 (1.8%)	2 (2.0%)	1.0000
Other psychoses	4 (1.4%)	4 (4.0%)	0.2159
Schizoaffective disorder	2 (0.7%)	2 (2.0%)	0.2858
Conduct disorder	0 (0.0%)	2 (2.0%)	0.0694
Nonpsychiatric comorbidities, <i>n</i> (%)			
Hypertension	42 (14.9%)	15 (14.9%)	1.0000
Hyperlipidemia	42 (14.9%)	17 (16.8%)	0.6337
Dysphagia	42 (14.9%)	5 (5.0%)	< 0.01
Falls	37 (13.2%)	11 (10.9%)	0.6044
Sleep-awake disorders	29 (10.3%)	14 (13.9%)	0.3599
Sleep disturbance	18 (6.4%)	8 (7.9%)	0.6460
Osteoarthritis	19 (6.8%)	6 (5.9%)	1.0000
Smoking history	19 (6.8%)	10 (9.9%)	0.3800
Abnormal weight loss	14 (5.0%)	4 (4.0%)	0.7905
Dystonia	10 (3.6%)	10 (9.9%)	< 0.05
Tardive dyskinesia	5 (1.8%)	6 (5.9%)	0.0745
Tachycardia	2 (0.7%)	4 (4.0%)	< 0.05
Treatment history, n (%)			
Antidepressants	185 (65.8%)	61 (60.4%)	0.3348
Anticonvulsants	113 (40.2%)	37 (36.6%)	0.5543
Anti-anxiety medications	64 (22.8%)	26 (25.7%)	0.5851
Lipid-lowering agents	53 (18.9%)	25 (24.8%)	0.2492

	Deutetrabenazine cohort $(N = 281)$	Tetrabenazine cohort (N = 101)	P value
Anticholinergics	44 (15.7%)	9 (8.9%)	0.0966
Antihypertensives	39 (13.9%)	11 (10.9%)	0.4960
Cognition-enhancing medication	23 (8.2%)	8 (7.9%)	1.0000
Anti-diabetic drugs	15 (5.3%)	8 (7.9%)	0.3384
Sedatives and hypnotics	14 (5.0%)	7 (6.9%)	0.4524
Stimulants/ADHD medications	14 (5.0%)	5 (5.0%)	1.0000
First-generation or second-generation antipsychotics	105 (37.4%)	38 (37.6%)	1.0000
First-generation antipsychotics	23 (8.2%)	8 (7.9%)	1.0000
Haloperidol	22 (7.8%)	5 (5.0%)	0.4967
Second-generation antipsychotics	85 (30.2%)	35 (34.7%)	0.4537
Risperidone	29 (10.3%)	15 (14.9%)	0.2747
Quetiapine	29 (10.3%)	11 (10.9%)	0.8514
Olanzapine	19 (6.8%)	8 (7.9%)	0.6572
All-cause HCRU, n (%)			
Any inpatient visit	24 (8.5%)	10 (9.9%)	0.6859
Any outpatient visit ^e	250 (89.0%)	81 (80.2%)	< 0.05
Any emergency visit	49 (17.4%)	24 (23.8%)	0.1846
Any other visit	110 (39.1%)	53 (52.5%)	< 0.05
Any unknown visit	3 (1.1%)	0 (0.0%)	0.5689

Table 1 continued

All demographics, CCI, and psychiatric comorbidities with prevalence higher than 2% in any cohort; any non-psychiatric comorbidities and treatments with prevalence higher than 5% in any cohort; and all HCRU were presented in this table *ADHD* attention-deficit/hyperactivity disorder; *CCI* Charlson comorbidity index, *ICD-10-CM International Classification* of Diseases; 10th Revision, Clinical Modification, HD Huntington's disease, HCRU health-care resource utilization, SD standard deviation

^aHealth plan type is associated with a patient's index claim

^bOther health plan types include cash, employer group, third-party administrator, processors and workers' compensation ^cObserved disease duration (time between first diagnosis and index date) was assessed among patients who were diagnosed with HD before their index date

^dEnd of data, May 31, 2019

^eOutpatient visits include medical office, hospital outpatient, and clinic visits. Other visits include home health, hospital outpatient pharmacy, intermediate care facility, laboratory, long-term care facility, and other facilities

deutetrabenazine cohort had adherence higher than or equal to 61.7%. In contrast, the first quartile of adherence in the tetrabenazine cohort was 41.7%.

Patient Characteristics in Subgroups by Adherence Status

In an analysis of patient characteristics at baseline for adherent and nonadherent patients in

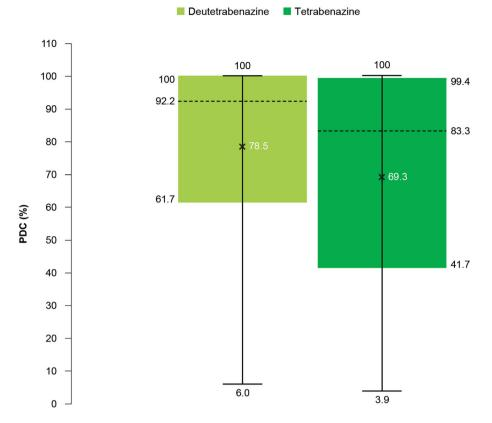


Fig. 3 Adherence as measured by PDC. *PDC* proportion of days covered. Mean PDC values are denoted by \times , with a range of 6–100% for the deutetrabenazine cohort and 3.9–99.4% for the tetrabenazine cohort. Horizontal lines

each cohort, there were no significant differences in age and sex distributions or comortreatment profiles bidity and history (Supplementary Table 1 in the Supplementary Material). In the deutetrabenazine cohort, there was a significant difference in health-care insurance type between adherent and nonadherent patients (P < 0.01), with higher proportions of adherent patients using Medicare and lower proportions using commercial insurance compared with nonadherent patients. Additionally, adherent patients in the deutetrabenazine cohort initiated the index treatment later, had longer disease duration, and shorter duration of follow-up compared with nonadherent patients (all P < 0.01). A significantly higher proportion of adherent versus nonadherent patients had hyperlipidemia (P < 0.05) and used antidepressants, anticonvulsants, antiwithin each box denote the median values and the limits of the box represent the interquartile range (Q1-Q3)

anxiety medications, and lipid-lowering agents (all P < 0.01).

In the tetrabenazine cohort, the duration of follow-up was shorter among adherent patients compared with nonadherent patients (P < 0.05). In addition, adherent patients in the tetrabenazine cohort had significantly lower use of sedatives and hypnotics and stimulants/attention-deficit hyperactivity disorder (ADHD) medications compared with nonadherent patients (Supplementary Table 1 in the Supplementary Material).

Discontinuation Rates

The proportion of patients who discontinued their index treatment during the 6-month follow-up period starting from 30 days after the index date was significantly lower in the

100% Deutetrabenazine Proportion of patients who remain on treatment Tetrahenazine 75% 50% 25% Log-rank P < 0.05 * 0% 2 3 4 5 6 0 1 Time after the initial 30-day dose stabilization period (months) Patients at risk Deutetrabenazine 281 250 178 158 129 114 105 Tetrabenazine 101 94 79 67 59 52 43

Fig. 4 Kaplan-Meier curve for time to discontinuation of deutetrabenazine and tetrabenazine

deutetrabenazine cohort versus the tetrabenazine cohort (1 month, 3.5% vs. 9.2%; 3 months, 14.7% vs. 23.3%; 6 months, 25.4% vs. 37.2%; *P* < 0.05; Fig. 4).

DISCUSSION

There is a lack of real-world data characterizing the adherence patterns of deutetrabenazine and tetrabenazine in patients with HD. Results from this real-world analysis using data from a large United States claims database has shown that patients with HD in the deutetrabenazine cohort had greater adherence and lower discontinuation rates compared to patients in the tetrabenazine cohort.

There are several possible explanations for these findings. The higher adherence observed among patients receiving deutetrabenazine compared to tetrabenazine may be reflective of potential differences in tolerability profiles that have been reported in previous studies [8–14]. For example, an indirect treatment comparison study reported that deutetrabenazine had a significantly better tolerability profile than tetrabenazine both before and after adjusting for patient characteristics [16]. In addition, deutetrabenazine showed a superior pharmacokinetic profile compared with tetrabenazine in healthy volunteers, providing significant benefits to patients and potentially improving adherence [15]. Furthermore, the less frequent dosing of deutetrabenazine (twice daily) versus tetrabenazine (up to 3 times daily) could contribute to better adherence, as patients taking tetrabenazine may find it challenging to take the midday dose when their caregivers may be working or otherwise unavailable. In addition, more patients in the deutetrabenazine cohort had dysphagia at baseline, which may reflect that these patients are more inclined to use a less frequent dosing regimen, thereby increasing the likelihood for them to be adherent to treatment.

Patient adherence to deutetrabenazine and tetrabenazine may also be affected by symptom severity, concomitant treatment use (e.g., antipsychotics). antidepressants and and comorbidities (e.g., depression, schizophrenia, and bipolar disease). We found that patients in the deutetrabenazine cohort had a significantly longer time between HD diagnosis and index treatment date, which could suggest that these patients were further along in their disease progression, and thus experiencing more severe symptoms. Adherence may also be influenced, in part, by physician familiarity with the drug after it has been approved. For example, a higher proportion of the deutetrabenazine cohort initiated treatment in later years (i.e., 2018 and 2019) after FDA approval in 2017. Interestingly, a higher proportion of adherent patients in the deutetrabenazine cohort initiated treatment in 2019. We speculate that physician familiarity with titration and prescribing practices contributes to this relationship. In addition, patients may have responded well to additional guidance and information from their physicians, as previous research has suggested patients may have greater adherence when treatment plans are clearly outlined [18]. This could have important impacts on the health-care system, as better adherence may in turn lead to decreased clinical and economic burden (e.g., outcomes and HCRU).

It would also be beneficial to explore how health-care access disparities between Medicare and Medicaid populations and eligibility for financial support programs contributed to adherence in this study. Recent research efforts have begun to address some of the social determinants of health among Medicare and Medicaid recipients in order to improve healthcare access and outcomes for these patients [19]. Importantly, access to specific types of healthcare providers and treatments may vary depending on patients' insurance coverage and health history. In this study, patients in the tetrabenazine cohort were more likely to have Medicaid than patients in the deutetrabenazine cohort; however, it is unknown if disparities measured in this study are entirely related to patients' insurance coverage, and further research on this topic is warranted. The distribution of health insurance plans associated with a patient's index treatment was significantly different between cohorts in the overall population and for adherent versus nonadherent patients in the deutetrabenazine cohort. Of note, no index claims for the tetrabenazine cohort were noted among those with commercial insurance. However, commercial insurance was more prevalent among nonadherent patients in the deutetrabenazine cohort, which suggests that differences in paver type may not fully explain the positive adherence trend with deutetrabenazine [20, 21]. Further research is needed to understand how the adherence to deutetrabenazine and tetrabenazine is correlated with the observed treatment patterns, and how patient characteristics at baseline might affect adherence. In addition, it would also be interesting to further investigate reasons for nonadherence that cannot be determined with certainty from retrospective claims data.

Overall, this analysis is strengthened by the use of the SHS Integrated Dataverse, which includes recent health-care data representing $\sim 90\%$ of all United States retail claims, and is representative of the United States general population in terms of age and sex. Claims databases provide information on patterns of care and clinical practice in a real-world setting.

A few potential limitations to acknowledge are that HD and comorbidities were identified using ICD-10-CM codes, which are used for administrative billing purposes. As a result, these conditions may be underestimated due to coding completeness. The SHS Integrated Dataverse does not include eligibility records, and continuous health plan enrollment was inferred using patients' claims activity. The SHS claims database is based on a large convenience sample (i.e., the sample is not random); therefore, the results may be confounded by unmeasured characteristics. The study period began in May 2017 to capture data following the FDA approval of deutetrabenazine for HD chorea treatment in April 2017; therefore, follow-up data were limited for the analysis. Due to the nature of claims data, specific reasons for treatment discontinuation in these patients were unknown. Lastly, adherence may have

been overestimated, as claims for prescription fills may not capture actual use.

CONCLUSIONS

This real-world analysis provides evidence that patients with HD taking deutetrabenazine were more adherent to treatment and had lower discontinuation rates compared with patients taking tetrabenazine. The higher adherence observed among patients receiving deutetrabenazine compared with tetrabenazine may reflect differences in dosing regimen and tolerability profiles. Additional research is warranted to explain the observed differences in adherence patterns, and to identify potential predictors of adherence between the deutetrabenazine and tetrabenazine cohorts. Health-care providers can, however, leverage the findings from this study to better understand these treatment options and aid patient populations at the greatest risk for negative treatment utilization outcomes.

ACKNOWLEDGEMENTS

Funding. This study was funded by Teva Pharmaceutical Industries Ltd., Tel Aviv, Israel. The sponsor also supported the journal's Rapid Service Fee.

Editorial Assistance. We thank Alaina Mitsch, PhD (Cello Health Communications/ MedErgy with funding from Teva Pharmaceuticals) for editorial assistance in the preparation of this manuscript.

Authorship. All named authors meet the International Committee of Medical Journal Editors (ICMJE) criteria for authorship for this article, take responsibility for the integrity of the work as a whole, and have given their approval for this version to be published.

Author Contributions. Conceptualization: All authors; Study design: Rajeev Ayyagari, Viviana Garcia-Horton, Su Zhang, Sam Leo; Data analysis: Rajeev Ayyagari, Viviana Garcia-Horton, and Su Zhang. Data interpretation: All authors. All authors commented on previous versions of the manuscript and approved the final manuscript.

Prior Presentation. These data were previously presented, in part, in abstract form at the Academy of Managed Care Pharmacy (AMCP) 2021 Virtual National Meeting; April 12–16, 2021.

Disclosures. Daniel O. Claassen reports receiving research support from the Griffin Foundation. Huntington's Disease Society of America, Michael J. Fox Foundation, National Institute of Neurological Disorders and Stroke, and National Institute on Aging; receiving pharmaceutical grant support from AbbVie, Acadia, Biogen, Bristol Myers Squibb, Cerecor, Eli Lilly, Jazz Pharmaceuticals, Lundbeck, Teva Neuroscience, Vaccinex, and Wave Life Sciences; and serving as a consultant or on an advisory board for Acadia, Adamas, Alterity, Lundbeck, Neurocrine, Teva Neuroscience, and Wave Life Sciences. Rajeev Avvagari, Viviana Garcia-Horton, and Su Zhang are employees of Analysis Group, Inc. Jessica Alexander and Sam Leo are employees of Teva Pharmaceuticals.

Compliance with Ethics Guidelines. Our study is based on de-identified data collected from the Symphony Health Solutions Integrated Dataverse, which were used with permission. Our study does not contain any experimental data with human or animal participants. This analysis was deemed exempt from institutional review board oversight and we did not obtain informed consent, as the data was delivered in a de-identified format in compliance with the Health Insurance Portability and Accountability Act of 1996 and its implementing regulations (HIPAA).

Data Availability. The datasets generated during and/or analyzed during the current study are not publicly available due to the fact that the data are available from Symphony Health Solutions, but restrictions apply to the availability of these data, which were used

under license for the current study. Data at the aggregate level are however available from the authors upon reasonable request and with permission of Symphony Health Solutions.

Open Access. This article is licensed under a Creative Commons Attribution-NonCommercial 4.0 International License, which permits any non-commercial use, sharing, adaptation, distribution and reproduction in any medium or format, as long as you give appropriate credit to the original author(s) and the source, provide a link to the Creative Commons licence, and indicate if changes were made. The images or other third party material in this article are included in the article's Creative Commons licence, unless indicated otherwise in a credit line to the material. If material is not included in the article's Creative Commons licence and your intended use is not permitted by statutory regulation or exceeds the permitted use, you will need to obtain permission directly from the copyright holder. To view a copy of this licence, visit http://creativecommons.org/licenses/bync/4.0/.

REFERENCES

- 1. Pringsheim T, Wiltshire K, Day L, Dykeman J, Steeves T, Jette N. The incidence and prevalence of Huntington's disease: a systematic review and meta-analysis. Mov Disord. 2012;27:1083–91.
- Reiner A, Dragatsis I, Dietrich P. Genetics and neuropathology of Huntington's disease. Int Rev Neurobiol. 2011;98:325–72.
- 3. Burgunder JM, Guttman M, Perlman S, Goodman N, van Kammen DP, Goodman L. An international survey-based algorithm for the pharmacologic treatment of chorea in Huntington's disease. PLoS Curr. 2011;3:RRN1260.
- 4. Thorley EM, Iyer RG, Wicks P, et al. Understanding how chorea affects health-related quality of life in Huntington disease: an online survey of patients and caregivers in the United States. Patient. 2018;11:547–59.
- Kumar A, Kumar Singh S, Kumar V, Kumar D, Agarwal S, Rana MK. Huntington's disease: an update of therapeutic strategies. Gene. 2015;556: 91–7.

- 6. XENAZINE[®] (tetrabenazine) [package insert]. Fontaine-les-Dijon: Recipharm Fontaine SAS; 2017.
- 7. Austedo[®] (deutetrabenazine) tablets [prescribing information]. Parsippany: Teva Pharmaceuticals USA, Inc.; 2020.
- 8. Shao L, Hewitt MC. The kinetic isotope effect in the search for deuterated drugs. Drug News Perspect. 2010;23:398–404.
- 9. Timmins GS. Deuterated drugs: where are we now? Expert Opin Ther Pat. 2014;24:1067–75.
- 10. Klein PD, Klein ER. Stable isotopes: origins and safety. J Clin Pharmacol. 1986;26:378–82.
- 11. Jankovic J, Jimenez-Shahed J, Budman C, et al. Deutetrabenazine in tics associated with Tourette syndrome. Tremor Other Hyperkinet Mov (N Y). 2016;6:422.
- 12. Stahl SM. Comparing pharmacologic mechanism of action for the vesicular monoamine transporter 2 (VMAT2) inhibitors valbenazine and deutetrabenazine in treating tardive dyskinesia: does one have advantages over the other? CNS Spectr. 2018;23:239–47.
- 13. Dean M, Sung VW. Review of deutetrabenazine: a novel treatment for chorea associated with Huntington's disease. Drug Des Dev Ther. 2018;12: 313–9.
- 14. Cummings MA, Proctor GJ, Stahl SM. Deuterium tetrabenazine for tardive dyskinesia. Clin Schizophr Relat Psychoses. 2018;11:214–20.
- 15. Schneider F, Bradbury M, Baillie TA, et al. Pharmacokinetic and metabolic profile of deutetrabenazine (TEV-50717) compared with tetrabenazine in healthy volunteers. Clin Transl Sci. 2020;13:707–17.
- 16. Claassen DO, Carroll B, De Boer LM, et al. Indirect tolerability comparison of deutetrabenazine and tetrabenazine for Huntington disease. J Clin Mov Disord. 2017;4:3.
- 17. Symphony Health. IDV[®] fact sheet 2020. https:// symphonyhealth.prahs.com/insights/idv-factsheet. Accessed August 27, 2021.
- Roebuck MC, Liberman JN, Gemmill-Toyama M, Brennan TA. Medication adherence leads to lower health care use and costs despite increased drug spending. Health Aff (Millwood). 2011;30:91–9.
- 19. Hoffman C, Paradise J. Health insurance and access to health care in the United States. Ann N Y Acad Sci. 2008;1136:149–60.

- 20. Aetna. Covered and non-covered drugs: drugs not covered—and their covered alternatives. 2020 advanced control plan—Aetna formulary exclusions drug list; 2020. http://www.aetna.com/individuals-families/document-library/jan20-exclusion-drug-list.pdf. Accessed August 27, 2021.
- 21. Express Scripts. 2019 Express Scripts national preferred formulary for Missouri consolidated health care plan; 2019. https://www.express-scripts.com/ art/pdf/MH3A-formulary.pdf. Accessed August 27, 2021.