### **ORIGINAL RESEARCH**



# Emergency department resource optimisation for improved performance: a review

Kazi Badrul Ahsan<sup>1</sup> · M. R. Alam<sup>1</sup> · Doug Gordon Morel<sup>1</sup> · M. A. Karim<sup>1</sup>

Received: 29 July 2019 / Accepted: 15 November 2019 / Published online: 27 November 2019 © The Author(s) 2019

#### Abstract

Emergency departments (EDs) have been becoming increasingly congested due to the combined impacts of growing demand, access block and increased clinical capability of the EDs. This congestion has known to have adverse impacts on the performance of the healthcare services. Attempts to overcome with this challenge have focussed largely on the demand management and the application of system wide process targets such as the "four-hour rule" intended to deal with access blocks. In addition, EDs have introduced various strategies such as "fast tracking", "enhanced triage" and new models of care such as introducing nurse practitioners aimed at improving throughput. However, most of these practices require additional resources. Some researchers attempted to optimise the resources using various optimisation models to ensure best utilisation of resources to improve patient flow. However, not all modelling approaches are suitable for all situations and there is no critical review of optimisation models used in hospital EDs. The aim of this article is to review various analytical models utilised to optimise ED resources for improved patient flow and highlight benefits and limitations of these models. A range of modelling techniques including agent-based modelling and simulation, discrete-event simulation, queuing models, simulation optimisation and mathematical modelling have been reviewed. The analysis revealed that every modelling approach and optimisation technique has some advantages and disadvantages and their application is also guided by the objectives. The complexity, interrelationships and variability of ED-related variables make the application of standard modelling techniques difficult. However, these models can be used to identify sources of flow obstruction and to identify areas where investments in additional resources are likely to have most benefit.

Keywords Optimisation · Emergency departments · Patient flow · Simulation · DES · ABMS

#### Introduction

Adequate health care is a basic need for every citizen of a country, and emergency department is a critical part of the hospitals. Therefore, a separate ED is usually designed in most of the hospitals to provide the necessary emergency care to the patients in need. As the population increases, the demand of emergency care also increases in almost every country of the world (Derlet 2002). Sometimes, many non-emergency patients turn up into the EDs mainly due to the lack of primary healthcare services and lack of proper

Hospital emergency departments (EDs) are very complex systems consisting of high capital intensive but limited resources such as beds, physicians, nurses, laboratories and imaging facilities. The stochastic nature of most of these resources has made the system more complex and volatile (Abo-Hamad 2011). Due to the limitation of these resources,





awareness of the purpose of emergency services (Al Owad et al. 2014). As a result, the EDs are getting busier day by day (Lowthian et al. 2011). On the other hand, these EDs are on constant pressure due to the budget constraints and additional regulations from governments. Healthcare sector in every country is very sensitive, and it plays an important role in national politics. So, any deviation from the desired healthcare service may create additional pressure on the healthcare professionals. Considering all these issues, the EDs are constantly trying to improve their services and so optimisation of the ED resources is one of the efficient ways to achieve that goal.

<sup>☑</sup> M. A. Karim azharul.karim@qut.edu.au

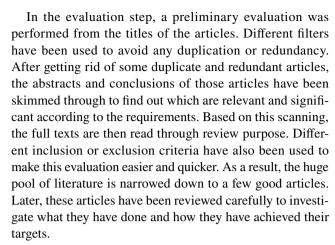
School of Chemistry, Physics and Mechanical Engineering, Science and Engineering Faculty, Queensland University of Technology, 2 George Street, Brisbane, QLD 4000, Australia

most EDs are facing the problem of overcrowding of patients and long waiting times (Moskop et al. 2009). The overflow of patients affects not only the ED performance but also the patients' satisfaction and quality of care (Ahsan et al. 2019; Pines et al. 2008). But due to lack of proper integration of resources and the management of those resources, the EDs may fail to deliver the desired service to the patients (Al Owad et al. 2018; Daldoul et al. 2015). As EDs are designed to serve the patients who need immediate care and treatment, the failure may mean to leave the patients' lives in danger. Therefore, to improve the patient flow as well as to minimise the overcrowding and delays in the EDs, researchers from different areas have been working for long and some researchers recommend optimisation of the resources as a good option to solve this problem (Uriarte et al. 2015). Optimised utilisation of necessary resources is vital to achieve the desired service level.

This paper is aimed to review and systematically discuss the relevant articles which attempted to optimise ED resources for the improvement of patient flow. This review focuses on the ED resources considered in optimisation and the methods applied in the optimisation studies. From this judgemental discussion, strengths and weaknesses of the optimisation models are revealed in this paper. It is expected that this paper would help the researchers in the healthcare industries by providing an understanding of optimisation of ED resources as well as selection of right optimisation model for particular ED problems. Moreover, the researchers and the healthcare professionals will also be benefitted by having a guideline for future works.

# Methodology

It is essential to perform the review process in a comprehensive and systematic way. Therefore, to prepare this review, a number of steps have been followed which are important to make the review task efficient and comprehensive. In the first step, several searching techniques and databases have been used to find some relevant literature. This searching has been performed in a scholarly search engine and in some specific databases. The databases searched here are mainly Scopus, ABI/Inform and Web of Science, because majority of the articles relevant to the focused area are available in these databases. To search some other articles, Google Scholar has been also utilised to facilitate the searching task. By using appropriate keywords such as "emergency department", "resource optimisation", "model", "simulation" and "performance" and different searching tools, a large pool of literature has been obtained. But from this collection, only a few papers were found to be relevant to this focused area. Therefore, it is needed to proceed with the second step, which is the evaluation of these articles.



The overall database searching and screening process is presented in Fig. 1. This figure clearly shows the step-by-step process of searching the papers and the elimination of irrelevant articles from the search results. After having an appropriate collection of articles, these have been studied, analysed, compared and summarised.

In this review paper, a total of 64 important articles were reviewed and cited which were published mostly in various highly reputed journals and covered original research works and some case studies. Among these 64 articles, it was found that approximately 42% of the studies related to ED resource optimisation were conducted in Europe, mainly in UK, France, Spain and Sweden. A large number of studies were performed in Australia and North America, and the remaining were conducted in Asia. Out of 64 articles, 51 were journal articles, nine conference proceedings, two of these and two books (Table 1). Among the journal papers, most (31+12=43) were high-quality Q1 (first quartile in the field) or Q1 papers (Table 2). Only nine papers are Q3, Q4 and non-ranked papers.

In terms of publication area, 44% articles reviewed here were published in emergency- and healthcare-related journals, 22% were published in various simulation journals and conference proceedings and the remaining were from operations research, production management, business management and some other multidisciplinary journals. However, majority of these optimisation works were performed by the researchers form engineering or mathematical background. It is interesting that although ED problem is a healthcare research, the number of healthcare professionals involved was not significant.

## **Problems in emergency departments**

The healthcare industries face numerous challenges, and one of the most crucial areas is the EDs of hospitals. Major problems in ED are patient overcrowding, lack of resources, lack of right skill sets and training, inadequate





Fig. 1 Database searching and screening results

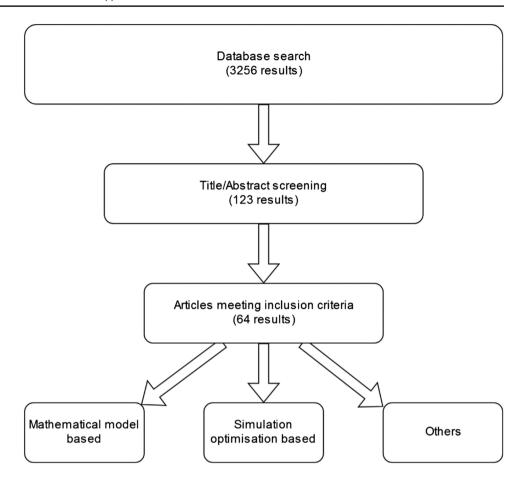


Table 1 Publication category

Publication category	No. of papers
Journal	51
Conference proceedings	9
Thesis	2
Book	2
Total	64

Table 2 Journal quality

Journal ranking	No. of papers
Q1	31
Q2	12
Q3	2
Q4	1
N/A	5
Total	51

equipment, inefficient processes and delays in attending to patients (McHugh et al. 2011; Oddoye et al. 2009). Thus, EDs are possibly considered as most challenged parts of the healthcare system. Moreover, the number of elderly

patients has been increasing day by day in the emergency departments. They need to get admitted more frequently, and they consume more resources as compared to the young patients. Though EDs are usually designed for all types of patients, the presence of increased elderly patients affects the average length of stay (LOS) (Fishman et al. 2018; Salvi et al. 2007).

Therefore, detailed studies are essential to understand and deal with long waiting time problem as well as to overcome the access block in any healthcare organisation.

The overcrowding in ED is a major barrier for providing on time emergency care, and therefore, the elimination or minimisation of ED overcrowding is a big concern and is a great challenge for emergency health services. Asplin et al. (2003) developed an "input—throughput—output" model, as shown in Fig. 2, to investigate how the receiving, treatment and discharge of ED patients are performed. This model has divided the total system into three different areas—input, throughput and output. The input segment shows the sources of incoming patients into the system; the throughput segment depicts the steps involved in the treatment process; and finally, the output segment shows different discharge patterns. This model helps in understanding the approaches of dealing with incoming and outgoing patients through ED.





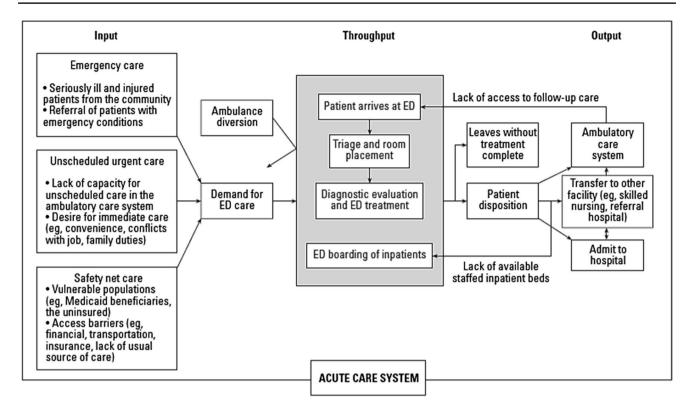


Fig. 2 Input-throughput-output conceptual model of ED crowding (Asplin et al. 2003)

Various reasons for delays in the ED, such as high patient inflow; long medical diagnostics and examination periods; fewer beds; overcrowding; and a lack of medically trained personnel, nurses, and attendants, have been reported in the literature (Arkun et al. 2010). The discrepancy between available funding and increasing demand for resources due to the rise in patient numbers also causes delays in EDs, which also affects the quality of care. To overcome these problems, resource optimisation is an excellent approach by which an efficient system can be achieved (Cabrera et al. 2012b).

Any patient arriving in an ED needs to go through the triage system to ensure that the patient can get required level and quality of care based on severity of the condition and the resources available in ED. The triage systems also assist the treatment, necessary documentation and appropriate communication (FitzGerald et al. 2010). It is essential to practice effective triage system to reduce any delay and ED crowding. After finishing the initial treatment in the ED, an overcrowding may also occur in the discharge segment resulting in development of access blocks. The causes of ED patients admitting in the hospital and the subsequent processes in the ED are the areas of importance for immediate research (Toloo et al. 2011). Hence, from arrival to discharge, in every stage, the proper combination and utilisation of the required resources can result in the desired level of

performance. Every ED patient goes through several steps and the performance of every step in the process is influenced by both human and non-human resources. In addition, the patient flow is also affected by the procedures involved in the system and also the efficiency and skills of the resources.

## Modelling approaches for ED optimisation

To maximise the overall performance of an ED with available resources, the optimisation of these resources is essential. Different approaches are used to model ED services, and several techniques are used for desired optimisation. Abo-Hamad (2011) developed an optimisation-based framework for a complex business process in an Irish hospital and showed a major decrease in patients' length of stay (LOS) while increasing the staff utilisation. Due to the high uncertainty and variability in demand of healthcare service, a balanced scorecard (a strategic management tool) and simulation-integrated framework were suggested to be used by the decision-makers for optimising staff schedules in order to improve ED performances. They also developed a map for optimisation techniques, which is shown in Fig. 3, representing different techniques to be used for optimisation. They divided the optimisation techniques into two major groups—direct search methods and mathematical





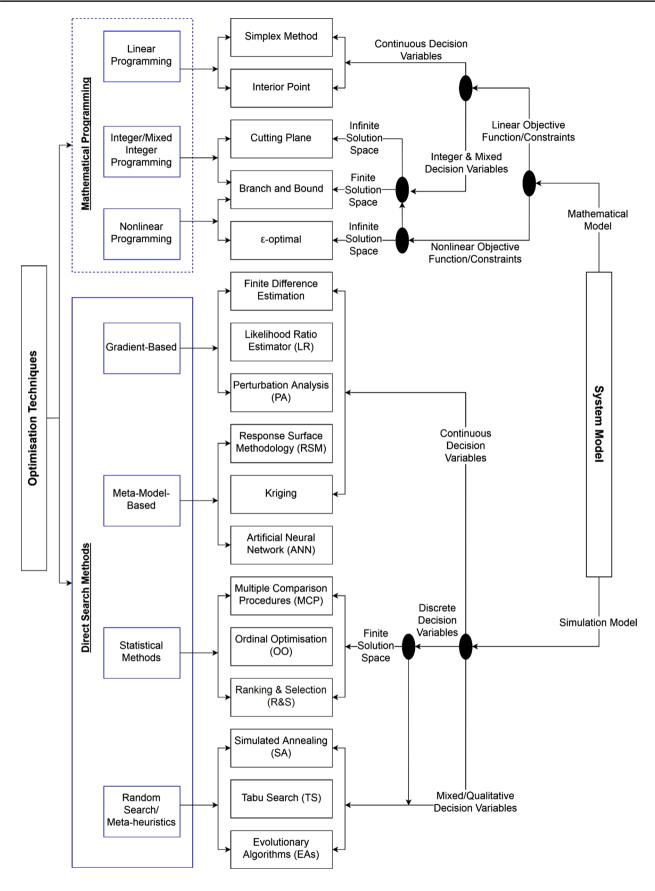


Fig. 3 Optimisation technique map (OTM) (Abo-Hamad 2011)



programming. In their map, four types of methods were considered—(1) direct search such as gradient-based method, (2) meta-model-based, (3) statistical methods and (4) random search methods. On the other hand, linear programming, integer or mixed-integer linear programming and nonlinear programming were grouped under mathematical programming. Every method can utilise various algorithms, analysis approaches and the decision variables, and the solution space may vary for each method.

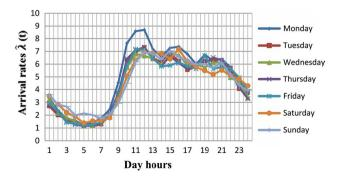
In the following subsections, major modelling approaches used for ED optimisation have been critically reviewed and their findings and advantages and limitations are analysed.

### **Discrete-event simulation**

A discrete-event simulation (DES) is generally used for modelling the operation of a system, which is considered as discrete in nature over time. Every event takes place at a specific instance in time, and a state change is marked in that system. It is assumed that there will be no change in the system in between the events and therefore the simulation is able to jump directly in time from one event to the next one.

Ghanes et al. (2014) proposed a discrete-event simulation (DES) model for understanding the ED system behaviour and improving the ED performances. They adopted a simulation-based optimisation algorithm for minimising the average LOS with a limited budget. In their model, the arrivals were assumed to follow a non-homogenous Poisson distribution which is fairly typical in majority of EDs around the world. Monday is considered as the busiest day, and most of the ED presentations are observed between 10 am and 10 pm for any day. They modelled the arrivals by considering the average arrival rate ( $\lambda_t$ ) for each hour of a day, which is shown in Fig. 4. To validate the model, they compared the output with historical data, which were judged by experts.

Their stochastic model which was solved by simulation optimisation yielded a choice of 10% increase in staffing budget resulting 33% reduction of the average LOS. This ED model can be very helpful in configuring the ED staff.



**Fig. 4** Estimated hourly patients' arrival rate  $(\lambda_l)$  per day (Ghanes et al. 2014)





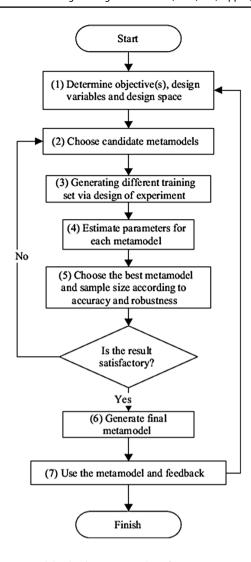
The sensitivity analysis may help the decision-makers to have a better insight on the relationship between the budget change and system performance. However, they considered routing probabilities and ED processing times as a function of patients' severity which may vary according to the patients' ages or the medical conditions.

To avoid model complexity and requirement of large amount of data collection, Ceglowski et al. (2007) described a unique approach of simulation by combining data mining with the discrete-event simulation. They used descriptive statistics combined with parametric and non-parametric methods to provide a non-intuitive grouping of variables in the data set. They reformulated the ED simulation problem by changing the focus from LOS reduction to treatment support where data mining helped in grouping the patients by treatment similarity. They proposed some adjustments in bed-changing staff to reduce the ED-toward transfer times which will eventually help in better utilisation of ED beds. However, this model considered the ED staffing as a main focus ignoring other non-human resources.

Uriarte et al. (2015) used DES with simulation-based multi-objective optimisation (SMO) technique. They simulated mainly the patients, wards and beds, resident and intern physicians, the receptionist, triage nurses, ambulance nurses and registered nurses (RNs), laboratory and X-ray staff in order to find the best ED configuration to reach the desired level of time to first meeting with doctor (TMD) and LOS. In addition, they minimised the number of physicians and beds and the several processing times for physicians by using a robust algorithm, namely non-dominated sorted genetic algorithm (NSGA-II). The number of nurses and their working procedure were not taken into consideration, which is a major weakness of the model. Moreover, this research mainly focuses on the simulation human resources without considering non-human resources and the real-world ED factors which are relevant to resource optimisation.

Zeinali et al. (2015) developed a DES model with an appropriate meta-model to support the decision-making in the ED. This model acts as a decision support system (DSS) by helping in optimisation of receptionist staff, nurses, resident doctors and beds. Their meta-model selection process is depicted in Fig. 5. They analysed response surface methods, radial basis functions and neural networks as candidate meta-models.

Zeinali et al. (2015) also proposed a meta-model-based DSS, which is shown in Fig. 6, and this is a useful tool for different strategic planning and operational management procedures. Their proposed model may help in minimising the total average waiting times of patients. They claim that in the experimental study, they obtained about 48% reduction of total waiting time. However, not much detail was provided about the model and experimental procedures.



**Fig. 5** Meta-model selection process chart for ED resource optimisation (Zeinali et al. 2015)

Some studies aimed at optimising patient flow in EDs while minimising associated costs (Memari et al. 2016; Ahalt et al. 2018). Memari et al. (2016) combined DES with queuing theory to develop the model. Eventually, a modified genetic algorithm was developed to optimise different stages of the ED.

DES is one of the most widely used approaches to study and analyse EDs, and due to its efficiency and appropriateness, different simulation packages for EDs are developed based on this modelling concept. However, DES models mostly targeted human resources in the optimisations and therefore application of this method will be difficult and time-consuming where more resources are involved. Therefore, selection of this model is dependent on the requirements and situations of the system.

## Agent-based modelling and simulation (ABMS)

Agent-based models (ABM) are generally used to simulate the actions and interactions of independent agents, such as people, groups and organisations, to evaluate their impacts on system. Several research works have been found in the literature which applied ABMS in ED. Cabrera et al. (2012a) presented an ABMS to design a DSS for ED performance improvement. They mainly tried to optimise the ED staff, such as doctors, triage nurse and admission staff considering the problem as a multi-dimensional and multi-objective. They used **NetLogo** programmable modelling environment for simulating natural and social phenomena and proposed a new index to minimise the LOS of ED patients.

Ajmi et al. (2019) developed an orchestration architecture that simulates the patient's pathway workflow in real time. A multi-agent system through dynamic optimisation was used to confirm the coordination between the medical staff to improve the patient care. They considered three performance indicators, namely the remaining patient care load (RPCL) for estimating what remains in care within the complete patient care process, the cumulative waiting time (CWT) and the LOS in their model. Yousefi and Yousefi (2019) performed a similar investigation to ensure the appropriate staff allocation in ED to minimise the "door-to-doctor" time considering the capacity and budget constraint. Cabrera et al. (2012a) also applied an ABMS to develop a DSS for the ED operation aiming to help the ED managers in developing strategies and management guidelines in order to decrease patients' waiting time and to improve patient throughput (Cabrera et al. 2011, 2012b). A significant improvement was reported though the optimisation was limited to staff only. Some limitations were observed including the dropping off execution speed if the number of agents is large in ABMS while analysing a complex system. Though human resource is the most important resource in every ED, there are many non-human resources which significantly affect the ED patient flow, which were neglected in these studies.

## **Mathematical modelling**

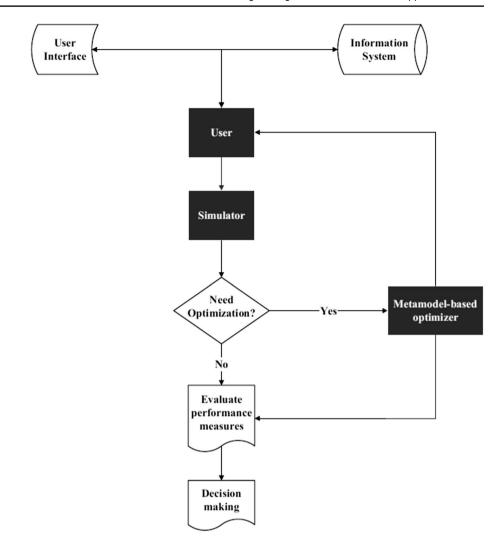
As healthcare system is integrated with many functional units and parts, there is an increased demand for modelling methods that account for patient care pathways and interactions between patients and their environment (Lim et al. 2012). For example, an evaluation of a computed tomography (CT) scanner in accurate diagnosis resulted in huge demand for these equipments in hospitals. Any modelling approach, therefore, needs to consider the current and increased demand of these machines and how that may affect service in other areas of the hospital.

Systems analysis techniques have been developed over decades in the operations research and industrial engineering





**Fig. 6** Meta-model-based decision support system (Zeinali et al. 2015)



fields. Under systems analysis, mathematical modelling techniques involve describing a system or process from the real world using a set of variables and equations. These models have been identified for use in health technology assessment, mainly because they allow decision-makers to simulate hypothetical scenarios without making actual changes to the system. Such models enable the analysis of "what-if scenarios" and provide the opportunity to identify optimised solutions under constraints (e.g. resources, budget, and benchmarks). Measures of systems behaviour include waiting time, throughput and resource utilisation where waiting times are of particular interest due to the pressure from the public to receive timely care.

Lim et al. (2012) tried to optimise the number of human and material resources of ED and proposed a mixed-integer linear programming (MILP) method that minimises the number of waiting patients. They simultaneously considered four patients' queue. To solve this model, they use the solver ILOG CPLEX Optimisation Studio. The programme has been tested on a set of instances. Numerical results show

that the number of waiting patients can be decreased by optimising the number of the human and material resources (Daldoul et al. 2015; Jafari and Salmasi 2015).

As ED is considered as a complex system with limited resources and arbitrary demands, researchers tried to optimise both the human and non-human resources by using mathematical programming. Daldoul et al. (2015) proposed a mixed-integer linear programming (MILP) to minimise the number of patients waiting. They considered four individual queues of ED patients simultaneously—two assessment queues of patients before and after having preliminary examination by physicians, one queue after seen by nurse, and the fourth one waiting for beds. Their programming suggested a decrease in the number of patients waiting due to the optimisation of resources. However, they did not consideration also ignored the complex relationship between the resources in ED operations.

Kwak and Lee (1997) utilised a linear goal programming model to direct decision-making of staff scheduling in a





hospital. Goal programming was applied with the assistance of computer program to find out a satisfactory solution to human resource scheduling problem. That study involved 36 variables and 14 constraints, and the goal programming model helped in identifying the solution in an efficient way. Similar investigations were also performed by Svirsko et al. (2019) and Mohammadian et al. (2019). However, complexity of these models may discourage the healthcare professionals to use this in ED staff scheduling situation. Moreover, their study was limited to staff scheduling only, whereas every healthcare system, especially the EDs, is comprised of lots of valuable non-human resources which require proper utilisation.

Some mathematical models are also developed for medical diagnosis in the ED. Selker et al. (1995) used logistic regression, classification trees and neural networks to predict usage of medical devices. This model can provide outstanding performance and help in making some clinical decisions and also to develop policy. Though mathematical modelling can simplify a complex situation, sometimes it is difficult to integrate all the aspects of the real problems in the developed model. Adequate knowledge and relevant experience are highly needed to the successful utilisation of mathematical models.

## **Queuing model**

Queuing models are different types of mathematical models which are mainly used to predict the queue lengths and waiting time. Omar et al. (2015) focused on human resources of an ED and tried to find out a best mix of service quality and working conditions. They worked with the staff scheduling to optimise the shift among staff and to decrease patients' waiting times. By approximating the appropriate waiting times of patients, they proposed a stochastic mixed-integer programming model and solved the model using a sample average approximation (SAA) approach. They also performed the numerical experiments by using the data from a French hospital for comparing various staff scheduling strategies (Omar et al. 2015). Their model delivered effective scheduling solutions for ED staff. The validity of assumptions and robustness of solutions were positively verified by a discrete-event simulation model. However, they approximated the patients' service times with exponential distribution which are usually not the case in real-life situations.

Hu et al. (2018) and Zhang et al. (2019) also utilised queuing theory to model the ED patient flow. They developed some priority criteria by which the patients will be served in the ED. They focused mainly on the application of queuing theory in simulation model to develop the realistic ED patients flow pattern. It was observed from their studies that this priority helps in managing non-emergency patients. However, the overall improvement in patient flow

for all other patients was not that significant. Wiler et al. (2013) and Vass and Szabo (2015) worked with queuing models to solve the waiting time problems in the ED and also to decrease the number of patients left without being seen (LWBS). This model has been widely used as an integral part of other simulation models, but as a standalone tool, this model is not always effective.

## **Simulation optimisation**

Several simulation optimisation approaches have been used to solve ED problems. Ibrahim et al. (2015) proposed a simulation optimisation model framework for studying ED operations and problems and finding out their solutions. It is expected that integrating simulation with optimisation can aid the management in decision-making process about resource allocation. Ambulance diversion (AD) was reported as a critical issue to have potential damaging impact on lengthy transport. Ramirez-Nafarrate et al. (2011) proposed a simulation optimisation approach for identifying suitable parameters of ambulance diversion, and a significant improvement was observed in patient flow in the overall system. However, the outcome of the model depends on the ambulance diversion policy applied to a particular ED and also on the destination policy which is associated with the diversion strategy.

Ahmed and Alkhamis (2009) utilised a simulation model for designing an optimised decision support tool for a government hospital ED in Kuwait. They tried to estimate the effect of number of staff at various levels on efficiency of service. According to their results, with the existing hospital resources, the simulation optimisation model provided optimal staff distribution resulting in 28% improvement of patient throughput and 40% decrease in patients' waiting time. Their optimisation model was limited to the staffing of the ED only as other resources were not considered.

A data-integrated simulation-based optimisation for engaging nurses to admit patients has been found in other studies (Sundaramoorthi et al. 2010; Wong et al. 2014; Stefanini et al. 2018). A heuristic policy has been used for assigning new admission to the nurse and a partially optimised policy for minimising the variation of workload among nurses during the whole shift.

Diefenbach and Kozan (2011) and Chen and Wang (2016) analysed the patient flow in ED and optimised the patient flow using simulation optimisation. The performance of the ED was improved substantially by balancing the utilisation of doctors, treatment areas and critical bed levels. They utilised several operations research tools to analyse and solve the problem. Their simulation results show a substantial improvement of ED performance by optimising a number of parameters.



Weng et al. (2011), Feng et al. (2015) and Rabbani et al. (2018) developed models to determine an optimal use of ED resources considering actual situation of waiting times and system times of ED patients. It was reported that significant improvement was made in LOS by using their simulation optimisation. Similar simulation models were developed other researchers using multi-criteria decision-making (MCDM) method to evaluate the ED performance (Abo-Hamad and Arisha 2013; Hsieh et al. 2018; Eskandari et al. 2011; Kuo et al. 2016; Peck and Kim 2010; Yeh and Lin 2007). Some of the simulation models were developed based on the data available from the hospital systems; however, the real-life applications of those models are quite difficult due to some complexity of the data processing.

A comparative summary of some of the important papers reviewed in terms of the findings and advantages/limitations is given in Table 3 for easy understanding.

# **Emergency department efficiency**

ED patient care efficiency is a vital factor for the quality of care as well as performance of the healthcare system. Many research works have been conducted to address ED patient care efficiency. Kyriacou et al. (1999) aimed in calculating the time intervals in the main ED patient care in order to identify the underperforming areas and their effect on ED. They also targeted to measure the impact of inpatient bed availability on patient flow and to quantitatively measure the impact of administrative interventions.

Zhao et al. (2015) used design of experiments (DOE) in simulation modelling and developed an approach to detect bottleneck of the system. They studied an ED for their modelling and successfully detected the bottleneck with an efficient time-saving way. They also utilised benchmarking with the DOE to get better results and showed the patient flow improvement. Kuo et al. (2016) presented a case study to analyse ED patient flow by using simulation. They built a simulation model by using ARENA, discrete-event simulation software, to explain the main activities in ED. They proposed a simulation optimisation approach, integrated with meta-heuristics, to get a better estimation of parameters. This simulation model helped in evaluating the effect of probable variations to the system by considering different circumstances.

Joubert et al. (2015), De Freitas et al. (2018) and Oyedokun et al. (2019) introduced lean manufacturing concept in health care and discussed the effect of employing a physician in triage to improve the ED efficiency. They showed that triage physicians influence "low-severity" patients LOS significantly but they do not affect acute patients.

The efficiency of ED depends not only on the ED operations itself, it is also related to the entire hospital

management systems. The successful development of ED optimisation model can improve the ED efficiency, but all the activities responsible in delaying the ED services need to be identified and considered properly.

### **Discussion**

As there is no evidence of any article on the review of the literature on optimisation of ED resources has been reported, this paper should be a valuable source for the researchers in the relevant field. From this review, it is found that there are several methods available to optimise the ED resources including mathematical modelling, discrete-event simulation, agent-based modelling, genetic algorithm-based optimisation and so on. Each method has its own advantages and limitations, and different methods are suitable for different problem scenarios.

It is found that DES model has been used for improving the ED performance by optimising the ED resources such as number of physicians, nurses, beds and other staff. The performance is characterised by ED LOS or waiting time or cost. To solve the optimisation problem, different algorithms have been used including genetic algorithm. Sometimes, DES model is combined with other methods to get better result such as data mining or any meta-model to use as DSS tool (Ceglowski et al. 2007; Ghanes et al. 2014; Memari et al. 2016; Uriarte et al. 2015; Zeinali et al. 2015). On the other hand, ABMS is mainly used for developing a DSS tool by optimising the human resources. It is also a popular method for its cost-benefit and time advantage (Cabrera et al. 2011, 2012a, b).

Different mathematical models such as queuing theory can be used based on the system requirements. The selection of appropriate mathematics and solution approach will influence the accuracy of the result.

There is no single model which considered all the human and non-human resources, and it is not always feasible to bring everything under consideration. Therefore, it is very important to recognise first which resources are critical for required service performance and how much impact those resources may contribute in achieving the target performance.

It can be noticed that some hospitals cannot perform according to their resource strengths and the same over-crowding and longer waiting times may result only because of lack of optimum use of available resources. In those cases, implementation of lean philosophy can assist in eliminating wastes by avoiding non-value-added activities and the successful implementation of lean concept requires successful identification of sources of wastes and appropriate lean tool uses (Dickson et al. 2009; Rutman et al. 2015). Therefore, while optimising ED resources, it is also important





jor articles	
nmary of some ma	
Table 3 Sun	

Study	Year	Year Modelling approach	Resources considered	Geo-	Findings	Comments/limitations
,		;		graphical location		
Ghanes et al. (2014)	2014	DES	Doctors and nurses	France	10% increase in current staffing budget reduces the average LOS by 33%	The model was developed for some human resources only and aimed for LOS improvement
Uriarte et al. (2015)	2015	DES	Doctors and beds	Sweden	Patients' waiting time to meet a physician reduced by 30-min and 50-min reduction in LOS	Nursing activities were ignored
Zeinali et al. (2015)	2015	DES	Receptionists, nurses, doctors and beds	Iran	The total average waiting times of patients decreased by 48% with the meta-model-based optimisation	Developed only for the Chest Pain Unit, not the whole ED
Memari et al. (2016)	2016 DES		Doctors and nurses	USA	Queuing model is faster and easier for simple ED, whereas DES is more suitable for comparatively complex ED.	Compared only the effects of the optimisation on ED performance by simulating simple to complex situations. However, no real data were utilised
Cabrera et al. (2012b)	2012	ABMS	Doctors, triage nurses and admission personnel	Spain	Proposed an index to reduce the LOS in ED	Based on the human resources only, no specific result was shown
Daldoul et al. (2015)	2015	2015 Mathematical modelling	Doctors, nurses and beds	Tunisia	Proposed a mixed-integer linear programming to optimise the number of doctors, nurses and beds so that the number of patients waiting in ED can be minimised	Uncertainties with the arrival of patients were ignored
Omar et al. (2015)	2015	2015 Queuing model	Doctors and nurses	France	Proposed a stochastic mixed-integer programming to optimise the scheduling of doctors and nurses and showed the number of patients at the different time of the day with the varying staff	Limited to staff scheduling
Ahmed and Alkhamis (2009) 2009	2009	Simulation optimisation	Doctors, lab technicians and nurses	Kuwait	Presented an optimised staffing level to improve the patient throughput by 28% and to reduce the patients' waiting time by 40%	Limited to staffing only
Diefenbach (2010)	2010	2010 Simulation optimisation	Doctors and beds	Australia	The number of doctors and beds is not synchronised, and by swapping the doctors from one shift to another, the performance can be increased by 60%. Moreover, the overflow beds can be opened based on the number of patients waiting	Nursing staff were not taken into consideration for modelling
Chen and Wang (2016)	2016	2016 Simulation optimisation	Doctors, nurses, X-ray machines, CT scanners, laboratories, beds	Taiwan	The proposed integrated algorithm helps in identifying the allocation of resources with the minimisation of average LOS	The utilisation of resources was not described accordingly





to consider lean philosophy so that the optimised ED solution can ensure the maximised utilisation of all the available resources.

It is noteworthy to mention that every ED is different in terms of the target patients, available resources and management practices. However, the major operational functions of most of the EDs are almost similar. So, the optimisation of resources may help every ED to provide the best service and to ensure the best utilisation of resources. The papers reviewed in this paper demonstrate how the ED resources can be optimised using different methods and it is understandable that not all the methods are appropriate for every ED. The selection of ED resources which need to be optimised and method which can be used for optimisation are critical, and this paper will guide in determining the appropriate optimisation approach.

In summary, optimisation of ED resources is highly beneficial for the improvement of ED performance and its patient flow. However, all the research found in the literature attempted to optimise some of the resources only. For example, most researches considered the human resources only in their optimisation and some others considered the non-human resources including the number of beds, imaging equipment, etc. To get an efficient optimisation outcome, entire range of resources needs to be studied and prioritised. Future studies with better modelling approaches and competent optimisation techniques with faster solving procedures are needed.

## **Conclusion and future research direction**

The necessity of ED resource optimisation has been realised by the ED professionals, but lack of adequate knowledge on appropriate optimisation techniques may act as a barrier in utilisation these techniques. For every emergency department, the performance is measured by a number of indicators and the patient flow is directly related to these indicators. Therefore, many investigations have been conducted in the healthcare systems by utilising various operations research tools and operations management strategies. Every technique has its own strengths and weaknesses, and this paper attempted to extract these by critically reviewing them. The reviewed literature in this paper demonstrates how different approaches are applied to improve the ED performance by optimising both the human and non-human resources.

Successful implementation of ED resource optimisation techniques relies on the consideration of the appropriate decision variables and resource constraints. Due to the ineffective application of optimisation tool, the desirable outcomes might not be achieved. Therefore, while optimising the ED resources, it is highly needed to identify the decision

variables carefully and develop the model appropriately so that the objective can be reasonably achieved. Moreover, lean philosophy can be incorporated in future studies so that the optimised result can be adopted in a waste-free system.

Existing studies reveal that various optimisation techniques were used to improve the ED performance. However, most studies primarily considered human resources in their optimisation and therefore non-human resources are largely ignored. These non-human resources significantly affect ED and other hospital services and therefore must be adequately considered in any modelling. Impact of adopting new technology and equipment (e.g. tomography sensors) has not been considered in any of these studies, which is a critical miss out in these studies. Therefore, further studies are required overcome these limitations and take a holistic approach. Also future studies can consider integrating lean philosophy in the optimisation process to facilitate removing wastes before resource optimisation. Though this paper mainly has discussed the analytical and tactical aspects of various optimisation models, the financial implication has not been adequately reviewed.

This paper will help the researchers in selecting the right optimisation approach for their desired goals and in predicting the results.

**Acknowledgements** The authors are honestly grateful to the Queensland University of Technology, Australia, for supporting the research by organising QUT Postgraduate Research Award (QUTPRA) and HDR tuition fee sponsorship.

**Open Access** This article is distributed under the terms of the Creative Commons Attribution 4.0 International License (http://creativecommons.org/licenses/by/4.0/), which permits unrestricted use, distribution, and reproduction in any medium, provided you give appropriate credit to the original author(s) and the source, provide a link to the Creative Commons license, and indicate if changes were made.

#### References

Abo-Hamad W (2011) An optimisation-based framework for complex business process: healthcare application. Dublin Institute of Technology, Dublin

Abo-Hamad W, Arisha A (2013) Simulation-based framework to improve patient experience in an emergency department. Eur J Oper Res 224:154–166

Ahalt V, Argon NT, Ziya S, Strickler J, Mehrotra A (2018) Comparison of emergency department crowding scores: a discrete-event simulation approach. Health Care Manag Sci 21(1):144–155

Ahmed MA, Alkhamis TM (2009) Simulation optimization for an emergency department healthcare unit in Kuwait. Eur J Oper Res 198:936–942

Ahsan KB, Karim M, FitzGerald GJ, Morel DG, Burke JA (2019) Development of relationship between triaging of patients and emergency department performance. Procedia Manuf 30:200–207

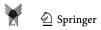
Ajmi F, Zgaya H, Othman SB, Hammadi S (2019) Agent-based dynamic optimization for managing the workflow of the patient's pathway. Simul Model Pract Theory 31:101935





- Al Owad A, Karim M, Ma L (2014) Integrated lean six sigma approach for patient flow improvement in hospital emergency department. In: Advanced materials research. Trans Tech Publications, Durnten-Zurich, pp 1893–1902
- Al Owad A, Samaranayake P, Karim A, Ahsan KB (2018) An integrated lean methodology for improving patient flow in an emergency department—case study of a Saudi Arabian hospital. Prod Plan Control 29:1058–1081
- Arkun A, Briggs WM, Patel S, Datillo PA, Bove J, Birkhahn RH (2010) Emergency department crowding: factors influencing flow. West J Emerg Med 11(1):10–15
- Asplin BR, Magid DJ, Rhodes KV, Solberg LI, Lurie N, Camargo CA Jr (2003) A conceptual model of emergency department crowding. Ann Emerg Med 42:173–180
- Cabrera E, Taboada M, Iglesias ML, Epelde F, Luque E (2011) Optimization of healthcare emergency departments by agent-based simulation. Procedia Comput Sci 4:1880–1889
- Cabrera E, Luque E, Taboada M, Epelde F, Iglesias ML (2012a) ABMS optimization for emergency departments. In: Proceedings of the winter simulation conference. Winter simulation conference
- Cabrera E, Taboada M, Iglesias ML, Epelde F, Luque E (2012b) Simulation optimization for healthcare emergency departments. Procedia Comput Sci 9:1464–1473
- Ceglowski R, Churilov L, Wasserthiel J (2007) Combining data mining and discrete event simulation for a value-added view of a hospital emergency department. J Oper Res Soc 58:246–254
- Chen T, Wang C (2016) Multi-objective simulation optimization for medical capacity allocation in emergency department. J Simul 10:50–68
- Daldoul D, Nouaouri I, Bouchriha H, Allaoui H (2015) Optimization on human and material resources in emergency department. In: 2015 international conference on industrial engineering and systems management (IESM). IEEE, pp 633–638
- De Freitas L, Goodacre S, O'Hara R, Thokala P, Hariharan S (2018) Interventions to improve patient flow in emergency departments: an umbrella review. Emerg Med J. 35(10):626–637
- Derlet RW (2002) Overcrowding in emergency departments: increased demand and decreased capacity. Ann Emerg Med 39:430–432
- Dickson EW, Singh S, Cheung DS, Wyatt CC, Nugent AS (2009) Application of lean manufacturing techniques in the emergency department. J Emerg Med 37:177–182
- Diefenbach ML (2010) Application of operations research techniques to improve efficiency in the emergency department
- Diefenbach M, Kozan E (2011) Effects of bed configurations at a hospital emergency department. J Simul 5:44–57
- Eskandari H, Riyahifard M, Khosravi S, Geiger CD (2011) Improving the emergency department performance using simulation and MCDM methods. In: Proceedings of the 2011 winter simulation conference (WSC). IEEE, pp 1211–1222
- Feng Y-Y, Wu I-C, Chen T-L (2015) Stochastic resource allocation in emergency departments with a multi-objective simulation optimization algorithm. Health Care Manag Sci 20(1):55–75
- Fishman J, McLafferty S, Galanter W (2018) Does spatial access to primary care affect emergency department utilization for non-emergent conditions? Health Serv Res 53(1):489–508
- FitzGerald G, Jelinek GA, Scott D, Gerdtz MF (2010) Emergency department triage revisited. Emerg Med J 27:86–92
- Ghanes K, Jouini O, Jemai Z, Wargon M, Hellmann R, Thomas V, Koole G (2014) A comprehensive simulation modeling of an emergency department: a case study for simulation optimization of staffing levels. In: 2014 winter simulation conference (WSC). IEEE, pp 1421–1432
- Hsieh MC, Wang EM, Lee WC, Li LW, Hsieh CY, Tsai W, Wang CP, Huang JL, Liu TC (2018) Application of HFACS, fuzzy TOPSIS,

- and AHP for identifying important human error factors in emergency departments in Taiwan. Int J Ind Ergon 1(67):171–179
- Hu X, Barnes S, Golden B (2018) Applying queueing theory to the study of emergency department operations: a survey and a discussion of comparable simulation studies. Int Trans Oper Res 25(1):7–49
- Ibrahim IM et al (2015) A proposed simulation optimization model framework for emergency department problems in public hospital. In: AIP conference proceedings, vol 1. AIP Publishing
- Jafari H, Salmasi N (2015) Maximizing the nurses' preferences in nurse scheduling problem: mathematical modeling and a meta-heuristic algorithm. J Ind Eng Int 11(3):439–458
- Joubert E, Espinasse M-A, Nakhla M (2015) Patients flow optimization in ED: an operational research on the impacts of physician triage. In: 2015 international conference on industrial engineering and systems management (IESM). IEEE, pp 602–608
- Kuo Y-H, Rado O, Lupia B, Leung JM, Graham CA (2016) Improving the efficiency of a hospital emergency department: a simulation study with indirectly imputed service-time distributions. Flex Serv Manuf J 28:120–147
- Kwak N, Lee C (1997) A linear goal programming model for human resource allocation in a health-care organization. J Med Syst 21:129–140
- Kyriacou DN, Ricketts V, Dyne PL, McCollough MD, Talan DA (1999) A 5-year time study analysis of emergency department patient care efficiency. Ann Emerg Med 34:326–335
- Lim ME, Nye T, Bowen JM, Hurley J, Goeree R, Tarride J-E (2012) Mathematical modeling: the case of emergency department waiting times. Int J Technol Assess Health Care 28:93–109
- Lowthian JA, Curtis AJ, Cameron PA, Stoelwinder JU, Cooke MW, McNeil JJ (2011) Systematic review of trends in emergency department attendances: an Australian perspective. Emerg Med J 28:373–377
- McHugh M, Van Dyke K, McClelland M, Moss D (2011) Improving patient flow and reducing emergency department crowding: a guide for hospitals. AHRQ Publication No. 11(12)-0094. Rockville, MD
- Memari H, Rahimi S, Gupta B, Sinha K, Debnath N (2016) Towards patient flow optimization in emergency departments using genetic algorithms. In: 2016 IEEE 14th international conference on industrial informatics (INDIN). IEEE, pp 843–850
- Mohammadian M, Babaei M, Amin Jarrahi M, Anjomrouz E (2019) Scheduling nurse shifts using goal programming based on nurse preferences: a case study in an emergency department. Int J Eng 32(7):954–963
- Moskop JC, Sklar DP, Geiderman JM, Schears RM, Bookman KJ (2009) Emergency department crowding, part 1—concept, causes, and moral consequences. Ann Emerg Med 53:605–611
- Oddoye JP, Jones DF, Tamiz M, Schmidt P (2009) Combining simulation and goal programming for healthcare planning in a medical assessment unit. Eur J Oper Res 193:250–261
- Omar E-R, Garaix T, Augusto V, Xie X (2015) A stochastic optimization model for shift scheduling in emergency departments. Health Care Manag Sci 18:289–302
- Oyedokun T, Donauer A, Stempien J, McKay S (2019) Self-documentary in the emergency department: perspectives on patients recording their own procedures. Can J Emerg Med 21(3):384–390
- Peck JS, Kim S-G (2010) Improving patient flow through axiomatic design of hospital emergency departments. CIRP J Manuf Sci Technol 2:255–260
- Pines JM, Iyer S, Disbot M, Hollander JE, Shofer FS, Datner EM (2008) The effect of emergency department crowding on patient satisfaction for admitted patients. Acad Emerg Med 15:825–831
- Rabbani M, Farshbaf-Geranmayeh A, Yazdanparast R (2018) A simulation optimization approach for integrated resource allocation in an



- emergency department, pharmacy, and lab. Intell Decis Technol 12(2):187-212
- Ramirez-Nafarrate A, Fowler JW, Wu T (2011) Design of centralized ambulance diversion policies using simulation–optimization. In: Proceedings of the 2011 winter simulation conference (WSC). IEEE, pp 1251–1262
- Rutman L, Stone K, Reid J, Woodward GAT, Migita R (2015) Improving patient flow using lean methodology: an emergency medicine experience. Curr Treat Options Pediatr 1:359–371
- Salvi F, Morichi V, Grilli A, Giorgi R, De Tommaso G, Dessi-Fulgheri P (2007) The elderly in the emergency department: a critical review of problems and solutions. Intern Emerg Med 2(4):292–301
- Selker HP, Griffith JL, Patil S, Long WJ, d'Agostino R (1995) A comparison of performance of mathematical predictive methods for medical diagnosis: identifying acute cardiac ischemia among emergency department patients. J Investig Med 43:468–476
- Stefanini A, Aloini D, Benevento E, Dulmin R, Mininno V (2018) Performance analysis in emergency departments: a data-driven approach. Meas Bus Excell 22(2):130–145
- Sundaramoorthi D, Chen VC, Rosenberger JM, Kim SB, Buckley-Behan DF (2010) A data-integrated simulation-based optimization for assigning nurses to patient admissions. Health Care Manag Sci 13:210–221
- Svirsko AC, Norman BA, Rausch D, Woodring J (2019) Using mathematical modeling to improve the emergency department nurse-scheduling process. J Emerg Nurs 45(4):425–432
- Toloo S, FitzGerald G, Aitken P, Ting J, Tippett V, Chu K (2011) Emergency health services: demand and service delivery models. Monograph 1: Literature review and activity trends. Queensland University of Technology
- Uriarte AG, Zúñiga ER, Moris MU, Ng AH (2015) System design and improvement of an emergency department using simulation-based

- multi-objective optimization. In: Journal of physics: conference series, vol 1. IOP Publishing
- Vass H, Szabo ZK (2015) Application of queuing model to patient flow in emergency department. Case study. Procedia Econ Finance 32:479–487
- Weng S-J, Cheng B-C, Kwong ST, Wang L-M, Chang C-Y (2011) Simulation optimization for emergency department resources allocation. In: Proceedings of the 2011 winter simulation conference (WSC). IEEE, pp 1231–1238
- Wiler JL, Bolandifar E, Griffey RT, Poirier RF, Olsen T (2013) An emergency department patient flow model based on queueing theory principles. Acad Emerg Med 20:939–946
- Wong TC, Xu M, Chin KS (2014) A two-stage heuristic approach for nurse scheduling problem: a case study in an emergency department. Comput Oper Res 51:99–110. https://doi.org/10.1016/j. cor.2014.05.018
- Yeh J-Y, Lin W-S (2007) Using simulation technique and genetic algorithm to improve the quality care of a hospital emergency department. Expert Syst Appl 32:1073–1083
- Yousefi M, Yousefi M (2019) Human resource allocation in an emergency department. Kybernetes. https://doi.org/10.1108/K-12-2018-0675
- Zeinali F, Mahootchi M, Sepehri MM (2015) Resource planning in the emergency departments: a simulation-based metamodeling approach. Simul Model Pract Theory 53:123–138
- Zhang A, Zhu X, Lu Q, Zhang R (2019) Impact of prioritization on the outpatient queuing system in the emergency department with limited medical resources. Symmetry 11(6):796
- Zhao Y, Peng Q, Strome T, Weldon E, Zhang M, Chochinov A (2015) Bottleneck detection for improvement of Emergency Department efficiency. Bus Process Manag J 21:564–585



