## REVIEW





# Assessment on facile Diels–Alder approach of α-pyrone and terpenoquinone for the expedient synthesis of various natural scaffolds

Aluru Rammohan<sup>1,2\*</sup>, Albert F. Khasanov<sup>1,3</sup>, Dmitry S. Kopchuk<sup>1,3</sup>, Duvvuru Gunasekar<sup>2</sup>, Grigory V. Zyryanov<sup>1,3\*</sup> and Oleg N. Chupakhin<sup>1,3</sup>

## Abstract

The development of highly facile synthetic procedures for the expedient synthesis of complex natural molecules is always in demand. As this aspect, the Diels–Alder reaction (DAR) has a versatile approach to the synthesis of complex natural compounds and highly regio-/stereoselcetive heterocyclic scaffolds. Additionally,  $\alpha$ -pyrone and terpenoquinone are two versatile key intermediates that are prevalent in various bioactive natural compounds for instance, ( $\pm$ )-crinine, ( $\pm$ )-joubertinamine, ( $\pm$ )-pancratistatin, (–)-cyclozonarone, and 8-ephipuupehedione, etc. Hence, the current review summarizes the Diels–Alder reaction application of  $\alpha$ -pyrone and terpenoquinone to the constructive synthesis of various natural products over the past two decades (2001–2021). Equally, it serves as a stencil for the invention and development of new synthetic strategies for high-complex molecular structured natural and heterocyclic molecules.

Keywords: a-Pyrone, Diels-Alder reaction (DAR), Marine natural compounds, Terpenoquinone, Total synthesis

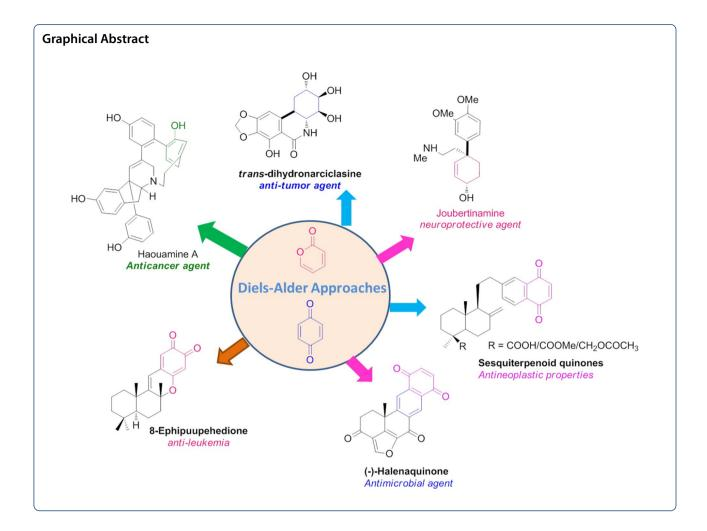
\*Correspondence: rammohan4ever@gmail.com; gvzyryanov@gmail.com

<sup>1</sup> Ural Federal University, 19 Mira St., Ekaterinburg 620002, Russian Federation

Full list of author information is available at the end of the article



© The Author(s) 2022. **Open Access** This article is licensed under a Creative Commons Attribution 4.0 International License, which permits use, sharing, adaptation, distribution and reproduction in any medium or format, as long as you give appropriate credit to the original author(s) and the source, provide a link to the Creative Commons licence, and indicate if changes were made. The images or other third party material in this article are included in the article's Creative Commons licence, unless indicated otherwise in a credit line to the material. If material is not included in the article's Creative Commons licence and your intended use is not permitted by statutory regulation or exceeds the permitted use, you will need to obtain permission directly from the copyright holder. To view a copy of this licence, visit http://creativecommons.org/licenses/by/4.0/.



#### 1 Introduction

The development of innovative pharmaceutical agents from natural origin (like marine products) has played a tremendous role in the modern drug discovery. To date, a wide variety of complex marine natural products have been acknowledged as a lead agents to ameliorate the triggers of various disease like diabetes, microbial infections, cardiovascular disease, hypertension, immune related problems and neurological disorders, etc. [1, 2]. In this regard, α-pyrone (syn. 2-pyrones) and terpenoquinone compromising marine compounds have received considerable attention in the medicinal chemistry. Since, they have exhibited wide-variety of pharmacological activities such as antibiotic, anticancer, antimicrobial, antimalarial, and neuroprotective tactics [3, 4]. In addition, the analogues of  $\alpha$ -pyrone and terpenoquinones have been accredited as an imperative bioactive-synthons in numerous complex natural products [5]. Therefore, the design and development of  $\alpha$ -pyrone and terpenoquinone analogues have become an important strategy in current drug innovations through adaptive synthetic approaches [3, 6]. In this scenario, the Diels–Alder reaction is the most profitable approach for the facile synthesis of complex natural compounds with a pharmaceutical grade [7–9]. Furthermore, the DAR envisioned a highly-atom economical and creative transformation for the development of stereoselective novel drug agents [8, 9]. Likewise, the Diels–Alder reaction also has a wide choice of variety of industrial applications which includes hetero-DARs, intramolecular  $[4+2]^{\pi}$  cycloadditions, and catalytic reactions for the stereoselctive transformations. Thus, the Diels–Alder cyclization has an amazing strategy in synthetic organic chemistry and medicinal chemistry applications.

Further, our efforts have continued towards in the Diels– Alder reactions [10–12], cycloadditions [13–15], and adeptness in the structural studies of bioactive natural products [16–20]. Therefore, the present appraisal aims to emphasize the role of Diels–Alder approach of  $\alpha$ -pyrones and terpenoquinone in the constructive cycles of natural complexes. Equally, it highlights various Diels–Alder approaches for the design and development for bioactive natural compounds through medicinal chemistry approaches.

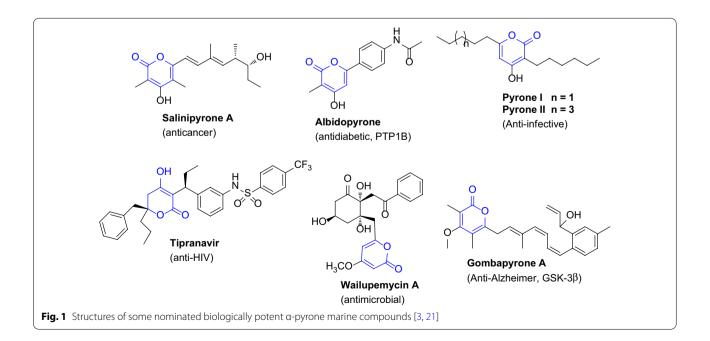
## 2 Diels–Alder approach of α-pyrone to the pragmatic synthesis of natural compounds

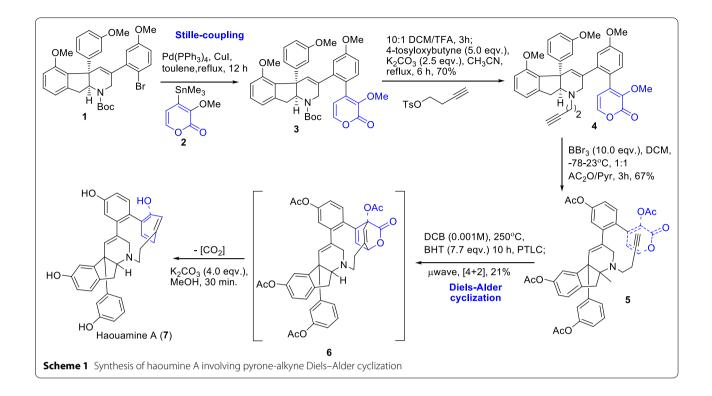
The chromophore  $\alpha$ -pyrone serves as a versatile building block in numerous bioactive natural marine products such as albidopyrone (antidiabetic), salinipyrone A (anticancer), wailupemycin A (antimicrobial), tipranavir (anti-HIV), pyrenes I–II (anti-infective), and gombapyrone A (glycogen synthase kinase- $3\beta$  inhibitor) (Fig. 1) [3, 21]. Therefore, there is considerable interest among researchers in drug innovation owing to the unique structural and pharmaceutical properties of  $\alpha$ -pyrone marine compounds. In addition, the developments of highly efficient synthetic tactics are needed to access the versatile analogues of bioactive  $\alpha$ -pyrones. Considering all these prominence, an assessment of Diels–Alder approach for the expedient synthesis of  $\alpha$ -pyrones are summarized as underneath.

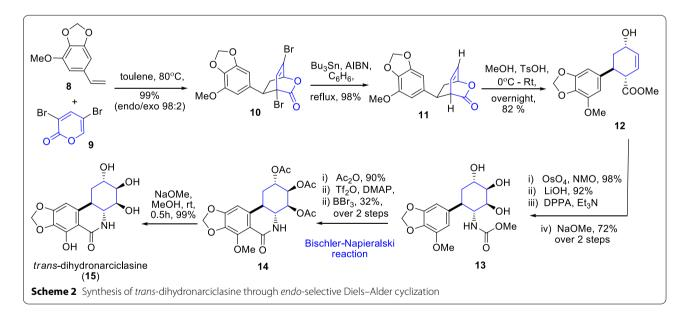
Baran and Burns demonstrated the constructive total synthesis of an important anti-cancer indeno-tetrahydropyridine analogue i.e.,  $(\pm)$ -haouamine A (7) through a sequential reactions of Stille coupling of pyrone and Diel-Alder cyclization (Scheme 1) [22]. The introduction of  $\alpha$ -pyrone chore 2 into the indeno-tetrahydropyrdine intermediate 1 by the Still coupling procedure was an important strategy in the synthesis of haouamine A. As well, another synthetic challenge was the unusual macrocyclization achieved through the pyrone-alkyne Diels–Alder reaction of 5, which embedded leaving of CO<sub>2</sub> group by a pseudo-boat configuration **6** and subsequent aromatization of viable precursor to 7. Therefore, conferring to the biosynthetic origin the role of  $\alpha$ -pyrone synthon was essential for the unusual oxygen pattern of highly strained macrocylic analogue 7 presence.

Equally, Shin and co-workers reported a total synthesis of the anti-tumor agent, trans-Dihydronarciclasine 15 over a Diel-Alder cyclization (Scheme 2) [23]. An important strategy in the synthesis of phenanthridone 15 was the outline of ring B accomplished through a high selective endo-adduct 10 in 99% yield by the Diels-Alder cyclization of  $\alpha$ -pyrone derivative **9** with styrene derivative 8. Further, the  $\alpha$ , $\beta$ -unsaturated cyclic adduct 10 was transformed into a methyl carbamate 13, and then ensuing Bischler-Napieralski reaction of it acylated derivative 13 resulted the targeted *trans*-phenanthridone 15. Later, Cho and his co-worker developed a more efficient route for large-scale production of 15 by enforcing the limitations of Bischler-Napisrealski cyclization reaction of the ester intermediate [24]. Therefore, from the total synthesis of 15, it has been expanded that  $\alpha$ -pyrone synthon 9 plays an essential role in the biogenesis of trans-dihydronarciclasine.

Further, Tam and Cho demonstrated another interesting natural antitumor alkaloid i.e.,  $(\pm)$ -crinine (**19**) by Still coupling and Diels–Alder cyclization approaches (Scheme 3) [25]. Primarily, the synthesis of alkaloid **19** involves the regioselective coupling of the  $\alpha$ -pyrone analogue **9** and aryltin derivative **16** prompted to the required  $\alpha$ -pyrone diene **17** in 72% yield. Subsequently, the Diels–Alder cyclization of **17** with TBS vinyl ether occasioned the mixture of endo/exo-bicyclolactones (**18a/b**) in a 2:1 ratio. Further, the sequential reactions



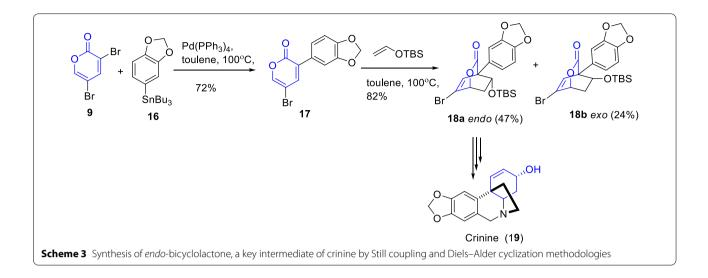


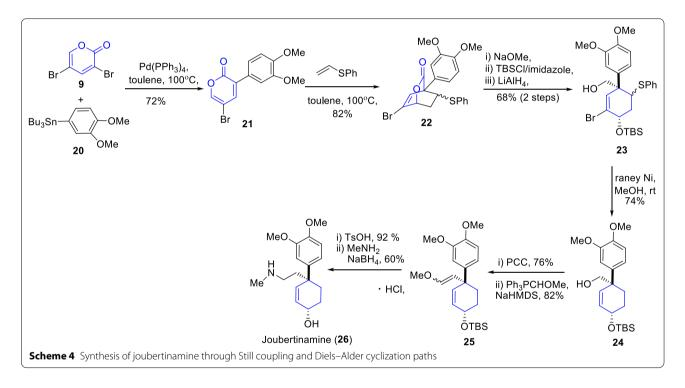


of *endo*-bicyclolactone **18a** provide the total synthesis of tetrahydroisoquinoline alkaloid **19**. Thus, from the stated synthetic approach, the regioselective pyrone-aryltin coupling and Diels–Alder cyclization plays a title role in the synthesis of *endo*-bicyclolactone **18a**, a key intermediate of  $(\pm)$ -crinine.

Likewise, an sceletium alkaloid  $(\pm)$ -joubertinamine (26) has been accredited an pharmaceutically important

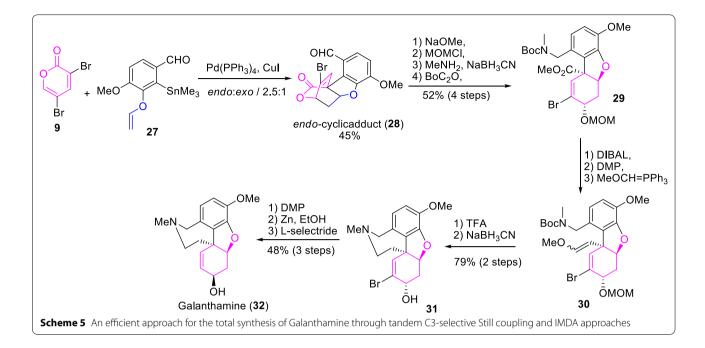
agent to treat psychological disorders, anxiety, depressive state, alcohol and drug addictive conditions, and neurological disorders [26, 27]. Further, Tam and Cho deliberated the facile total synthesis of joubertinamine (26) over a Still coupling and Diels–Alder cyclization strategies (Scheme 4) [26]. As similar to the crinine (19) synthesis, the regioselctive coupling and Diels–Alder cyclization of  $\alpha$ -pyrone 9 was facilitated the essential key cyclohexene





intermediate **24**. Subsequently, the PCC oxidation and then witting reactions accomplished the target compound, joubertinamine **26**.

Galanthamine is a biologically important cyclic tertiary amine class alkaloid used to treat the symptoms of Alzheimer disease [28]. In this regard, Chang et al.[29] demonstrated an efficient synthetic strategy for the total synthesis of galanthamine (**32**) through tandem C3-selective Still coupling and IMDA approaches as described in Scheme 5. Essentially, the *endo*-tetracyclolactone adduct **28** was achieved over a Stille coupling of  $\alpha$ -pyrone **9** with aryl stannane **27**. Further, the ring-opening of a selective diastereomeric adduct **28** and then, followed by hydroxyl protection, amination and carbamate erection occasioned the respective, MOM ether and ester functionalized compound **29**. Then after, DIBAL reduction, Dess-Martin peroxidation (DMP) followed by Witting olefination caused in a diastereomeric mixture of enol ether derivative **30** in 46% yield. Similarly, accompanying TFA hydrolysis, reductive amination provided the tetracycle-alkaloid derivative **31**. Finally, the sequence reactions of DMP, debromination and the *L*-selectride



reduction furnished galanthamine (**32**) in 48% yield. Therefore, the stereoselective tandem Still coupling/IMDA reaction of  $\alpha$ -pyrone **9** was the key strategies to attain the *endo*-cyclic adduct **28** in the effective total synthesis of galanthamine.

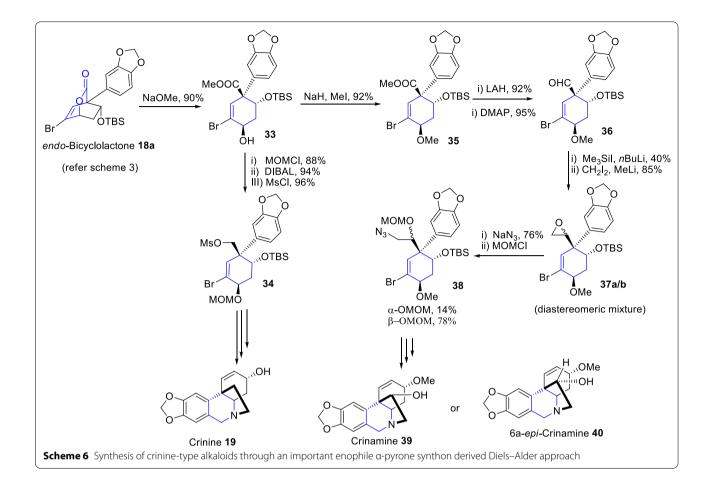
Likewise, the continuing efforts of Tam and colleagues [30] have pronounced a unified approach to the total synthesis of various tetrahydroisoquinoline alkaloids such as  $(\pm)$ -crinine **19**,  $(\pm)$ -crinamine **39**, and  $(\pm)$ -6a-*epi*-crinamine **40** (Scheme 6). Primarily, the key bicyclolactone intermediate **18a** was achieved by Still coupling and Diels–Alder reaction of  $\alpha$ -pyrone synthon **9** as described in Scheme 3. Further, the *endo*-bicyclolactone **18a** was transformed into respective key cyclohexene derivatives **33–38** as illustrated in scheme 6. Further, diverse sequential reactions were transformed into respective, crinine-type alkaloids **19**, **39** and **40**. Therefore,  $\alpha$ -pyrone analogue was an imperative enophile synthon in the biogenetic Diels–Alder approach of various complex natural compounds.

Lycorine, lycorane, and 1-deoxylycorine are the most attention-grabbing and pharmacologically important pyrrolo[de]phenanthridine natural alkaloids [31, 32]. The total synthesis of  $\alpha$ -lycorane (46) initiated by the Diels–Alder reaction of the  $\alpha$ -pyrone derivative 9 with a styrene dienophile 41 which motivated the 10:1 mixture of diastereomeric cyclic adducts [32]. Further, the reductive debromination of nominated *endo*-cyclic adduct with Zn occasioned the desired bicyclic lactone 42. Subsequent, acid-catalyzed methylation and the Eschenmoser–Claisen rearrangement prompted the important

cyclohex-3-enecarboxylate derivative **44**. Consequent sequential reactions of Curtius rearrangement, lithium hydroxide treatment resulted in a bicyclic amide **45** as described in path A, Scheme 7. Further the amide **45** was imperiled to Pictet–Spengler reaction; Pd/C hydrogenation and LiAlH<sub>4</sub> reduction accomplish the total synthesis of  $\alpha$ -lycorane (**46**).

Equally, the key intermediate cycohex-3-enecrboxylate 44 was subjected to dihydroxylation with  $OsO_4/NMO$  and the Curtius rearrangement motivated the diol lactam 48 in 51% yield [32]. Further, the protection of hydroxyl groups with  $TsOH/Me_2CO$  and then, followed by carbonyl reduction with  $LiAlH_4$  led to the bicyclic pyrrolidine 49 as shown in path B, Scheme 7. The concomitant Bischeler–Napieralski reaction of bicyclic pyrrolidine 49 cyclized to tetracyclic amide analogue 50 in 76% yield. Finally, the amide derivative was subjected to a series of various 8 step-reactions such as protection; deprotection of hydroxyl, and reduction conditions were furnished the target derivative 1-deoxylycorine (51).

Likewise, Shin et al.[33] demonstrated the amended total synthesis of  $(\pm)$ -lycorine (**62**) with the provision of chiral bicyclolactone alcohol **54** through Diels–Alder cyclization of pyrone **9** and  $\beta$ -borylstyrene **52** (Scheme 8). Further, the hydroxyl lactone **54** was subjected to acidic methanolysis and followed by Eschenmoser-Claisen rearrangement occasioned the key intermediate cyclohex-3-enecarboxylate derivative **56**. Subsequently, a sequence of reactions such as mCPBA epoxidation, Mitsunobu reaction, epoxide ring-opening, and Pictet-Spengler conditions afforded the tetracyclic lactam **61** in 70% yield.

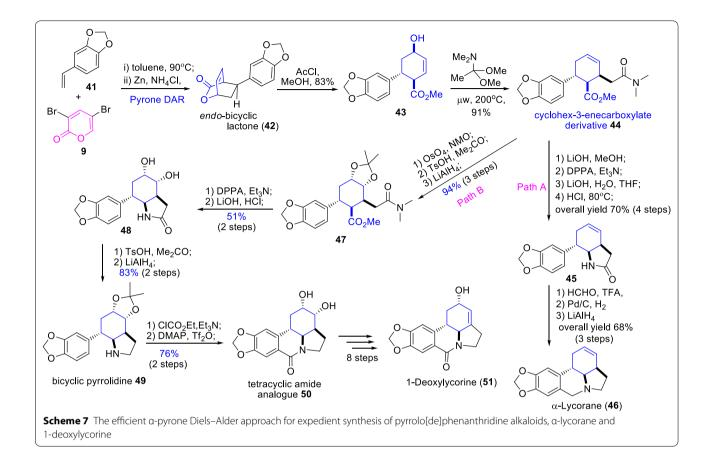


Finally, the LiAlH<sub>4</sub> reduction of diacetate tetracyclic lactam **61** prompted the  $(\pm)$ -lycorine (**62**) at a yield of 41%.

Sato and co-workers [34] demonstrated the total synthesis of another important anti-tumor scaffold (+)-pseudodeflectusin (68) by Diels–Alder and lactonization methods (Scheme 9). Primarily, the base-promoted Diels–Alder cyclization of 7-hydroxy- $\alpha$ -pyrone analogue 63 with an alkyne 64, prompted the desired (-)-(R)-bromomellein 65 as an exclusively cyclic adduct in 78% yield. Further, the isochromanone adduct was adapted into tricyclic furanone intermediate 67 through the sequential reactions of alkylation with methyl bromoacetate, lactonization with TMSSnBu<sub>3</sub>/CsF in diffident conditions. Therefore, cascade reactions of regioselective DAR and lactonization accomplished from 7-hydroxy- $\alpha$ -pyrone (63) are prominent in the synthesis of (+)-pseudodeflectusin 68.

Likewise, Gan et al. [35], established an efficient and expedient intramolecular pyrone Diels–Alder cyclization approach for the synthesis of *Amaryllidacceae* alkaloids viz., garcilamine (70),  $\Delta^7$ -mesembrenone (73) and mesembrine (74) as described in Scheme 10. The adeptness and regioselectivity of the [4+2] cyclization depends on the substrate  $\alpha$ -pyrone amide-tethered intermediate I (**63**) and II (**71**), which are readily accessible through augmented studies. Further, the sequential reactions of the Diels–Alder cyclic adduct (*i.e.* indole derivatives) were renovated to corresponding derivatives such as garcilamine, mesembrine and  $\Delta^7$ -mesembrenone. The success of the stated intramolecular Diels–Alder cyclization of  $\alpha$ -pyrone analogues **63** and **71** have yielded diverse indole and hydroindole group alkaloids in a low step-count methodology.

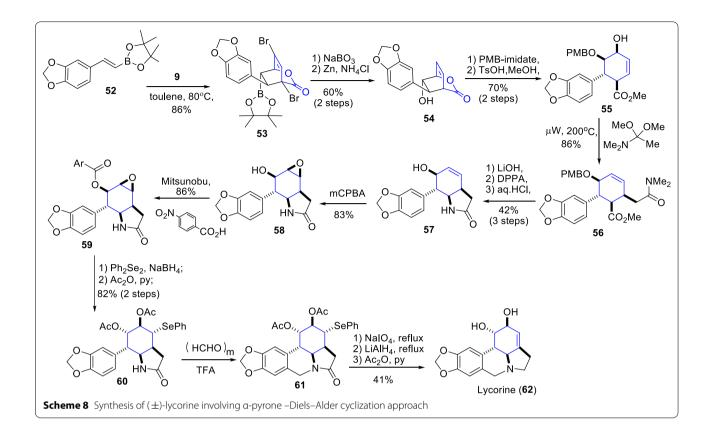
Likewise,  $(\pm)$ -pancratistatin (81) and  $(\pm)$ -1-*epi*-pancratistatin (83) are two important anti-cancer *Amarylli-daceae* tricyclic alkaloids of natural origin [36]. Initially, Jung and co-workers [37] demonstrated the total synthesis of  $(\pm)$ -pancratistatin (81) by the cascade reactions of Diels–Alder cyclization, Curtius rearrangement and Bischler-Napieralski procedures. Later, the Cho group developed an advance synthetic procedure for both the  $(\pm)$ -pancratistatin (81) and  $(\pm)$ -1-*epi*-pancratistatin (83), by identical reaction procedure with same starting materials of  $\beta$ -borylstyrene 75 (Scheme 11) [38]. Primarily, the dienophile  $\beta$ -borylstyrene undergoes DAR cyclization with  $\alpha$ -pyrone (9, as diene) occasioned the

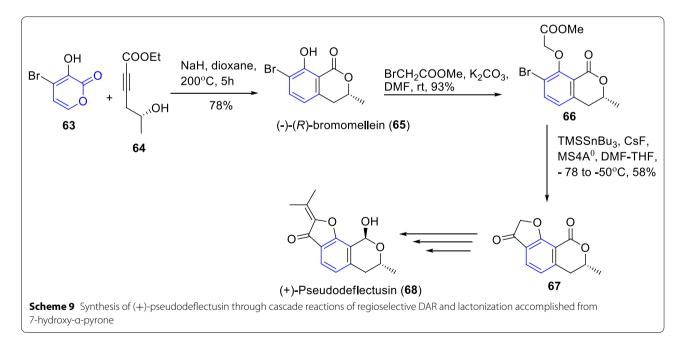


endo-bicyclolactone **76** exclusively in 86% yield. Subsequent oxidation with sodium perborate stemmed the desired biclolactone alcohol **77** in **81%** yield, and then the debromination, methanolysis primes to the key intermediate i.e., cyclohexene-diol **78**. Further, the Curtius rearrangement and Bischler-Napieralski reactions of corresponding tetraol intermediates occasioned the targeted alkaloids **81** and **83**, respectively. Therefore, the stated total synthesis of **81** and **83** became worthwhile with the formation of *endo*-cyclicadduct **76** in the inverse electron demand Diels–Alder cyclization of the  $\alpha$ -pyrone derivative **9** with  $\beta$ -borylstyrene **75**.

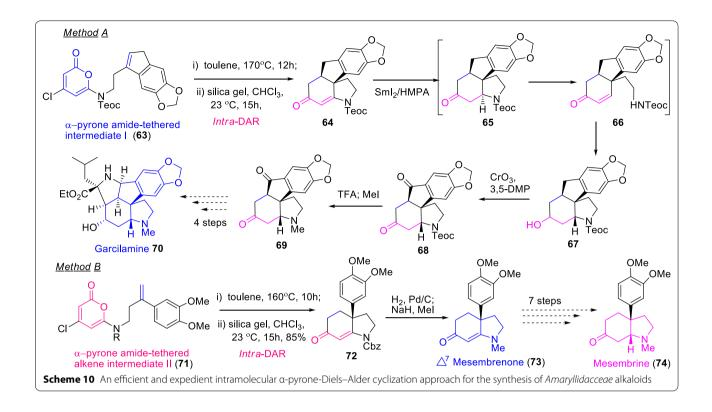
Further, conformationally chiral molecule cavicularin **87** has been reported to attract the attention of researchers due to its unique molecular architecture and interesting biological activities [39, 40]. As a result, Zhao and Beaudry [40], demonstrated a facile synthetic strategy for chiral macrocyclic bis(bibenzyl) derivative, cavicularin (**87**) by a controlled regiochemical approach of intramolecular Diels–Alder reaction as described in Scheme 12. Initially, the appropriate key Diels– Alder substrate of vinyl sulfonyl and  $\alpha$ -pyrone substituted phenanthrene analogue **84** was achieved by a sequential reactions like Claisen-like condensation and Horner-Wadsworth-Emmons reaction procedures. Further, the intramolecular Diels–Alder cyclization of cascade substrate under microwave conditions occasioned the cavicularin **87** in 80% yield and its regioisomer **88** at a yield of 58%, respectively. Therefore, the pyrone Diels–Alder substrate **84** is essential for the construct of conformationally macrocyclic bis(bibenzyl) natural metabolites.

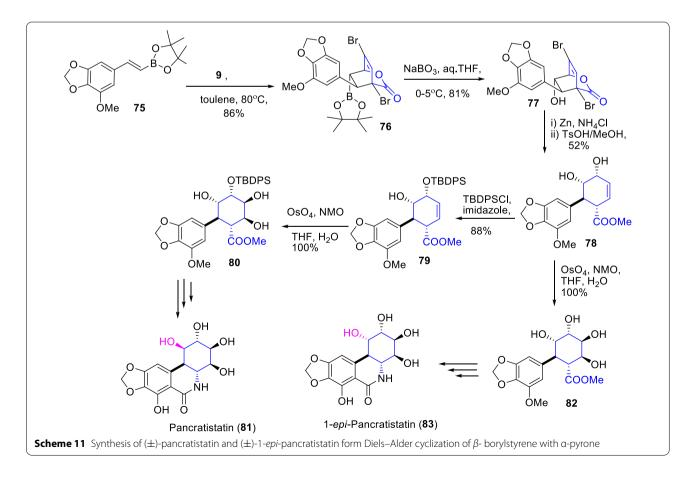
Basiliolide and transtaganolides are pharmacologically important natural metabolites with a novel framework of oxabicyclo[2.2.2]octene core derivatives [41]. Thus, the concise strategies and stoichiometric reagents are required to accomplish the total synthesis of unusual complex tricyclic substrates on an industrial scale. As this aspect, Larsson et al. [42] proposed a strategic synthesis for transtaganolides E (90) and F (91) that were potentially beneficial as analogue synthons for basiliolides and transtaganolides. Initially, a geranylated  $\alpha$ -pyrone Diels-Alder substrate 88 was imperiled to Ireland-Claisen rearrangement to attain a rearranged *a*-pyrone acid derivative 89. Further, the high pressure 1.5 GPa/50 °C conveys an IMDA cyclization accomplished the 2:1 diastereomeric mixture of transtaganolide E and F in 61% yield as illustrated in Scheme 13.

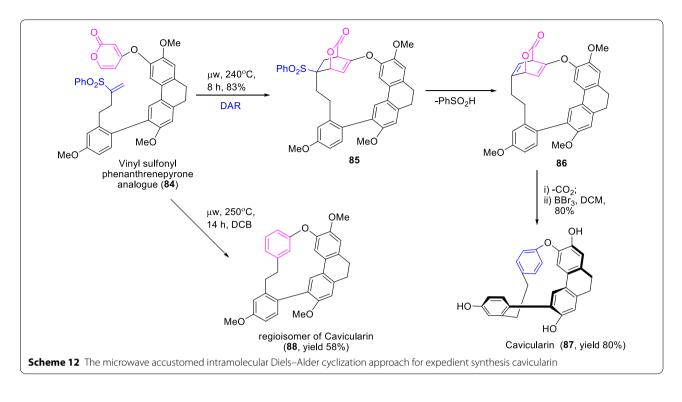


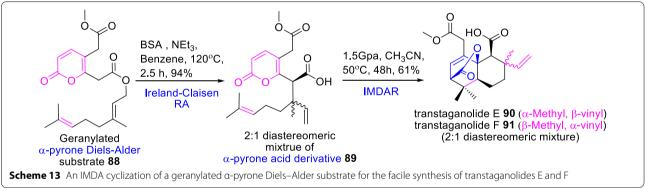


Further, Gordon et al. [43] shortened the total synthesis of transtaganolide and basiliolide class-compounds through Ireland-Claisen rearrangement (ICRA) and Diels–Alder cascade approaches as described in Scheme 14. Initially, the pyrone Diels–Alder substrate 92 with electron donating groups was achieved by Negishi cross-coupling, and the subsequent one-pot tandem ICRA and Diels–Alder sequence reactions resulted in





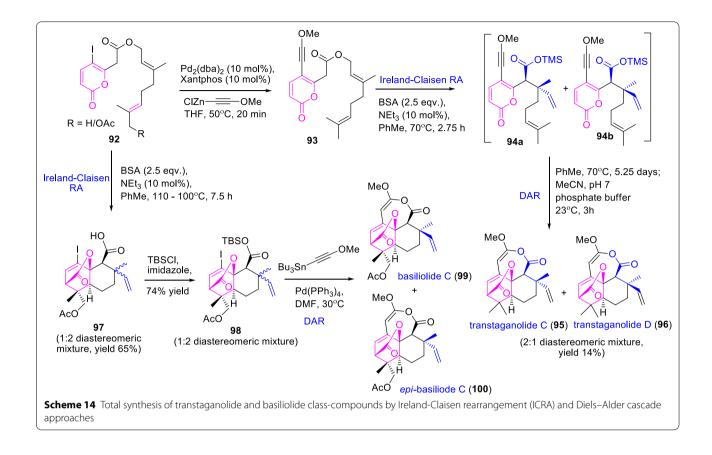




2:1 diastereomeric mixture of transtaganolides C (95) and D (96). Equally, the acrylated  $\alpha$ -pyrone Diels–Alder substrate 92 under Ireland-Claisen condition provided a 1:2 mixture of C8 diastereomeric 97 in 65% yield. Further, the diastereomeric mixture was transformed into corresponding tricyclic silyl esters 98, and then palladium driven [5+2] annulation caused the basiliolide C (99) and *epi*-basiliolide C (100), respectively. Thus, the  $\alpha$ -pyrone Diels–Alder template 92 and its electrondonating methoxy alkynyl group play a key role in the facile synthesis of the structurally complex transtaganolides and basiliolodes.

Similarly, vinigrol (109) is another interesting natural molecule with a complex molecular framework and is prominent as a potent antihypertensive and antitumor

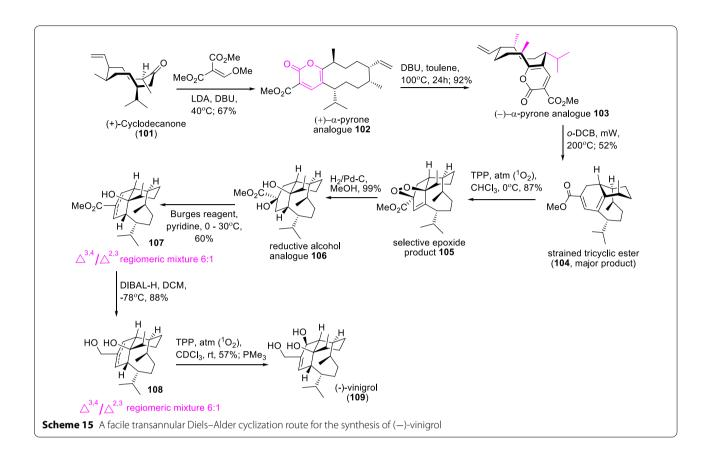
agent [44]. To the expedient synthesis of continuous stereogenic tricyclic triterpenoid **109**, Xu et al. [45], proposed a facile transannular Diels–Alder cyclization procedure as illustrated in Scheme **15**. Primarily, the key Diels–Alder template of  $\alpha$ -pyrone analogue **102** was achieved over a Boger's lactonization procedure of highly strained cyclodec-5-enone **101** with dimethyl methoxy-methylenemalonate. The subsequent epimerization reaction of the (+)- $\alpha$ -pyrone analogue **102** in DBU/toluene at 100 °C occasioned the expected (–)- $\alpha$ -pyrone derivative **103**. Further, conducting the transannular Diels–Alder cyclisation of epimerized pyrone derivative **103** in DCB/mW at 200 °C procured the strained tricylic ester **104** as major product. Succeeding, selective epoxidation by  ${}^{1}O_{2}$ , reductive cleave peroxide linkage, and directive

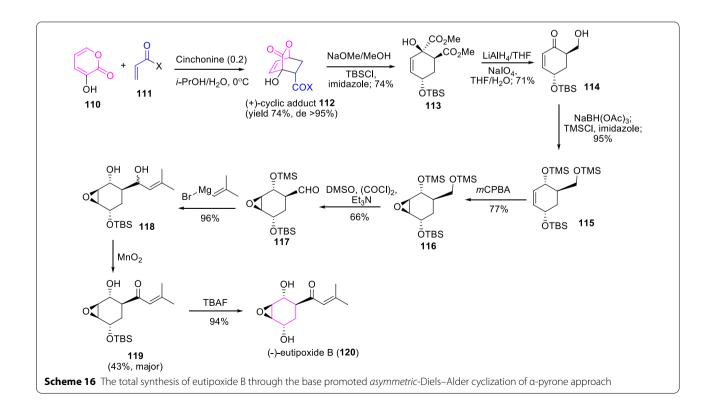


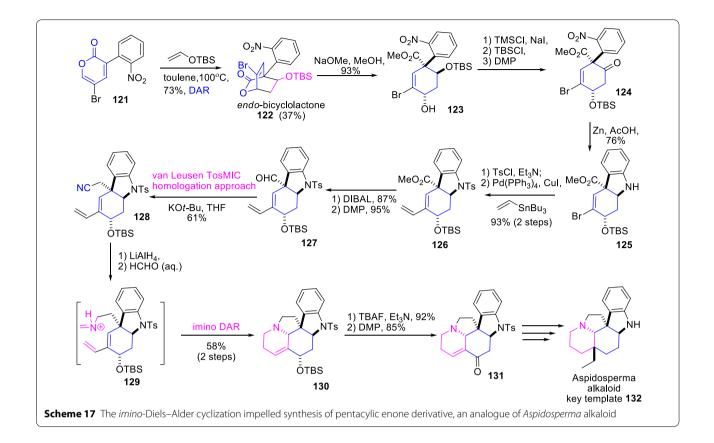
Burgess's reaction conditions are the sequence reactions concerning to the completion of the total synthesis of (–)-vinigrol (109). Therefore, the epimerized product (–)- $\alpha$ -pyrone analogue 103 synthesis and transannular Diels–Alder reaction are the key targets in the synthesis of highly strained tricyclic diterpenoid i.e. (–)-vinigrol.

Another interesting biologically active oxygenated cyclohexene epoxide, eutipoxide B (120) was widely produced by phytopathogenic fungus *Eutypa lata*[46]. Consistently, Shimizu et al.<sup>[47]</sup> projected the total synthesis of eutipoxide B (120) through the base cinchonine promoted asymmetric-Diels-Alder cyclization of 3-hydroxy-2-pyrone **110** with electron deficient dienophile 111 convinced the optically active cyclicadduct 112 at a yield of 74% (Scheme 16). Consequent reactions such as methylation, reduction of silyl ether derivative and oxidative cleavage, followed by epoxidation and Swern oxidation were prompted the chiral epoxy cyclohexane-3-carbaldehyde 117. Further, treatment with 2-methylpropenyl Grignard reagent and deprotection of TBS ether resulted in a 94% yield of the desired (-)-eutipoxide B (120). Though, the base catalyst cinchonidine used rather than cinchonine, the Diels-Alder reaction results the (-)-cyclicadduct with 82% yield and > 95% diastereomeric excess, and the succeeding sequence reactions occasioned the (+)-eutipoxide B. Therefore, the efficient and regioselectivity of asymmetric Diels–Alder reaction of 3-hydroxy-2-pyrone with dienophile presents a key role in the synthesis of chiral oxygenated cyclohexene epoxide metabolites.

Similarly, Tam et al. [48] demonstrated an efficient strategic synthetic approach for the pentacyclic enone intermediate 131 towards biologically imperative Aspidosperma alkaloid 132 (Scheme 17). The synthesis was commenced with the attainment of endo-bicyclolactone 122 in 37% yield by the Diels-Alder cyclization of 3-(2-nitrophenyl)-5-bromo- $\alpha$ -pyrone **121** with silyl vinyl ether. Further, the chronological reactions counting methanolysis, hydroxyl protection, and the peroxide oxidation, and Zn-reduction were driven the indole ester derivative 125 construction. Subsequently, the Still coupling with vinyl stannate, ester-group reduction, and followed by van Leusen TosMIC homologation conditions were prompted the nitrile analogue 128 in 61% yield. Likewise, reduction of nitrile, and then heating with aqueous formaldehyde impinged the imino-Diels-Alder cyclization prompted the formation of important pentacylic enone derivative 131. Therefore, the  $\alpha$ -pyrone Diels–Alder cyclization plays a key



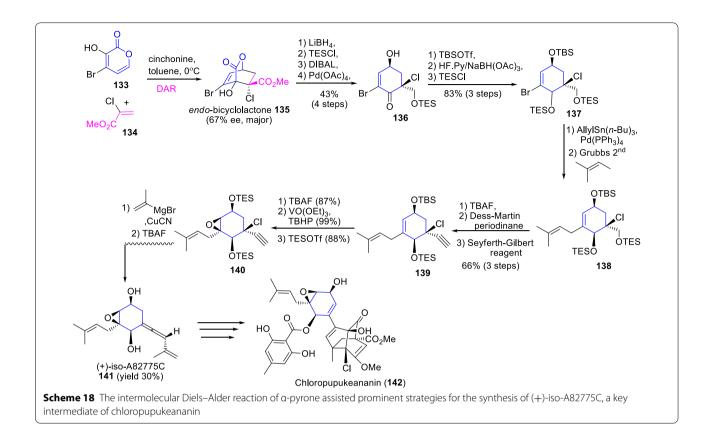


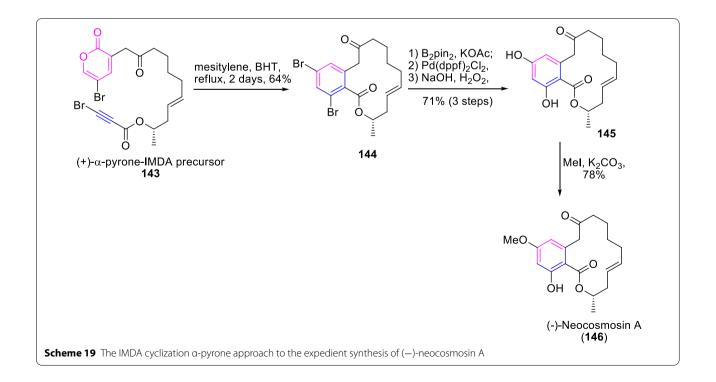


role in pentacyclic enone intermediate synthesis for the proposed *Aspidosperma* alkaloid.

Equally, (+)-iso-A82775C (141) is a fascinating diastereomic cyclohexene epoxide derivative, deliberated an important biosynthetic intermediate of various drugs for instance chloropupukeananin, pestaloficinols, and pestalofones, etc. [49]. Further, it displays an essential role in the biosynthesis of chloropupukeanin (142), a potent inhibitor of HIV-1 replication and human tumor cells pathogenesis [50]. Given the importance of fungal metabolite A82775C, Suzuki et al. [51] commenced its total synthesis through enantioselective Diels-Alder cyclization, Stille coupling and cross-metathesis approaches as described in Scheme 18. Principally, the Diels–Alder reaction of 4-bromo-3-hydroxy  $\alpha$ -pyrone 133 with methyl 2-chloroacrylate 134 occasioned the optically active endo-cyclic adduct 135 at 67% ee with the presence of cinchonine base. Further, the sequential reactions such as TES protection, DIBAL reduction, Criegee oxidation by Pb(OAc)<sub>4</sub> occasioned the cyclohexanone derivative 136 in 43% yield. Afterwards, the diastereoselective reduction of ketone derivative with NaBH(OAc)<sub>3</sub>, followed by TES protection of hydroxyls ensued the 1,3diol 137. Likewise, the Stille coupling with allylSn(n- $Bu)_3$  and Cross-metathesis by Grubb's catalyst (II) were prompted the prenylcyclohexene **138**. As well, the consecutive reactions like Dess-Martin oxidation, Seyferth-Gilbert homologation, and VO(OEt)<sub>3</sub>/TBHP epoxidation gave the exclusive diastereomer **140**. Finally, *anti*-selective copper facilitated  $S_N 2'$  reaction of diastereomeric epoxide **140** and the TBAF deprotection reactions succeeded the (+)-iso-A82775C (**141**) synthesis in 30% yield. Therefore, the intermolecular Diels–Alder reaction of  $\alpha$ -pyrone **133** and the sequential metalation reactions are the prominent strategies to achieve the (+)-iso-A82775C of cholropupukeananin (**142**) synthesis.

As well, a resorcyclic acid lactone (–)-neocosmosin A (146) was isolated from the fungus Neocosmospora sp., and has been shown to have strong binding properties with cannabinoid receptors and human opioid [52]. As this aspect, Lee and Cho [53], demonstrated an efficient and rapid access to neocosmosin A through IMDA and cycloreversion approaches as described in Scheme 19. The target synthesis was motivated by the achievement of chiral-IMDA  $\alpha$ -pyrone substrate 143 by various optimized studies. Consequently, the IMDA reaction of  $\alpha$ -pyrone bromopropiolate substrate 143 gave the corresponding dibromobenzo macrocyclic lactone 144 in 64% yield. Further, on exposed to Miyaura reaction and then followed by oxidation of borate derivative prompted



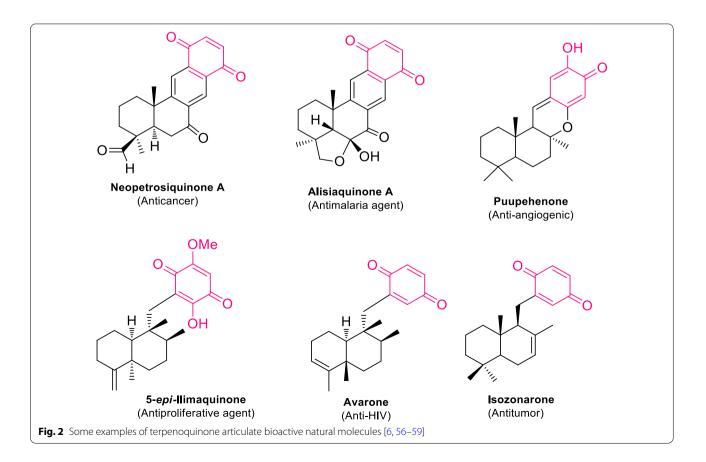


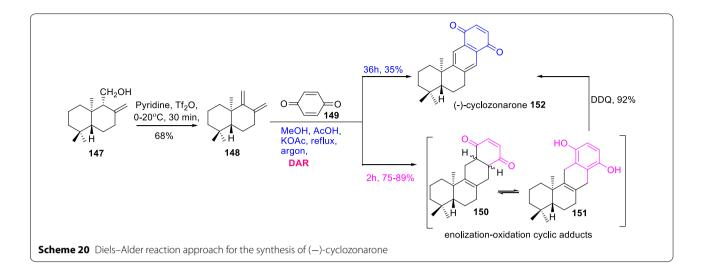
the (–)-macrocyclic resorcinol **145** in 71% yield. Finally, the perceptive methylation of less-hindered hydroxyl with MeI/K<sub>2</sub>CO<sub>3</sub> accomplished the (–)-neocosmosin A (**146**) in 78% yield. Therefore, the intramolecular Diels– Alder reaction of the  $\alpha$ -pyrone substrate to achieve the macrolides like neocosmosin A is an efficient synthetic strategy.

### 3 Diels-Alder approach for the expedient terpenoquinone arbitrated natural compounds

As well, terpenoquinone is another interesting stencil found in numerous marine natural products like sesquiterpene benzoquinones, meroterpenes, merosesquiterpenes, norsesquiterpenes, and tetracarbocyclics, etc. [54–56]. Therefore, the substantial attention has been paid to the terpenoquinone cohesive natural compounds due to its extensive pharmacological properties [6, 56]. In this regard, various studies have revealed that certain marine sponges were richest source of bioactive terpenoquinones that imperative as antibacterial, anticancer, antitumor, antimalarial, and anti-HIV therapeutic agents [6, 56–59]. Therefore, some examples of isolated terpenoquinones and their pharmacologically significance are appended in Fig. 2. Considering the structural diversity and biological prominence of the natural terpenoquinone, the standing review emphasized the application of Diels–Alder cyclization approach to its expedient synthesis. In addition, the terpenoquinones are resourceful dienophiles that triggered lavish DAR approaches to the constructive complex natural products. Further, the Diels–Alder reaction was a facile synthetic approach for the quick generation of regio- and steroselective complex products with creditable yields.

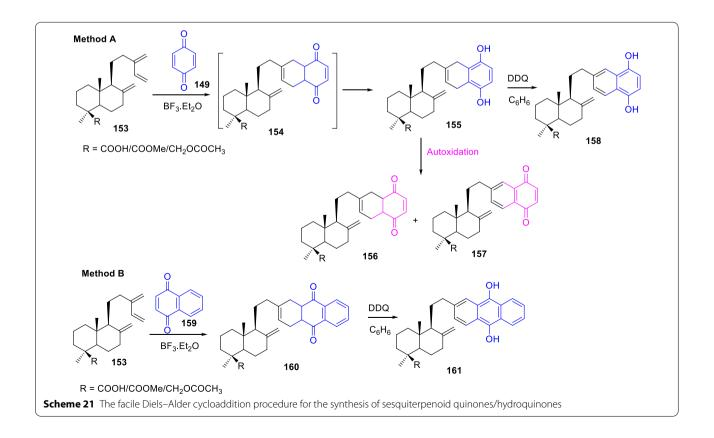
From this aspect, a bioactive sesquiterpene quinone *i.e.* cyclozonarone (152) was widely distributed in marine algae Dictyopteris undulata [60], and it absolute configuration was (-)-(5R,10R)-cyclozonarone revealed by Cortes et al. [61] over an enantioselective synthesis. Later, Schroder et al. [62] demonstrated the fruitful total synthesis of (-)-cyclozonarone through an expedient Diels-Alder cyclization approach as illustrated in Scheme 20. Initially, the dehydration reaction of (+)-albicanol 147 with  $Tf_2O$ /pyridine occasioned the drima-(8,12), (9,11)-diene 148 in 68% yield, which then subjected to Diels-Alder reaction with benzoquinone 149 resulted a mixture of enolization-oxidation cyclic adducts 150 and 151 in 75-89% yield. Subsequently, on oxidation of cyclic adduct mixture with DDQ primes to (-)-cyclozonarone 152 in 92% yield. Whereas, the targeted sesquiterpene quinone 152 was achieved in 35% yield on extending

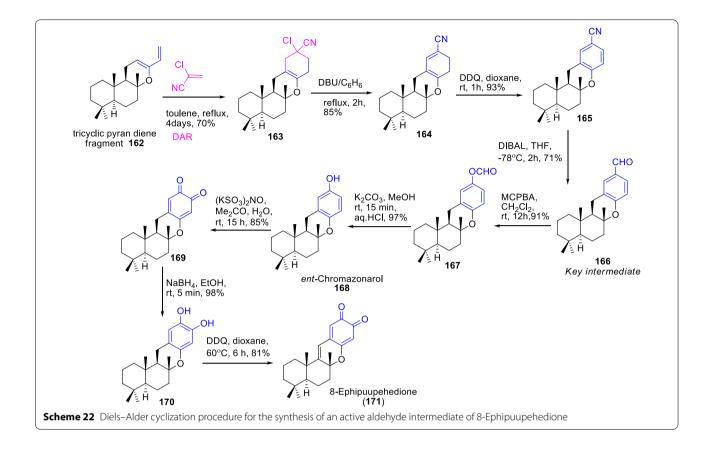




the Diels–Alder reaction time to 36 h without subsequent DDQ oxidation. Therefore, the pragmatic synthesis of **152** was achieved through a controlled Diel-Alder cyclization of diene derivative with benzoquinone over a static reaction period as described in Scheme 20.

Likewise, Miguel del Corral et al. [63], demonstrated the facile Diels–Alder cycloaddition procedure for sesquiterpenoid quinones/hydroquinones with interesting antineoplastic properties (Scheme 21). Primarily, the cycloaddition reaction of three labdanic diterpenoids **153** with *p*-benzoquinone **149** occasioned the corresponding hydroquinones **155** together with autoxidized quinones **156** and **157** as described in method A, Scheme 21. Further, the oxidation of hydroquinones **155** with DDQ was stemmed to the respective naphthohydroquinone **158**. Also, the Diels–Alder reaction of myrceocommunic

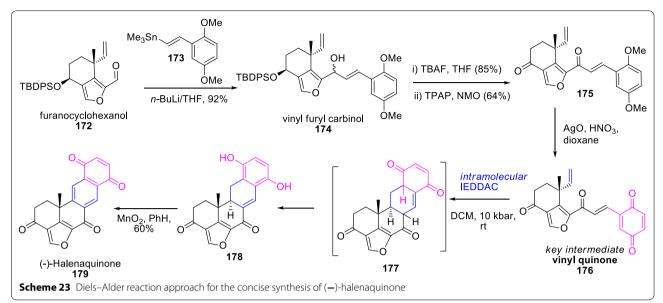




derivatives **153** with naphthoquinone **159** was stimulated the respective diterpenyl anthraquinone **160** and hydroxyanthraquinone **161** as illustrated in method B, Scheme 21. In addition, the stated diterpenylquinones (**156–158**) and diterpenylhydroquinones (**160** and **161**) have been found to be substantial cytotoxic in 0.1–21  $\mu$ M against various human tumor cells such as lung carcinoma (A-549), colon carcinoma (HT-29), murine leukemia (P-388), and malignant melanoma (MEL-28).

Likewise, another marine anti-leukemia sesquiterpene 8-ephipuupehedione 171 was found to be a potent inhibitor of cell-proliferation and associated cancer-pathogenesis paths [64]. As the aspect, Alvarez-Manzaneda et al.[65], demonstrated an facile Diels-Alder cyclization procedure for the synthesis of aldehyde intermediate 166, an essential key synthon for the formation of marine metabolites like ent-chromazonarol 168 and 8-ephipuupehedione 171 as shown in Scheme 22. Primarily, the tricyclic pyran diene fragment 162 was synthetized from sclareol oxide, which then cycloaddition with  $\alpha$ -chloroacrylonitile (dienophile) by DAR procedure provided the regioselctive cyclic adduct 163 in 70%. Afterwards, the successive treatments of cyclic adduct with DBU/C<sub>6</sub>H<sub>6</sub>, DDQ/ dioxane and DIBAL/ THF stemmed the essential key aldehyde intermediate **166** in 71% yield. Therefore, the Diel-Alder cyclization was the static approach that ensued **166** in persuasive yields. Subsequent, Baeyer–Villiger oxidation of **166**, saponification, and DDQ oxidation were motivated the 8-ephipuupehedione metabolite **171**.

As well, the halenaquinone (179), a marine pentacyclic polyketide metabolite with unusual molecular structure, has been acknowledged as a potent antimicrobial agent [66]. Further, Kienzler et al. [67], demonstrated the asymmetric total synthesis of (-)-halenaquinone 179 through inverse-electron demand Diels-Alder cyclization (IEDDAC) approach as labelled in Scheme 23. Primarily, the vinyl furyl carbinol 174 was achieved in 92% yield through C–C functionalized organometallic coupling of pre-prepared [65, 68] furanocyclohexanol 172 and aryl vinyl stannane 173. Succeeding desilylation, oxidative demethylation, and metal oxidation of secondary hydroxyls occasioned the highly stable key intermediate vinyl quinone of **176**. Auxiliary, the high-pressure 10 kbar driven intramolecular IEDDAC resulted in the respective tetracyclic adduct 178 at rt, and the subsequent oxidization with  $MnO_2/PhH$  afford the aromatized (-)-halenaquinone (179) in 60% yield.



## 4 Conclusions

In essence, the Diels–Alder reaction is a versatile synthetic approach to construct the highly complex molecular structures of bioactive natural compounds for clinical and therapeutic applications. Further, the existing assessment highlighted the role of  $\alpha$ -pyrone and terpenoquinone in the synthesis of important bioactive natural compounds by Diels–Alder approach. Moreover, the present review may be beneficial as a template for the future development of new therapeutic leads, and as a key appliance for their drug discovery challenges.

#### Abbreviations

AIBN: Azobisisobutyronitrile; BHT: Butylated Hydroxytoulene; DAR: Diels–Alder reaction; DBU: 1,8-Diazabicyclo[5.4.0]undec-7-ene; DIBAL: Diisobutylaluminium hydride; DMAP: 4-Dimethylaminopyridine; DPPA: Diphenylphosphoryl azide; HIV: Human Inmmunodeficiency Virus; IEDDAC: Inverse electron demand Diels–Alder cyclization; NaHMDS: Sodium bis(trimethylsilyl) amide; NMO: N-Methylmorpholine-N-oxide; TABF: Tetrabutylammonium fluoride; TBSCI: Tert-butyldimethylsilyl Chloride; TBDPSCI: Tert-butyldiphenylsilyl Chloride; TFAP: Tetrapropylammonium perruthenate; TMSSnBu<sub>3</sub>: Trimethylsilyllri-n-butyltin.

#### Acknowledgements

This work was financially supported by the Grants Council of the President of the Russian Federation (# HIII-2700.2020.3) and Russian Scientific Foundation (Grant # 21-13-00304).

#### Authors' contributions

The authors read and approved the final manuscript.

#### Funding

Council on grants of the President of the Russian Federation, НШ-2700.2020.3, Zyryanov Grigory V., Российский Фонд Фундаментальных Исследований (РФФИ), Grant # 21-13-00304, Zyryanov Grigory V.

#### Declarations

#### **Competing interests**

All the authors declare that there is no competitive interest related to this work.

#### Author details

<sup>1</sup> Ural Federal University, 19 Mira St., Ekaterinburg 620002, Russian Federation. <sup>2</sup> Natural Products Division, Department of Chemistry, Sri Venkateswara University, Tirupati 517502, India. <sup>3</sup> Ural Division of the Russian Academy of Sciences, I. Ya. Postovsky Institute of Organic Synthesis, 22 S. Kovalevskoy St., Ekaterinburg 620219, Russian Federation.

Received: 9 January 2022 Accepted: 11 March 2022 Published online: 31 March 2022

#### References

- Hu Y, Chen J, Hu G, Yu J, Zhu X, Lin Y, Chen S, Yuan J. Statistical research on the bioactivity of new marine natural products discovered during the 28 years from 1985 to 2012. Mar Drugs. 2015;13(2015):202–21. https://doi. org/10.3390/md13010202.
- Ghareeb MA, Tammam MA, El-Demerdash A, Atanasov AG. Insights about clinically approved and preclinically investigated marine natural products. Curr Res Biotech. 2020;2:88–102. https://doi.org/10.1016/j.crbiot.2020.09. 001.
- Lee JS. Recent advances in the synthesis of 2-pyrones. Mar Drugs. 2015;13:1581–620. https://doi.org/10.3390/md13031581.
- Marcos IS, Conde A, Moro RF, Basabe P, Diez D, Urones JG. Synthesis of quinone/hydroquinone-sesquiterpenes. Tetrahedron. 2010;66:8280–90. https://doi.org/10.1016/j.tet.2010.08.038.
- Motti CA, Bourguet-Kondracki ML, Longeon A, Doyle JR, Llewellyn LE, Tapiolas DM, Yin P. Comparison of the biological properties of several marine sponge-derived sesquiterpenoid quinones. Molecules. 2007;12:1376–88. https://doi.org/10.3390/12071376.
- Božić T, Novaković I, Gašić MJ, Juranić Z, Stanojković T, Tufegdžić S, Kljajić Z, Sladić D. Synthesis and biological activity of derivatives of the marine quinone avarone. Eur J Med Chem. 2010;45:923–9. https://doi.org/10. 1016/j.ejmech.2009.11.033.
- Bouchez LC, Rusch M, Larraufie MH. Diels–Alder cycloaddition in medicinal chemistry. Curr Org Chem. 2016;20:2358–78. https://doi.org/10.2174/ 1385272820666160216000558.

- Nicolaou KC, Snyder SA, Montagnon T, Vassilikogiannakis G. The Diels– Alder reaction in total synthesis. Angew Chem Int Ed. 2002;41:1668–98. https://doi.org/10.1002/1521-3773(20020517)41.
- Krinochkin AP, Reddy GM, Kopchuk DS, Slepukhin PA, Shtaitz YK, Khalymbadzha IA, Kovalev IS, Kim GA, Ganebnykh IN, Zyryanov GV, Chupakhin ON. 2-Aminooxazoles as novel dienophiles in the inverse demand Diels– Alder reaction with 1,2,4-triazines. Mendeleev Commun. 2021;31:542–4. https://doi.org/10.1016/j.mencom.2021.07.035.
- Chalapala S, Bandi R, Chinnachennaiahgari VB, Perali RS. A convenient synthesis of carbohydrate derived furo/pyrano [2,3-b] pyrans from 2-hydroxymethyl glycals. Tetrahedron. 2017;73:3923–31. https://doi.org/ 10.1016/j.tet.2017.05.069.
- Kopchuk DS, Nikonov IL, Khasanov AF, Giri K, Santra S, Kovalev IS, Nosova EV, Gundala S, Venkatapuram P, Zyryanov GV, Majee A. Studies on the interactions of 5-R-3-(2-pyridyl)-1, 2, 4-triazines with arynes: inverse demand aza-Diels–Alder reaction versus aryne-mediated domino process. Org Biomol Chem. 2018;16:5119–35. https://doi.org/10.1039/C8OB0 0847G.
- Kopchuk DS, Chepchugov NV, Kovalev IS, Santra S, Rahman M, Giri K, Zyryanov GV, Majee A, Charushin VN, Chupakhin ON. Solvent-free synthesis of 5-(aryl/alkyl) amino-1, 2, 4-triazines and α-arylamino-2, 2'-bipyridines with greener prospects. RSC Adv. 2017;7:9610–9. https://doi.org/10. 1039/C6RA26305D.
- Krinochkin AP, Kopchuk DS, Kovalev IS, Santra S, Zyryanov GV, Majee A, Rusinov VL, Chupakhin ON. Direct introduction of a methyl group at the C5-position of 1, 2, 4-triazines: convenient synthesis of 6-functionalized 5-aryl-2, 2'-bipyridines. ChemistrySelect. 2020;5:2753–5. https://doi.org/ 10.1002/slct.202000044.
- Krinochkin AP, Guda MR, Rammohan A, Kopchuk DS, Zyryanov GV, Rusinov VL, Chupakhin ON. Convenient synthetic approach to 5-(het) arylhydrazine substituted 1,2,4-triazines. Chimica Techno Acta. 2020;7:204–8. https://doi.org/10.15826/chimtech.2020.7.4.12.
- Savchuk MI, Krinochkin AP, Rammohan A, Khasanov AF, Kopchuk DS, Egorov IN, Santra S, Zyryanov GV, Rusinov VL, Chupakhin ON. An expedient synthesis of 5-alkynyl-6-aryl-2, 2'-bipyridines. Mendeleev Commun. 2020;30:610–1. https://doi.org/10.1016/j.mencom.2020.09.019.
- Rammohan A, Zyryanov GV. Minireview: remdesivir, a prominent nucleotide/nucleoside antiviral drug. Polycycl Aromat Compd. 2021. https://doi. org/10.1080/10406638.2021.1947331.
- Rammohan A, Bhaskar BV, Venkateswarlu N, Rao VL, Gunasekar D, Zyryanov GV. Isolation of flavonoids from the flowers of *Rhynchosia beddomei* Baker as prominent antimicrobial agents and molecular docking. Microb Pathog. 2019;136: 103667. https://doi.org/10.1016/j.micpath.2019. 103667.
- Reddy JS, Manimala P, Gangababu M, Rammohan A, Yadav JS. Total synthesis of (3R, 4 S)-4-hydroxylasiodiplodin via ring closing metathesis protocol. ChemistrySelect. 2019;4:5345–7. https://doi.org/10.1002/slct. 201900189.
- Bhuvaneswar C, Rammohan A, Bhaskar BV, Babu PR, Naveen G, Gunasekar D, Madhuri S, Reddanna P, Rajendra W. Sophora interrupta Bedd. rootderived flavonoids as prominent antiviral agents against Newcastle disease virus. RSC Adv. 2020;10:33534–43. https://doi.org/10.1039/D0RA0 1820A.
- Sridhar PR, Venkatesh BC, Kalesha S, Sudharani C. The first total synthesis of gobichelin B: a mixed-ligand siderophore of Streptomyces sp. NRRL F-4415. Org Biomol Chem. 2018;16:3732–40. https://doi.org/10.1039/ C8OB00263K.
- McGlacken GP, Fairlamb IJ. 2-Pyrone natural products and mimetics: isolation, characterisation and biological activity. Nat Prod Rep. 2005;22:369– 85. https://doi.org/10.1039/B416651P.
- Baran PS, Burns NZ. Total synthesis of (±)-haouamine A. J Am Chem Soc. 2006;128:3908–9. https://doi.org/10.1021/ja0602997.
- Shin IJ, Choi ES, Cho CG. Total synthesis of (±)-trans-dihydronarciclasine through a highly endo-selective Diels–Alder cycloaddition of 3, 5-dibromo-2-pyrone. Angew Chem. 2007;119:2353–5. https://doi.org/10. 1002/ange.200604612.
- 24. Cho YS, Cho CG. Improved total synthesis of (±)-trans-dihydronarciclasine, devised for large-scale-preparation. Tetrahedron. 2008;64:2172–7. https://doi.org/10.1016/j.tet.2007.12.031.

- Tam NT, Cho CG. Total synthesis of (±)-crinine via the regioselective Stille coupling and Diels—Alder reaction of 3, 5-dibromo-2-pyrone. Org Lett. 2008;10:601–3. https://doi.org/10.1021/ol702907u.
- Tam NT, Cho CG. Total synthesis of (±)-joubertinamine from 3-(3, 4-dimethoxyphenyl)-5-bromo-2-pyrone. Org Lett. 2007;9:3391–2. https:// doi.org/10.1021/ol071381p.
- Smith MT, Crouch NR, Gericke N, Hirst M. Psychoactive constituents of the genus Sceletium NE Br. and other Mesembryanthemaceae: a review. J Ethnopharmacol. 1996;50:119–30. https://doi.org/10.1016/0378-8741(95) 01342-3.
- Ka S, Koirala M, Mérindol N, Desgagné-Penix I. Biosynthesis and biological activities of newly discovered Amaryllidaceae alkaloids. Molecules. 2020;25:4901. https://doi.org/10.3390/molecules25214901.
- Chang JH, Kang HU, Jung IH, Cho CG. Total synthesis of (±)-galanthamine via a C3-selective Stille coupling and IMDA cycloaddition cascade of 3, 5-dibromo-2-pyrone. Org Lett. 2010;12:2016–8. https://doi.org/10.1021/ ol100617u.
- Tam NT, Chang J, Jung EJ, Cho CG. Total syntheses of (±)-Crinine, (±)-Crinamine, and (±)-6a-epi-Crinamine via the regioselective synthesis and Diels—Alder reaction of 3-aryl-5-bromo-2-pyrone. J Org Chem. 2008;73:6258–64. https://doi.org/10.1021/jo8008353.
- Lamoral-Theys D, Andolfi A, Van Goietsenoven G, Cimmino A, Le Calvé B, Wauthoz N, Mégalizzi V, Gras T, Bruyère C, Dubois J, Mathieu V. Lycorine, the main phenanthridine Amaryllidaceae alkaloid, exhibits significant antitumor activity in cancer cells that display resistance to proapoptotic stimuli: an investigation of structure—activity relationship and mechanistic insight. J Med Chem. 2009;52:6244–56. https://doi.org/10.1021/jm901 031h.
- Jung YG, Lee SC, Cho HK, Darvatkar NB, Song JY, Cho CG. Total syntheses of (±)-α-lycorane and (±)-1-deoxylycorine. Org Lett. 2013;15:132–5. https://doi.org/10.1021/ol303157b.
- Shin HS, Jung YG, Cho HK, Park YG, Cho CG. Total synthesis of (±)-lycorine from the endo-cycloadduct of 3, 5-dibromo-2-pyrone and (Ε)-βborylstyrene. Org Lett. 2014;16:5718–20. https://doi.org/10.1021/ol502 792p.
- Sato Y, Kuramochi K, Suzuki T, Nakazaki A, Kobayashi S. The second generation synthesis of (+)-pseudodeflectusin. Tetrahedron Lett. 2011;52:626–9. https://doi.org/10.1016/j.tetlet.2010.11.153.
- 35. Gan P, Smith MW, Braffman NR, Snyder AS. Pyrone Diels–Alder Routes to Indolines and Hydroindolines: syntheses of gracilamine, mesembrine, and  $\delta^7$ -mesembrenone. Angew Chem. 2016;128:3689–94. https://doi.org/10.1002/anie.201510520.
- Jin Z. Amaryllidaceae and Sceletium alkaloids. Nat Prod Rep. 2013;30:849– 68. https://doi.org/10.1039/C6NP00068A.
- Jung YG, Kang HU, Cho HK, Cho CG. β-Silyl styrene as a dienophile in the cycloaddition with 3, 5-dibromo-2-pyrone for the total synthesis of (±)-pancratistatin. Org Lett. 2011;13:5890–2. https://doi.org/10.1021/ ol202525a.
- Cho HK, Lim HY, Cho CG. (E)-β-Borylstyrene in the Diels–Alder reaction with 3, 5-dibromo-2-pyrone for the syntheses of (±)-1-epi-pancratistatin and (±)-pancratistatin. Org Lett. 2013;15:5806–9. https://doi.org/10.1021/ ol4028623.
- Zhao P, Beaudry CM. Total synthesis of (±)-Cavicularin: control of pyrone Diels–Alder regiochemistry using isomeric vinyl sulfones. Org Lett. 2013;15:402–5. https://doi.org/10.1021/ol303390a.
- Zhao P, Beaudry CM. Enantioselective and regioselective pyrone Diels– Alder reactions of vinyl sulfones: total synthesis of (+)-cavicularin. Angew Chem. 2014;53:10500–3. https://doi.org/10.1002/anie.201406621.
- Nelson HM, Gordon JR, Virgil SC, Stoltz BM. Total syntheses of (–)-transtaganolide A, (+)-transtaganolide B,(+)-transtaganolide C, and (–)-transtaganolide D and biosynthetic implications. Angew Chem. 2013;52:6699– 703. https://doi.org/10.1002/anie.201301212.
- Larsson R, Scheeren HW, Aben RW, Johansson M, Sterner O. Biomimetic synthesis toward the transtaganolides/basiliolides. Eur J Org Chem. 2013;2013:6955–60. https://doi.org/10.1002/ejoc.201301092.
- Gordon JR, Nelson HM, Virgil SC, Stoltz BM. The total syntheses of basiliolide C, epi-basiliolide C, and protecting-group-free total syntheses of transtaganolides C and D. J Org Chem. 2014;79:9740–7. https://doi.org/ 10.1021/jo501924u.
- 44. Ando T, Tsurumi Y, Ohata I, Uchida I, Yoshida K, Okuhara M. Vinigrol, a novel antihypertensive and platelet aggregation inhibitory agent

produced by A fungus, Virgaria Nigra I. Taxonomy, fermentation, isolation, physico-chemical and biological properties. J Antibiot. 1988;41:25–30. https://doi.org/10.7164/antibiotics.41.25.

- Yu X, Xiao L, Wang Z, Luo T. Scalable total synthesis of (–)-vinigrol. J Am Chem Soc. 2019;141:3440–3. https://doi.org/10.1021/jacs.9b00621.
- Defrancq E, Gordon J, Brodard A, Tabacchi R. The synthesis of a novel epoxycyclohexane from the fungus Eutypa lata (Pers: F.) TUL. Helv Chim Acta. 1992;75:276–81. https://doi.org/10.1002/hlca.19920750123.
- Shimizu H, Okamura H, Iwagawa T, Nakatani M. Asymmetric synthesis of (–)-and (+)-eutipoxide B using a base-catalyzed Diels–Alder reaction. Tetrahedron. 2001;57:1903–8. https://doi.org/10.1016/S0040-4020(01) 00032-1.
- Tam NT, Jung EJ, Cho CG. Intramolecular imino Diels–Alder approach to the synthesis of the aspidosperma alkaloid from 3, 5-dibromo-2-pyrone. Org Lett. 2010;12:2012–4. https://doi.org/10.1021/ol100489z.
- Liu L, Liu S, Chen X, Guo L, Che Y. Pestalofones A–E, bioactive cyclohexanone derivatives from the plant endophytic fungus Pestalotiopsis fici. Bioorg Med Chem. 2009;17:606–13. https://doi.org/10.1016/j.bmc.2008. 11.066.
- Liu L, Niu S, Lu X, Chen X, Zhang H, Guo L, Che Y. Unique metabolites of Pestalotiopsis fici suggest a biosynthetic hypothesis involving a Diels– Alder reaction and then mechanistic diversification. Chem Commun. 2010;46:460–2. https://doi.org/10.1002/chem.201003129.
- Suzuki T, Watanabe S, Kobayashi S, Tanino K. Enantioselective total synthesis of (+)-iso-A82775C, a proposed biosynthetic precursor of chloropupukeananin. Org Lett. 2017;19:922–5. https://doi.org/10.1021/ acs.orglett.7b00085.
- Dachavaram SS, Kalyankar KB, Das S. First stereoselective total synthesis of Neocosmosin A: a facile approach. Tetrahedron Lett. 2014;55:5629–31. https://doi.org/10.1080/00397911.2021.1952435.
- Lee JH, Cho CG. Total synthesis of (–)-Neocosmosin A via intramolecular Diels–Alder reaction of 2-Pyrone. Org Lett. 2016;18:5126–9. https://doi. org/10.1021/acs.orglett.6b02575.
- Fraga BM. Natural sesquiterpenoids. Nat Prod Rep. 2012;29:1334–66. https://doi.org/10.1039/C2NP20074K.
- Marcos IS, Conde A, Moro RF, Basabe P, Diez D, Urones JG. Quinone/hydroquinone sesquiterpenes. Mini Rev Org Chem. 2010;7:230–54. https:// doi.org/10.1002/CHIN.201101251.
- Gordaliza M. Cytotoxic terpene quinones from marine sponges. Mar Drugs. 2010;8:2849–70. https://doi.org/10.3390/md8122849.
- Castro ME, González-Iriarte M, Barrero AF, Salvador-Tormo N, Muñoz-Chápuli R, Medina MA, Quesada RA. Study of puupehenone and related compounds as inhibitors of angiogenesis. Int J Cancer. 2004;110:31–8. https://doi.org/10.1002/ijc.20068.
- Desoubzdanne D, Marcourt L, Raux R, Chevalley S, Dorin D, Doerig C, Valentin A, Ausseil F, Debitus C. Alisiaquinones and alisiaquinol, dual inhibitors of Plasmodium falciparum enzyme targets from a New Caledonian deep water sponge. J Nat Prod. 2008;71:1189–92. https://doi.org/10. 1021/np8000909.
- Ciavatta ML, Gresa MPL, Gavagnin M, Romero V, Melck D, Manzo E, Guo YW, van Soest R, Cimino G. Studies on puupehenone-metabolites of a Dysidea sp.: structure and biological activity. Tetrahedron. 2007;63:1380– 4. https://doi.org/10.1016/j.tet.2006.11.088.
- Kurata K, Taniguchi K, Suzuki M. Cyclozonarone, a sesquiterpenesubstituted benzoquinone derivative from the brown alga Dictyopteris undulata. Phytochemistry. 1996;41:749–52. https://doi.org/10.1016/0031-9422(95)00651-6.
- Cortés M, Valderrama JA, Cuellar M, Armstrong V, Preite M. Synthesis of (+)-cyclozonarone and the absolute configuration of naturally occurring (-)-cyclozonarone. J Nat Prod. 2001;64:348–9. https://doi.org/10.1021/ np0004146.
- 62. Schröder J, Matthes B, Seifert K. Total synthesis of the marine sesquiterpene quinone (–)-cyclozonarone. Tetrahedron Lett. 2001;42:8151–2. https://doi.org/10.1016/S0040-4039(01)01748-8.
- MigueldelCorral JM, Gordaliza M, Castro MA, Mahiques MM, Chamorro P, Molinari A, García-Grávalos MD, Broughton HB, San Feliciano A. New selective cytotoxic diterpenylquinones and diterpenylhydroquinones. J Med Chem. 2001;44:1257–67. https://doi.org/10.1021/jm001048q.
- Martínez-Poveda B, Quesada AR, Medina MA. The anti-angiogenic
  8-epipuupehedione behaves as a potential anti-leukaemic compound

against HL-60 cells. J Cell Mol Med. 2008;12:701–6. https://doi.org/10. 1111/j.1582-4934.2007.00134.x.

- Alvarez-Manzaneda EJ, Chahboun R, Cabrera E, Alvarez E, Haidour A, Ramos JM, Alvarez-Manzaneda R, Hmamouchi M, Bouanou H. Diels–Alder cycloaddition approach to puupehenone-related metabolites: synthesis of the potent angiogenesis inhibitor 8-epipuupehedione. J Org Chem. 2007;72:3332–9. https://doi.org/10.1021/jo0626663.
- Roll DM, Scheuer PJ, Matsumoto GK, Clardy J. Halenaquinone, a pentacyclic polyketide from a marine sponge. J Am Chem Soc. 1983;105:6177–8. https://doi.org/10.1021/ja00357a049.
- 67. Kienzler MA, Suseno S, Trauner D. Quinones as Diels–Alder Dienes: concise synthesis of (–)-halenaquinone. J Am Chem Soc. 2008;130:8604–5. https://doi.org/10.1021/ja8035042.
- Dounay AB, Overman LE. The asymmetric intramolecular Heck reaction in natural product total synthesis. Chem Rev. 2003;103:2945–64. https://doi. org/10.1021/cr020039h.

#### **Publisher's Note**

Springer Nature remains neutral with regard to jurisdictional claims in published maps and institutional affiliations.

## Submit your manuscript to a SpringerOpen<sup>®</sup> journal and benefit from:

- Convenient online submission
- ► Rigorous peer review
- Open access: articles freely available online
- High visibility within the field
- Retaining the copyright to your article

Submit your next manuscript at > springeropen.com