REVIEW ARTICLE



Overhauling the ecotoxicological impact of synthetic pesticides using plants' natural products: a focus on *Zanthoxylum* metabolites

Innocent Uzochukwu Okagu¹ · Emmanuel Sunday Okeke^{1,2,3} · Wisdom Chinedu Favour Ezeorba⁴ · Joseph Chinedum Ndefo⁵ · Timothy Prince Chidike Ezeorba^{1,6,7}

Received: 14 July 2022 / Accepted: 23 April 2023 / Published online: 6 May 2023 © The Author(s) 2023

Abstract

The reduction in agricultural production due to the negative impact of insects and weeds, as well as the health and economic burden associated with vector-borne diseases, has promoted the wide use of chemicals that control these "enemies." However, the use of these synthetic chemicals has been recognized to elicit negative impacts on the environment as well as the health and wellbeing of man. In this study, we presented an overview of recent updates on the environmental and health impacts of synthetic pesticides against agro-pest and disease vectors while exhaustive reviewing the potentials of natural plant products from *Zanthoxylum species* (*Rutaceae*) as sustainable alternatives. This study is expected to spur further research on exploiting these plants and their chemicals as safe and effective pesticide entities to minimize the impact of their chemical and synthetic counterparts on health and the environment.

Keywords Synthetic pesticides \cdot Herbicides \cdot Insecticides \cdot Fungicide \cdot Zanthoxylum species \cdot Ecotoxicology \cdot Health effects

Responsible Editor: Gangrong Shi

Timothy Prince Chidike Ezeorba timothy.ezeorba@unn.edu.ng

- ¹ Department of Biochemistry, Faculty of Biological Sciences, University of Nigeria, Nsukka, Enugu State 410001, Nigeria
- ² Natural Science Unit, School of General Studies, University of Nigeria, Nsukka, Enugu State 410001, Nigeria
- ³ Institute of Environmental Health and Ecological Security, School of Environment and Safety Engineering, Jiangsu University, Zhenjiang 212013, Jiangsu, China
- ⁴ Department of Chemistry Education, Faculty of Sciences, Ekiti State University, Ado Ekiti, Ekiti, Nigeria
- ⁵ Department of Science Laboratory Technology, University of Nigeria, Nsukka, Enugu State 410001, Nigeria
- ⁶ Department of Genetics and Biotechnology, Faculty of Biological Sciences, University of Nigeria, Nsukka, Enugu State 410001, Nigeria
- ⁷ Department of Molecular Biotechnology, School of Biosciences, University of Birmingham Edgbaston, Birmingham, B15 2TT, United Kingdom

Introduction

The growing trends in urbanization and industrialization in the past few years, with a corresponding ever-growing population, have greatly affected the ecosystem. This global population increase has cast tremendous pressure on existing agricultural practices. Most countries aim to increase food production to meet their growing population demands, predicted to reach nearly 10 billion by 2050 (Yadav et al. 2020). Different agrochemicals, such as pesticides to combat pests and diseases, have recently been very popular. However, it is necessary to ascertain any adopted agricultural practice's sustainability and its tantamount effects on human health and the environment. With the increased crop production, natural products must be developed and utilized as sustainable alternatives to synthetic herbicides, insecticides, and other pesticides (Anaduaka et al. 2023).

Synthetic insecticides and herbicides fall under the general class of chemical pesticides. While insecticide specifically kills disease vectors or insects that infest cultivated plants, herbicide kills weeds and unwanted plants competing with cultivated crops for nutrients, sunlight, and water. Insecticides and herbicides can be specific to human enemies or exhibit a broad-spectrum nature, annihilating harmful and beneficial insects and shrub plants (Smith et al. 2021) (Fig. 3). The mode of action differs from one insecticide or herbicide to another. Some insecticides are classified as stomach poison—which elicits their actions upon ingestion by the insect. In contrast, others are contact poisons or fumigants. Contact poisons elicit their action when in contact with the external surface of insects, while fumigants kill insects when inhaled (Campos et al. 2019).

Similarly, most weeds have narrow leaves, which exhibit a wide range of contrasting biochemical properties to their broadleaf counterparts, which are most-time our cultivated shrubs or plants. These biochemical differences form the basis for many herbicides' selective killing of weeds (Wang et al. 2018). The Weed Science Society of America (WSSA) summarized the biochemical mode of action (MOAs) of generally known herbicides in their publication on http:// www.wssa.net/Weeds/Resistance/WSSA-Mechanism-of-Action.pdf. Many known herbicides work with the inhibition of one of the following enzymes or biochemical pathways; acetyl CoA carboxylase (ACCase), acetolactate synthase (ALS), photosystem I and II, fatty acid and lipid biosynthesis, enolpyruvyl shikimate-3-phosphate synthase (EPSPS), glutamine synthetase, carotenoid biosynthesis, protoporphyrinogen oxidase, and mitosis and meiosis (Westwood et al. 2018). Hence, farmers must adopt a suitable herbicide based on their MOAs that best selectively kills weeds without harming the valuable plants. The toxicity of synthetic pesticides and their metabolite on the ecosystem and human health have raised serious global concerns (Wojciechowska et al. 2016).

Alternative pest and weed management methods are the physical and biological methods (Baker et al. 2020). The physical method refers to using physical means to kill or deter pests, insects, rodents, and weeds from adversely affecting humans and their activities. Traps, predators, fires, temperature control, and barriers are the standard physical pest control methods (Vincent et al. 2009). Physical methods generally have minimal adverse health effects, although many results in serious environmental concerns. For instance, burning weeds fosters global warming, and killing birds and rodents may distort ecological balance and favor species extinction (Gerhards and Schappert 2020).

A viable alternative is the adoption of biological controls, which implies using living organisms to control human enemies. Specifically, introducing a predator, parasite, or causative disease agent to a pest may eliminate or distort the viability of that pest without compromising human health and the environment (Stenberg et al. 2021). Recent studies have discovered that plants such as the *Zanthoxylum species* exudate non-human toxic and environmentally-friendly metabolites, potent toxicants to insect pests and weeds (Hikal et al. 2017). This review presents an overview of the health and environmental implications of chemical pesticides while exposing metabolites of Zanthoxylum species as a recommended alternative source of natural insecticides and herbicides.

Methodology

This study comprises two parts-the first part (Sections 3 and 4) provides an overview of the ecological and health impacts/ consequences of adopting synthetic and chemical pesticides to control agricultural pests and disease vectors. The second part (Section 5) presented an exhaustive review of studies adopting or discovering different natural products or metabolites from Zanthoxylum species as pesticides (insecticides, fungicides, and herbicides). This study adopted the classical or traditional review pattern for literature search, using the following keywords-herbicide, insecticides, non-target species, birds, amphibians, fishes, soil ecosystem, agroecosystem, aquatic ecosystem, atmosphere, air, acute toxicity, chronic toxicity, ocular, nasal, dermal, and oral route. Using Boolean connectors such as "AND" or "OR" where necessary, studies specific to the different subsections were retrieved, emphasizing recent studies (2015 - 2022).

In the second section on Zanthoxylum's metabolites, this study adopted the systematic review pattern for retrieving relevant studies. Works of literature reviewed in this section were retrieved from PubMed, Scopus, and ScienceDirect. Moreover, we searched Google Scholar as a secondary source, using essential keywords and Boolean connectors. After synthesizing the retrieved documents from the primary databases, only 81 non-redundant documents were obtained. The systematic search performed on those primary databases adopted keywords such as (Zanthoxylum) AND [(herbicide) OR (fungicide) OR (insecticide) OR (pesticides)] in their title, abstract, and keywords. We excluded all non-Zanthoxylum literature, works of literature on Zanthoxylum as antibiotics, non-English language literature, and literature not specific to pesticide or vector-killing activities. Moreover, our inclusion criteria comprise all studies on products majorly from Zanthoxylum, such as extracts, characterized compounds, and grounded plant parts, showing pesticide activities. After applying our exclusion and inclusion criteria, 29 studies were reviewed in the second part of this paper.

Ecotoxicological impacts of synthetic pesticides

Synthetic pesticides have been reported to impact the environment negatively, affecting the food web and ecosystems in diverse ways. This section discussed the ecotoxicological and health impact of adopting these synthetic pesticides in agriculture pests and disease vector control.

Impact on non-target species

Despite the ever-growing need and beneficial roles of pesticides, their adverse effect on non-target organisms has been a global concern for decades. Predators act as a biological control measure in controlling the population of pests that are essentially their prey, making them beneficial to the environment. A growing body of evidence from available literature documents the adverse effects of pesticides on the predator population. A plot treated with chlorpyrifos caused a significant reduction in the population of spiders, richness, evenness, and species diversity of collembola relative to the control in a study conducted on grassland in the UK (Fountain et al. 2007; Sánchez-Bayo 2021). Furthermore, foliar application of systemic pesticides of neonicotinoids family such as clothianidin, imidacloprid, admire, acetamiprid, and thiamethoxam resulted in a highly toxic effect on natural enemies when compared to fipronil, buprofezin, and spirotetramat (Kumar et al. 2012; Zhang et al. 2016). Similarly, the spraying of imidacloprid and cypermethrin on the brinjal (also known as nightshades) ecosystem resulted in increased mortality of braconids, predator spiders, and coccinellids when compared to biopesticides and Azadirachta indica (neem) as insecticides (Ghananand T, Prasad CS 2011; Zaller and Brühl 2019).

Furthermore, it has been shown that pesticides can cause a change in predator behavior as well as other developmental parameters such as growth rate, development, and reproductive parameters, for instance, a significant decrease in body size, reduction in morphometric parameters, and hemocyte count in *Pterostichus melas italics* (carabid beetle) (Giglio et al. 2011; Benítez et al. 2018). Similarly, glyphosate-based herbicides caused a change in behavior and survival rate of ground beetles and spiders as well as the effect on the arthropod community, thereby influencing ecosystem biological control (Evans et al. 2010; Schmidt-Jeffris et al. 2022).

Pollinators play vital roles in the agricultural process during pollination. Various species of bees (including *Bombus spp.* and *Apis spp.*) and birds and beetles are essential pollinators and serve as bioindicators in the ecosystem. Continuous and indiscriminate use of synthetic insecticides and pesticides could result in low yield/loss of crops by reducing the population of pollinators (Fishel 2014; Ara, 2021). Similarly, other activities of pollinators are disrupted by pesticide (an insecticide) application, ranging from the efficiency of pollen collection, colony mortality, and foraging behavior (Straub et al. 2022).

Neonicotinoid-based insecticides (such as dinotefuran, thiamethoxam, thiacloprid, and clothianidin) caused lethal and sub-lethal effects on learning, foraging behavior, and memory of the bees (Blacquière et al. 2012; Buszewski et al. 2019). Furthermore, exposure of honey bees to a non-lethal dose of thiamethoxam resulted in substantial mortality due

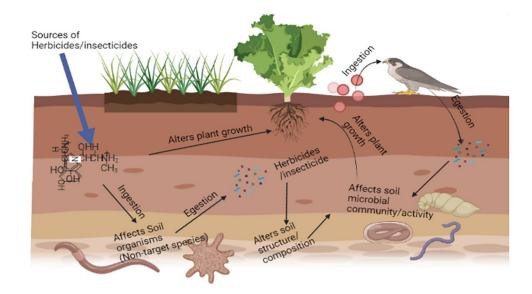
to homing failure, thus putting the colony in danger of collapse (Henry et al. 2012; Giri et al. 2018). Case of high mortality, poor efficiency in pollen collection, and colony collapse as a result of exposure of worker bees to pyrethroid and neonicotinoid insecticides has also been reported (Gill et al. 2012; Wood and Goulson 2017). Several recent review articles report other studies on the effects of pesticides on pollinators (Sponsler et al. 2019; Serrão et al. 2022; Straub et al. 2022). In conclusion, synthetic pesticides harm functional and ecologically beneficial non-target species such as pollinators, biological recalcitrant waste degraders, and bees.

Impact on the soil ecosystem

The continuous use of pesticides in agriculture results in high retention and accumulation of considerable fractions in the soil. The fate of these pesticides is determined by microflora and the properties of the soil, where they undergo various processes such as transport, degradation, adsorption, and desorption (Rasool et al. 2022; Okeke et al. 2022a). After degradation, there is excellent interaction between the pesticides and the soil environment and soil microorganisms, leading to alteration in enzymatic activities, biochemical reactions, and microbial activities (Ahmed and Al-Mutairi 2022; Okeke et al. 2022b). Adversely, certain microbes utilize applied pesticides as an energy source to support their population growth and concomitant soil ecosystem disturbance (Fig. 1). Specifically, chlorpyrifos was found to act as a carbon source, increasing the growth of a bacterial isolate from agricultural soil irrigated with wastewater (Farhan et al. 2021). Several biochemical reactions in the soil, such as ammonification, nitrification, and nitrogen fixation, are adversely affected by herbicides and insecticides via the deactivation/activation of specific soil enzymes and impacting the efficiency and population of soil microorganisms. Whether soil biochemical reaction will be increased or decreased is a function of the synergistic interaction between microorganisms, pesticides, and soil properties (Alengebawy et al. 2021). Within a pesticide concentration of 2.5 kg/ha-5.0 kg/ha, the population of Azospirillum spp. was found to be significantly increased, as well as its ammonification rate in vertisol and laterite soils on which Arachis hypogaea L. was planted but showed reverse effect at higher concentrations (Srinivasulu et al. 2012).

The rhizosphere microbial community improves soil quality by participating in nutrient and biogeochemical cycles, improving crop yield (Li et al. 2022a). A recent study shows that glyphosate caused a perturbation in the rhizosphere microbial community (Newman et al. 2016; Lu et al. 2017). More so, pesticide applications have also been reported to kill or inhibit some microorganisms and outnumber another group, thereby affecting competition

Fig. 1 Impact of herbicide/ insecticides on soil ecosystem



among them. Notably, endosulfan application resulted in a 76% increase in bacterial biomass and a 47% reduction in fungal biomass (Xie et al. 2011; Arora and Sahni 2016). Mineralization of soil organic matter has also been reported to be significantly affected by pesticide application. This crucial soil property influences productivity and soil quality. For instance, soil organic matter was significantly reduced, followed by applying four different herbicides (prime extra, atrazine, glyphosate, and paraquat) (Sebiomo et al. 2011; Athiappan et al. 2022).

Synthetic pesticides have been reported to adversely affect microbial biomass growth, metabolic activities, and colonization (Mandl et al. 2018; Zaller et al. 2018). Also, their negative impacts on valuable soil enzymes, essential in agriculture, decomposition of organic matter, and nutrient cycling cannot be overemphasized (Pattanayak et al. 2022). Other recent findings on the effects of synthetic pesticides on soil and agroecosystems are summarized in recent reviews (Galhardi et al. 2021; Mehdizadeh et al. 2021). We conclude that synthetic pesticides affect the soil and agroecosystems by distorting regular nutrient cycling, soil biomass, mineralization, and agro-productivity.

Impact on aquatic and air ecosystems

There is uncontrollable downward movement or leaching of pesticides from agricultural fields into water bodies where non-target species, including fishes and other aquatic organisms, are affected, thereby causing a threat to biodiversity and an imbalance in ecosystem equilibrium (Ahmad Dar 2016) (Fig. 2). Pesticides can find their way into the aquatic environment through various routes such as industrial effluent, accidental spillage, washing of spray equipment after spraying, surface runoff, and movement from

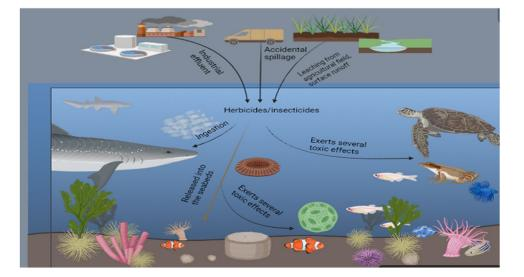


Fig. 2 Impact of herbicide/ insecticides in aquatic ecosystem

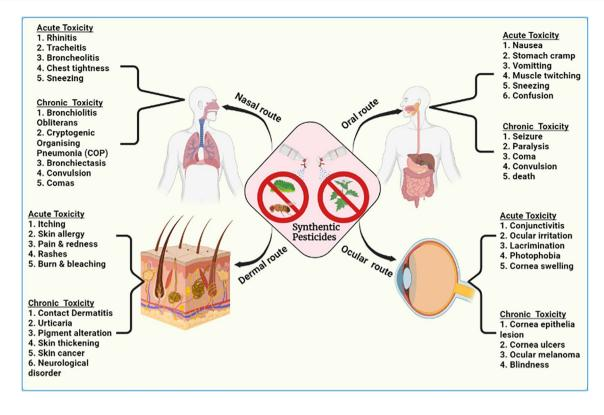


Fig. 3 Human health impacts of synthetic pesticides

pesticides-treated agricultural fields (Dhawan et al. 2017). The bioaccumulation of pesticides in the tissues and organs of aquatic organisms has also been reported (Yadav et al., 2018). The continuous deposition of pesticides in the aquatic environment has erupted enormous public health concerns. They pose a significant risk to the aquatic ecosystem and consequent long-term effects on humans throughout the food chain (Kumar et al. 2021).

Similar to the aquatic environment, pesticides in the air can arise through volatilization from applied agricultural fields or surfaces, aerial application, and spray drift. Wind speed and droplet size are key factors determining the drift's extent. In contrast, the volatilization rate is determined by ambient temperature, wind speed, humidity, the vapor pressure of the pesticide constituents, the surfaces where the pesticides settle, and the time after pesticide treatment (Kaur and Garg 2014). The volatile nature of pesticides poses a significant risk to the atmosphere, making them prone to pollution (Rajmohan et al. 2020). In a study conducted in Washington and California in the United States, organophosphorus pesticides were detected from environmental samples from surfaces and air after spraying agricultural fields (Armstrong et al. 2013; Sharma et al. 2019; Okeke et al. 2022d).

Amphibians are found in various terrestrial, arboreal, and aquatic ecosystems. There are increasing global environmental concerns over the declining population of amphibians worldwide; while most are almost to extinction, a considerable number are already endangered species (Ockleford et al. 2018). Although numerous problems are responsible for such population drop, herbicides and insecticides are significant contributors. Climate change and global warming have caused temperatures to become warmer, thereby increasing the impact of pesticides on the population of amphibians (Johnson et al. 2013; Prasad and Prasad 2022). Other factors include the permeable nature of the skin, the rudimentary immune system, and the terrestrialaquatic cycle of amphibians (Varga et al. 2018).

Birds are not spared from the hazardous effects of pesticides; they are exposed to these toxic chemicals through ingestion of treated seeds, the spray, treated crops, contaminated water, and contaminated baits (Richard et al. 2021). Certain insecticides, such as organophosphates and carbamates, have been shown to cause bird mortality (Jayaraj et al., 2016). Ground-nesting birds, such as grassland birds in America, were reduced in population due to pesticide toxicity (Mineau and Whiteside, 2013; Gunstone et al. 2021). Various insecticides (such as carbofuran, cholinesterase inhibitors-fenthion, phorate, and carbofuran) and herbicides applied to rice fields have been reported to be highly toxic to birds causing a wide range of mortality and reproductive toxicity (Mladenović et al. 2018) Mladenović, Milan 2018.

The synergistic interaction of fish with the chemical, biological, and physical environment makes them a vital component of the aquatic ecosystem. They are an essential part of the marine food web as they are a food source for other ecosystem members like marine mammals and sea birds. Pesticides have generally been reported to affect fish populations in the aquatic ecosystem, as they have been reported to contribute to the mortality of fish globally. The presence of pesticides in the aquatic environment, even at low concentrations, could still pose a harmful effect on marine organisms (Mladenović et al. 2018). The ability of fishes to bioaccumulate toxic chemicals makes them susceptible to pesticides. Alterations in the biochemical parameters of aquatic organisms could serve as a bioindicator for evaluating the health of aquatic organisms (Poopal et al. 2017). A recent study reported a change in biochemical and histological parameters of Cirrhinus mrigala (freshwater fish) after exposure to certain pesticides (Ghayyur et al. 2021). Exposure to pesticides caused severe damage to various fish organs such as the alimentary canal, brain, liver, and gill, suggesting that such concentration of pesticide could cause harm to consumers (Nwani et al. 2021). Another independent study shows that organophosphate pesticides could cause an alteration to vitellogenesis in catfish, thereby hindering catfish farming (Shahjahan et al. 2017). Other toxic effects of pesticides on fishes are the distortion of their olfactory senses, which aids them in locating food, avoiding predators, and mating. Some of these effects and many more are summary in a few recent reviews (Kasumyan 2019). We conclude by asserting from abovementioned studies that synthetic pesticides to greater extent detrimentally affect the aquatic ecosystem and a lesser extent the air ecosystem.

Impacts of synthetic pesticides on human health

Regardless of the ease of eliminating weeds and insects with herbicides and insecticides, there are countless reports on their adverse effects on human health (Nicolopoulou-Stamati et al. 2016). The predisposing factors that determine the severity of the harmful effects caused by exposure to these toxicants are the nature of the chemical toxicant, length of time of exposure, the quantity taken by the cells, age of the individual, immune status, and presence of underlying ailment or other comorbidities (Alengebawy et al. 2021). These chemicals, on exposure, gain entry through the skin (dermal contact), inhalation into the lungs, orally ingested from the mouth, or making contact with the eyes. In the human or animal body, these herbicides or insecticides could be metabolized, excreted, or bioaccumulated in the body's adipose (Thapa et al. 2021).

The health implications of insecticides and herbicides range from acute to chronic conditions depending on the severity of the impact (Hassaan and El Nemr 2020) (see Tables 1 and 2). Acute health conditions are short-term and are experienced immediately after a single exposure, whereas chronic conditions are long-term and occur many months and years after exposure. Acute effects or symptoms are immediately felt or experienced on these organs through their entry point. Acute effects include rashes, blisters, coughing, nausea, dizziness, diarrhea, stinging eyes, and even death from extreme toxicity or extended exposure to acute toxicants (Nicolopoulou-Stamati et al. 2016). Chronic conditions are primarily due to the accumulation of toxicants that may seem harmless in the body's cells over a long period. Chronic conditions are debilitating and range from cancers, tumors, infertility, and reproductive problems to damage to the liver, kidneys, lungs, and other body organs. Summarily, synthetic chemical herbicides and pesticides may cause dermatological, gastrointestinal, cognitive impairment and neurodegeneration, carcinogenic, respiratory, reproductive, and hormonal/endocrine imbalances (Hu et al. 2015; Sarailoo et al. 2022). The health impact of synthetic insecticides and herbicides varies among the different types and classes of the pesticide. The U.S. Environmental Protection Agency (EPA) has classified pesticides based on their toxicity into four categories (I-IV): oral LD₅₀, inhalation LC_{50} , dermal LD_{50} , time-span eye effects, and time-span skin effects. Category I pesticides are regarded as the most toxic pesticide, while category IV is the least toxic (EPA 2014).

Apart from the exposure to toxic chemicals from herbicides and insecticides as a result of man's occupational, accidental, or intentional activities, many individuals still come in constant with residues from everyday foods and beverages (Kumar et al. 2020). These chemical residues are recalcitrant and are difficult to wash off from agroproduces thoroughly. Hence, they are consumed as long as their concentration may be lower than the legislatively determined safe concentration. However, certain toxicity levels can still be experienced due to the synergistic effects of several minute residues that may be ascertained to be safe (or have a lower concentration than the legislatively acceptable dose) (Yigit and Velioglu 2020). Although synthetic insecticides and herbicides are classified into several groups based on their mode of action and the class of their active chemicals, their impact on health may vary among synthetic pesticides in the same class.

Insecticide class	Active ingredient Mode of actions	Mode of actions	U.S. EPA toxicity category	Acute and chronic health impact	References
Organophosphate	Chlorpyrifos	Inhibition of acetylcholinesterase activity	Π	Headache, migraine, sialorrhea and drooling, myoclonus, vomiting, diar- rhea, respiratory depression, convul- sion, syncope, pinpoint pupils, and endocrine disruptor.	(Darwiche et al. 2018; Ubaid ur Rahman et al. 2021)
	Malathion	Inhibiting acetylcholinesterase and causing cholinergic crises and death in insects like lice.	II	Headache, hypersalivation, muscular dystrophy, nausea, diarrhea, respiratory depression, convulsion, loss of coordi- nation, and anisocoria.	(Severcan et al. 2019; Kata 2020; Badr 2020)
	Methyl parathion	Inhibiting acetylcholinesterase and causing cholinergic crises and death in insects	I	Headache, migraine, sialorrhea and drooling, myoclonus, vomiting, diar- rhea, respiratory depression, convul- sion, syncope, pinpoint pupils, and endocrine disruption.	(Garcia et al. 2003; Ruckart et al. 2004)
	Phosmet	Inhibiting pseudocholinesterase and ace- tylcholinesterase and causing choliner- gic crises and death in insects	Π	Headache, migraine, sialorrhea and drooling, myoclonus, vomiting, diar- rhea, respiratory depression, convul- sion, syncope, pinpoint pupils, and endocrine disruption.	(Good et al. 1993; Anastassiadou et al. 2021)
	Acephate	By contact or ingestion by the sucking or biting insect, acephate fosters their killing by inhibiting acetylcholinester- ase. Hence, acetylcholine accumulated, causing the debilitating cholinergic crisis.	H	Migraine, sialorrhea and drooling, myo- clonus, vomiting, diarrhea. Respira- tory depression, convulsion, syncope, pinpoint pupils, endocrine disruptor	(Dhanushka and Peiris 2017)
Organochlorine	Endosulfan	Induces ROS-mediated DNA damage in insects' cells, thereby stimulating DNA damage response (DDR).	-	Allergy, burning, and tingling of the skin, headache, dizziness, lack of coordination, stomach upset, diarrhea, vomiting, tremor, convulsion, nervous coordination loss, hypoventilation, and coma.	(Kucuker et al. 2009; Beyger et al. 2012; Dai et al. 2014; Téllez-Bañuelos et al. 2019)
N-methyl carbamate	Aldicarb	By contact or ingestion by the insects, aldicarb causes cholinergic crises in the insect by inhibiting cholinesterase.	1	Muscle dystrophy, dizziness, profuse per- spiration, headache, drooling, vomiting, abdominal cramp, stooling, loss of nervous coordination, and pulmonary edema in severe cases.	(Risher et al. 1987; Baron 1994)
	Carbaryl	Carbaryl reversibly inhibits acetylcho- linesterase, causing cholinergic crises, then the death of the insects.	II	Muscle dystrophy, dizziness, profuse per- spiration, headache, drooling, vomiting, abdominal cramp, stooling, loss of nervous coordination, and pulmonary edema in severe cases	(Marian et al. 1983; Fattahi et al. 2012; Toumi et al. 2016; De Jesús Andino et al. 2017; Yang et al. 2020)

68003

Active ingredient Mode of actions Pyrethrins Naturally contain six refined natural	U.S. EPA			
Naturally contain six ref	category		Acute and chronic health impact	References
esters from the flower extract that alters the activities of the Na ion channels of the nerves, resulting in nerve firing and death.	efined natural III and IV sr extract that alters Va ion channels of in nerve firing and		Skin and upper respiratory tract allergy, (Petroski and Stanley 2009) asthma, breathing difficulty	(Petroski and Stanley 2009)
Contains single synthetic esters that alter the activities of the Na ion channels of the nerves, resulting in nerve firing and death.	tic esters that alter II Va ion channels of in nerve firing and	Facial burn, burn skin, headache, dination, irritat or touch, diarrh convulsion, ner and numbness.	acial burn, burning, and tingling of the skin, headache, dizziness, lack of coor- dination, irritability to cracky noise or touch, diarrhea, vomiting, tremor, convulsion, nervous coordination loss, and numbness.	 Facial burn, burning, and tingling of the (Bradberry et al. 2005; Chrustek et al. skin, headache, dizziness, lack of coordination, irritability to cracky noise or touch, diarrhea, vomiting, tremor, convulsion, nervous coordination loss, and numbness.

Sustainable alternative to toxic synthetic pesticides—natural metabolites from *Zanthoxylum species*

Malaria, leishmaniasis, and other diseases whose causative organisms are transmitted by vectors are increasingly causing significant problems for humans, leading to many sicknesses and death (Eder et al. 2018). Moreover, agricultural activities for food production are threatened by disease-carrying pests and destructive insect pests (Chanda et al. 2017). This situation is aggravated by the growing resistance of these vectors to available insecticides and synthetic pesticides, making the vectors thrive and promoting the spreading of disease-causing organisms (Wilson et al., 2020). These synthetic chemicals also constitute acute and chronic toxicity to humans because of their poor selectivity. Moreover, their persistent nature fosters their accumulation in the environment, causing significant harm to living organisms in soil and water bodies (Nwani et al. 2013, 2021). Hence, the need for a more sustainable alternative for disease prevention, vector control, and agricultural purposes, with adverse effects on human health, our environment, and the ecosystem.

In recent years, research efforts have been directed into seeking and applying secondary metabolites or natural products from plants, microbes, or animals for sustainable management of human disease vectors and agricultural pests (Okeke et al. 2021; Ezeorba et al. 2022; Okagu et al. 2022; Enechi et al. 2022). These natural products are usually environmentally friendly and non-toxic to humans and effectively repel or kill these harmful pests. We shall review recent findings on interesting metabolites from *Zanthoxylum species* as a potential source of sustainable natural pesticides.

The Zanthoxylum genus is an exciting member of the Rutaceae family containing over 250 species of deciduous and evergreen trees, shrubs, and climbers, which are native to the subtropical regions of the world. Members of the Zanthoxylum species have reported interesting metabolites and volatile organic chemicals with tremendous pesticide activities. Although some studies have reported these phytochemicals of agricultural and pest-control interest to be present in polar fractions (ethanoic, methanolic, and aqueous fractions) of different Zanthoxylum plant parts (fruits, leaves, and bark), the majority of studies have identified these phytochemicals in the fractions of the essential oil obtained either by hydro or steam distillation. In more detail, we shall discuss some of these Zanthoxylum metabolites based on their application as (a) animals and human disease vector control, (b) plant foliage insect pest control, (c) stored grain pest control, (d) phytogenic fungi control, and (e) weed control.

Herbicide class	Active ingredients	Active ingredients Mechanism of actions	U.S. EPA toxicity category	Health implication		References
				Acute	Chronic	
Chlorophenoxy herbicides	2,4-Dichloro- pheno xyacetic acid	An auxin analog that stimulates uncontrol- lable and lethal growth in plants.	Ш	Skin allergy, nausea, head- ache, diarrhea, confu- sion, and mode change. Muscle weakness in occupationally exposed individuals	Endocrine disruption and non-Hodgkin's lymphoma	(Chen et al. 2018; Curi et al. 2019; Ju et al. 2019)
	Mecoprop	An auxin analog that stimulates uncontrol- lable and lethal growth in plants.	Π	Skin and mucus membrane reactions. Nausea, diar- rhea, delirium, bizarre, and muscular dystrophy	Immune system disrup- tion, non-Hodgkin's lymphoma, interference with blood clotting.	(Metayer et al. 2013)
Chloroacetanilide	Acetochlor	Long-chain fatty acid inhibitors	IV	Irritating to skin, eyes, and respiratory tract	No studies have shown its chronic health effect on man	(Yu et al. 2017; Tian et al. 2019; Chang et al. 2020)
Anilide	Propanil	Inhibition of photosystem II	III (oral) and IV (dermal)	Irritating to skin, eyes, and respiratory tract	No consensus on the chronic health impact	(Villarroel et al. 2003; Rob- erts et al. 2009)
Triazine	Atrazine	Photosystem II inhibitor	N	Irritant to skin, eyes, res- piratory tract. Abdominal cramp, nausea, and diarrhea	No consensus on the chronic impact	(Lim et al. 2009; Nwani et al. 2010; Jestadi et al. 2014; Gustafson et al. 2015; de Paiva et al. 2017)
Benzoic acid or chloro- phenoxy herbicide	Dicamba	An auxin analog that stimulates uncontrol- lable and lethal growth in plants.	Ξ	Skin allergy, anorexia, nausea, muscular dystro- phies, bradycardia, and dyspnoea	Liver, intrahepatic bile duct cancer, lymphocytic leukemia, mantle cell lymphoma	(Soloneski et al. 2016; Lerro et al. 2020)
Organophosphorus	Glyphosate	Shikimic acid pathway inhibitors	Ξ	Irritating to skin, eyes, and respiratory tract.	No consensus on the chronic health impact	(Myers et al. 2016; Soloneski et al. 2016; Tarazona et al. 2017; Van Bruggen et al. 2018; Pei- llex and Pelletier 2020)
Village	Paraquat	Photosystem 1 inhibitors	п	Chest burn, itches in the mouth, throat, chest, upper abdomen, vomit- ing, giddiness, migraine, lethargy, cracked and dry feet and palm, and skin ulceration.	Parkinson's disease, kid- ney and heart failure, and pulmonary fibrosis	(Nakai et al. 1981; Dinis- Oliveira et al. 2008; Yu et al. 2014; Hashemi et al. 2017; Elenga et al. 2018; Isha et al. 2018)
Anilines	Pendimethalin	Inhibit cell division and elongation.	IV	Irritating to skin, eyes, and respiratory tract	No consensus on the chronic health impact	(Strandberg and Scott- Fordsmand 2004; Vighi et al. 2017; Ahmad et al. 2018)
Pyridinones	Fluoridone	Interfere with the carot- enoid biosynthetic pathway	IV	Irritating to skin, eyes, and respiratory tract	No consensus on the chronic health impact	(Hamelink et al. 1986; Yi et al. 2011)

🙆 Springer

Zanthoxylum species for animals and human disease vector control

Vectors are carriers of disease pathogens for transmission to the host, majorly humans and animals (Wilson et al. 2017). Several studies have identified some *Zanthoxylum species*' plant extracts, fractions, and metabolites with insecticidal, larvicidal, pupicidal, or repellency of animal and human disease vectors. Common examples of these vectors (Table 3) are *Aedes aegypti* and *Aedes albopictus* (mosquito variants that are a carrier of yellow fever, zika fever, dengue fever, and chikungunya viruses), Culex pipiens pallens (mosquito variants and carrier of bancroftian filariasis and West Nile virus), Anopheles gambiae (carrier of *Plasmodium falciparum*), and Stomoxys calcitrans (stable flies, vector of many blood-borne zoonotic diseases) (Wilson et al. 2020; Chala and Hamde 2021).

A recent study by Soonwera et al. (2022) identified limonene as the major component of the essential oil of Zanthoxylum limonella dried fruits having larvicidal and pupicidal activities against Aedes aegypti and Aedes albopictus with an LC₅₀ range of 2.5-3.7 % and LT₅₀ range of 0.1–0.3 h). An earlier study from the same lab reported that the essential oil fraction of the Z. limonella dried fruits was potent against Aedes aegypti and Culex quinquefasciatus, expressing adulticidal, larvicidal, pupicidal, and oviposition deterrence activities (Soonwera and Phasomkusolsil 2017). In detail, well-developed adult insects expressed lethality (LC₅₀ of 5.7-6%) after 24 h of exposure to 10% oil in ethanol. In contrast, a 100% mortality of larva and pupae was reported after the same time. Finally, it was discovered that the EO of Z. limonella caused a negative oviposition index (ranging from -0.89 to -1.00) in both insect vectors, implying a deterrence in their egg-producing activities and reproduction (Soonwera and Phasomkusolsil 2017).

Zanthoxylum piperitum is another exciting source of insecticidal and vector-controlling metabolites extensively explored in recent studies. Different studies have isolated valuable metabolites from the plant's barks, fruits, and seeds (Kamsuk et al. 2007a; Hieu et al. 2012a; Kim and Ahn 2017). Important and bioactive lignans and alkaloids extracted from the bark of Z. piperitum were reported with insecticidal and larvicidal activities against the wild Culex pipiens pallens and Aedes aegypti (Kim and Ahn 2017). The spectrometric analysis identified (-)-asarinin, sesamin, and (+)-xanthophyll- γ , γ -dimethylallylether (XDA) as the major lignins, while pellitorine was the most abundant alkaloid in the fraction. Purified XDA gave a reasonable LC₅₀ of 0.27 and 0.24 mg/l against C. pipiens pallens and Ae. Aegypti, respectively, although lower than synthetic temphos (LD50 of 0.006 and 0.009 mg/l, respectively) (Kim and Ahn 2017). Older studies on the same plants (as summarized in Table 3) have reported the potencies of the essential oils extracted from their fruits and seeds as insect fumigant and repellent against the zoonotic vectors (Stomoxys calcitrans and Mansonia uniformis) and numerous insect vectors of human diseases (Kamsuk et al. 2007a; Hieu et al. 2012a).

In another study, essential oils from Z. acanthopodium aerial parts were shown to be cytotoxic to malaria vectors, A. anthropophagus and A. Sinensis, with LC_{50} and LC_{90} values of 36.00 and 101.49 mg/L and 49.02 and 125.18 mg/L, respectively, supporting its traditional use in killing insects in China and some other Asian countries (He et al. 2018). The authors further showed that estragole, eucalyptol, β-caryophyllene, *cis*-linalool oxide, and *cis*-limonene oxide were the major constituents of the essential oils, with estragole and eucalyptol suggested to be responsible for the cytotoxicity of the essential oils against the two vectors. Estragole was cytotoxic against An. Anthropophagus and An. Sinensis with LC_{50} and LC_{90} values of 38.56 and 95.90 mg/L and 41.67 and 107.89 mg/L against An. Anthropophagus and An. Sinensis, respectively. Similarly, eucalyptol was cytotoxic with LC50 and LC90 values of 42.41 and 114.45 mg/L and 45.49 and 124.95 mg/L against An. Anthropophagus and An. Sinensis, respectively.

Essential oil from Z. bungeanum fruits was shown to have repellant effects against the malaria vector (the malaria parasite-carrying insect), Aedes aegypti, supporting the traditional use of the plant in Thailand and other countries (Chaithong U, Kamsuk K, ChoochoteW, Jitpakdi A, Tippawangkosol P, Tuetun B, Champakaew D 2006). In addition, the repellency of the essential oil was compared with a synthetic repellant, N, N-diethyl-3-methyl benzamide, against selected mosquitoes; A. Gardner, A. barbirostris, Armigeres subalbatus, C. tritaeniorhynchus, C. gelidus, C. vishnui group, and Mansonia uniformis. The essential oil was shown to effectively repel all the insects (100% repellency) compared to the synthetic repellant, which repelled only 99.7% of the insects in the field; however, the synthetic insecticide had slightly higher repellant action in the laboratory (Kamsuk et al. 2007b). Further investigation into the mechanism of this repellency and the specific contents of the essential oil responsible for the activity is recommended. In another study, essential oil from Z. armatum seeds gave good cytotoxic activity when exposed to the larva of Aedes aegypti, Culex quinquefasciatus, and Anopheles stephensi with LC₅₀ values of 49, 54, and 58 ppm, respectively, supporting the traditional use of the plant in vector control for malaria prevention in India (Tiwary et al. 2007). Further study on the insecticidal activities of Z. armatum showed that extracts of the stem bark strongly repelled A. gambiae (Mikolo et al. 2009), showing that the plant has promising applications in controlling Anopheles species and preventing malaria as well as minimizing the environmental concerns associated with synthetic insecticides that are used as vector control strategies.

Iable 3 Natural Inetadoli	ues irom <i>zannoxyum</i> .	Idole 5 Natural Incladouties from <i>Zantnoxytum species</i> for antinal and numbin diseases vector control	In alseases vector control			
Zanthoxylum sp.	Plant part	Extract	Isolated and characterized compounds	Biological activities	Animal/human insect vectors	Ref.
Zanthoxylum limonella	Dried fruits	Essential oil	Limonene	Larvicidal and pupicidal (LC ₅₀ ranging 2.5–3.7%)	Aedes aegypti and Aedes albopictus	(Soonwera et al. 2022)
Zanthoxylum limonella	Dried fruits	Essential oil	N/A	Adulticidal (mortality in 24 h with LC_{50} of 5.7–6.0%, larvicidal (100% larva mortality in 12–24 h) LT50 for their larva and pupae is 0.24–4.11 h, and oviposition deter- rents (negative oviposi- tion index of -0.64 to -1.00	Aedes aegypti and Culex quinquefasciatus	(Soonwera and Phasomku- solsil 2017)
Zanthoxylum piperitum	Bark	Lignans and alkaloids	Lignin [(-)-asarinin, sesa- min and (+)-xanthoxylol- γ,γ-dimethylallylether (XDA)] and alkaloid [pellitorine]	Insecticidal and larvicidal LD ₅₀ (XDA) 0.27 and 0.24 mg/l against C. pipiens pallens and Ae. Aegypti, respectively. Lower than synthetic temephos with LD50 of 0.006 and 0.009 mg/l	Wild <i>Culex pipiens pallens</i> (Kim and Ahn 2017) and <i>Aedes aegypti</i>	(Kim and Ahn 2017)
Zanthoxylum heitzii	Bark, leaf, and seed	n-Hexane using acceler- ated solvent extraction and Soxhlet extraction	N/A	Anti-protozoan, anti- malaria parasite (LD ₅₀ = 102 ng/mg)	Anopheles gambiae	(Overgaard et al. 2014b)
Zanthoxylum fagara (L.)	Aerial parts	Methanol and ether extracts	N/A	Larvicidal LC ₅₀ of 338.8–396.2 μg/ ml	Dengue mosquito	(De La Torre Rodriguez et al. 2013)
Zanthoxylum piperitum and Zanthoxylum armatum	Seed	Essential oil	Cuminaldehyde, thymol, (1S)-(-)-verbenone, (-)-myrtenal, carvac- rol, (S)-(Z)-verbenol, Zanthoxylum piperitum steam distillate, cuminyl alcohol, Zanthoxylum armatum seed oil, piperi- tone, (-)-(Z)-myrtanol, and citronellal	Insecticidal fumigant tox- icity- LC ₅₀ , 0.075–0.456 μg/cm ³ And ache inhibition (IC50–1.20–2.73 mM).	Stomoxys calctirans (female stable fly)	(Hieu et al. 2012a)

Table 3 Natural metabolites from Zanthoxylum species for animal and human diseases vector control

Zanthoxylum sp.	Plant part	Extract	Isolated and characterized Biological activities compounds	Biological activities	Animal/human insect vectors	Ref.
Zanthoxylum pipertium Fruit	Fruit	Essential oils	N/A	Insecticidal repellent betterFemale Aedes aegypti, than synthetic N,N-die- hedes gardnerii, Anop thyl-3-methylbenzamidethyl-3-methylbenzamideAedes gardnerii, Anop 	Female Aedes aegypti, Aedes gardnerii, Anoph- eles barbirostris, Armig- eres subalbatus, Culex tritaeniorhynchus, Culex gelidus, Culex vishnui group, and Mansonia uniformis	(Kamsuk et al. 2007a)

68008

Additionally, Samita et al. (Samita et al. 2013) prepared different solvent extracts of the stem bark of Z. pyracantha, a medicinal plant used in killing mosquitoes in Kenya, and tested their activities against the larva of A. gambiae. The extracts elicited larvicidal activities, with dichloromethane extract being the most active. Bioactivity-directed fractionation of the dichloromethane extract yielded zanthoxoaporphines A, B, C, and sesamin. These isolates also gave potent larva-killing activities with sesamin and zanthoxoaporphine A, showing excellent larvicidal potentials with LC₅₀ values of 10.3 and 11.1 µg/ml after 72 h exposure. Similarly, Hieu et al. (Hieu et al. 2012b) evaluated the potential application of two Z. species, viz. Z. bungeanum, and Z. armatum, as natural insecticides. Solvent extracts and essential oils from the species and their secondary metabolites (cumin aldehyde, thymol, (1S)-(-)-verbenone, (-)-myrtenal, carvacrol, (S)-(Z)-verbenol, and cuminyl alcohol from Z. bungeanum, and piperitone, (-)-(Z)-myrtanol and citronellal from Z. armatum) demonstrated moderate toxicity against Stomoxys calcitrans (with LC₅₀ values of 0.075-0.456 µg/ ml). However, the insecticidal activities of the plants and their compounds were lower than those of two synthetic organophosphorus insecticides, chlorpyrifos, and dichlorvos. Some of the isolated compounds, citronellyl acetate, α -pinene, thymol, carvacrol, and α -terpineol, inhibited acetylcholinesterase activities in the insect. However, the acetylcholinesterase-inhibitory effect was not directly linked with the insecticidal activities.

The activities of Z. heitzii against many types of insects have been reported (Mikolo et al. 2009; Overgaard et al. 2014a), supporting the traditional application of the root bark decoctions in controlling vectors of many human diseases. Secondary metabolites isolated from Z. heitzii stem bark (dihydronitidine, caryophyllene oxide, pellitorine, and sesamin) showed insecticidal activities against the adult and larvae stages of A. gambiae. Specifically, pellitorine inhibited both stages (with LD_{50} values of 50 ng/mg and 13 μ g/ ml against insects and larvae, respectively), while caryophyllene oxide and sesamin inhibited only the larval stage with $LD_{50} > 150 \mu g/ml$. When combined, these compounds were also synergistic, exhibiting higher toxicity to both insect stages than their individual effects when used alone (Moussavi et al. 2015). This report has positioned phytochemicals from Z. heitzii stem bark, especially pellitorine, as natural insecticides that can target both adult and larvae stages of A. gambiae. It is worth mentioning that the above study has some limitations in not using standard insecticides to compare the activity of the herbal compounds. To strengthen the study's designs, researchers working on biological activities of bioactive compounds, whether synthetic or natural products, are hereby recommended to ensure they include a group treated with standard drugs to make room

for comparison of the efficacy of the test compound(s) with a reference standard(s).

Future studies should delve into the search for more potent metabolites from other *Zanthoxylum species* as well as other plants. Moreover, further characterization of these metabolites and their nanoformulations for their controlled release and delivery may improve their bioactivities (Okeke et al. 2022c).

Zanthoxylum species and its metabolites for agricultural field insect pest control

Agricultural and food crop production is greatly affected by the infestation of field insect pests, which results in their overall decrease in viability and productivity. These insects are parasitic, feeding, and taking shelter from different parts of the plants for their survival, regardless of the detrimental harm they inflict on the plants. Metabolites of several *Zanthoxylum species* have been reported to play vital roles in controlling the field of insect pests to boost agricultural productivity and maintain the integrity of our environment and ecosystem (Table 4).

Zanthoxylum rhoifolium has been reported as a rich source of valuable metabolites for deterring and killing field pests. A recent study has shown that the free essential oil of Z. *rhoifolium* fruits, which contained majorly β -phellandrene (76.8%), β -myrcene (9.6%), and germacrene D (8.3%), had insecticidal activities (64.8 % mortality) against a bean plant pathogen (Bemisia tabaci) in 1.5% EO suspension (Pereira et al. 2022). Moreover, the nanoformulation of its essential oils to generate a homogenous nanosphere by nano-precipitation improved the insecticidal activities to about 84.3% mortality, 71% reduction in insect oviposition, and greater than 64% mortality of second instar nymphs (Pereira et al. 2022). Finally, nanoformulation improves the EO's insecticidal activities, and the study showed improved photostability and stability in adverse conditions (Pereira et al. 2022). A previous study on the same plant, Z. rhoifolium (although with the extract of leaves and branches), has shown its great insecticidal activities against workers of Atta sexdens L. (cutting ants) (Gomes et al. 2016). The cutting ant is a wellknown destructive plant pest that attacks the leaves and other aerial parts of several plants at different stages of growth (Mota Filho et al. 2021).

Zanthoxylum armatum is another species studied for its insecticidal activities against agricultural field pests. It was recently reported by (Kaleeswaran et al. 2018) that the n-hexane, methanol, ethyl acetate, and aqueous extract of Z. armatum fruit pericarp and leaves, though contact and oral toxicity, fostered the mortality of oriental leaf worms (Spodoptera litura), with an LC₅₀ range of 0.179–5.97%. This insect pest majorly attacks and destroys the leaves of tobacco and cotton plants (Kaleeswaran et al. 2018). The insecticidal activities of the n-hexane fraction (LC₅₀–0.179) were slightly better than a synthetic pesticide-azadirachtin, with LC_{50} of 0.239 %, although both with comparable lethal time (LT₅₀—60 h). Moreover, the plant extracts also showed interesting antifeedant and ovicidal modes of action to curtail the spread of the field pests (Kaleeswaran et al. 2018). Another study adopted the use of spectrometry techniques to identify compounds present in the n-hexane extracts of Z. armatum leaves and discovered majorly two fatty acids - 2-undecanone (19.75%) and 2-tridecanone (11.76%), with impressive potencies against another field pest-diamondback moth (Plutella xylostella). In addition to the insecticidal activities, the extract also showed larvicidal activities with an LC₅₀ of 2988.6–16750.6 ppm (Kumar et al. 2015). Finally, the essential oil of Z. armatum fruits was earlier reported to be potent against the field pest-Aphis cracccivora, when in contact with the pest for about 48 h, and LC_{50} between 55 and 60 ppm (Tewary et al. 2005)

Tringali et al. (2001) isolated sesamin, 1-hydroxy-3-methoxy-*N*-methylacridone, arborinine, xanthoxoline, 1-hydroxy-3-methoxyacridone, oblongine, tembetarine, magnoflorine, and hesperidin from ethanol extract of *Z. Clava-herculis* barks and examined their insecticidal activities against the larva of *Spodoptera littoralis* and *S. frugiperda*. It was reported that among these compounds, xanthoxoline showed the highest antifeedant activity by suppressing feeding patterns in *S. littoralis* and *S. frugiperda* larvae by 53% and 58%, respectively. This report positions xanthoxoline as a potential entity that demands further investigation as a larvastage insecticide for *S. frugiperda* and *S. littoralis*. Other *Zanthoxylum species* with extracts or metabolites against field insect pests have been summarized in Table 4.

Zanthoxylum species and their metabolites for the control of pests of agricultural stored products

To ensure an all-year-round supply of food crops and other agro products, there is a need to improve agro-storage systems to ensure that the viability and quality of agro-produce are maintained. Some insect pests specifically attack stored products fostering their spoilage (Kumar and Kalita 2017). *Zanthoxylum* metabolites in many studies have proven to be a sustainable alternative to synthetic pesticide to wage against insect pests of stored products. Moreover, these metabolites are non-toxic to humans even when consumed alongside stored food crops (Ke et al. 2019).

The dried stem bark and roots of Zanthoxylum zanthoxyloides were processed into fine powder to prevent infestation of Callosobruchus maculatus, a well-known insect pest that attacks Bambara nut, cowpea, and lentils. Ugwu et al. (2022) reported that 10 g of fine powder of Z. zanthoxyloide dried stem bark per 100 g of Bambara-nut caused about 80.67% mortality of Callosobruchus maculatus after about

Table 4 Zanthoxylum	metabolites and extract	Table 4 Zanthoxylum metabolites and extract for controlling agricultural field insect pest	al field insect pest				
Zanthoxylum sp.	Plant part	Extract	Isolated and charac- terized compounds	Biological activities	Pest/insect (plant disease)	Possible mechanism of actions	Ref.
Zanthoxylum rhoifo- lium	Fruits	Essential oil—nano- sphere prepared by nanoprecipitation	β-phellandrene (76.8%), β-myrcene (9.6%), and germac- rene D (8.3%)	Insecticidal effects 84.3% vs. 64.8% mor- tality for nanofor- mulation and free, respectively, in 1.5% EO suspension	<i>Bemisia tabaci</i> (<i>Sternorrhyncha:</i> <i>Aleyrodidae</i>)—a bean plant pathogen	Reduction of insect oviposition by 71% Second instar nymphs mortality by ≥64%	(Pereira et al. 2022)
Zanthoxylum arma- tum	Fruits pericarp and leaves	N-hexane, methanol, ethyl acetate, aque- ous extract		Insecticidal LC $_{50}$ of 0.179 (n-hexane)—5.97% (aqueous) Compare to azadirachtin 0.15EC (LC $_{50}$ of 0.239%) and a comparable lethal time (LT $_{50}$)—60 hr	Oriental leaf worm, Spodoptera litura (Fabricius)	Contact and oral toxic ity and sub-lethal effects (including antifeedant and ovicidal action)	(Kaleeswaran et al. 2018)
Zanthoxylum bungeanum	Fruits	Ethanol extract	Linalool and piperine	Insecticidal	Nephotettix cincticeps (female adult and third-instar nymphs of the rice pest, leafhopper)	Glutathione S tranferase (GST), carboxyl ester- ase (CarE), and acetylcholinesterase (AchE)	(Chakira et al. 2017)
Zanthoxylum rhoifo- lium Lam.	Leaf and branch	Extracts	N/A	Insecticidal	Workers of Atta sexdens L. cutting- ants	N/A	(Gomes et al. 2016)
Zanthoxylum arma- tum	Leaf	n-Hexane, ethanol, methanol, and chlo- roform extract	2-Undecanone (19.75%) and 2-tri- decanone (11.76%)	Insecticidal and larvicidal activities with LC ₅₀ value of 2988.6–16750.6 ppm	The diamond back moth, <i>Plutella xylos-</i> <i>tella</i>		(Kumar et al. 2015)
Zanthoxylum arma- tum	Fruit	Essential oil	N/A	Insecticidal $(LC_{50}-55-60 \text{ ppm})$ after 48 h contact time)	Aphis cracccivora		(Tewary et al. 2005)

120 h contact time. More so, an observable deterrence in oviposition and adult emergence was also reported as part of the mechanism of action of *Z. zanthoxyloide* against the pests (Ugwu et al. 2022). An earlier study obtained a similar result, which prepared and adapted the root powder of *Z. zanthoxyloide* to prevent the same insect pest—*C. maculatus*. Significant antifeedant activities were observed at a concentration of 5% (wt/wt) of the powder, and a 100% mortality was recorded after 3 days (Odeyemi et al. 2013).

Essential oils of Zanthoxylum monophyllum fresh fruits prepared by hydrodistillation have been reported in two studies to be potent against Tribolium castaneum (Red flour beetle) and Sitophilus oryzae (Prieto et al. 2011; Oviedo-Sarmiento et al. 2021). In the most recent study, Oviedo-Sarmiento et al. (2021), using GC-MS analysis, identified α -pinene (6.7%), β -pinene (35.3%), β -ocimeno (7.9%), and linalool (10.8%) from the essential oil fraction. The essential oil showed significant insecticidal and fumigant toxicity against the Red flour beetle, with an LC₅₀ of 18.5 μ L/L air. Moreover, the mechanism of insecticidal activities of the essential oil fraction owes to the fostering >50% inhibition of acetylcholinesterase (AChE), glutathione S-transferase (GST), and catalase (CAT) in the insect pest (Oviedo-Sarmiento et al. 2021). Contrarily, Prieto et al. (2011) previously reported the abundance of sabinene (25.71%), 1,8-cineole (9.19%), and cis-4-thujanol (9.19%) in the essential oil fractions of the same plant. Their studies showed the insecticidal and fumigant activities of the essential oil against Sitophilus oryzae (insect pests of stored rice products) with an EC₅₀—222 μ L L⁻¹ air. Many factors may have contributed to the difference in phytochemical contents between the two studies, such as differences in analytical protocol, different plant growth conditions, and other salient processing (Prieto et al. 2011). In another study, the botanical fine powdered prepared by pulverizing dried fruits of Zanthoxylum armatum Roxb has also shown insecticidal activities against Sitophilus oryzae L (Rice weevils), causing about 70.67% inhibition at a concentration of 10 g/kg (Khanal et al. 2021).

Stored products destructive insects (*Tribolium castaneum*) have recently been deterred and killed by essential oil fraction of *Zanthoxylum limonella* seed and *Zanthoxylum planispinum* var. *dintanensis* leaves and fruit pericarps. Wanna and Satongrod (2020) reported that the essential oil fraction of *Z. limonella* seeds contained multiple phytochemicals with more abundance of (19.65%), 9-octadecanone (18.80%), and D-limonene (9.76%). About 10% concentration of the essential oil results in a 100% mortality of the insects' eggs, larvae, and adults within 14 days,48 h, and 120 h, respectively. Conversely, the essential oil of *Z. planispinum* fruits and leaves had an abundance of oxygenated monoterpenes (linalool, sylvestrene, and terpinen-4-ol) from the fruits and 2-dodecanone from the leave extract. It was reported that purified 2-dodecanone showed interesting insecticidal activities against *T. castaneum* adults ($LD_{50} = 2.54-23.41 \mu g/adults$) after 2–4 hr contact post-exposure (Wang et al. 2019). Several other *Zanthoxylum species* have been processed for their metabolites against pests of stored agro-products, as summarized in Table 5.

Zanthoxylum species and their metabolites for controlling phytopathogenic fungi

Several disease-causing fungi and bacteria tremendously affect agriculture crops and animal production, leading to the loss of their quality and quantity and even death. Synthetic fungicides and bactericides have been popularized due to their mode of quick response to salvage an agro-business (Fausto et al. 2019). However, their impact on human and the environment is enormous and should not be overlooked. The use of natural products such as phyto-bio fungicides is still considered a more sustainable alternative (Zubrod et al. 2019). Recent studies have reported the application of some metabolites and volatile organic chemicals from Zanthoxylum as potent against phytopathogenic fungi and even bacteria (Table 6). Li et al. (2022b) recently reported the isolation of a plant's volatile organic chemicals (Linalool) from the fruit pericarp of Zanthoxylum schinifolium. This PVOC caused membrane disruption to Aspergillus flavus (a post-harvest spoilage organism) when applied as a biofumigant with a MIC and MFC of 0.571 μ L/mL and 0.857 μ L/ mL, respectively (Li et al. 2022b).

Fusarium graminearum is a devastating fungi-pathogen of cereals and one of the causative agents for the Fusarium head blight disease of wheat. The organism also produces mycotoxin - deoxynivalenol, which fosters the progression of the disease in plants (Abbas and Yli-Mattila 2022). Recently, the flavonoid-rich methanolic extract of Zanthoxylum bungeanum fruit pericarp (containing quercetin, epicatechin, kaempferol-3-O-rhamnoside, and hyperoside majorly) could help combat the progression and spread of Fusarium head blight disease caused by Fusarium graminearum (Abbas and Yli-Mattila 2022). The extract (100 µg/mL) caused a decrease in F. graminearum growth by 48.5%, its DNA level by 85.5%, and its mycotoxin production by 73.0% in an in vitro bioassay (Abbas and Yli-Mattila 2022). Similarly, according to Prieto et al. (2011), the essential oil of Z. *rhoifolium* fruits, with β-myrcene (59.03%), β-phellandrene (21.47%), and germacrene D (9.28%) as major components, was effective as a fumigant against Fusarium oxysporum at an EC₅₀ of 140.1 μ L L⁻¹ air.

Another study has reported the potential of the essential oil and methanolic extracts of *Zanthoxylum alatum* leaves as a fungicidal and bactericidal agent (Guleria et al. 2013). It was shown that several fungi (such as *Alternaria alternata*, *Alternaria brassicae*, and *Curvularia lunata*), as well as a few bacteria (*Bacillus subtilis*, *Micrococcus luteus*, *Staphylococcus*

	indea commonly intermediates for best common of a reading	in or age produce					
Zanthoxylum sp.	Plant part	Extract	Isolated and charac- terized compounds	Biological activities	Pest/insect (plant disease)	Possible mechanism of actions	Ref.
Zanthoxylum zanth- oxyloides	Dried stem bark	Fine powder with an electric blender	N/A	Insecticidal 10 g/100 g of BG powder concentration caused 80.67% mortality of adults after 120 h treat- ment time. Reduction in weevil perforation index to <50	Callosobruchus mac- ulatus (Bambara groundnut disease)	Prevented oviposition and adult emergence Comparable to syn- thetic pesticide—2% actellic, resulting in 100% mortality after 24 h	(Ugwu et al. 2022)
Zanthoxylum mono- phyllum	Fresh fruits	Essential oils	α -Pinene (6.7%), β -pinene (35.3%), β -ocimeno (7.9%), and linalool (10.8%)	Insecticidal fumigant toxicity (LC ₅₀ of 18.5 μL/L air)	Tribolium castaneum (red flour beetle)	>50% inhibition of acetylcholinesterase (AChE), glutathione S-transferase (GST), and catalase (CAT)	(Oviedo-Sarmiento et al. 2021)
Zanthoxylum arma- tum Roxb	Fruits	Botanical fine powder N/A	N/A	Insecticidal (70.67% inhibition at a concentration of 10 g/kg)	Sitophilus oryzae L. Coleoptera: Curcu- lionidae Rice weevil		(Khanal et al. 2021)
Zanthoxylum limo- nella	Seeds	Essential oils	Multiple component with (19.65%), 9-octadecan- one (18.80%), D-limonene (9.76%) with highest abun- dance	Insecticidal activity 10% conc of EO caused 100% mor- tality of insect eggs after 14 days, 120 h for adults, and 48 h for larvae	Tribolium castaneum (destructive insect of stored grain)		(Wanna and Satongrod 2020)
Zanthoxylum planispi- num var. dintanensis	Leaves and fruit pericarp	Essential oil	Oxygenated monoter- penes (linalool, sylvestrene, and terpinen-4-ol) and 2-dodecanone from the leave extract	Insecticidal, 2-dodecanone (LD ₅₀ = $2.54 \mu g/$ adults— $23.41 \mu g/$ adults) after $2-4$ hr contact post- exposure.	Stored products insects (Tribolium castaneum, Lasio- derma serricorne, and Liposcelis bostrychophila adults)		(Wang et al. 2019)
Zanthoxylum zanth- oxyloides	Plant roots	Plant powder	N/A	Insecticidal and antifeedant with a mortality rate of 100% at 5% (wt/wt) conc for three days	Callosobruchus maculatus	Post-locomotion, oviposition, feeding behavior, develop- mental, and physi- ological processes	(Odeyemi et al. 2013)
Zanthoxylum mono- phyllum	Fruits	Essential oils	Sabinene (25.71%), 1.8-cineole (9.19%), and cis-4-thujanol (9.19%)	Insecticidal/fumigant (EC50 -222 μL L ⁻¹ air)	Sitophilus oryzae		(Prieto et al. 2011)

 Table 5
 Zanthoxylum
 metabolites
 for
 pest
 control
 of
 agroup
 agro

I

T

aureus, and *Escherichia coli*), were significantly inhibited or killed by the extracts with the major components of linalool (30.58%), 2-decanone (20.85%), β -fenchol (9.43%), 2-tride-canone (8.86%), β -phellandrene (5.99%), sabinene (4.82%), and α -pinene (4.11%) (Guleria et al. 2013). It is worth mentioning that several other studies have discovered the antibacterial and antifungal potential of some other natural products from *Zanthoxylum*, although not specific to plant pathogens, but rather as an alternative to antibiotics (Okagu et al. 2021a, b). Therefore, the need for future studies to put in a more concerted effort toward the discoveries, application, and scale-up of novel natural products from *Zanthoxylum* and other plants as alternatives to synthetic pesticides.

Zanthoxylum species as a potential source of natural herbicides

The possible application of *Z. bungeanum* fruits as herbicides has been evaluated. Volatile compounds, especially eucarvone from the plant's fruits, moderately inhibited the hypocotyl growth of lettuce seedlings (Sunohara et al. 2014). Similarly, extracts of *Z. bungeanum* leaves have been shown to suppress the germination and viability of *Medicago sativa*, *Lactuca sativa*, and *Raphanus sativa* by up to 80% (Li et al. 2009). Furthermore, xanthoxyline isolated from *Z. limonella* fruits was reported to drastically suppress the germination of *Amaranthus tricolor* and *Echinochloa crusgalli* (Charoenying et al. 2010). In addition, extracts of *Z. schinifolium* leaves and stems were reported to significantly halt the germination and seedling of *Triticum sativum* (Wu et al. 2012).

To further exploit *Z. species* as a source of herbicidal compounds, Rios et al. (Rios et al. 2018) prepared different solvent extracts of *Z. fagara* that showed varied herbicidal activities against *Lactuca sativa* and *Lolium perenne*. Additionally, linarin, lupenone, tocopherol, and affineine were isolated from the most active extract. Only linarin showed a good phytotoxic effect by inhibiting energy production and respiration. These reports demonstrate that *Z. species* are potential sources of natural herbicides. Hence, further studies are recommended on screening other species and testing their chemical constituents against many known weeds. The herbicidal potentials of *Z. species* are summarized in Table 7.

Limitations, future research directions, and conclusion

There is an urgent need to minimize the negative impact of human activities on the environment and prevent the health outcome associated with it. Part of these strategies is to search for alternative chemicals for controlling vectors and insects of

Zanthoxylum sp. P	Plant part	Extract	Isolated and charac- terized compounds	Biological activities	Pest/insect (plant disease)	Possible mechanism of actions	Ref.
Z. fagara F	Fruits	Essential oils	Germacrene D-4-ol (21.1%), elemol (8.35%), and α-cadinol (8.22%)	Insecticidal/fumigant <i>Colletotrichum acu</i> - EC ₅₀ 153.9 μL L ⁻¹ tatum Simmonds air	Colletotrichum acu- tatum Simmonds		(Prieto et al. 2011)
Zanthoxylum usam- R barense	Roots and bark	Dichloromethane	Canthin-6-one (fungi- cide) and pellito- rine (insecticide), oxychelerythrine, norchelerythrine, (+)-sesamin, and (+)-piperitol-3,3-di- methylallyl ether		1	1	(He et al. 2002)

Table 5 (continued)

lable o <i>Luminoxyium</i> metabolites as natural lungicides and bactericides	abolites as n	aturat tungicides and	l Dactericiues				
Zanthoxylum sp.	Plant part Extract	Extract	Isolated and characterized compounds	Biological activities	Pest/insect (plant disease)	Possible mecha- nism of actions	Ref.
Zanthoxylum schinifolium Pericarp PVOCs	Pericarp	PVOCs	Linalool	Anti-phytogenic fungi biofumigants (MIC- 0.571 µL/mL MFC- 0.857 µL/mL)	Aspergillus flavus (post- harvest spoilage grain)	Mem- brane disrup- tion	(Li et al. 2022b)
Zanthoxylum bungeanum Pericarp Methanolic extract Flavonoids (quercetin, kaemp- epicatechin, kaemp- ferol-3-O-rhamnosid hyperoside)	Pericarp	Methanolic extract	Flavonoids (quercetin, epicatechin, kaemp- ferol-3-O-rhannoside, and hyperoside)	Anti-phytogenic fungi (inhibited fungal growth by 48.5% and DON myco- toxin production (73.0%) DNA reduction by 85.5%	Fusarium graminearum (Fusarium head blight of wheat by deoxynivalenol mycotoxin production)	N/A	(Abbas and Yli-Mattila 2022)
Zanthoxylum alatum	Leaves	Essential oil and methanolic extract	Linalool (30.58%), 2-decan- one (20.85%), β -fenchol (9.43%), 2-tridecanone (8.86%), β -phellandrene (5.99%), sabinene (4.82%), and α -pinene (4.11%)	Antifungal and antibacterial (pesticidal)	Fungi (Alternaria alternata, Alternaria brassicae, and Curvularia lunata) and bacteria (Bacillus subtilis, Micrococcus luteus, Staphylococcus aureus, and Escherichia coli).		(Guleria et al. 2013)
Z. rhoifolium	Fruits	Essential oils	β -Myrcene (59.03%), β -phellandrene (21.47%), and germacrene D (9.28%)	Antifungal fumigant (EC $_{50}$ 140.1 µL L ⁻¹ air)	Fusarium oxysporum		(Prieto et al. 2011)

 Table 6
 Zanthoxvlum metabolites as natural functions

Plant species and parts used	Test substance	Results	References
Z. bungeanum fruits	Eucarvone isolated from it	Moderately inhibited hypocotyl growth of lettuce seedlings	(Sunohara et al. 2014)
Z. bungeanum leaves	Crude extract	Suppressed the germination and viability of <i>Medicago sativa</i> , <i>Lactuca sativa</i> , and <i>Raphanus sativa</i> up to 80%	(Li et al. 2009)
Z. limonella fruits	Xanthoxyline isolated from the fruit	Drastically suppressed the germination of Amaranthus tricolor and Echinochloa crusgalli	(Charoenying et al., 2010)
Z. schinifolium leaves and stems	Crude extract	Significantly stopped the germination and seedling of <i>Triticum sativum</i>	(Wu et al. 2012)
Z. fagara aerial parts	Multiple solvent extracts	Herbicidal activities against <i>Lactuca sativa</i> and <i>Lolium perenne</i>	(Rios et al. 2018)

 Table 7 Summary of herbicidal effects of Zanthoxylum species

agricultural importance, especially from natural products that are less toxic to humans and animals and eco-friendly. Scientists are exploiting the understanding that plants synthesize some chemicals to repel and kill insecticides that cause plant diseases to evaluate the potential applications of extracts of these plants and chemicals isolated from them as a source of natural insecticides and herbicides. In the several studies reviewed, extracts of different parts of *Z. species* and compounds isolated from them were shown to have promising insecticidal activities to several insect vectors, especially malaria parasite vectors.

Although the insecticidal activities of the plant extracts and chemicals derived from them were lower than the synthetic insecticides, efforts to minimize the environmental and health concerns of using synthetic insecticides underscore the need for further development of these plant secondary metabolites as natural insecticides. Similarly, crude extracts of *Z. species* and compounds isolated from them were shown to have potential application as natural herbicides by strongly inhibiting the growth and development of several weeds. Despite these exciting reports, the mechanisms of insecticidal and herbicidal activities recorded by some of the *Z. species* and their chemical constituents need to be investigated. This will position them as potential sources of natural insecticides and herbicides.

In addition, some studies failed to compare the insecticidal and herbicidal activities of *Z. species*-derived entities with synthetic insecticides and herbicides. Future research should be designed to compare the potency of natural compounds under evaluation for insecticidal and herbicidal activities and known insecticides and herbicides to provide a sound basis for making an informed decision on the benefits of plant-based insecticides/herbicides over their synthetic counterparts. Moreover, the advent of nanotechnology development has opened new avenues for the development of control release and precise targeting of these bioactive components to the insect and pests for better efficient results. In conclusion, there is a need for the transition from bench-to-market (i.e., real-life application) of research finding about natural products to lessen the impact of synthetic pesticide toxicities and promote healthier alternatives.

Author contributions Conceptualization—IUO and TCPE; methodology—TCPE and WCFE; data curation and original draft preparation—IUO, TCPE, ESO, and JCN; visualization—ESO and TCPE; supervision—JCN, IUO, and TCPE; manuscript reviewing and editing—TCPE and WCFE.

Data availability All data generated or analyzed during this study are included in this published article.

Declarations

Ethics approval Not applicable.

Consent to participate Not applicable.

Consent for publication All the authors gave their consent to publish this manuscript in your journal.

Competing interests The authors declare no competing interests.

Open Access This article is licensed under a Creative Commons Attribution 4.0 International License, which permits use, sharing, adaptation, distribution and reproduction in any medium or format, as long as you give appropriate credit to the original author(s) and the source, provide a link to the Creative Commons licence, and indicate if changes were made. The images or other third party material in this article are included in the article's Creative Commons licence, unless indicated otherwise in a credit line to the material. If material is not included in the article's Creative Commons licence and your intended use is not permitted by statutory regulation or exceeds the permitted use, you will need to obtain permission directly from the copyright holder. To view a copy of this licence, visit http://creativecommons.org/licenses/by/4.0/.

References

Abbas A, Yli-Mattila T (2022) Biocontrol of Fusarium graminearum, a causal agent of Fusarium head blight of wheat, and deoxynivalenol accumulation: from in vitro to in planta. Toxins 14(5):299. https://doi.org/10.3390/TOXINS14050299

- Ahmad Dar S (2016) An introduction about genotoxicology methods as tools for monitoring aquatic ecosystem: present status and future perspectives. Fish Aquac J 07:1–11. https://doi.org/10. 4172/2150-3508.1000158
- Ahmad MI, Zafeer MF, Javed M, Ahmad M (2018) Pendimethalininduced oxidative stress, DNA damage and activation of antiinflammatory and apoptotic markers in male rats. Sci Rep 8:17139. https://doi.org/10.1038/s41598-018-35484-3
- Ahmed N, Al-Mutairi KA (2022) Earthworms effect on microbial population and soil fertility as well as their interaction with agriculture practices. Sustain 14(13):7803. https://doi.org/10. 3390/SU14137803
- Alengebawy A, Abdelkhalek ST, Qureshi SR, Wang MQ (2021) Heavy metals and pesticides toxicity in agricultural soil and plants: ecological risks and human health implications. Toxics 9:1–34. https://doi.org/10.3390/toxics9030042
- Anaduaka EG, Uchendu NO, Asomadu RO et al (2023) Widespread use of toxic agrochemicals and pesticides for agricultural products storage in Africa and developing countries: Possible panacea for ecotoxicology and health implications. Heliyon 9(4):e15173. https://doi.org/10.1016/j.heliyon.2023.e15173
- Anastassiadou M, Arena M, Auteri D et al (2021) Peer review of the pesticide risk assessment of the active substance phosmet. EFSA J. 19:6237
- Ara ZG (2021) Haque AR (2021) A comprehensive review on synthetic insecticides: toxicity to pollinators, associated risk to food security, and management approaches. J Biosyst Eng 463(46):254– 272. https://doi.org/10.1007/S42853-021-00104-Y
- Armstrong JL, Fenske RA, Yost MG et al (2013) Presence of organophosphorus pesticide oxygen analogs in air samples. Atmos Environ 66:145–150. https://doi.org/10.1016/j.atmosenv.2012.06.087
- Arora S, Sahni D (2016) Pesticides effect on soil microbial ecology and enzyme activity-an overview. J Appl Nat Sci 8:1126–1132
- Athiappan M, Kumar SD, Umamaheswari S, Rajaprabu M (2022) Rhizosphere engineering through pesticides-degrading beneficial bacteria. Rhizosph Eng 239–257. https://doi.org/10.1016/ B978-0-323-89973-4.00014-4
- Badr AM (2020) Organophosphate toxicity: updates of malathion potential toxic effects in mammals and potential treatments. Environ Sci Pollut Res 27:26036–26057
- Baker BP, Green TA, Loker AJ (2020) Biological control and integrated pest management in organic and conventional systems. Biol Control 140:104095
- Baron RL (1994) A carbamate insecticide: a case study of aldicarb. In: Environmental Health Perspectives. Public Health Services US Dept of Health and Human Services, pp 23–27
- Benelli G, Beier JC (2017) Current vector control challenges in the fight against malaria. Acta Trop 174:91–96. https://doi.org/10. 1016/j.actatropica.2017.06.028
- Benítez HA, Lemic D, Püschel TA et al (2018) Fluctuating asymmetry indicates levels of disturbance between agricultural productions: an example in Croatian population of Pterostichus melas melas (Coleptera: Carabidae). Zool Anz 276:42–49. https://doi.org/10. 1016/J.JCZ.2018.07.003
- Beyger L, Orrego R, Guchardi J, Holdway D (2012) The acute and chronic effects of endosulfan pulse-exposure on Jordanella floridae (Florida flagfish) over one complete life-cycle. Ecotoxicol Environ Saf 76:71–78. https://doi.org/10.1016/j.ecoenv.2011.09.015
- Blacquière T, Smagghe G, Van Gestel CAM, Mommaerts V (2012) Neonicotinoids in bees: a review on concentrations, side-effects and risk assessment. Ecotoxicology 21:973–992. https://doi.org/ 10.1007/s10646-012-0863-x
- Bradberry SM, Cage SA, Proudfoot AT, Allister Vale J (2005) Poisoning due to pyrethroids. Toxicol Rev 24:93–106

- Buszewski B, Bukowska M, Ligor M, Staneczko-Baranowska I (2019) A holistic study of neonicotinoids neuroactive insecticides properties, applications, occurrence, and analysis. Environ Sci Pollut Res 26:34723–34740. https://doi.org/10.1007/S11356-019-06114-W/TABLES/3
- Campos EVR, Proença PLF, Oliveira JL et al (2019) Use of botanical insecticides for sustainable agriculture: future perspectives. Ecol Indic 105:483–495. https://doi.org/10.1016/j.ecolind.2018.04.038
- Chaithong U, Kamsuk K, ChoochoteW JA, Tippawangkosol P, Tuetun B, Champakaew DPB (2006) Chemical components and repellent activity of selected essential oils against Aedes aegypti (Diptera: Culicidae). Fitoterapia 78:359–364
- Chakira H, Long M, Liu S et al (2017) Repellency of essential oils against Nephotettix cincticeps: laboratory and glasshouse assays. J Appl Entomol 141:708–720. https://doi.org/10.1111/ JEN.12399
- Chala B, Hamde F (2021) Emerging and re-emerging vector-borne infectious diseases and the challenges for control: a review. Front Public Heal 9:1466. https://doi.org/10.3389/FPUBH. 2021.715759/BIBTEX
- Chanda E, Ameneshewa B, Bagayoko M et al (2017) Harnessing integrated vector management for enhanced disease prevention. Trends Parasitol 33:30–41
- Chang Y, Mao L, Zhang L et al (2020) Combined toxicity of imidacloprid, acetochlor, and tebuconazole to zebrafish (Danio rerio): acute toxicity and hepatotoxicity assessment. Environ Sci Pollut Res 27:10286–10295. https://doi.org/10.1007/ s11356-020-07653-3
- Charoenying P, Teerarak M, Laosinwattana C (2010) An allelopathic substance isolated from Zanthoxylum limonella Alston fruit. Sci Hortic (Amsterdam) 125:411–416. https://doi.org/10. 1016/J.SCIENTA.2010.04.045
- Chen X, Zhang H, Wan Y et al (2018) Determination of 2,4-dichlorophenoxyacetic acid (2,4-D) in rat serum for pharmacokinetic studies with a simple HPLC method. PLoS One 13:e0191149. https://doi.org/10.1371/journal.pone.0191149
- Chrustek A, Hołyńska-Iwan I, Dziembowska I et al (2018) Current research on the safety of pyrethroids used as insecticides. Medicina (Kaunas) 54:61. https://doi.org/10.3390/medicina54 040061
- Curi LM, Peltzer PM, Sandoval MT, Lajmanovich RC (2019) Acute toxicity and sublethal effects caused by a commercial herbicide formulated with 2,4-D on Physalaemus albonotatus tadpoles. Water Air Soil Pollut 230:1–15. https://doi.org/10.1007/ s11270-018-4073-x
- Dai X, Xiong Z, Xie J, Ding F (2014) Acute toxicity of organochlorine insecticide endosulfan to the giant freshwater prawn Macrobrochium rosenbergii. Chinese J Oceanol Limnol 32:111– 119. https://doi.org/10.1007/s00343-014-3081-y
- Darwiche W, Gay-Quéheillard J, Delanaud S et al (2018) Impact of chronic exposure to the pesticide chlorpyrifos on respiratory parameters and sleep apnea in juvenile and adult rats. PLoS One 13:e0191237. https://doi.org/10.1371/journal.pone.01912 37
- De Jesús AF, Lawrence BP, Robert J (2017) Long term effects of carbaryl exposure on antiviral immune responses in Xenopus laevis. Chemosphere 170:169–175. https://doi.org/10.1016/j.chemo sphere.2016.12.018
- De La Torre Rodriguez YC, Estrada FRM, Suarez AEF et al (2013) Larvicidal and cytotoxic activities of extracts from 11 native plants from Northeastern Mexico. J Med Entomol 50:310–313. https://doi.org/10.1603/ME12056
- de Paiva PP, Delcorso MC, Matheus VA et al (2017) Acute toxicity of commercial atrazine in Piaractus mesopotamicus:

histopathological, ultrastructural, molecular, and genotoxic evaluation. Vet World 10:1008. https://doi.org/10.14202/vetwo rld.2017.1008-1019

- Dhanushka MAT, Peiris LDC (2017) Cytotoxic and genotoxic effects of acephate on human sperm. J Toxicol 2017. https://doi.org/10. 1155/2017/3874817
- Dhawan AK, Singh B, Bhullar MB, Arora R (2017) Environmental impact of pesticides belonging to newer chemistry. In: Dhawan AK, Singh B, Bhullar MB, Arora R (eds) Integrated pest management. Scientific Publishers (India), Jodhpur
- Dinis-Oliveira RJ, Duarte JA, Sánchez-Navarro A et al (2008) Paraquat poisonings: mechanisms of lung toxicity, clinical features, and treatment. Crit Rev Toxicol 38:13–71
- Eder M, Cortes F, de Siqueira T, Filha N et al (2018) Scoping review on vector-borne diseases in urban areas: transmission dynamics, vectorial capacity and co-infection. Infect Dis Poverty 7:1–24. https://doi.org/10.1186/s40249-018-0475-7
- Elenga N, Merlin C, Le Guern R et al (2018) Clinical features and prognosis of paraquat poisoning in French Guiana. Medicine (Baltimore) 97(15):e9621. https://doi.org/10.1097/MD.00000 00000009621
- Enechi OC, Okeke ES, Isiogugu ON et al (2022) Evaluation of the anti-inflammatory and antioxidant properties of flavonoid-rich seed extract of buchholzia coriacea engler (Capparaceae). Trop J Nat Prod Res 6:1727–1732. https://doi.org/10.26538/TJNPR/ V6I10.29
- EPA (2014) Precautionary Statements. In: Label Review Manual. United States, pp 1–7. Retrieved from https://www.epa.gov/ sites/production/files/2015-03/documents/chap-07-jul-201
- Evans SC, Shaw EM, Rypstra AL (2010) Exposure to a glyphosatebased herbicide affects agrobiont predatory arthropod behaviour and long-term survival. Ecotoxicology 19:1249–1257. https://doi.org/10.1007/s10646-010-0509-9
- Ezeorba TPC, Chukwudozie KI, Ezema CA et al (2022) Potentials for health and therapeutic benefits of garlic essential oils: recent findings and future prospects. Pharmacol Res - Mod Chinese Med 3:100075. https://doi.org/10.1016/J.PRMCM. 2022.100075
- Farhan M, Ahmad M, Kanwal A et al (2021) Biodegradation of chlorpyrifos using isolates from contaminated agricultural soil, its kinetic studies. Sci Rep 11:10320. https://doi.org/10.1038/ S41598-021-88264-X
- Fattahi E, Jorsaraei SGA, Gardaneh M (2012) The effect of carbaryl on the pituitary-gonad axis in male rats. Iran J Reprod Med 10:419–424
- Fausto A, Rodrigues ML, Coelho C (2019) The still underestimated problem of fungal diseases worldwide. Front Microbiol 10. https://doi.org/10.3389/FMICB.2019.00214
- Fishel FM (2005) Pesticide effects on nontarget organisms. Univ Florida IFAS Ext 85:1–6. Retrieved from https://journals.flvc. org/edis/article/download/115202/113504
- Fountain MT, Brown VK, Gange AC et al (2007) The effects of the insecticide chlorpyrifos on spider and Collembola communities. Pedobiologia (Jena) 51:147–158. https://doi.org/10. 1016/j.pedobi.2007.03.001
- Galhardi JA, Luiz De Oliveira J, Ghoshal S, Fraceto LF (2021) Soil enzyme responses to polymeric nanopesticides: an ecological risk analysis approach to promote sustainable agriculture. ACS Agric Sci Technol. https://doi.org/10.1021/ACSAGSCITECH. 1C00234/SUPPL_FILE/AS1C00234_SI_001.PDF
- Garcia SJ, Abu-Qare AW, Meeker-O'Connell WA et al (2003) Methyl parathion: a review of health effects. J. Toxicol. Environ Heal - Part B Crit Rev 6:185–210
- Gerhards R, Schappert A (2020) Advancing cover cropping in temperate integrated weed management. Pest Manag Sci 76:42–46

- Ghananand T, Prasad CSLN (2011) Effect of insecticides, bio-pesticides and botanicals on the population of natural enemies in brinjal ecosystem. Vegetos- An Int J Plant Res 24:40–44
- Ghayyur S, Khan MF, Tabassum S et al (2021) A comparative study on the effects of selected pesticides on hemato-biochemistry and tissue histology of freshwater fish Cirrhinus mrigala (Hamilton, 1822). Saudi J Biol Sci 28:603. https://doi.org/10.1016/J. SJBS.2020.10.049
- Giglio A, Giulianini PG, Zetto T, Talarico F (2011) Effects of the pesticide dimethoate on a non-target generalist carabid, Pterostichus melas italicus (Dejean, 1828) (Coleoptera: Carabidae). Ital J Zool 78:471–477. https://doi.org/10.1080/11250 003.2011.571222
- Gill RJ, Ramos-Rodriguez O, Raine NE (2012) Combined pesticide exposure severely affects individual-and colony-level traits in bees. Nature 491:105–108. https://doi.org/10.1038/nature11585
- Giri GS, Bhatt B, Mall P, Pandey R (2018) Effect of thiamethoxam on foraging activity and mortality of Apis mellifera (L.). Indian J Agric Res 52:215–217. https://doi.org/10.18805/IJARE.A-4907
- Gomes MCAR, Paula VF, Moreira AA et al (2016) Toxicity of plant extracts from Bahia, Brazil, to Atta sexdens sexdens workers (Hymenoptera: Formicidae). Sociobiology 63:770–776. https:// doi.org/10.13102/SOCIOBIOLOGY.V63I2.936
- Good JL, Khurana RK, Mayer RF et al (1993) Pathophysiological studies of neuromuscular function in subacute organophosphate poisoning induced by phosmet. J Neurol Neurosurg Psychiatry 56:290–294. https://doi.org/10.1136/jnnp.56.3.290
- Guleria S, Tiku AK, Koul A et al (2013) Antioxidant and antimicrobial properties of the essential oil and extracts of Zanthoxylum alatum grown in North-Western Himalaya. Sci World J 2013:1–9. https:// doi.org/10.1155/2013/790580
- Gunstone T, Cornelisse T, Klein K et al (2021) Pesticides and soil invertebrates: a hazard assessment. Front Environ Sci 9:122. https://doi.org/10.3389/FENVS.2021.643847/BIBTEX
- Gustafson KD, Belden JB, Bolek MG (2015) The effects of the herbicide atrazine on freshwater snails. Ecotoxicology 24:1183–1197. https://doi.org/10.1007/s10646-015-1469-x
- Hamelink JL, Buckler DR, Mayer FL et al (1986) Toxicity of fluridone to aquatic invertebrates and fish. Environ Toxicol Chem 5:87–94. https://doi.org/10.1002/etc.5620050112
- Hashemi RA, Jaddi Y, Sadeghi MA et al (2017) Study of toxicology effects of herbicide paraquat on heamatological parameters of Mesopotamichthys sharpeyi. Open J Mar Sci 7:258–270. https:// doi.org/10.4236/ojms.2017.72018
- Hassaan MA, El Nemr A (2020) Pesticides pollution: classifications, human health impact, extraction and treatment techniques. Egypt J Aquat Res 46:207–220. https://doi.org/10.1016/J.EJAR.2020. 08.007
- He Q, Wang W, Zhu L (2018) Larvicidal activity of Zanthoxylum acanthopodium essential oil against the malaria mosquitoes, Anopheles anthropophagus and Anopheles sinensis. Malar J 17:1–7. https://doi.org/10.1186/s12936-018-2341-2
- He W, Van Puyvelde L, De Kimpe N et al (2002) Chemical constituents and biological activities of Zanthoxylum usambarense. Phyther Res 16:66–70. https://doi.org/10.1002/PTR.849
- Henry M, Béguin M, Requier F et al (2012) A common pesticide decreases foraging success and survival in honey bees. Science 336:348–350. https://doi.org/10.1126/science.1215039
- Hieu TT, Kim SI, Ahn YJ (2012a) Toxicity of Zanthoxylum piperitum and Zanthoxylum armatum oil constituents and related compounds to Stomoxys calcitrans (Diptera: Muscidae). J Med Entomol 49:1084–1091. https://doi.org/10.1603/ME12047/3/ JMEDENT49-1084-FIG1.JPEG
- Hieu TT, Kim SI, Ahn YJ (2012b) Toxicity of Zanthoxylum piperitum and Zanthoxylum armatum oil constituents and related

compounds to Stomoxys calcitrans (Diptera: Muscidae). J Med Entomol 49:1084–1091. https://doi.org/10.1603/ME12047

- Hikal WM, Baeshen RS, Said-Al Ahl HAH (2017) Botanical insecticide as simple extractives for pest control. Cogent Biol 3:1404274. https://doi.org/10.1080/23312025.2017.1404274
- Hu R, Huang X, Huang J et al (2015) Long- and short-term health effects of pesticide exposure: a cohort study from China. PLoS One 10:e0128766. https://doi.org/10.1371/journal.pone.0128766
- Isha IT, Alam ZHMN, Shaha BK et al (2018) Paraquat induced acute kidney injury and lung fibrosis: a case report from Bangladesh. BMC Res Notes 11:344. https://doi.org/10.1186/ s13104-018-3425-3
- Jayaraj R, Megha P, Sreedev P (2016) Organochlorine pesticides, their toxic effects on living organisms and their fate in the environment. Interdiscip Toxicol 9:90. https://doi.org/10.1515/ INTOX-2016-0012
- Jestadi DB, Phaniendra A, Babji U et al (2014) Effects of short term exposure of atrazine on the liver and kidney of normal and diabetic rats. J Toxicol 2014:1–7. https://doi.org/10.1155/2014/536759
- Johnson LA, Welch B, Whitfield SM (2013) Interactive effects of pesticide mixtures, predators, and environmental regimes on the toxicity of two pesticides to red-eyed tree frog larvae. Environ Toxicol Chem 32:2379–2386. https://doi.org/10.1002/etc.2319
- Ju Z, Liu SS, Xu YQ, Li K (2019) Combined toxicity of 2,4-dichlorophenoxyacetic acid and its metabolites 2,4-dichlorophenol (2,4-DCP) on two nontarget organisms. ACS Omega 4:1669–1677. https://doi.org/10.1021/acsomega.8b02282
- Kaleeswaran G, Firake DM, Sanjukta R et al (2018) Bamboo-leaf prickly ash extract: a potential bio-pesticide against oriental leaf worm, Spodoptera litura (Fabricius) (Lepidoptera: Noctuidae). J Environ Manage 208:46–55. https://doi.org/10.1016/J.JENVM AN.2017.12.017
- Kamsuk K, Choochote W, Chaithong U et al (2007a) Effectiveness of Zanthoxylum piperitum-derived essential oil as an alternative repellent under laboratory and field applications. Parasitol Res 100:339–345. https://doi.org/10.1007/S00436-006-0256-2/ TABLES/3
- Kamsuk K, Choochote W, Chaithong U et al (2007b) Effectiveness of Zanthoxylum piperitum-derived essential oil as an alternative repellent under laboratory and field applications. Parasitol Res 100:339–345. https://doi.org/10.1007/s00436-006-0256-2
- Kasumyan AO (2019) The taste system in fishes and the effects of environmental variables. J Fish Biol 95:155–178. https://doi.org/ 10.1111/JFB.13940
- Kata FS (2020) Short-time effects of malathion pesticide on functional and histological changes of liver and kidney in female mice. Pakistan J Biol Sci 23:1103–1112. https://doi.org/10.3923/pjbs. 2020.1103.1112
- Kaur H, Garg H (2014) Pesticides: environmental impacts and management strategies. In: Pesticides - toxic aspects. InTech. https://doi. org/10.5772/57399
- Ke J, Qu Y, Shen G et al (2019) Edible quality and safety evaluation of Zanthoxylum from Western China. IOP Conf Ser Mater Sci Eng 611:012064. https://doi.org/10.1088/1757-899X/611/1/012064
- Khanal D, Neupane SB, Bhattarai A et al (2021, 2021) Evaluation of botanical powders for the management of rice weevil (Sitophilus oryzae L. Coleoptera: Curculionidae) in Rupandehi, Nepal. Adv Agric:1–5. https://doi.org/10.1155/2021/8878525
- Kim SI, Ahn YJ (2017) Larvicidal activity of lignans and alkaloid identified in Zanthoxylum piperitum bark toward insecticidesusceptible and wild Culex pipiens pallens and Aedes aegypti. Parasites and Vectors 10:1–10. https://doi.org/10.1186/S13071-017-2154-0/TABLES/5
- Kucuker H, Sahin O, Yavuz Y, Yürümez Y (2009) Fatal acute endosulfan toxicity: a case report. Basic Clin Pharmacol Toxicol 104:49–51. https://doi.org/10.1111/j.1742-7843.2008.00216.x

Deringer

- Kumar D, Kalita P (2017) Reducing postharvest losses during storage of grain crops to strengthen food security in developing countries. Foods 6:1–22. https://doi.org/10.3390/FOODS6010008
- Kumar M, Kumar P, Das P et al (2020) Potential applications of extracellular enzymes from Streptomyces spp. in various industries. Arch Microbiol 202:1597–1615. https://doi.org/10.1007/ s00203-020-01898-9
- Kumar R, Kranthi S, Nitharwal M et al (2012) Influence of pesticides and application methods on pest and predatory arthropods associated with cotton. Phytoparasitica 40:417–424. https://doi.org/10. 1007/s12600-012-0241-5
- Kumar R, Singh Sankhla M, Kumar R, Sonone SS (2021) Impact of pesticide toxicity in aquatic environment. 11:10131–10140. https://doi.org/10.33263/BRIAC113.1013110140
- Kumar V, Reddy SGE, Chauhan U et al (2015) Chemical composition and larvicidal activity of Zanthoxylum armatum against diamondback moth, Plutella xylostella. Nat Prod Res 30:689–692. https://doi.org/10.1080/14786419.2015.1036270
- Lerro CC, Hofmann JN, Andreotti G et al (2020) Dicamba use and cancer incidence in the agricultural health study: an updated analysis. Int J Epidemiol 49:1326–1337. https://doi.org/10.1093/ ije/dyaa066
- Li H, Luo L, Tang B et al (2022a) Dynamic changes of rhizosphere soil bacterial community and nutrients in cadmium polluted soils with soybean-corn intercropping. BMC Microbiol 22:1–15. https://doi.org/10.1186/S12866-022-02468-3/FIGURES/6
- Li HY, Pan KW, Liu Q, Wang JC (2009) Effect of enhanced ultraviolet-B on allelopathic potential of Zanthoxylum bungeanum. Sci Hortic (Amsterdam) 119:310–314. https://doi.org/10.1016/J.SCIEN TA.2008.08.010
- Li YN, Zhang SB, Lv YY et al (2022b) Linalool, the main volatile constituent from Zanthoxylum schinifolium pericarp, prevents growth of Aspergillus flavus in post-harvest grains. Food Control 137:108967. https://doi.org/10.1016/J.FOODCONT.2022.108967
- Lim S, Ahn SY, Song IC et al (2009) Chronic exposure to the herbicide, atrazine, causes mitochondrial dysfunction and insulin resistance. PLoS One 4:5186. https://doi.org/10.1371/journal.pone.0005186
- Lu G-H, Hua X-M, Cheng J et al (2017) Impact of glyphosate on the rhizosphere microbial communities of an EPSPS-transgenic soybean line ZUTS31 by metagenome sequencing. Curr Genomics 19:36–49. https://doi.org/10.2174/13892029186661707051 62405
- Mandl K, Cantelmo C, Gruber E et al (2018) Effects of glyphosate-, glufosinate- and flazasulfuron-based herbicides on soil microorganisms in a vineyard. Bull Environ Contam Toxicol 101:562– 569. https://doi.org/10.1007/s00128-018-2438-x
- Marian MP, Arul V, Pandian TJ (1983) Acute and chronic effects of carbaryl on survival, growth, and metamorphosis in the bull-frog (Rana tigrina). Arch Environ Contam Toxicol 12:271–275. https://doi.org/10.1007/BF01059402
- Mehdizadeh M, Mushtaq W, Siddiqui SA et al (2021) Herbicide residues in agroecosystems: fate, detection, and effect on non-target plants. Rev Agric Sci 9:157–167. https://doi.org/10.7831/RAS.9. 0_157
- Metayer C, Colt JS, Buffler PA et al (2013) Exposure to herbicides in house dust and risk of childhood acute lymphoblastic leukemia. J Expo Sci Environ Epidemiol 23:363–370. https://doi.org/10. 1038/jes.2012.115
- Mikolo B, Matos L, Massamba D et al (2009) Extracts from the bark of Fagara heitzii (Aubr. et Pel.) (Rutaceae) tree are toxic to two weevils and the American cockroach. Entomol Res 39:401–405. https://doi.org/10.1111/j.1748-5967.2009.00245.x
- Mineau P, Whiteside M (2013) Pesticide acute toxicity is a better correlate of U.S. Grassland Bird declines than agricultural intensification. PLoS One 8 8(2):e57457. https://doi.org/10.1371/journ al.pone.0057457

- Mladenović M, Arsić BB, Stanković N et al (2018) The targeted pesticides as acetylcholinesterase inhibitors: comprehensive crossorganism molecular modelling studies performed to anticipate the pharmacology of harmfulness to humans in vitro. Mol A J Synth Chem Nat Prod Chem 23(9):2192. https://doi.org/10.3390/ MOLECULES23092192
- Mota Filho TMM, Camargo RS, Zanuncio JC et al (2021) Contamination routes and mortality of the leaf-cutting ant Atta sexdens (Hymenoptera: Formicidae) by the insecticides fipronil and sulfluramid through social interactions. Pest Manag Sci 77:4411– 4417. https://doi.org/10.1002/PS.6475
- Moussavi N, Malterud KE, Mikolo B et al (2015) Identification of chemical constituents of Zanthoxylum heitzii stem bark and their insecticidal activity against the malaria mosquito Anopheles gambiae. Parasites and Vectors 8:1–8. https://doi.org/10.1186/ s13071-015-1113-x
- Myers JP, Antoniou MN, Blumberg B et al (2016) Concerns over use of glyphosate-based herbicides and risks associated with exposures: a consensus statement. Environ Heal A Glob Access Sci Source 15:1–13
- Nakai K, Sawa H, Konishi T (1981) Paraquat poisoning. A case report and review of the literature. Mie Med J 31:1–5. https://doi.org/ 10.4103/2230-8229.122023
- Newman MM, Hoilett N, Lorenz N et al (2016) Glyphosate effects on soil rhizosphere-associated bacterial communities. Sci Total Environ 543:155–160. https://doi.org/10.1016/j.scitotenv.2015. 11.008
- Nicolopoulou-Stamati P, Maipas S, Kotampasi C et al (2016) Chemical pesticides and human health: the urgent need for a new concept in agriculture. Front Public Heal 4:148
- Nwani CD, Ejere VC, Madu JC (2021) Toxicity and genotoxic evaluations in African catfish Clarias gariepinus (Burchell 1822) exposed to Act Force Gold®, Butaforce®, and Atraforce®. Environ Sci Pollut Res 28:262–269. https://doi.org/10.1007/ s11356-020-10525-5
- Nwani CD, Lakra WS, Nagpure NS et al (2010) Toxicity of the herbicide atrazine: effects on lipid peroxidation and activities of antioxidant enzymes in the freshwater fish Channa Punctatus (Bloch). Int J Environ Res Public Health 7:3298–3312. https:// doi.org/10.3390/ijerph7083298
- Nwani CD, Ugwu DO, Okeke OC et al (2013) Toxicity of the chlorpyrifos-based pesticide Termifos®: effects on behaviour and biochemical and haematological parameters of African catfish Clarias gariepinus. African J Aquat Sci 38:255–262. https://doi. org/10.2989/16085914.2013.780153
- Ockleford C, Adriaanse P, Berny P et al (2018) Scientific opinion on the state of the science on pesticide risk assessment for amphibians and reptiles. EFSA J 16:e05125. https://doi.org/10.2903/J. EFSA.2018.5125
- Odeyemi OO, Arannilewa ST, Akinneye JO, Ashamo MO (2013) Protectability of nine Nigerian medicinal plants against cowpea beetle, Callosobruchus maculatus (Fab.) (Coleoptera: Bruchiidae) in storage. Arch Phytopathol Plant Prot 46:1376–1383. https://doi. org/10.1080/03235408.2013.768066
- Okagu IU, Ezeorba TPC, Aguchem RN et al (2022) A review on the molecular mechanisms of action of natural products in preventing bone diseases. Int J Mol Sci 23:8468. https://doi.org/10.3390/ IJMS23158468
- Okagu IU, Ndefo JC, Aham EC, Udenigwe CC (2021a) Zanthoxylum species: a comprehensive review of traditional uses, phytochemistry, pharmacological and nutraceutical applications. Molecules 26:4023. https://doi.org/10.3390/MOLECULES26134023
- Okagu IU, Ndefo JC, Aham EC, Udenigwe CC (2021b) Zanthoxylum species: a review of traditional uses, phytochemistry and pharmacology in relation to cancer, infectious diseases and sickle

cell anemia. Front Pharmacol 12:2475. https://doi.org/10.3389/ FPHAR.2021.713090/BIBTEX

- Okeke ES, Ejeromedoghene O, Addey CI et al (2022a) Panacea for the nanoplastic surge in Africa: a state-of-the-art review. Heliyon 8:e11562. https://doi.org/10.1016/J.HELIYON.2022.E11562
- Okeke ES, Ezeorba TPC, Chen Y et al (2022b) Ecotoxicological and health implications of microplastic-associated biofilms: a recent review and prospect for turning the hazards into benefits. Environ Sci Pollut Res 2947(29):70611–70634. https://doi.org/10.1007/ S11356-022-22612-W
- Okeke ES, Ezeorba TPC, Mao G et al (2022c) Nano-enabled agrochemicals/materials: potential human health impact, risk assessment, management strategies and future prospects. Environ Pollut 295:118722. https://doi.org/10.1016/J.ENVPOL.2021.118722
- Okeke ES, Ezeorba TPC, Okoye OC et al (2022d) Analytical detection methods for azo dyes: a focus on comparative limitations and prospects of bio-sensing and electrochemical nano-detection. J Food Compos Anal 114:104778. https://doi.org/10.1016/J.JFCA. 2022.104778
- Okeke ES, Nweze EJ, Chibuogwu CC et al (2021) Aquatic phlorotannins and human health: bioavailability, toxicity, and future prospects. Nat Prod Commun 16:1–23. https://doi.org/10.1177/ 1934578X211056144
- Overgaard HJ, Sirisopa P, Mikolo B et al (2014a) Insecticidal activities of bark, leaf and seed extracts of Zanthoxylum heitzii against the African malaria vector Anopheles gambiae. Molecules 19:21276–21290. https://doi.org/10.3390/molecules191221276
- Overgaard HJ, Sirisopa P, Mikolo B et al (2014b) Insecticidal activities of bark, leaf and seed extracts of Zanthoxylum heitzii against the African malaria vector Anopheles gambiae. Molecules 19(19):21276–21290. https://doi.org/10.3390/MOLECULES1 91221276
- Oviedo-Sarmiento JS, Bustos Cortes JJ, Delgado Ávila WA et al (2021) Fumigant toxicity and biochemical effects of selected essential oils toward the red flour beetle, Tribolium castaneum (Coleoptera: Tenebrionidae). Pestic Biochem Physiol 179:104941. https://doi.org/10.1016/J.PESTBP.2021.104941
- Pattanayak S, Jena S, Das P et al (2022) Weed management and crop establishment methods in rice (Oryza sativa L.) influence the soil microbial and enzymatic activity in sub-tropical environment. Plants 11:1071. https://doi.org/10.3390/PLANTS11081071
- Peillex C, Pelletier M (2020) The impact and toxicity of glyphosate and glyphosate-based herbicides on health and immunity. J Immunotoxicol 17:163–174. https://doi.org/10.1080/1547691X.2020. 1804492
- Pereira KD, Quintela ED, do Nascimento VA et al (2022) Characterization of Zanthoxylum rhoifolium (Sapindales: Rutaceae) essential oil nanospheres and insecticidal effects to Bemisia tabaci (Sternorrhyncha: Aleyrodidae). Plants 11:1135. https://doi.org/ 10.3390/PLANTS11091135
- Petroski RJ, Stanley DW (2009) Natural compounds for pest and weed control. J Agric Food Chem 57:8171–8179. https://doi.org/10. 1021/jf803828w
- Poopal RK, Ramesh M, Maruthappan V, Babu Rajendran R (2017) Potential effects of low molecular weight phthalate esters (C16H22O4 and C12H14O4) on the freshwater fish: Cyprinus carpio. Toxicol Res (Camb) 6:505–520. https://doi.org/10.1039/ c7tx00084g
- Prasad PS, Prasad S (2022) Benefits of introducing amphibians and fishes in paddy ecosystem, harmful effects of neonicotinoids on amphibians and fishes. ~ 530. Pharma Innov J 11:530–535
- Prieto JA, Patiño OJ, Delgado WA et al (2011) Chemical composition, insecticidal, and antifungal activities of fruit essential oils of three Colombian Zanthoxylum species. Chil J Agric Res 71:73– 82. https://doi.org/10.4067/S0718-58392011000100009

- Rajmohan KS, Chandrasekaran R, Varjani S (2020) A review on occurrence of pesticides in environment and current technologies for their remediation and management. Indian J Microbiol 60:125. https://doi.org/10.1007/S12088-019-00841-X
- Rasool S, Rasool T, Gani KM (2022) A review of interactions of pesticides within various interfaces of intrinsic and organic residue amended soil environment. Chem Eng J Adv 11:100301. https:// doi.org/10.1016/J.CEJA.2022.100301
- Richard FJ, Southern I, Gigauri M et al (2021) Warning on nine pollutants and their effects on avian communities. Glob Ecol Conserv 32:e01898. https://doi.org/10.1016/J.GECCO.2021.E01898
- Rios MY, Córdova-Albores LC, Ramírez-Cisneros MÁ et al (2018) Phytotoxic potential of Zanthoxylum affine and its major compound linarin as a possible natural herbicide. ACS Omega 3:14779–14787
- Risher JF, Mink FL, Stara JF (1987) The toxicologic effects of the carbamate insecticide aldicarb in mammals: a review. Environ Health Perspect 72:267–281
- Roberts DM, Heilmair R, Buckley NA et al (2009) Clinical outcomes and kinetics of propanil following acute self-poisoning: a prospective case series. BMC Clin Pharmacol 9:3. https://doi.org/ 10.1186/1472-6904-9-3
- Ruckart PZ, Kakolewski K, Bove FJ, Kaye WE (2004) Long-term neurobehavioral health effects of methyl parathion exposure in children in Mississippi and Ohio. Environ Health Perspect 112:46–51. https://doi.org/10.1289/ehp.6430
- Salako AF, Amaeze NH, Shobajo HM, Osuala FI (2020) Comparative acute toxicity of three pyrethroids (deltamethrin, cypermethrin and lambda-cyhalothrin) on guppy fish (Poecilia reticulata peters, 1859). Sci African 9:e00504. https://doi.org/10. 1016/j.sciaf.2020.e00504
- Samita FN, Sandjo LP, Ndiege IO et al (2013) Zanthoxoaporphines A-C: three new larvicidal dibenzo[de,g]quinolin-7-one alkaloids from Zanthoxylum paracanthum (Rutaceae). Beilstein J Org Chem 9:447–452. https://doi.org/10.3762/bjoc.9.47
- Sánchez-Bayo F (2021) Indirect effect of pesticides on insects and other arthropods. Toxics 9:177. https://doi.org/10.3390/toxic s9080177
- Sarailoo M, Afshari S, Asghariazar V et al (2022) (2022) Cognitive impairment and neurodegenerative diseases development associated with organophosphate pesticides exposure: a review study. Neurotox Res 405(40):1624–1643. https://doi.org/10.1007/ S12640-022-00552-0
- Schmidt-Jeffris RA, Moretti EA, Bergeron PE, Zilnik G (2022) Nontarget impacts of herbicides on spiders in orchards. J Econ Entomol 115:65–73. https://doi.org/10.1093/JEE/TOAB228
- Sebiomo A, Ogundero VW, Bankole SA (2011) Effect of four herbicides on microbial population, soil organic matter and dehydrogenase activity. African J Biotechnol 10:770–778. https://doi. org/10.4314/ajb.v10i5
- Serrão JE, Plata-Rueda A, Martínez LC (2022) Zanuncio JC (2022) Side-effects of pesticides on non-target insects in agriculture: a mini-review. Sci Nat 1092(109):1–11. https://doi.org/10.1007/ S00114-022-01788-8
- Severcan Ç, Ekremoglu M, Sen B et al (2019) Acute effects of different doses of malathion on the rat liver. Clin Exp Hepatol 5:237–243. https://doi.org/10.5114/ceh.2019.87637
- Shahjahan M, Kabir MF, Sumon KA et al (2017) (2016) Toxicity of organophosphorus pesticide sumithion on larval stages of stinging catfish Heteropneustes fossilis. Chinese J Oceanol Limnol 351(35):109–114. https://doi.org/10.1007/ S00343-016-5173-3
- Sharma A, Kumar V, Shahzad B et al (2019) Worldwide pesticide usage and its impacts on ecosystem. SN Appl Sci 1:1–16. https:// doi.org/10.1007/S42452-019-1485-1/TABLES/4

- Smith HH, Idris OA, Maboeta MS (2021) Global trends of green pesticide research from 1994 to 2019: a bibliometric analysis. J Toxicol 2021:1
- Soloneski S, Ruiz de Arcaute C, Larramendy ML (2016) Genotoxic effect of a binary mixture of dicamba- and glyphosate-based commercial herbicide formulations on Rhinella arenarum (Hensel, 1867) (Anura, Bufonidae) late-stage larvae. Environ Sci Pollut Res 23:17811–17821. https://doi.org/10.1007/ s11356-016-6992-7
- Soonwera M, Moungthipmalai T, Aungtikun J, Sittichok S (2022) Combinations of plant essential oils and their major compositions inducing mortality and morphological abnormality of Aedes aegypti and Aedes albopictus. Heliyon 8:e09346. https:// doi.org/10.1016/J.HELIYON.2022.E09346
- Soonwera M, Phasomkusolsil S (2017) Adulticidal, larvicidal, pupicidal and oviposition deterrent activities of essential oil from Zanthoxylum limonella Alston (Rutaceae) against Aedes aegypti (L.) and Culex quinquefasciatus (Say). Asian Pac J Trop Biomed 7:967–978. https://doi.org/10.1016/J.APJTB.2017.09.019
- Sponsler DB, Grozinger CM, Hitaj C et al (2019) Pesticides and pollinators: a socioecological synthesis. Sci Total Environ 662:1012– 1027. https://doi.org/10.1016/J.SCITOTENV.2019.01.016
- Srinivasulu M, Jaffer Mohiddin G, Madakka M, Rangaswamy V (2012) Effect of pesticides on the population of Azospirillum sp. and on ammonification rate in two soils planted to groundnut (Arachis Hypogaea L.). Trop Ecol 53:93–104
- Stenberg JA, Sundh I, Becher PG et al (2021) When is it biological control? A framework of definitions, mechanisms, and classifications. J Pest Sci 94:665–676
- Strandberg M, Scott-Fordsmand JJ (2004) Effects of pendimethalin at lower trophic levels - a review. Ecotoxicol Environ Saf 57:190– 201. https://doi.org/10.1016/j.ecoenv.2003.07.010
- Straub L, Strobl V, Yañez O et al (2022) Do pesticide and pathogen interactions drive wild bee declines? Int J Parasitol Parasites Wildl 18:232–243. https://doi.org/10.1016/J.IJPPAW.2022.06. 001
- Sunohara Y, Baba Y, Matsuyama S et al (2014) (2014) Screening and identification of phytotoxic volatile compounds in medicinal plants and characterizations of a selected compound, eucarvone. Protoplasma 2524(252):1047–1059. https://doi.org/10.1007/ S00709-014-0739-4
- Tarazona JV, Court-Marques D, Tiramani M et al (2017) Glyphosate toxicity and carcinogenicity: a review of the scientific basis of the European Union assessment and its differences with IARC. Arch Toxicol 91:2723–2743. https://doi.org/10.1007/ s00204-017-1962-5
- Téllez-Bañuelos MC, González-Ochoa S, Ortiz-Lazareno PC et al (2019) Low-dose endosulfan inhibits proliferation and induces senescence and pro-inflammatory cytokine production in human lymphocytes, preferentially impacting cytotoxic cells. J Immunotoxicol 16:173–181. https://doi.org/10.1080/1547691X.2019. 1668513
- Tewary DK, Bhardwaj A, Shanker A (2005) Pesticidal activities in five medicinal plants collected from mid hills of western Himalayas. Ind Crops Prod 22:241–247. https://doi.org/10.1016/J.INDCR OP.2005.01.004
- Thapa S, Thapa B, Bhandari R et al (2021) Knowledge on pesticide handling practices and factors affecting adoption of personal protective equipment: a case of farmers from Nepal. Adv Agric 2021:1–8. https://doi.org/10.1155/2021/5569835
- Tian R, Liu L, Liang Z, Guo K (2019) Acetochlor poisoning presenting as acute genital edema: a case report. Urol Case Reports 22:47–48. https://doi.org/10.1016/j.eucr.2018.10.014
- Tiwary M, Naik SN, Tewary DK et al (2007) Chemical composition and larvicidal activities of the essential oil of Zanthoxylum

armatum DC (Rutaceae) against three mosquito vectors. J Vector Borne Dis 44:198–204

- Toumi H, Burga-Perez KF, Ferard JF (2016) Acute and chronic ecotoxicity of carbaryl with a battery of aquatic bioassays. J Environ Sci Heal - Part B Pestic Food Contam Agric Wastes 51:57–62. https://doi.org/10.1080/03601234.2015.1080500
- Tringali C, Spatafora C, Cal V, Simmonds MSJ (2001) Antifeedant constituents from Fagara macrophylla. Fitoterapia 72:538–543. https://doi.org/10.1016/S0367-326X(01)00265-9
- ur Rahman H U, Asghar W, Nazir W et al (2021) A comprehensive review on chlorpyrifos toxicity with special reference to endocrine disruption: evidence of mechanisms, exposures and mitigation strategies. Sci Total Environ 755:142649
- Ugwu JA, Aderemi FT, Alabi OY, Kareem KT (2022) Evaluation of three plant powders as protectants of Bambara groundnut against Callosobruchus maculatus F. (Coleoptera: Chrysomelidae) infestation and damage. Int J Trop. Insect Sci:1–9. https://doi.org/10. 1007/S42690-022-00799-2/TABLES/4
- Van Bruggen AHC, He MM, Shin K et al (2018) Environmental and health effects of the herbicide glyphosate. Sci Total Environ 616–617:255–268
- Varga JFA, Bui-Marinos MP, Katzenback BA (2018) Frog skin innate immune defences: sensing and surviving pathogens. Front Immunol 9:3128. https://doi.org/10.3389/FIMMU.2018.03128
- Vighi M, Matthies M, Solomon KR (2017) Critical assessment of pendimethalin in terms of persistence, bioaccumulation, toxicity, and potential for long-range transport. J Toxicol Environ Heal - Part B Crit Rev 20:1–21
- Villarroel MJ, Sancho E, Ferrando MD, Andreu E (2003) Acute, chronic and sublethal effects of the herbicide propanil on Daphnia magna. Chemosphere 53:857–864. https://doi.org/10.1016/ S0045-6535(03)00546-0
- Vincent C, Weintraub P, Hallman G (2009) Physical control of insect pests. In: Encyclopedia of Insects. Elsevier Inc., pp 794–798
- Wang H, Liu W, Zhao K et al (2018) Evaluation of weed control efficacy and crop safety of the new HPPD-inhibiting herbicide-QYR301. Sci Rep 8:1–11. https://doi.org/10.1038/ s41598-018-26223-9
- Wang Y, Zhang LT, Feng YX et al (2019) Insecticidal and repellent efficacy against stored-product insects of oxygenated monoterpenes and 2-dodecanone of the essential oil from Zanthoxylum planispinum var. dintanensis. Environ Sci Pollut Res 26:24988– 24997. https://doi.org/10.1007/S11356-019-05765-Z/FIGUR ES/2
- Wanna R, Satongrod B (2020) Potential effects of essential oil from Zanthoxylum limonella seeds against Tribolium castaneum (Coleoptera: Tenebrionidae). AJCS 14:1835–2707. https://doi. org/10.21475/ajcs.20.14.12.2770
- Westwood JH, Charudattan R, Duke SO et al (2018) Weed management in 2050: perspectives on the future of weed science. Weed Sci 66:275–285. https://doi.org/10.1017/wsc.2017.78
- Wilson AJ, Morgan ER, Booth M et al (2017) What is a vector? Philos Trans R Soc B Biol Sci 372:20160085. https://doi.org/10.1098/ RSTB.2016.0085
- Wilson AL, Courtenay O, Kelly-Hope LA et al (2020) The importance of vector control for the control and elimination of vector-borne diseases. PLoS Negl Trop Dis 14(1):e0007831
- Wojciechowska M, Stepnowski P, Gołębiowski M (2016) The use of insecticides to control insect pests. Invertebr Surviv J 13(1):210–220

- Wood TJ (2017) Goulson D (2017) The environmental risks of neonicotinoid pesticides: a review of the evidence post 2013. Environ Sci Pollut Res 2421(24):17285–17325. https://doi.org/10.1007/ S11356-017-9240-X
- Wu YH, Cheng X, Cai QN, Lin CW (2012) Allelopathic effects of twelve hedgerow plant species on seed germination and seedling growth of wheat (Triticum astivum L.). Adv Mater Res 356– 360:2767–2773. https://doi.org/10.4028/WWW.SCIENTIFIC. NET/AMR.356-360.2767
- Xie HJ, Gao FW, Tan W, Wang SG (2011) A short-term study on the interaction of bacteria, fungi and endosulfan in soil microcosm. Sci Total Environ 412–413:375–379. https://doi.org/10.1016/j. scitotenv.2011.10.013
- Yadav H, Kumar R, Singh Sankhla M, Yadav H (2020) Residues of pesticides and heavy metals in crops resulting in toxic effects on living organism cyberbullying. J Seybold Rep 15:1527–1540
- Yadav KK, Gupta N, Kumar V et al (2018) A review of emerging adsorbents and current demand for defluoridation of water: bright future in water sustainability. Environ Int 111:80–108. https:// doi.org/10.1016/j.envint.2017.11.014
- Yang Y, Ma S, Liu F et al (2020) Acute and chronic toxicity of acetamiprid, carbaryl, cypermethrin and deltamethrin to Apis mellifera larvae reared in vitro. Pest Manag Sci 76:978–985. https://doi. org/10.1002/ps.5606
- Yi SA, Francis BM, Jarrell WM, Soucek DJ (2011) Toxicological effects of the aquatic herbicide, fluridone, on male water mites (Hydrachnidiae: Arrenurus: Megaluracarus). Ecotoxicology 20:81–87. https://doi.org/10.1007/s10646-010-0558-0
- Yigit N, Velioglu YS (2020) Effects of processing and storage on pesticide residues in foods. Crit Rev Food Sci Nutr 60:3622–3641
- Yu GC, Kan BT, Jian XD et al (2014) A case report of acute severe paraquat poisoning and long-term follow-up. Exp Ther Med 8:233–236. https://doi.org/10.3892/etm.2014.1727
- Yu J, Xu EG, Ren Y et al (2017) Mixture toxicity of bensulfuron-methyl and acetochlor to red swamp crayfish (Procambarus clarkii): behavioral, morphological and histological effects. Int J Environ Res Public Health 14:1466. https://doi.org/10.3390/ijerph14121466
- Zaller JG, Brühl CA (2019) Editorial: Non-target effects of pesticides on organisms inhabiting agroecosystems. Front Environ Sci 7:75. https://doi.org/10.3389/FENVS.2019.00075/BIBTEX
- Zaller JG, Cantelmo C, Dos SG et al (2018) Herbicides in vineyards reduce grapevine root mycorrhization and alter soil microorganisms and the nutrient composition in grapevine roots, leaves, xylem sap and grape juice. Environ Sci Pollut Res 25:23215– 23226. https://doi.org/10.1007/s11356-018-2422-3
- Zhang P, Zhang X, Zhao Y et al (2016) Effects of imidacloprid and clothianidin seed treatments on wheat aphids and their natural enemies on winter wheat. Pest Manag Sci 72:1141–1149. https:// doi.org/10.1002/PS.4090
- Zubrod JP, Bundschuh M, Arts G et al (2019) Fungicides: an overlooked pesticide class? Environ Sci Technol 53:3347–3365. https://doi.org/10.1021/ACS.EST.8B04392/SUPPL_FILE/ ES8B04392_SI_001.PDF

Publisher's note Springer Nature remains neutral with regard to jurisdictional claims in published maps and institutional affiliations.