Design of Robust Transceiver for Precoded Uplink MU-MIMO Transmission in Limited Feedback System

Chien-Hung Pan

Published online: 5 December 2013 © The Author(s) 2013. This article is published with open access at Springerlink.com

Abstract This paper proposes a robust transceiver design against the effect of channel state information (CSI) estimation error to optimize precoded uplink (UL) multi-user multipleinput multiple-output (MU-MIMO) transmission in limited feedback system under the consideration of the least-square technique on CSI estimation. To improve this limited feedback precoding, the constrained minimum variance (MV) approach with quadratic form to realize the computationally-efficient optimization problem, advantageously invoking the characteristics of the CSI estimation error, is proposed to suppress the effect of CSI estimation error, multiple user interference and noise. According to the Lagrange multiplier method on this MV approach, the deterministic function to resist uncertain CSI can be obtained to optimize design of the precoder and adaptive matrices jointly. With these optimum adaptive and precoder matrices, an optimum robust weighting matrix can be obtained to facilitate the user-wise detection in precoded UL MU-MIMO system. Performance analysis shows that the proposed robust weighting matrix is an unbiased design and it also can regularize the diagonal loading factor technique, and the detection performance of the proposed robust transceiver design can be predicted simplistically by applying our derived signal-to-interference-plusnoise ratio formulation. Computer simulations are conducted to confirm the efficacy of the proposed design in both perfect and imperfect CSI estimation.

Keywords Multi-user multiple-input multiple-output · Least-square · Minimum variance

C.-H. Pan (⊠)

Department of Electrical Engineering, National Chiao Tung University, 1001 Ta-Hsueh Rd., Hsinchu City 300, Taiwan

Part of this work was presented at the 2007 IEEE Conference on Intelligent Transportation Systems (ITS), Seattle, WA, USA, Sept. 2007. This work is sponsored jointly by the National Science Council of Taiwan.

e-mail: andypan.taiwan@gmail.com; pch.cm92g@nctu.edu.tw

1 Introduction

An uplink (UL) multi-user multiple-input multiple-output (MU-MIMO) system [1,2] is an important wireless communication technique for the third generation partnership project (3GPP) long-term evolution (LTE) [3–5], where multiple users (i.e., mobile stations) transmit data to a base station (BS). The MU-MIMO system with the concept of space-division multiple access (SDMA) allows multiple users to BS in the same band simultaneously [2]. In the precoded UL MU-MIMO system, Liu gives contributions in [6] that the singular value decomposition (SVD)-assisted detection structure [7,8] mainly based on the assumption of perfect channel state information (CSI) estimation was developed to suppress the multiple users to users in the transmitted side via an error-free feedback link. However, precoding matrices to users in the transmitted side via an error-free feedback link. However, precoding with the entire CSI feedback in [6] is impractical because the receiver sends all of the CSI to users via a limited feedback channel [9]. Additionally, this conventional detection structure [6] performs terribly due to the involvement of an inaccurate SVD [10] suffered from the effect of uncertain CSI and noise.

Recently, to avoid having to provide the entire CSI, the limited feedback precoding was developed [9], in which the receiver determines the optimal precoder from pre-design codebooks and sends only the index of the selected precoder to users via the limited feedback channel. The feedback related to this index contains fewer bits because codebooks are stored in both the transmitter and receiver for the LTE system [5]. Additionally, robustness against uncertain CSI effect, attracted a lot of attention, was developed in [11–13] to improve the detection performance of the downlink transmission. For MU-MIMO precoding in the limited feedback precoding, the UL, robustness against the effect of the CSI estimation error, will be the major concerned scenario in this paper. On the other hand, the robust design in the limited feedback system has more complicated optimization problem due to the involvement of the non-linear characteristic in SVD [14, 15]. These motivate us to develop a computationally-efficient convex optimization problem to optimize jointly the design of the adaptive and precoder matrices for the robust transceiver design as follows.

For the precoded UL MU-MIMO transmission [6], there is no cooperated among the UL users. By utilizing this no cooperation, we develop the user-wise (or called columnwise) detection that all columns (i.e., MUI) not in selected being detected user, constructed from partial columns of overall MU-MIMO channel, are nulled by column-wise weighting matrix iteratively. With the least-square (LS) estimation technique [16], we can formulate CSI estimation error as a random variable, exploiting property of arbitrary covariance matrix, to resist uncertain CSI for the robust transceiver design. Based on this property, the minimum variance (MV) approach with quadratic form advantageously [17,18] can realize a computationally-efficient optimization problem [19] to minimize the output power of joint MUI and noise subjecting to constraint while rejects the CSI estimation error. Applying the first-order approximation [19], the non-linear characteristic of SVD can be tractable in proposed MV approach for the expectation computation to acquire a deterministic function of adaptive matrix when the Lagrange multiplier method [19] is considered. Thus, an optimum adaptive matrix [15] can be obtained by selecting an optimum precoder matrix from codebook according to the minimization optimization problem by exploiting this deterministic function. With the optimum adaptive and precoder matrices, an optimum robust column-wise weighting matrix can be obtained to facilitate the user-wise detection in precoded UL MU-MIMO transmission for limited feedback system. Performance analysis shows that the proposed robust weighting matrix is an unbiased design and it also can regularize the diagonal loading (DL) factor technique, and the detection performance of the proposed robust transceiver design can be predicted simplistically by applying our derived signal-to-interference-plusnoise ratio (SINR) formulation. Computer simulations are conducted to confirm the efficacy of the proposed scheme in both perfect and imperfect CSI estimation.

This paper is organized as follows. In Sect. 2, system model and detection scheme is developed to improve UL MU-MIMO precoding in limited feedback system. In Sect. 3, performance analysis is investigated to validate the detection performance of the proposed robust design. In Sect. 4, we conduct computer simulations to confirm the effectiveness of the proposed robust design. In Sect. 5, we present our conclusions. *Notation*: Matrices and vectors are denoted by upper and lower case boldface letters, respectively. I_M is an $M \times M$ identity matrix. For vector **x**, x_i is its *i*th entry. Superscript $(\cdot)^H$, $(\cdot)^{-1}$ and $(\cdot)^{\dagger}$ represent Hermitian transpose. inverse and pesudoinverse operations, respectively. $E\{\cdot\}$ is an expectation operation, $tr(\cdot)$ is a trace operation and $|| \cdot ||_F$ represents Frobenius norm.

2 System Model and Detection Scheme

In this section, the robust precoded UL MU-MIMO transmission is developed from A) MVbased transceiver design in perfect CSI estimation and B) robust MV-based transceiver design in imperfect CSI estimation as follows.

2.1 MV-Based Transceiver Design in Perfect CSI

In Fig. 1, we here consider a precoded UL MU-MIMO system via an error-free limited feedback link that N_t transmit antennas are equipped for Q users with $1 \le q \le Q$ and M_r receive antennas for $M_r \ge N_t$ are serving a BS. Considering the total transmit power of Q users as $P = N_1 + N_2 + \cdots N_Q$, an equivalent UL MU-MIMO system in the limited feedback precoding with user-wise structure under assumption that there is no cooperated among the UL users [6] can be

$$\mathbf{y} = \mathbf{H}_{q} \mathbf{P}_{q} \mathbf{x}_{q} + \underbrace{\sum_{i=1, i \neq q}^{Q} \mathbf{H}_{i} \mathbf{P}_{i} \mathbf{x}_{i}}_{\mathbf{H}_{i,q} \mathbf{P}_{i,q} \mathbf{x}_{i,q}} + \mathbf{v}, \tag{1}$$

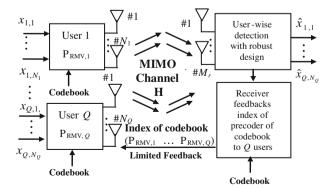


Fig. 1 A precoded UL MU-MIMO transmission for limited feedback system in which the receiver transmits the index of precoder of codebook to users via an error-free limited feedback link

where $\mathbf{x}_q = [x_{q,1} \ x_{q,2} \dots x_{q,Nq}]^T \in C^{Nq \times 1}$ is the transmitted symbol vector at the *q*th user, $\mathbf{y} \in C^{Mr \times 1}$ is the received signal, the MU-MIMO channel matrix can be expressed from the column-wise structure as $\mathbf{H} = [\mathbf{H}_1 \mathbf{H}_2 \dots \mathbf{H}_q \dots \mathbf{H}_Q] \in C^{Mr \times Nt}$ with $N_t = N_1 + N_2 + \dots + N_Q$ involved the complex Gaussian entries, unitary matrix $\mathbf{P}_q \in C^{Nq \times Nq}$ is an precoder matrix selected from codebook \mathcal{F} , $\mathbf{H}_{I,q}\mathbf{P}_{I,q}\mathbf{x}_{I,q}$ denotes MUI given as $\mathbf{H}_{I,q}\mathbf{P}_{I,q} = [\mathbf{H}_1\mathbf{P}_1\mathbf{H}_2\mathbf{P}_2 \dots \mathbf{H}_{q-1}\mathbf{P}_{q-1}\mathbf{H}_{q+1}\mathbf{P}_{q+1} \dots \mathbf{H}_Q\mathbf{P}_Q] \in C^{Mr \times (Mr-Nq)}, \mathbf{x}_{I,q} = [\mathbf{x}_1^T \dots \mathbf{x}_{q-1}^T \mathbf{x}_{q+1}^T \dots \mathbf{x}_Q^T]^T \in C^{(Mr-Nq)\times 1}$ are the transmit signals of users from $1 \le i \le Q$ at $i \ne q$ and $\mathbf{v} \in C^{Mr \times 1}$ has *i.i.d.* complex Gaussian entries with noise power $E\{\mathbf{vv}^H\} = \sigma_v^2 \mathbf{I}_{Mr}$. Based on this column-wise structure for minimizing the output power of MUI and noise jointly, the constrained minimum variance (MV) approach [17, 18] determines the optimum weight $\mathbf{W}_{MV,q} \in C^{Mr \times Nq}$ given as

$$\mathbf{W}_{\mathrm{MV},q}, \mathbf{P}_{\mathrm{MV},q} = \underset{\mathbf{w}_{q}, \mathbf{P}_{q} \in \mathcal{F}}{\operatorname{arg\,min}} tr\left(\mathbf{W}_{q}^{H}\mathbf{R}_{\mathrm{I},q}\mathbf{W}_{q}\right) \quad s.t. \left\|\left\|\mathbf{W}_{q}^{H}\mathbf{y}\right\|_{F}^{2} \approx \left\|\left(\mathbf{H}_{q}\mathbf{P}_{q}\right)^{H}\mathbf{H}_{q}\mathbf{P}_{q}\mathbf{x}\right\|_{F}^{2},$$
(2)

where involves the distortion response due to inequality in constraint and $\mathbf{R}_{I,q} = \mathbf{H}_{I,q}\mathbf{P}_{I,q}(\mathbf{H}_{I,q}\mathbf{P}_{I,q})^H + \sigma_v^2 \mathbf{I}_{Mr} \in C^{Mr \times Mr}$ is the output power of MUI and noise. By applying the adaptive technique in [14,15] as $(\mathbf{H}_q \mathbf{P}_q - \mathbf{B}_q \mathbf{A}_q)^H \mathbf{y} \approx (\mathbf{H}_q \mathbf{P}_q)^H \mathbf{H}_q \mathbf{P}_q \mathbf{x}_q$, the optimization problem of (2) is converted into an unconstrained optimization problem and hence an optimum adaptive matrix and an optimum precoder can be obtained by applying MV approach as

$$\mathbf{A}_{\mathrm{MV},q}, \mathbf{P}_{\mathrm{MV},q} = \underset{\mathbf{A}_{q}, \mathbf{P}_{q} \in \mathcal{F}}{\arg\min} \quad tr \left\{ \left(\mathbf{H}_{q} \mathbf{P}_{q} - \mathbf{B}_{q} \mathbf{A}_{q} \right)^{H} \mathbf{R}_{\mathrm{I},q} \left(\mathbf{H}_{q} \mathbf{P}_{q} - \mathbf{B}_{q} \mathbf{A}_{q} \right) \right\},$$
(3)

where \mathbf{A}_q is an adaptive matrix, $\mathbf{P}_q \in C^{Nq \times Nq}$ is a precoder matrix selected from codebook \mathcal{F} , the blocking matrix $\mathbf{B}_q \in C^{Mr \times (Mr-Nq)}$ can be obtained from SVD $\mathbf{H}_q \mathbf{P}_q = \mathbf{U}_q \mathbf{\Lambda}_q \mathbf{V}_q$ as $\mathbf{U}_q = [\mathbf{U}_{D,q} \mathbf{B}_q] \in C^{Mr \times Mr}$ with $\mathbf{U}_{D,q} \in C^{Mr \times Nq}$, and then the cost function according to (3) can be given as

$$h\left(\mathbf{A}_{q},\mathbf{P}_{q}\right) = \left(\mathbf{H}_{q}\mathbf{P}_{q} - \mathbf{B}_{q}\mathbf{A}_{q}\right)^{H}\mathbf{R}_{\mathrm{I},q}\left(\mathbf{H}_{q}\mathbf{P}_{q} - \mathbf{B}_{q}\mathbf{A}_{q}\right).$$
(4)

With $\partial h(\mathbf{A}_q, \mathbf{P}_q)/\partial \mathbf{A}_q) = \mathbf{0}$ on (4), the optimization problem of (3) with the Lagrange multiplier method [19] can be expressed as

$$\mathbf{A}_{q} = \left(\mathbf{B}_{q}^{H}\mathbf{R}_{\mathrm{I},q}\mathbf{B}_{q}\right)^{-1}\mathbf{B}_{q}^{H}\mathbf{R}_{\mathrm{I},q}\mathbf{H}_{q}\mathbf{P}_{q} \in C^{(M_{r}-N_{q})\times N_{q}}.$$
(5)

By exploiting (5), various adaptive matrices can be computed via various precoder matrices selected from codebook iteratively, and thus an optimal adaptive matrix $\mathbf{A}_{MV,q}$ and an optimal precoder matrix $\mathbf{P}_{MV,q}$ can be obtained according to minimize the trace value of cost function of (4) as

$$\mathbf{A}_{\mathrm{MV},q}, \mathbf{P}_{\mathrm{MV},q} = \operatorname*{arg\,min}_{\mathbf{A}_{q},\mathbf{P}_{q}\in\mathcal{F}} tr\left(h\left(\mathbf{A}_{q},\mathbf{P}_{q}\right)\right), \tag{6}$$

where the minimum optimization problem is equivalent to maximize SINR and thus an optimum weighting matrix with the MV approach can be expressed as

$$\mathbf{W}_{\mathrm{MV},q} = \mathbf{H}_{q} \mathbf{P}_{\mathrm{MV},q} - \mathbf{B}_{\mathrm{MV},q} \mathbf{A}_{\mathrm{MV},q}, \tag{7}$$

🖄 Springer

where the MV-based blocking matrix $\mathbf{B}_{MV,q}$ is obtained from $\mathbf{H}_{q}\mathbf{P}_{MV,q}$ and the MV-based adaptive matrix is given as

$$\mathbf{A}_{\mathrm{MV},q} = \left(\mathbf{B}_{\mathrm{MV},q}^{H}\mathbf{R}_{\mathrm{MVI},q}\mathbf{B}_{\mathrm{MV},q}\right)^{-1}\mathbf{B}_{\mathrm{MV},q}^{H}\mathbf{R}_{\mathrm{MVI},q}\mathbf{H}_{q}\mathbf{P}_{\mathrm{MV},q} \in C^{(M_{r}-N_{q})\times N_{q}},\qquad(8)$$

where $\mathbf{R}_{MVI,q} = \mathbf{H}_{I,q} \mathbf{P}_{MVI,q} (\mathbf{H}_{I,q} \mathbf{P}_{MVI,q})^H + \sigma_v^2 \mathbf{I}_{Mr} \in C^{Mr \times Mr}, \mathbf{H}_{I,q} \mathbf{P}_{MVI,q} = [\mathbf{H}_1 \mathbf{P}_{MV,1} \mathbf{H}_2 \mathbf{P}_{MV,2} \dots \mathbf{H}_{q-1} \mathbf{P}_{MV,q-1} \mathbf{H}_{q+1} \mathbf{P}_{MV,q+1} \dots \mathbf{H}_Q \mathbf{P}_{MV,Q}] \in C^{Mr \times (Mr - Nq)}$ and $\mathbf{P}_{MV,q}$ is a precoder matrix selected from codebook according to (6). Noted that the MV approach in (3) under assumption that the exact CSI is available [6]; when the exact CSI is unavailable in practical implementation, the detection performance with (7) will be degraded severely resulted from the singular problem in the optimal adaptive matrix of (8) since channel parameter mismatch occurs. This degrades because the suppression of CSI estimation error effect is not considered in designing the weighting matrix. Therefore, to achieve more degrees of freedom with the interference alignment technique, a computationally-efficient convex optimization problem for optimizing adaptive matrix and precoder simultaneously to resist uncertain CSI is thus developed in follows.

2.2 Robust MV-Based Transceiver Design in Imperfect CSI

In this section, the design problem of the robust MV-based transceiver to suppress the effect of the CSI estimation error, MUI and noise jointly in UL MU-MIMO system for limited feedback precoding is investigated. By exploiting the LS estimation on the formulation of uncertain CSI [18], we can obtain the deterministic function associated with optimizing jointly design of precoder and adaptive matrices by applying the first-order approximation on the expression of the estimated block matrix to achieve an optimum weighting to facilitate user-wise detection. In the imperfect CSI estimation, the estimated UL MU-MIMO channel with column-wise structure can be expressed as

$$\hat{\mathbf{H}} = \begin{bmatrix} \mathbf{H}_1 \mathbf{H}_2 \cdots \mathbf{H}_Q \end{bmatrix} + \begin{bmatrix} \Delta \mathbf{H}_1 \Delta \mathbf{H}_2 \cdots \Delta \mathbf{H}_Q \end{bmatrix} = \begin{bmatrix} \hat{\mathbf{H}}_1 \hat{\mathbf{H}}_2 \cdots \hat{\mathbf{H}}_Q \end{bmatrix} = \mathbf{H} + \Delta \mathbf{H}, \quad (9)$$

where the estimation error $\Delta \mathbf{H} \in C^{Mr \times Nt}$ has *i.i.d*. Gaussian entries since the entries of the noise **v** are Gaussian entries depicted in (1) and it involves $E\{\Delta \mathbf{H}_q (\Delta \mathbf{H}_q)^H\} = \frac{N_q \sigma_e^2}{P} \mathbf{I}_{N_q \times N_q}$ and $E(\Delta \mathbf{H}) = \mathbf{0}$. When the CSI estimation is imperfect, the optimization problem with column-wise structure via (3) for minimizing the output power of MUI and noise to find an optimum adaptive matrix $\mathbf{A}_{\text{RMV},q} \in C^{(Mr-Nq) \times Nq}$ and an optimum precoder $\mathbf{P}_{\text{RMV},q}$ is formulated as

$$\mathbf{A}_{\mathrm{RMV},q}, \mathbf{P}_{\mathrm{RMV},q} = \underset{\mathbf{A}_{q}, \mathbf{P}_{q} \in \mathcal{F}}{\arg\min} tr \left\{ E \left[\left(\hat{\mathbf{H}}_{q} \mathbf{P}_{q} - \hat{\mathbf{B}}_{q} \mathbf{A}_{q} \right)^{H} \mathbf{R}_{\mathrm{I},q} \left(\hat{\mathbf{H}}_{q} \mathbf{P}_{q} - \hat{\mathbf{B}}_{q} \mathbf{A}_{q} \right) \right] \right\}$$

s.t. $E \left\| \left(\hat{\mathbf{H}}_{q} \mathbf{P}_{q} - \hat{\mathbf{B}}_{q} \mathbf{A}_{q} \right)^{H} \Delta \mathbf{H}_{q} \mathbf{P}_{q} \right\|_{F}^{2} \approx 0,$ (10)

where the estimated blocking matrix $\hat{\mathbf{B}}_q = \mathbf{B}_q + \Delta \mathbf{B}_q \in C^{Mr \times (Mr - Nq)}$ with $\mathbf{B}_q^H \mathbf{H}_q \mathbf{P}_q = \mathbf{0}$ and $\hat{\mathbf{B}}_q^H \mathbf{H}_q \mathbf{P}_q \neq \mathbf{0}$, and it is obtained from SVD $\hat{\mathbf{H}}_q \mathbf{P}_q = \hat{\mathbf{U}}_q \hat{\mathbf{\Lambda}}_q \hat{\mathbf{V}}_q$ as $\hat{\mathbf{U}} = [\hat{\mathbf{U}}_{D,q} \quad \hat{\mathbf{B}}_q] \in C^{Mr \times Mr}$ with $\hat{\mathbf{U}}_{D,q} \in C^{Mr \times Nq}$ and constraint particularly involves the suppression of effect of CSI estimation error. For simplicity, the constrain of optimization problem in (10) to find an optimum adaptive matrix via the expectation method is expressed as

$$tr\left(\frac{N_q\sigma_e^2}{P}\left(\mathbf{H}_q\mathbf{P}_q\right)^H\mathbf{H}_q\mathbf{P}_q + \mathbf{A}_q^H\mathbf{A}_q\right) = E \left\| \left(\hat{\mathbf{H}}_q\mathbf{P}_q - \hat{\mathbf{B}}_q\mathbf{A}_q\right)^H \Delta \mathbf{H}_q\mathbf{P}_q \right\|_F^2, \quad (11)$$

where expressed terms in (11) is a quadratic function and thus (10) with this expressed constrain can be relaxed as

$$\mathbf{A}_{\mathrm{RMV},q}, \mathbf{P}_{\mathrm{RMV},q} = \underset{\mathbf{A}_{q}, \mathbf{P}_{q} \in \mathcal{F}}{\operatorname{arg\,min}} tr \left\{ E \left[\left(\hat{\mathbf{H}}_{q} \mathbf{P}_{q} - \hat{\mathbf{B}}_{q} \mathbf{A}_{q} \right)^{H} \mathbf{R}_{\mathrm{I},q} \left(\hat{\mathbf{H}}_{q} \mathbf{P}_{q} - \hat{\mathbf{B}}_{q} \mathbf{A}_{q} \right) \right] \right\}$$

s.t. $tr \left(\frac{N_{q} \sigma_{e}^{2}}{P} \left(\mathbf{H}_{q} \mathbf{P}_{q} \right)^{H} \mathbf{H}_{q} \mathbf{P}_{q} + \mathbf{A}_{q}^{H} \mathbf{A}_{q} \right) = 0,$ (12)

Further, we will show that the proposed optimization problem in (12) is convex as following *Theorem* 1.

Theorem 1 If \mathbf{P}_q and \mathbf{A}_q are a precoder matrix and an adaptive matrix, respectively in (12), then the optimization problem in (12) is convex.

Proof In (12), the object function is a quadratic function since $\mathbf{R}_{I,q}$ has positive entries and $\hat{\mathbf{w}}_{i,q}^H \mathbf{R}_{I,q} \hat{\mathbf{w}}_{i,q} \ge 0$ with $1 \le i \le N_q$ where $\hat{\mathbf{w}}_{i,q}$ is the *i*th column of $\hat{\mathbf{H}}_q \mathbf{P}_q - \hat{\mathbf{B}}_q \mathbf{A}_q$ at the *q*th user depicted in [19]. Thus, the optimization problem by exploiting the quadratic form on constrain in (12) is convex.

By applying the Lagrange multiplier method [19], the cost function according to (12) is given as

$$f\left(\mathbf{A}_{q}, \mathbf{P}_{q}\right) = E\left[\left(\hat{\mathbf{H}}_{q}\mathbf{P}_{q} - \hat{\mathbf{B}}_{q}\mathbf{A}_{q}\right)^{H}\mathbf{R}_{\mathrm{I},q}\left(\hat{\mathbf{H}}_{q}\mathbf{P}_{q} - \hat{\mathbf{B}}_{q}\mathbf{A}_{q}\right)\right] + \alpha \frac{N_{q}\sigma_{e}^{2}}{P}\left(\left(\mathbf{H}_{q}\mathbf{P}_{q}\right)^{H}\mathbf{H}_{q}\mathbf{P}_{q} + \mathbf{A}_{q}^{H}\mathbf{A}_{q}\right),$$
(13)

where α is a Lagrange multiplier. With derivative on (13) (i.e., $\partial f(\mathbf{A}_q, \mathbf{P}_q)/\partial \mathbf{A}_q$), we have

$$f'\left(\mathbf{A}_{q},\mathbf{P}_{q}\right) = \left(E\left(\hat{\mathbf{B}}_{q}^{H}\mathbf{R}_{\mathrm{I},q}\hat{\mathbf{B}}_{q}\right) + \alpha \frac{N_{q}\sigma_{e}^{2}}{P}\mathbf{I}_{M_{r}-N_{q}}\right)\mathbf{A}_{q} - E\left(\hat{\mathbf{B}}_{q}^{H}\mathbf{R}_{\mathrm{I},q}\hat{\mathbf{H}}_{q}\mathbf{P}_{q}\right) = 0.$$
(14)

Without complicated search problem by applying the Lagrange scheme [18], (14) shows that the optimal weighting matrix via a computationally-efficient convex optimization problem of (12) can be obtained simplistically. However, the estimation error term $\Delta \mathbf{B}_q$ is not easy to evaluate the expectation due to the involvement of the non-linear characteristic in SVD. To solve this non-linear characteristic, the estimation error term of blocking matrix (i.e., $\Delta \mathbf{B}_q$) by following the first-order approximation [19] for finding an optimum adaptive matrix can be denoted as *Lemma* 1.

Lemma 1 Let $\mathbf{P}_q \in \mathcal{F}$ be a precoder matrix, the estimation error term of blocking matrix can be approximated as

$$\Delta \mathbf{B}_{q}^{H} \approx -\mathbf{B}_{q}^{H} \Delta \mathbf{H}_{q} \mathbf{H}_{q}^{\dagger}, \tag{15}$$

where $\Delta \mathbf{B}_q$ is an $M_r \times (M_r - N_q)$ complex matrix and \mathbf{H}_q^{\dagger} denotes the pseudoinverse of the matrix \mathbf{H}_q .

Proof With $\hat{\mathbf{B}}_{q}^{H}\hat{\mathbf{H}}_{q}\mathbf{P}_{q} = \mathbf{0}$ and $\mathbf{B}_{q}^{H}\mathbf{H}_{q}\mathbf{P}_{q} = \mathbf{0}$, we have

$$\mathbf{B}_{q}^{H}\mathbf{H}_{q}\mathbf{P}_{q} + \mathbf{B}_{q}^{H}\Delta\mathbf{H}_{q}\mathbf{P}_{q} + \Delta\mathbf{B}_{q}^{H}\mathbf{H}_{q}\mathbf{P}_{q} + \Delta\mathbf{B}_{q}^{H}\Delta\mathbf{H}_{q}\mathbf{P}_{q} = \mathbf{0},$$
(16)

where $\hat{\mathbf{B}}_q$ and \mathbf{B}_q are computed from $\hat{\mathbf{H}}_q \mathbf{P}_q$ and $\mathbf{H}_q \mathbf{P}_q$, respectively. By applying the firstorder approximation in (16), $\Delta \mathbf{B}_q$ can be achieved to (15) since the second-moment term $\Delta \mathbf{B}_q^H \Delta \mathbf{H}_q$ can be neglected ($\approx \mathbf{0}$). To compute A_q with *Lemma* 1, the expected values with $E(\Delta B_q) = E(\Delta H_q) = 0$ via the LS technique on channel estimation in (14) can be expressed as

$$E\left\{\hat{\mathbf{B}}_{q}^{H}\mathbf{R}_{\mathrm{I},q}\hat{\mathbf{H}}_{q}\mathbf{P}_{q}\right\} = \mathbf{B}_{q}^{H}\mathbf{R}_{\mathrm{I},q}\mathbf{H}_{q}\mathbf{P}_{q},\tag{17}$$

and

$$E\left\{\hat{\mathbf{B}}_{q}^{H}\mathbf{R}_{\mathrm{I},q}\hat{\mathbf{B}}_{q}\right\} = \mathbf{B}_{q}^{H}\mathbf{R}_{\mathrm{I},q}\mathbf{B}_{q} + E\left(\Delta\mathbf{B}_{q}^{H}\mathbf{R}_{\mathrm{I},q}\Delta\mathbf{B}_{q}\right)$$
$$= \mathbf{B}_{q}^{H}\mathbf{R}_{\mathrm{I},q}\mathbf{B}_{q} + \frac{N_{q}\sigma_{e}^{2}}{P}tr\left(\mathbf{H}_{q}^{\dagger}\mathbf{R}_{\mathrm{I},q}\left(\mathbf{H}_{q}^{\dagger}\right)^{H}\right)\mathbf{I}_{Mr-Nq}, \qquad (18)$$

Based on (17) and (18), a deterministic function of adaptive matrix A_q in (12) against uncertain CSI can be expressed as

$$\mathbf{A}_{q} = \left(\alpha \frac{N_{q} \sigma_{e}^{2}}{P} \mathbf{I}_{M_{r}-N_{q}} + \mathbf{B}_{q}^{H} \mathbf{R}_{\mathrm{I},q} \mathbf{B}_{q} + \frac{N_{q} \sigma_{e}^{2}}{P} tr \left(\mathbf{H}_{q}^{\dagger} \mathbf{R}_{\mathrm{I},q} \left(\mathbf{H}_{q}^{\dagger}\right)^{H}\right) \mathbf{I}_{M_{r}-N_{q}}\right)^{-1} \mathbf{B}_{q}^{H} \mathbf{R}_{\mathrm{I},q} \mathbf{H}_{q} \mathbf{P}_{q},$$
(19)

where the adaptive matrix \mathbf{A}_q is on average optimal choice to suppress the effect of MUI and noise under assumption that CSI estimation error is white, and it involves two additional terms compared with the perfect channel estimation case in (5) to suppress the signal leakage effect resulted from $\hat{\mathbf{B}}_q^H \mathbf{H}_q \mathbf{P}_q \neq \mathbf{0}$. To achieve an optimum adaptive matrix, we show that Lagrange multiplier α in (19) can be established as follows.

Property 1 Suppose that design of optimization problem in (12) is associated with the rejection of interference to obtain an optimum adaptive matrix \mathbf{A}_q , we say that Lagrange multiplier with $\alpha = 1$ can be optimally used in computing \mathbf{A}_q of (19).

Proof See "Appendix A".

By exploiting this deterministic function in (19), various adaptive matrices can be computed via various precoder matrices selected from codebook iteratively, and thus an optimal adaptive matrix $\mathbf{A}_{\text{RMV},q}$ and an optimal precoder matrix $\mathbf{P}_{\text{RMV},q}$ can be obtained according to minimize the trace value of cost function of (13) as

$$\mathbf{A}_{\mathrm{RMV},q}, \mathbf{P}_{\mathrm{RMV},q} = \underset{\mathbf{A}_q, \mathbf{P}_q \in \mathcal{F}}{\arg\min} tr\left(f\left(\mathbf{A}_q, \mathbf{P}_q\right)\right),$$
(20)

where the minimum optimization problem is equivalent to maximize SINR and thus the proposed robust MV-based (RMV) weighting matrix at the qth user under assumption that exact CSI is unavailable as

$$\hat{\mathbf{W}}_{\mathrm{RMV},q} = \hat{\mathbf{H}}_{q} \mathbf{P}_{\mathrm{RMV},q} - \hat{\mathbf{B}}_{\mathrm{RMV},q} \hat{\mathbf{A}}_{\mathrm{RMV},q}, \qquad (21)$$

where the RMV-based adaptive matrix is

$$\hat{\mathbf{A}}_{\mathrm{RMV},q} = \left(\hat{\mathbf{B}}_{\mathrm{RMV},q}^{H}\hat{\mathbf{R}}_{\mathrm{RMV},q}\hat{\mathbf{B}}_{\mathrm{RMV},q} + \frac{N_{q}\sigma_{e}^{2}}{P}\left(1 + tr\left(\hat{\mathbf{H}}_{q}^{\dagger}\hat{\mathbf{R}}_{\mathrm{RMV},q}\left(\hat{\mathbf{H}}_{q}^{\dagger}\right)^{H}\right)\mathbf{I}_{M_{r}-N_{q}}\right)\right)^{-1}$$
$$\hat{\mathbf{B}}_{\mathrm{RMV},q}^{H}\hat{\mathbf{R}}_{\mathrm{RMV},q}\hat{\mathbf{H}}_{q}\mathbf{P}_{\mathrm{RMV},q},$$
(22)

where the RMV-based blocking matrix $\hat{\mathbf{B}}_{\text{RMV},q}$ is obtained from $\hat{\mathbf{H}}_{q}\mathbf{P}_{\text{RMV},q}$ and $\hat{\mathbf{R}}_{\text{RMVI},q} = \hat{\mathbf{H}}_{1,q}\mathbf{P}_{\text{RMVI},q}(\hat{\mathbf{H}}_{1,q}\mathbf{P}_{\text{RMVI},q})^{H} + \sigma_{v}^{2}\mathbf{I}_{Mr} \in C^{Mr \times Mr}$ and $\hat{\mathbf{H}}_{1,q}\mathbf{P}_{\text{RMVI},q} = [\hat{\mathbf{H}}_{1}\mathbf{P}_{\text{RMVI},1}]$

 $\hat{\mathbf{H}}_{2}\mathbf{P}_{\mathrm{RMVI},2}\dots\hat{\mathbf{H}}_{q-1}\mathbf{P}_{\mathrm{RMVI},q-1}\hat{\mathbf{H}}_{q+1}\mathbf{P}_{\mathrm{RMVI},q+1}\dots\hat{\mathbf{H}}_{Q}\mathbf{P}_{\mathrm{RMVI},Q}] \in C^{Mr \times (Mr-Nq)}$. In (21), we note that the design of the proposed $\hat{\mathbf{W}}_{\mathrm{RMV},q}$ is simplified since the covariance matrix of the CSI estimation error can be simply obtained via the independent characteristic between signal and noise compared with obtaining actual channel error. To improve the user-wise detection performance, we apply (21) to suppress the effect of noise, MUI and CSI estimation error to derive the RMV-based transceiver in the UL MU-MIMO precoding system as

$$\hat{\mathbf{W}}_{\mathrm{RMV},q}^{H}\mathbf{y} = \hat{\mathbf{W}}_{\mathrm{RMV},q}^{H}\mathbf{H}_{q}\mathbf{P}_{\mathrm{RMV},q}\mathbf{x}_{q} + \underbrace{\hat{\mathbf{W}}_{\mathrm{RMV},q}^{H}\left(\mathbf{H}_{\mathrm{I},q}\mathbf{P}_{\mathrm{RMVI},q}\mathbf{x}_{\mathrm{I},q} + \mathbf{v}\right)}_{\approx 0}.$$
 (23)

With (23), the transmit signal at the *q*th user can be estimated as

$$\hat{\mathbf{x}}_{q} = slice\left(\left(\hat{\mathbf{W}}_{\mathrm{RMV},q}^{H}\hat{\mathbf{H}}_{q}\mathbf{P}_{\mathrm{RMV},q}\right)^{\dagger}\hat{\mathbf{W}}_{\mathrm{RMV},q}^{H}\mathbf{y}\right).$$
(24)

By exploiting the characteristic of CSI estimation error via the LS technique in optimization problem of (12), the proposed RMV-based weighting matrix can tackle the effects of MUI, noise and parameter mismatch resulted from the CSI estimation error. Hence, an accurate pesudoinverse process can be obtained to improve the user-wise detection performance in (24). Based on (21) and (24), we then summarize the algorithm of the robust MV-based transceiver under the involvement of codebook in UL MU-MIMO precoding for limited feedback system as following Table 1.

3 Performance Analysis

In this section, the proposed robust transceiver design to optimize the precoded UL MU-MIMO transmission is validated by applying the analyses of A) Mean characteristic B) Regularization of the DL factor C) SINR formulation and D) Computational complexity.

3.1 Mean Characteristic

In this subsection, we show that the proposed robust weighting matrix $\hat{\mathbf{W}}_{\text{RMV},q}$ is an unbiased design via the mean characteristic by applying the first-order approximation. However, this analysis suffers from complicated problem in the expectation operation due to the involvement of a lot of estimated terms. To simply this analysis with the LS technique on the CSI estimation, the mean of $\hat{\mathbf{W}}_{\text{RMV},q}$ will be analyzed under the consideration of $\sigma_e^2 \rightarrow 0$ and $E(\hat{\mathbf{H}}) = \mathbf{H}$ as follows:

$$E\left(\hat{\mathbf{W}}_{\mathrm{RMV},q}|\hat{\mathbf{H}}\right) = \mathbf{H}_{q}\mathbf{P}_{\mathrm{RMV},q} - E\left(\hat{\mathbf{B}}_{\mathrm{RMV},q}\hat{\mathbf{A}}_{\mathrm{RMV},q}\right) \approx \mathbf{H}_{q}\mathbf{P}_{\mathrm{RMV},q}$$
$$-\mathbf{B}_{q}\left(\mathbf{B}_{\mathrm{RMV},q}^{H}\mathbf{R}_{\mathrm{RMV},q}\mathbf{B}_{\mathrm{RMV},q}\right)^{-1}\mathbf{B}_{\mathrm{RMV},q}^{H}\mathbf{R}_{\mathrm{RMV},q}\mathbf{H}_{q}\mathbf{P}_{\mathrm{RMV},q},$$
(25)

where (25) is expressed in "Appendix B" and it indicates that $\hat{\mathbf{W}}_{\text{RMV},q}$ is an unbiased design [20] due to

$$E\left[\left(\hat{\mathbf{W}}_{\mathrm{RMV},q} - \mathbf{W}_{\mathrm{MV},q}\right) | \mathbf{H}\right] = 0,$$
(26)

where (26) holds due to the consideration of $\mathbf{P}_{\text{RMV},q} = \mathbf{P}_{\text{MV},q}$ under giving perfect CSI.

Table 1	The algorithm	of RMV-based	transceiver
---------	---------------	--------------	-------------

S.1	Give $\mathbf{P}_q(:, p) \in \Phi$ with $1 \le p \le N_p$	
S.2	For $q = 1 : Q$	
S.3	$\hat{\mathbf{H}}$, σ_e^2 and σ_v^2 are given	
S.4	For $p = 1 : N_p$	
S.5	$\hat{\mathbf{B}}_q(:, p)$ is obtained via $\hat{\mathbf{H}}_q \mathbf{P}_q(:, p)$	
S.6	$\hat{\mathbf{R}}_{\mathrm{I},q} = \hat{\mathbf{H}}_{\mathrm{I},q} \mathbf{P}_{\mathrm{I},q}(:,p) \mathbf{P}_{\mathrm{I},q}^{H}(:,p) \hat{\mathbf{H}}_{\mathrm{I},q}^{H} + \sigma_{v}^{2} \mathbf{I}_{M_{r}-N_{q}}$	
S.7	Compute $\hat{\mathbf{A}}_q(:, p)$ with $\hat{\mathbf{H}}_q \mathbf{P}_q(:, p)$ in (22)	
S.8	$tmp(p) = tr(f(\hat{\mathbf{A}}_q(:,p),\mathbf{P}_q(:,p)))$	
S.9	End	
S.10	$[val,id] = \min(tmp)$	
S.11	$\mathbf{P}_{\mathrm{RMV},q} = \mathbf{P}_{q} (:,id)$	
S.12	$\hat{\mathbf{B}}_{\mathrm{R M M}} = \hat{\mathbf{B}}_{q}(:i,d)$	
S.13	$\hat{\mathbf{A}}_{\mathrm{RMV},q} = \hat{\mathbf{A}}_{q}(:,id)$	
S.14	$\hat{\mathbf{W}}_{\mathrm{RMV},q} = \hat{\mathbf{H}}_{q} \mathbf{P}_{\mathrm{RMV},q} - \hat{\mathbf{B}}_{\mathrm{RMV},q} \hat{\mathbf{A}}_{\mathrm{RMV},q}$	
S.15 End		
S.16	$\hat{\mathbf{x}}_{q} = slice\left(\left(\hat{\mathbf{W}}_{RMV,q}^{H}\hat{\mathbf{H}}_{q}\mathbf{P}_{RMV,q}\right)^{\dagger}\hat{\mathbf{W}}_{RMV,q}^{H}\mathbf{y}\right)$	

3.2 Regularization of the DL Factor

In this subsection, the regularization of the DL factor in [17,18] is emphasized to perfectly mitigate the effect of MUI, noise and CSI estimation error via the proposed robust weighting matrix in (22). Considering the LS technique [16], the key technique of the conventional DL scheme with additional γ [17,18] in the quadratic term of (5) is

$$\hat{\mathbf{A}}_{DL} = \left(\gamma \mathbf{I}_{Mr-Nq} + \hat{\mathbf{B}}_{RMV,q}^{H} \hat{\mathbf{R}}_{RMVI,q} \hat{\mathbf{B}}_{RMV,q}\right)^{-1} \hat{\mathbf{B}}_{RMV,q}^{H} \hat{\mathbf{R}}_{RMVI,q} \hat{\mathbf{H}}_{q} \mathbf{P}_{RMV,q}, \qquad (27)$$

where γ is a DL factor and it is associated with the MIMO detection performance depicted in [17]. However, the computation of γ in (27) is a difficult problem since it has no any feasible set corresponded to the characteristic of channel estimation error. To solve this problem in (27), the optimization of γ can be regularized as

$$\gamma = \frac{N_q \sigma_e^2}{P} \left(1 + tr \left(\hat{\mathbf{H}}_q^{\dagger} \hat{\mathbf{R}}_{\text{RMVI},q} \left(\hat{\mathbf{H}}_q^{\dagger} \right)^H \right) \right), \tag{28}$$

where $\alpha = 1$ in (22) gives a feasible solution for the formulation of γ to suppress the signal leakage effect, and it also provides the ability of the matrix inversion to resist the singular problem resulted from $\hat{\mathbf{B}}_{\text{RMV},q}^{H} \hat{\mathbf{R}}_{\text{RMV},q} \hat{\mathbf{B}}_{\text{RMV},q}$.

3.3 SINR Formulation

In this section, the derived SINR formulation with the expectation operation is investigated to address the ability of the interference mitigation in the proposed robust design at Table 1. When variance of CSI estimation error is given, this derived SINR formulation, invoking the characteristic of CSI estimation error of LS technique, based on the matrix inverse lemma of [21] and the expression of ΔB_q can be obtained approximately.

By referring [14], we have

$$\Delta \mathbf{W}_{\text{RMV},q} = \hat{\mathbf{W}}_{\text{RMV},q} - \mathbf{W}_{\text{RMV},q} \approx \Delta \mathbf{H}_{q} \mathbf{P}_{\text{RMV},q} - \Delta \mathbf{B}_{q} \mathbf{X}_{1,q} \mathbf{B}_{\text{RMV},q}^{H} \mathbf{R}_{\text{RMV},q} \mathbf{H}_{q} \mathbf{P}_{\text{RMV},q} + \mathbf{B}_{\text{RMV},q} \mathbf{X}_{1,q} \Delta \mathbf{B}_{q}^{H} \mathbf{R}_{\text{RMV},q} \mathbf{B}_{\text{RMV},q} \mathbf{X}_{1,q} \mathbf{B}_{\text{RMV},q}^{H} \mathbf{R}_{\text{RMV},q} \mathbf{H}_{q} \mathbf{P}_{\text{RMV},q} + \mathbf{B}_{\text{RMV},q} \mathbf{X}_{1,q} \mathbf{B}_{\text{RMV},q}^{H} \mathbf{R}_{\text{RMV},q} \Delta \mathbf{B}_{q} \mathbf{X}_{1,q} \mathbf{B}_{\text{RMV},q}^{H} \mathbf{R}_{\text{RMV},q} \mathbf{H}_{q} \mathbf{P}_{\text{RMV},q} + \mathbf{B}_{\text{RMV},q} \mathbf{X}_{1,q} \Delta \mathbf{B}_{q}^{H} \mathbf{R}_{\text{RMV},q} \mathbf{H}_{q} \mathbf{P}_{\text{RMV},q} + \mathbf{B}_{\text{RMV},q} \mathbf{X}_{1,q} \mathbf{B}_{\text{RMV},q}^{H} \mathbf{R}_{\text{RMV},q} \Delta \mathbf{H}_{q} \mathbf{P}_{\text{RMV},q},$$
(29)

where $\mathbf{X}_{1,q}$ is defined in "Appendix C", $\mathbf{W}_{\text{RMV},q}$ is an exact solution of $\hat{\mathbf{W}}_{\text{RMV},q}$ and the deviation is $\Delta \mathbf{W}_{\text{RMV},q} = \hat{\mathbf{W}}_{\text{RMV},q} - \mathbf{W}_{\text{RMV},q}$ referred in (43). Based on (29), the robust weight matrix multiplied by received signal can be expressed as

$$\hat{\mathbf{W}}_{\text{RMV},q}^{H}\mathbf{y} = \hat{\mathbf{W}}_{\text{RMV},q}^{H}\mathbf{H}_{q}\mathbf{P}_{\text{RMV},q}\mathbf{x}_{q} + \hat{\mathbf{W}}_{\text{RMV},q}^{H}\left(\mathbf{H}_{\text{I}}\mathbf{P}_{\text{RMV},q}\mathbf{x}_{\text{I}} + \mathbf{v}\right)$$

$$= \mathbf{W}_{\text{RMV},q}^{H}\mathbf{H}_{q}\mathbf{P}_{\text{RMV},q}\mathbf{x}_{q}$$

$$+ \underbrace{\Delta\mathbf{W}_{\text{RMV},q}^{H}\mathbf{H}_{q}\mathbf{P}_{\text{RMV},q}\mathbf{x}_{q} + \hat{\mathbf{W}}_{\text{RMV},q}^{H}\left(\mathbf{H}_{\text{I}}\mathbf{P}_{\text{RMV},q}\mathbf{x}_{\text{I}} + \mathbf{v}\right)}_{=\mathbf{i}_{\text{RMV},q}}.$$
(30)

With (30), the expected SINR formulation in the user-wise detection can be expressed as

$$\operatorname{SINR}_{\mathrm{RMV},q} = \frac{E\left\{\left\|\mathbf{W}_{\mathrm{RMV},q}^{H}\mathbf{H}_{q}\mathbf{P}_{\mathrm{RMV},q}\mathbf{x}_{q}\right\|_{F}^{2}\right\}}{E\left\{\left\|\mathbf{i}_{\mathrm{RMV},q}\right\|_{F}^{2}\right\}},$$
(31)

where signal power with $\mathbf{B}_{q}^{H}\mathbf{H}_{q}\mathbf{P}_{q} = \mathbf{0}$ can be expressed as

$$E\left\{\left\|\mathbf{W}_{\mathrm{RMV},q}^{H}\mathbf{H}_{q}\mathbf{P}_{\mathrm{RMV},q}\mathbf{x}_{q}\right\|_{F}^{2}\right\} = Tr\left\{\mathbf{W}_{\mathrm{RMV},q}^{H}\mathbf{H}_{q}\mathbf{H}_{q}^{H}\mathbf{W}_{\mathrm{RMV},q}\right\} = \left\|\mathbf{H}_{q}^{H}\mathbf{H}_{q}\right\|_{F}^{2}, \quad (32)$$

and the composite interference power [14] can be approximately expressed as

$$E\left\{\left\|\mathbf{i}_{\mathrm{RMV},q}\right\|_{F}^{2}\right\} = tr\left\{E\left(\hat{\mathbf{W}}_{\mathrm{RMV},q}^{H}\mathbf{R}_{\mathrm{RMV},q}\hat{\mathbf{W}}_{\mathrm{RMV},q} + \Delta\mathbf{W}_{\mathrm{RMV},q}^{H}\mathbf{H}_{q}\mathbf{H}_{q}^{H}\Delta\mathbf{W}_{\mathrm{RMV},q}\right)\right\}$$
$$= tr\left\{E\left(\mathbf{W}_{\mathrm{RMV},q}^{H}\mathbf{R}_{\mathrm{RMV},q}\mathbf{W}_{\mathrm{RMV},q}\right)$$
$$+ \Delta\mathbf{W}_{\mathrm{RMV},q}^{H}\mathbf{R}_{\mathrm{RMV},q}\Delta\mathbf{W}_{\mathrm{RMV},q} + \Delta\mathbf{W}_{\mathrm{RMV},q}^{H}\mathbf{H}_{q}\mathbf{H}_{q}^{H}\Delta\mathbf{W}_{\mathrm{RMV},q}\right)\right\}$$

Springer

$$\approx tr \left\{ \mathbf{W}_{\mathrm{RMV},q}^{H} \mathbf{R}_{\mathrm{RMV},q} \mathbf{W}_{\mathrm{RMV},q} + E \left(\Delta \mathbf{W}_{\mathrm{RMV},q}^{H} \mathbf{R}_{\mathrm{RMV},q} \Delta \mathbf{W}_{\mathrm{RMV},q} \right) + \frac{N_{q} \sigma_{e}^{2}}{P} \left\{ tr \left(\mathbf{H}_{q}^{H} \mathbf{H}_{q} + \mathbf{A}_{\mathrm{RMV},q}^{H} \mathbf{A}_{\mathrm{RMV},q} \right) \right\},$$
(33)

where $tr\{E(\Delta \mathbf{W}_{RMV,q}^{H}\mathbf{R}_{RMVI,q}\Delta \mathbf{W}_{RMV,q})\}$ is expressed in "Appendix C" by using (29) and we have $\Delta \mathbf{W}_{RMV,q}^{H}\mathbf{H}_{q}\mathbf{P}_{RMV,q} \approx (\Delta \mathbf{H}_{q}\mathbf{P}_{RMV,q} - \mathbf{B}_{RMV,q}\Delta \mathbf{A}_{RMV,q} - \Delta \mathbf{B}_{RMV,q}\mathbf{A}_{RMV,q})^{H}$ $\mathbf{H}_{q}\mathbf{P}_{RMV,q}$ on computing the last term of right hand side (RHS) of (33) due to the neglect of $\Delta \mathbf{B}_{RMV,q}\Delta \mathbf{A}_{RMV,q}$ by applying the first-order approximation for $\Delta \mathbf{A}_{RMV,q} = \hat{\mathbf{A}}_{RMV,q} - \mathbf{A}_{RMV,q}$.

$$SINR_{RMV,avg} = \frac{1}{Q} \sum_{q=1}^{Q} SINR_{RMV,q}.$$
 (34)

When variance of CSI estimation error is given, this derived formulation in (34) can well predict the ability of interference cancellation in the proposed robust transceiver design due to the realization of the actual SINR tendency obtained by (30) as confirmed in following simulation tests. Moreover, we will show that the proposed RMV-based scheme has better SINR than the MV-based scheme as follows.

Property 2 For giving a precoder $\mathbf{P}_q \in \mathcal{F}$, we have $\text{SINR}_{\text{RMV},q} \geq \text{SINR}_{\text{MV},q}$ since $||\mathbf{i}_{\text{MV},q}||_F^2 \geq ||\mathbf{i}_{\text{RMV},q}||_F^2$.

Proof See "Appendix D;;.

3.4 Computational Complexity

In this subsection, the computational complexities [21] of MV-based, RMV-based and conventional SVD-assisted detection schemes at [6] in the precoded UL MU-MIMO systems are investigated for transmitter and receiver separately. For transmitter, it only requires multiplying the symbol vector by the precoding matrix computed by receiver via an error-free feedback link as depicted in (23)-(24), which involves a complexity of $\sum_{q=1}^{Q} N_q^2$ showed in Table 2. For receiver, Table 2 demonstrates that the complexities of MV-based and RMVbased systems in terms of complex multiplications are computed by following $S.3 \sim S.8$ of Table 1, where RMV-based scheme has similar computational complexity compared with MV-based scheme excepting the robust design on S.7 depicted in (5) and (19). Considering the codebook size is N_P , it also shows that the proposed RMV-based scheme requires additional $Q \cdot N_P \cdot \mathcal{O}(M_r^3)$ multiplications compared with conventional SVD-assisted detection due to the involvement of the robust design in S.5 \sim S.8. However, when N_P is small in practical implementation, this additional complexity can be neglected since M_r and M_t are consequently limited in the UL LTE system [5] and thus the proposed RMV approach is a computationally-efficient convex optimization problem to avoid the exhaustive search in the optimization problem depicted in [22].

4 Simulation Results

This section uses the proposed RMV-based, MV-based and conventional SVD-assisted detection schemes in [6] to illustrate the bit error rate (BER) in the precoded UL MU-MIMO system, where RMV-based and MV-based detection schemes are established in Table 2. It

Table 2 C	Computational com	plexities of UL MU-MIMO	precoding systems
-----------	-------------------	-------------------------	-------------------

Detection sche	me Complex multiplcation counts
RMV-based detection	Transmitter: $N_1^2 + N_2^2 + \dots + N_Q^2$
	Receiver:
	1) S.5: $4N_qM_r^2 + 8M_rN_q^2 + 9N_q^3 + M_rN_q$
	2) S.6: $M_r^3 - M_r^2 N_q + M_r N_q$
	3) S.7: $26M_r^3 - 21N_q^3 - 70M_r^2N_q + 67M_rN_q^2$
	4) S.8: $2M_r^2 N_q + 2M_r N_q - N_q^3$
	5) S.16: $N_q^2 M_r + N_q^3 + 21N_q^3$
	Total: $Q \cdot N_P \cdot (29_r^3 - 65M_r^2N_q + 4N_qM + 75M_rN_q^2 - 13N_q^3) + N_q^2M_r + N_q^3 + 21N_q^3$
SVD-based detection [6]	Transmitter: $N_1^2 + N_2^2 + \dots + N_Q^2$
	Receiver: $2M_t^2 M_r + M_t^3/3 + M_t + M_t M_r + Q(4M_t^2 N_q + 8M_r N_q^2 + 9N_q^3)$

is assumed that the elements of each channel matrix are *i.i.d.* complex Gaussian random variable with zero mean and unit variance [22,23] as depicted in (1). The LS technique is considered for the CSI estimation and the input SNR is defined as P/σ_v^2 . The robust design with performance analysis is also examined on theoretic analysis (i.e., theoretic) and computer simulation analysis (i.e., simulation) [24–26]. Furthermore, we consider the proposed schemes with N_t , $M_r \in \{4, 6\}$, $N_2 \in \{2, 4\}$, $N_1 = Q = 2$, $P = N_t$ and QPSK modulation where codebooks are created by p.157 and p.159 in [5] for $N_2 = 2$ and $N_2 = 4$, respectively to evaluate (A) Selection of the DL factor (B) SINR performance and (C) Comparison with conventional works as following simulations.

4.1 Selection of the DL Factor

In this subsection, various DL factors (i.e., γ) are considered to verify the ability of the proposed RMV-based detection to resist the effect of the imperfect CSI. The proposed RMV-based DL factor is given as

$$\gamma = u \cdot \left(\frac{N_q \sigma_e^2}{P} + \frac{N_q \sigma_e^2}{P} tr \left(\hat{\mathbf{H}}_q^{\dagger} \hat{\mathbf{R}}_{\mathbf{I},q} \left(\hat{\mathbf{H}}_q^{\dagger} \right)^H \right) \right), \tag{35}$$

where *u* is an adaptive factor to adapt various values of γ to validate an optimum selection of the DL factor of (28). Moreover, a conventional DL design with $\gamma = 5\sigma_v^2$ in [17,18] is given as

$$\gamma = u \cdot 5\sigma_v^2. \tag{36}$$

With SNR = 30dB for $N_t = M_r = 4$, $N_1 = N_2 = Q = 2$, $u \in \{0, 0.01, 0.1, 1, 10, 100, 1000\}$, $\sigma_e^2 = 0.01$ and QPSK modulation, Fig. 2a demonstrates that the proposed RMV-based DL factor with u = 1 at (35) in the proposed user-wise detection has optimum BER performance compared with others due to the robust design on optimization problem in (12) depicted in *Property* 1. Similarly, with different number of transmit and receive antennas as $N_t = M_r = 6$, $N_1 = 2$, $N_2 = 4$, Q = 2, Fig. 2b also confirms that the proposed RMV-based weighting matrix (i.e., u = 1) can regularize the selection of DL factor optimally in the proposed user-wise detection. Additionally, the conventional DL design with $\gamma = 5\sigma_v^2$

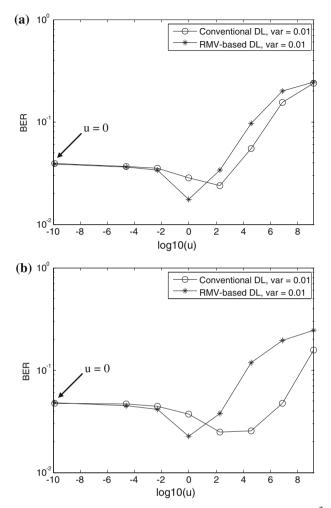


Fig. 2 BER comparison for various DL factors in the proposed user-wise detection with $\sigma_e^2 = 0.01$, SNR = 30 dB and QPSK modulation. **a** $N_t = M_r = 4$, $N_1 = N_2 = Q = 2$; **b** $N_t = M_r = 6$, $N_1 = 2$, $N_2 = 4$, Q = 2

can not regularize the selection of DL factor at u = 1 in the proposed user-wise detection to achieve optimum BER performance by comparing with Fig. 2a, b, respectively. Figures also show that BER performance in the proposed user-wise detection for $u \in \{0, 10000\}$ is worse due to the involvement of the singular problem.

4.2 SINR Performance

In this simulation, different variances of CSI estimation error with $\sigma_e^2 \in \{0, 0.001, 0.01\}$ are considered to illustrate the SINR performance of the proposed RMV-based MU-MIMO precoding by using theoretic analysis in (34) and the computer simulation analysis (i.e., actual solution). With $N_t = M_r = 4$, $N_1 = N_2 = Q = 2$ and QPSK modulation, Fig. 3a

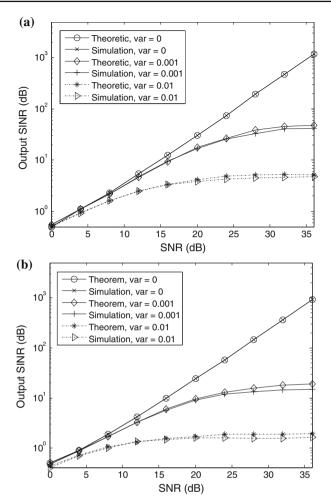


Fig. 3 SINR versus SNR by using theoretic analysis and simulation analysis in QPSK modulation and $\sigma_e^2 \in \{0, 0.001, 0.01\}$. **a** $N_t = M_r = 4$, $N_1 = N_2 = Q = 2$; **b** $N_t = M_r = 6$, $N_1 = 2$, $N_2 = 4$ and Q = 2

shows that the SINR performance of the proposed theoretic analysis (i.e., Theoretic) can achieve the SINR performance of the simulation analysis (i.e., Simulation) in both perfect and imperfect CSI estimation. This demonstrates that the proposed theoretic analysis can effectively predict the performance of actual SINR, and it also shows that the SINR value is increased at small CSI estimation error resulted from the smaller interference depicted in (31). Moreover, this SINR tendency, increasing SNR induced by increasing SINR, confirms that the proposed robust design can well suppress the effect of MUI and noise. This suppression is also confirmed in Fig. 3b under the consideration of $N_t = M_r = 6$, $N_1 = 2$, $N_2 = 4$, Q = 2and QPSK modulation. With computer simulation to compute the SINR performance, Fig. 4 shows that the proposed RMV-based scheme has better SINR performance than MV-based scheme under considering various CSI error variances (i.e., σ_e^2) in SNR = 30 dB, due to the involvement the information of the CSI error variance in the optimization problem of (12) depicted in *Property* 2.

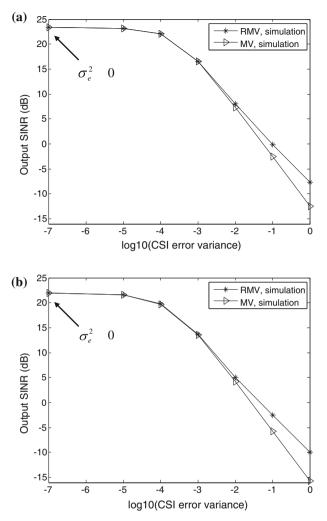


Fig. 4 SINR versus CSI error variance for comparison of MV-based and RMV-based UL MU-MIMO precoding in QPSK modulation and SNR = 30 dB. **a** $N_t = M_r = 4$, $N_1 = N_2 = Q = 2$; **b** $N_t = M_r = 6$, $N_1 = 2$, $N_2 = 4$ and Q = 2

4.3 Comparison of Conventional Works

In this subsection, we compare the BER performance of the proposed RMV-based and MVbased with that of the conventional SVD-assisted detection [6] schemes for the perfect and imperfect CSI estimation cases. With $N_t = M_r = 4$, $N_1 = N_2 = Q = 2$ and QPSK modulation for perfect CSI estimation, Fig. 5a shows that the proposed RMV-based and MVbased detection schemes have better detection performance than conventional SVD-assisted detection schemes in [6], due to the optimum design of adaptive and precoder matrices jointly in (7) and (21) to resist the effect of MUI and noise. Figure 5a also shows that the RMVbased scheme is an unbiased design due to the involvement of the same BER performance compared with the MV-based scheme depicted in (26). For imperfect CSI estimation, Fig. 5b,

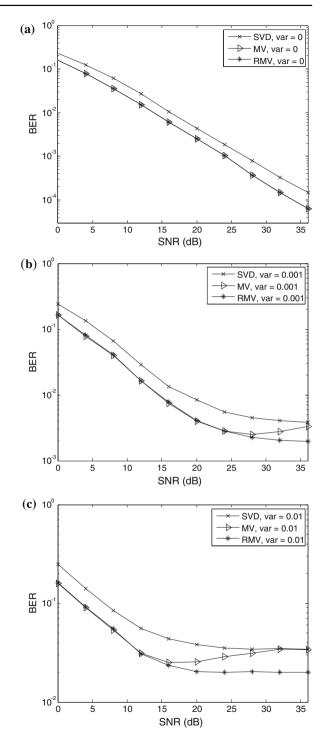
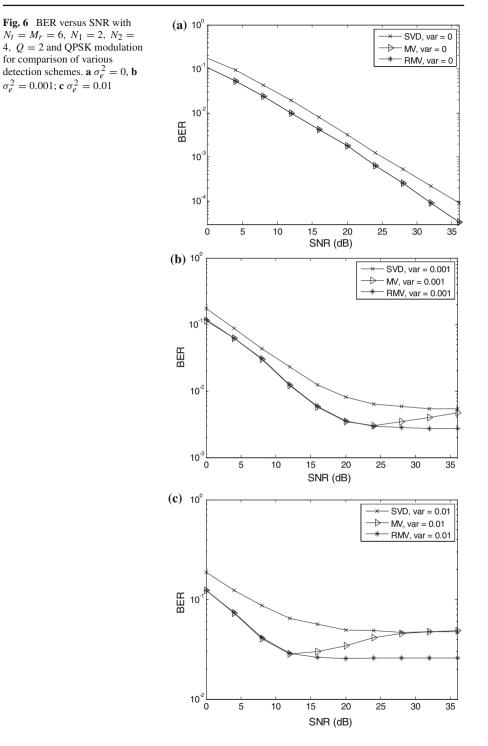


Fig. 5 BER versus SNR with $N_t = M_r = 4$, $N_1 = N_2 = Q = 2$ and QPSK modulation for comparison of various detection schemes. **a** $\sigma_e^2 = 0$, **b** $\sigma_e^2 = 0.001$; **c** $\sigma_e^2 = 0.01$



c demonstrates that the proposed RMV-based detection substantially outperforms others particularly at high SNR region confirmed in Fig. 4 and *Property* 2. Similarly, with $N_t = M_r = 6$, $N_1 = 2$, $N_2 = 4$, Q = 2 and QPSK modulation, Fig. 6 also demonstrates that the proposed RMV-based scheme can effectively improve the detection performance in the precoded UL MU-MIMO transmission compared with others.

5 Conclusions

In this paper, we have presented a robust transceiver design with joint suppression of effect of MUI, noise and CSI estimation error in UL MU-MIMO precoding for limited feedback system under considering LS technique on CSI estimation. Since robust transceiver design is difficult to be tractable, the optimization problem with considering design of the precoder and adaptive matrices on the constrained MV approach subjects to constraint the rejection of CSI estimation error developed in the use-wise detection. To validate this user-wise detection for robustness specifically, the performance analysis of robust transceiver design induced by mean characteristic, regularization of the DL factor, SINR formulation and computational complexity has been investigated. In both perfect and imperfect CSI estimation, simulations verify that the proposed RMV-based transceiver design can achieve optimal detection performance due to optimizing design of precoder and adaptive matrices jointly. Therefore, the proposed RMV-based transmission design is a promising solution for practical UL MU-MIMO precoding in limited feedback wireless systems at the mobile station is of major concerns.

Open Access This article is distributed under the terms of the Creative Commons Attribution License which permits any use, distribution, and reproduction in any medium, provided the original author(s) and the source are credited.

Appendix A: Proof of Property 1

Proof By referring (14), we have

$$E\left(\hat{\mathbf{B}}_{q}^{H}\mathbf{H}_{q}\mathbf{H}_{q}^{H}\hat{\mathbf{B}}_{q}\right) = E\left\{\Delta\mathbf{B}_{q}^{H}\mathbf{H}_{q}\mathbf{H}_{q}^{H}\Delta\mathbf{B}\right\} \approx \frac{N_{q}\sigma_{e}^{2}}{P}\mathbf{I}_{M_{r}-N_{q}}.$$
(37)

Substituting (37) to (14) for giving a precoder \mathbf{P}_q , we have

$$f'(\mathbf{A}_q) \approx E \left\{ \hat{\mathbf{B}}_q^H \left(\underbrace{\mathbf{R}_{\mathrm{I},q} + \alpha \mathbf{H}_q \mathbf{H}_q^H}_{=\mathbf{y}\mathbf{y}^H \text{ at } \alpha = 1} \right) \hat{\mathbf{B}}_q \right\} \mathbf{A}_q - \mathbf{B}_q^H \mathbf{R}_{\mathrm{I},q} \mathbf{H}_q \mathbf{P}_q \approx 0.$$
(38)

Considering $\alpha = 1$ and $\mathbf{x}_q \mathbf{x}_q^H = \mathbf{I}_{Nq}$, (38) can be expressed approximately as

$$f'(\mathbf{A}_{q}) \approx E\left\{\hat{\mathbf{B}}_{q}^{H}\left(\mathbf{y}\mathbf{y}^{H}\hat{\mathbf{B}}_{q}\mathbf{A}_{q}-\mathbf{R}_{\mathbf{I},q}\mathbf{H}_{q}\mathbf{P}_{q}\right)\right\}$$
$$\approx E\left\{\hat{\mathbf{B}}_{q}^{H}\mathbf{y}\left[\mathbf{y}^{H}\hat{\mathbf{B}}_{q}\mathbf{A}_{q}-\left(\mathbf{H}_{\mathbf{I},q}\mathbf{P}_{\mathbf{I},q}\mathbf{x}_{\mathbf{I},q}+\mathbf{v}\right)^{H}\mathbf{H}_{q}\mathbf{P}_{q}\right]\right\},$$
(39)

where (39) holds due to the consideration of $\hat{\mathbf{B}}_{q}^{H}\mathbf{y} \approx \mathbf{H}_{\mathbf{I},q}\mathbf{P}_{\mathbf{I},q}\mathbf{x}_{\mathbf{I},q} + \mathbf{v}$ and thus the achievement of an optimum adaptive matrix in (38) is equivalent to

$$\mathbf{A}_{opt,q} = \underset{\mathbf{A}_{q} \in C^{(Mr-Nq) \times Nq}}{\arg\min} \left\| f'\left(\mathbf{A}_{q}\right) \right\|_{F}^{2}$$
$$= \underset{\mathbf{A}_{q} \in C^{(Mr-Nq) \times Nq}}{\arg\min} E \left\| \underbrace{\mathbf{P}_{q}^{H} \mathbf{H}_{q}^{H}(\mathbf{H}_{I,q} \mathbf{P}_{I,q} \mathbf{x}_{I,q} + \mathbf{v})}_{\text{Interference}} - \mathbf{A}_{q}^{H} \hat{\mathbf{B}}_{q}^{H} \mathbf{y} \right\|_{F}^{2}, \quad (40)$$

where (40) with $\alpha = 1$ shows that the proposed RMV approach without giving exact CSI can realize the GSC-based approach of [14, 15] to achieve the rejection of interference, and hence proof is completed. Particularly, this GSC-based approach, characterized by the rejection of interference computed from minimizing the difference between interference and blocking received signal, involves complicated optimization problem due to the requirement of exact CSI as \mathbf{H}_q and $\mathbf{H}_{\mathrm{I},q}$.

Appendix B: Derivation of (25)

We simply the inverse term of estimated adaptive matrix of (22) by using the matrix inversion as $(\mathbf{A} + \varepsilon \mathbf{X})^{-1} \approx \mathbf{A}^{-1} - \mathbf{A}^{-1}\varepsilon \mathbf{X}\mathbf{A}^{-1}$ with a small number ε and an invertible matrix \mathbf{A} as follows

$$\begin{pmatrix} \hat{\mathbf{B}}_{\text{RMV},q}^{H} \underbrace{\hat{\mathbf{R}}_{\text{RMV},q}}_{\approx \mathbf{R}_{\text{RMV},q}} \hat{\mathbf{B}}_{\text{RMV},q} + \underbrace{\frac{N_{q} \sigma_{e}^{2}}{P} (1 + tr(\hat{\mathbf{H}}_{q}^{\dagger} \hat{\mathbf{R}}_{\text{RMV},q}(\hat{\mathbf{H}}_{q}^{\dagger})^{H})) \mathbf{I}_{M_{r}-N_{q}}}_{\approx 0 \cdot \sigma_{e}^{2} \to 0} \end{pmatrix}^{-1} \\ \approx (\mathbf{B}_{\text{RMV},q}^{H} \mathbf{R}_{\text{RMV},q} \mathbf{B}_{\text{RMV},q})^{-1} - \left(\mathbf{B}_{\text{RMV},q}^{H} \mathbf{R}_{\text{RMV},q} \mathbf{B}_{\text{RMV},q}\right)^{-1} \\ \left(-\Delta \mathbf{B}_{\text{RMV},q}^{H} \mathbf{R}_{\text{RMV},q} \mathbf{B}_{\text{RMV},q} - \mathbf{B}_{\text{RMV},q}^{H} \mathbf{R}_{\text{RMV},q} \Delta \mathbf{B}_{\text{RMV},q}\right) \\ \left(\mathbf{B}_{\text{RMV},q}^{H} \mathbf{R}_{\text{RMV},q} \mathbf{B}_{\text{RMV},q}\right)^{-1}, \qquad (41)$$

where (41) holds due to the consideration of the first-order approximation and $\sigma_e^2 \rightarrow 0$ for $\mathbf{R}_{\text{RMVI},q} \approx \hat{\mathbf{R}}_{\text{RMVI},q}$ and hence we have

$$E\left\{\hat{\mathbf{B}}_{q}\hat{\mathbf{A}}_{\mathrm{RMV},q}\right\}\approx\mathbf{B}_{q}\left(\mathbf{B}_{\mathrm{RMV},q}^{H}\mathbf{R}_{\mathrm{RMVI},q}\mathbf{B}_{\mathrm{RMV},q}\right)^{-1}\mathbf{B}_{\mathrm{RMV},q}^{H}\mathbf{R}_{\mathrm{RMVI},q}\mathbf{H}_{q}\mathbf{P}_{\mathrm{RMV},q},\quad(42)$$

Appendix C: Derivation of (32)

Considering σ_e^2 in the SINR expression of (32), the matrix inverse in RMV-based adaptive matrix of (21) can be give as

$$\begin{pmatrix} \hat{\mathbf{B}}_{\text{RMV},q}^{H} \hat{\mathbf{R}}_{\text{RMVI},q} \hat{\mathbf{B}}_{\text{RMV},q} + \frac{N_{q} \sigma_{e}^{2}}{P} \left(1 + tr \left(\hat{\mathbf{H}}_{q}^{\dagger} \hat{\mathbf{R}}_{\text{RMVI},q} \left(\hat{\mathbf{H}}_{q}^{\dagger} \right)^{H} \right) \right) \mathbf{I}_{M_{r}-N_{q}} \end{pmatrix}^{-1} \\ \approx \left(\mathbf{B}_{\text{RMV},q}^{H} \mathbf{R}_{\text{RMVI},q} \mathbf{B}_{\text{RMV},q} + \varpi \mathbf{I}_{M_{r}-N_{q}} \right)^{-1} \\ - \left(\mathbf{B}_{\text{RMV},q}^{H} \mathbf{R}_{\text{RMVI},q} \mathbf{B}_{\text{RMV},q} + \varpi \mathbf{I}_{M_{r}-N_{q}} \right)^{-1}$$

$$\left(-\Delta \mathbf{B}_{\mathrm{RMV},q}^{H} \mathbf{R}_{\mathrm{RMV},q} \mathbf{B}_{\mathrm{RMV},q} - \mathbf{B}_{\mathrm{RMV},q}^{H} \mathbf{R}_{\mathrm{RMV},q} \Delta \mathbf{B}_{\mathrm{RMV},q} \right) \left(\mathbf{B}_{\mathrm{RMV},q}^{H} \mathbf{R}_{\mathrm{RMV},q} \mathbf{B}_{\mathrm{RMV},q} + \boldsymbol{\varpi} \mathbf{I}_{M_{r}-N_{q}} \right)^{-1}$$

$$(43)$$

where the first term of left hand side (LHS) in (43) is expressed approximately as

$$\hat{\mathbf{B}}_{\text{RMV},q}^{H} \hat{\mathbf{R}}_{\text{RMV},q} \hat{\mathbf{B}}_{\text{RMV},q} \approx \mathbf{B}_{\text{RMV},q}^{H} \mathbf{R}_{\text{RMV},q} \mathbf{R}_{\text{RMV},q} + \Delta \mathbf{B}_{\text{RMV},q}^{H} \mathbf{R}_{\text{RMV},q} \mathbf{R}_{\text{RMV},q} \\
+ \mathbf{B}_{\text{RMV},q}^{H} \mathbf{R}_{\text{RMV},q} \Delta \mathbf{B}_{\text{RMV},q} \\
+ \Delta \mathbf{B}_{\text{RMV},q}^{H} \mathbf{R}_{\text{RMV},q} \Delta \mathbf{B}_{\text{RMV},q} + \hat{\mathbf{B}}_{\text{RMV},q}^{H} \Delta \mathbf{R}_{\text{RMV},q} \hat{\mathbf{B}}_{\text{RMV},q}, \tag{44}$$

where the last terms in RHS of (44) with expectation operation is approximated as

$$E\left\{\Delta \mathbf{B}_{\mathrm{RMV},q}^{H} \mathbf{R}_{\mathrm{RMV},q} \Delta \mathbf{B}_{\mathrm{RMV},q} + \hat{\mathbf{B}}_{\mathrm{RMV},q}^{H} \Delta \mathbf{R}_{\mathrm{RMV},q} \hat{\mathbf{B}}_{\mathrm{RMV},q}\right\}$$

$$\approx \underbrace{\frac{N_{q} \sigma_{e}^{2}}{P} tr(\mathbf{H}_{q}^{\dagger} \mathbf{R}_{\mathrm{RMV},q} (\mathbf{H}_{q}^{\dagger})^{H}) \mathbf{I}_{M_{r}-N_{q}}}_{\approx E(\Delta \mathbf{B}_{\mathrm{RMV},q}^{H} \mathbf{R}_{\mathrm{RMV},q} \Delta \mathbf{B}_{\mathrm{RMV},q})} + \underbrace{\underbrace{\frac{(M_{r} - N_{q})\sigma_{e}^{2}}{P}}_{\approx E(\mathbf{B}_{\mathrm{RMV},q}^{H} \Delta \mathbf{R}_{\mathrm{RMV},q} \Delta \mathbf{R}_{\mathrm{RMV},q})}, \quad (45)$$

where the last term in RHS holds due to the consideration of first-order approximation, and the trace operation with removing the off-diagonal terms [27] is approximately computed as

$$tr\left(\hat{\mathbf{H}}_{q}^{\dagger}\hat{\mathbf{R}}_{\mathrm{RMVI},q}\left(\hat{\mathbf{H}}_{q}^{\dagger}\right)^{H}\right) \approx tr\left(\mathbf{H}_{q}^{\dagger}\mathbf{R}_{\mathrm{RMVI},q}\left(\mathbf{H}_{q}^{\dagger}\right)^{H}\right) \approx \frac{(M_{r}-N_{q})^{2}}{N_{q}},\qquad(46)$$

and hence ϖ in (43) is denoted approximately to resist this uncertain CSI problem as

$$\varpi \approx \frac{2(M_r - N_q)^2}{P} \sigma_e^2.$$
(47)

where (47) holds due to the neglect of the second-moment term [21]. Based on (43) and (47), we define $\mathbf{X}_{1,q} = (\mathbf{B}_{RMV,q}^H \mathbf{R}_{RMVI,q} \mathbf{B}_{RMV,q} + \boldsymbol{\varpi} \mathbf{I}_{Mr-Nq})^{-1}, \mathbf{X}_{2,q} = \mathbf{B}_{RMV,q} \mathbf{X}_{1,q}$ $\mathbf{B}_{RMV,q}^H \mathbf{R}_{RMVI,q} \mathbf{H}_q \mathbf{P}_{RMV,q}, \mathbf{X}_{3,q} = \mathbf{B}_{RMV,q} \mathbf{X}_{1,q} \mathbf{B}_{RMV,q}^H, \mathbf{X}_{4,q} = (\mathbf{H}_q \mathbf{P}_{RMV,q})^{\dagger} \mathbf{R}_{RMVI,q} \mathbf{H}_q$ $\mathbf{P}_{RMV,q}, \mathbf{X}_{5,q} = \mathbf{B}_{RMV,q} \mathbf{X}_{1,q} \mathbf{B}_{RMV,q}^H \mathbf{R}_{RMVI,q}, \mathbf{X}_{6,q} = (\mathbf{H}_q \mathbf{P}_{RMV,q})^{\dagger} \mathbf{R}_{RMVI,q} \mathbf{B}_{RMV,q} \mathbf{X}_{1,q}$ $\mathbf{B}_{RMV,q}^H \mathbf{R}_{RMVI,q} \mathbf{H}_q \mathbf{P}_{RMV,q}, \mathbf{X}_{7,q} = \mathbf{B}_{RMV,q} \mathbf{X}_{1,q} \mathbf{B}_{RMV,q}^H \mathbf{R}_{RMVI,q} ((\mathbf{H}_q \mathbf{P}_{RMV,q})^{\dagger})^H$ and $\mathbf{X}_{8,q} = \mathbf{B}_{RMV,q} \mathbf{X}_{1,q} \mathbf{B}_{RMV,q}^H \mathbf{R}_{RMVI,q} \mathbf{H}_q \mathbf{P}_{RMV,q}$ to express

$$tr\left\{E\left(\Delta \mathbf{W}_{\mathrm{RMV},q}^{H}\mathbf{R}_{\mathrm{RMVI},q}\Delta \mathbf{W}_{\mathrm{RMV},q}\right)\}\approx tr\left\{\frac{N_{q}\sigma_{e}^{2}}{P}\left[\mathbf{P}_{\mathrm{RMV},q}^{H}tr\left(\mathbf{R}_{\mathrm{RMVI},q}\right)\mathbf{P}_{\mathrm{RMV},q}\right]\right\}$$
$$+\mathbf{P}_{\mathrm{RMV},q}^{H}tr\left(\mathbf{R}_{\mathrm{RMVI},q}\mathbf{X}_{3,q}\right)\mathbf{X}_{4,q}$$
$$-\mathbf{P}_{\mathrm{RMV},q}^{H}tr\left(\mathbf{R}_{\mathrm{RMVI},q}\mathbf{X}_{5,q}\right)\mathbf{P}_{\mathrm{RMV},q}+\mathbf{P}_{\mathrm{RMV},q}^{H}tr\left(\mathbf{R}_{\mathrm{RMVI},q}\mathbf{X}_{3,q}\right)\mathbf{X}_{6,q}$$
$$+\mathbf{X}_{4,q}^{H}tr\left(\mathbf{X}_{3,q}^{H}\mathbf{R}_{\mathrm{RMVI},q}\right)\mathbf{P}_{\mathrm{RMV},q}$$
$$+\mathbf{X}_{4,q}^{H}tr\left(\mathbf{X}_{3,q}^{H}\mathbf{R}_{\mathrm{RMVI},q}\mathbf{X}_{3,q}\right)\mathbf{X}_{4,q}-\mathbf{X}_{4,q}^{H}tr\left(\mathbf{X}_{3,q}^{H}\mathbf{R}_{\mathrm{RMVI},q}\mathbf{X}_{5,q}\right)\mathbf{P}_{\mathrm{RMV},q}$$
$$+\mathbf{X}_{4,q}^{H}tr\left(\mathbf{X}_{3,q}^{H}\mathbf{R}_{\mathrm{RMVI},q}\mathbf{X}_{3,q}\right)\mathbf{X}_{6,q}$$

$$-\mathbf{P}_{\mathrm{RMV},q}^{H}tr\left(\mathbf{X}_{5,q}^{H}\mathbf{R}_{\mathrm{RMVI},q}\right)\mathbf{P}_{\mathrm{RMV},q} - \mathbf{P}_{\mathrm{RMV},q}^{H}tr\left(\mathbf{X}_{5,q}^{H}\mathbf{R}_{\mathrm{RMVI},q}\mathbf{X}_{3,q}\right)\mathbf{X}_{4,q}$$

$$+\mathbf{P}_{\mathrm{RMV},q}^{H}tr\left(\mathbf{X}_{5,q}^{H}\mathbf{R}_{\mathrm{RMVI},q}\mathbf{X}_{5,q}\right)\mathbf{P}_{\mathrm{RMV},q}$$

$$-\mathbf{P}_{\mathrm{RMV},q}^{H}tr\left(\mathbf{X}_{5,q}^{H}\mathbf{R}_{\mathrm{RMVI},q}\mathbf{X}_{3,q}\right)\mathbf{X}_{6,q} + \mathbf{X}_{6,q}^{H}tr\left(\mathbf{X}_{3,q}^{H}\mathbf{R}_{\mathrm{RMVI},q}\right)\mathbf{P}_{\mathrm{RMV},q}$$

$$+\mathbf{X}_{6,q}^{H}tr\left(\mathbf{X}_{3,q}^{H}\mathbf{R}_{\mathrm{RMVI},q}\mathbf{X}_{3,q}\right)\mathbf{X}_{4,q}$$

$$-\mathbf{X}_{6,q}^{H}tr\left(\mathbf{X}_{3,q}^{H}\mathbf{R}_{\mathrm{RMVI},q}\mathbf{X}_{5,q}\right)\mathbf{P}_{\mathrm{RMV},q} + \mathbf{X}_{6,q}^{H}tr\left(\mathbf{X}_{3,q}^{H}\mathbf{R}_{\mathrm{RMVI},q}\mathbf{X}_{3,q}\right)\mathbf{X}_{6,q}$$

$$+\mathbf{X}_{2,q}^{H}tr\left(\mathbf{H}_{q}^{\dagger}\mathbf{R}_{\mathrm{RMVI},q}\left(\mathbf{H}_{q}^{\dagger}\right)^{H}\right)\mathbf{X}_{2,q}$$

$$+\mathbf{X}_{2,q}^{H}tr\left(\mathbf{H}_{q}^{\dagger}\mathbf{R}_{\mathrm{RMVI},q}\mathbf{X}_{7,q}\right)\mathbf{X}_{8,q} + \mathbf{X}_{8,q}^{H}tr\left(\mathbf{X}_{7,q}^{H}\mathbf{R}_{\mathrm{RMVI},q}\left(\mathbf{H}_{q}^{\dagger}\right)^{H}\right)\mathbf{X}_{2,q}$$

$$+\mathbf{X}_{8,q}^{H}tr\left(\mathbf{X}_{7,q}^{H}\mathbf{R}_{\mathrm{RMVI},q}\mathbf{X}_{7,q}\right)\mathbf{X}_{8,q}\right]\right\}.$$
(48)

Appendix D: Proof of Property 2

With (30), the interference power difference between MV-based and RMV-based schemes [14] can be addressed as

$$\left|\mathbf{i}_{\mathrm{MV},q}\right|_{F}^{2} - \left\|\mathbf{i}_{\mathrm{RMV},q}\right\|_{F}^{2} \approx tr\left(\hat{\mathbf{W}}_{\mathrm{MV},q}^{H}\mathbf{R}_{\mathrm{I},q}\hat{\mathbf{W}}_{\mathrm{MV},q}\right) - tr\left(\hat{\mathbf{W}}_{\mathrm{RMV},q}^{H}\mathbf{R}_{\mathrm{I},q}\hat{\mathbf{W}}_{\mathrm{RMV},q}\right),\tag{49}$$

where (49) holds due to the neglect of the last term of RHS in (33) by applying the first-order approximation. According to the matrix inverse lemma [21], we have

$$\left(\gamma \mathbf{I}_{M_r - N_q} + \hat{\mathbf{B}}_q^H \mathbf{R}_{\mathrm{I},q} \hat{\mathbf{B}}_q \right)^{-1} = \left(\hat{\mathbf{B}}_q^H \mathbf{R}_{\mathrm{I},q} \hat{\mathbf{B}}_q \right)^{-1} - \left(\hat{\mathbf{B}}_q^H \mathbf{R}_{\mathrm{I},q} \hat{\mathbf{B}}_q \right)^{-1} \left(\gamma^{-1} \mathbf{I}_{M_r - N_q} + \left(\hat{\mathbf{B}}_q^H \mathbf{R}_{\mathrm{I},q} \hat{\mathbf{B}}_q \right)^{-1} \right)^{-1} \left(\hat{\mathbf{B}}_q^H \mathbf{R}_{\mathrm{I},q} \hat{\mathbf{B}}_q \right)^{-1}$$
(50)

where $\hat{\mathbf{B}}_q$ is computed from $\hat{\mathbf{H}}_q \mathbf{P}_q$ and thus we have

$$\hat{\mathbf{A}}_{\mathrm{RMV},q} = \hat{\mathbf{A}}_{q} - \left(\mathbf{I}_{M_{r}-N_{q}} + \gamma^{-1}\hat{\mathbf{B}}_{q}^{H}\mathbf{R}_{\mathrm{I},q}\hat{\mathbf{B}}_{q}\right)^{-1}\hat{\mathbf{A}}_{q},\tag{51}$$

where the estimated adaptive matrix is obtained from the MV approach in imperfect CSI estimation given as

$$\hat{\mathbf{A}}_{\mathrm{MV},q} = \hat{\mathbf{A}}_{q} = \left(\hat{\mathbf{B}}_{q}^{H}\mathbf{R}_{\mathrm{I},q}\hat{\mathbf{B}}_{q}\right)^{-1}\hat{\mathbf{B}}_{q}^{H}\mathbf{R}_{\mathrm{I},q}\hat{\mathbf{H}}_{q}\mathbf{P}_{q}.$$
(52)

Based on (52), it implies that

$$\hat{\mathbf{W}}_{\mathrm{RMV},q} = \hat{\mathbf{W}}_{\mathrm{MV},q} + \hat{\mathbf{B}}_{q} \left(\mathbf{I}_{M_{r}-N_{q}} + \gamma^{-1} \hat{\mathbf{B}}_{q}^{H} \mathbf{R}_{\mathrm{I},q} \hat{\mathbf{B}}_{q} \right)^{-1} \hat{\mathbf{A}}_{q}.$$
(53)

Substituting (53) to (49), we have

$$\left\| \left\| \mathbf{i}_{\mathrm{MV},q} \right\|_{F}^{2} - \left\| \left\| \mathbf{i}_{\mathrm{RMV},q} \right\|_{F}^{2} \approx 2tr \left(\hat{\mathbf{A}}_{q}^{H} \mathbf{R}_{\mathrm{I},q} \left(\mathbf{I}_{M_{r}-N_{q}} + \gamma^{-1} \hat{\mathbf{B}}_{q}^{H} \mathbf{R}_{\mathrm{I},q} \hat{\mathbf{B}}_{q} \right)^{-1} \hat{\mathbf{A}}_{q} \right) - tr \left(\hat{\mathbf{A}}_{q}^{H} \mathbf{R}_{\mathrm{I},q} \left(\mathbf{I}_{M_{r}-N_{q}} + \gamma^{-1} \hat{\mathbf{B}}_{q}^{H} \mathbf{R}_{\mathrm{I},q} \hat{\mathbf{B}}_{q} \right)^{-2} \hat{\mathbf{A}}_{q} \right) \geq 0,$$

$$(54)$$

where (54) holds due to $tr\{(\mathbf{I}_{Mr-Nq} + \kappa \mathbf{S}^H \mathbf{S})^2\} \ge tr\{\mathbf{I}_{Mr-Nq} + \kappa \mathbf{S}^H \mathbf{S}\}$ for $\kappa \ge 0$ and $\mathbf{S}^H \mathbf{S} \in \mathbf{R}^{(Mr-Nq) \times (Mr-Nq)}$. With (31), signal power of MV-based scheme is equal to signal power of RMV-based scheme expressed as

$$\left\|\mathbf{W}_{\mathrm{RMV},q}^{H}\mathbf{H}_{q}\mathbf{P}_{\mathrm{RMV},q}\mathbf{x}_{q}\right\|_{F}^{2} = \left\|\left\|\mathbf{W}_{\mathrm{MV},q}^{H}\mathbf{H}_{q}\mathbf{P}_{\mathrm{MV},q}\mathbf{x}_{q}\right\|_{F}^{2} = \left\|\left\|\mathbf{H}_{q}^{H}\mathbf{H}_{q}\right\|_{F}^{2}.$$
 (55)

Based on (54) and (55), $SINR_{RMV,q} \ge SINR_{MV,q}$ is completely proofed.

References

- Ko, Y., & Tepedelenlioglu, C. (2008). Distributed closed-loop spatial multiplexing for uplink multiuser systems. *IEEE Transactions on Wireless Communications*, 7(2), 470–474.
- Lv, X., Zhang, T., Zeng, Z., & Wang, L. (2010). Uplink multi-user MIMO interference cancellation algorithm for LTE-A systems. In *Proceedings of the IEEE ICIN* (pp. VI-294-VI-297), Kunming, China.
- Astély, D., Dahlman, E., Furuskär, A., Jading, Y., Lindstrom, M., & Parkvall, S. (2009). LTE: The evolution of mobile broadband. *IEEE Communications Magazine*, 4, 44–51.
- Lin, Z., Xiao, P., Vucetic, B., & Sellathurai, M. (2010). Analysis of receiver algorithms for LTE SC-FDMA based uplink MIMO systems. *IEEE Transactions on Wireless Communications*, 9(1), 60–65.
- Farooq, K. (2009). LTE for 4G mobile broadband—Air interface technologies and performance. NY: Cambridge University Press.
- Liu, W., Yang, L. L., & Hanzo, L. (2009). SVD-assisted multiuser transmitter and multiuser detector design for MIMO systems. *IEEE Transactions on Vehicular Technology*, 58(2), 1016–1021.
- Wiesel, A., Eldar, Y. C., & Shamai, S. (2006). Linear precoding via conic optimization for fixed MIMO receivers. *IEEE Transactions on Signal Processing*, 54(1), 161–176.
- Love, D. J., & Heath, R. W, Jr. (2005). Multimode precoding for MIMO wireless systems. *IEEE Transactions on Signal Processing*, 53(10), 3674–3687.
- Zhou, Z., & Vucetic, B. (2005). MIMO systems with adaptive modulation. *IEEE Transactions on Vehicular Technology*, 54(5), 1828–1842.
- Grossmann, M. (2009). SVD-based precoding for single carrier MIMO transmission with frequency domain MMSE turbo equalization. *IEEE Transactions on Signal Processing Letters*, 16(5), 418–421.
- Botros Shenouda M., & Davidson, T. N. (2009). Convex conic formulations of robust downlink precoder design with quality of service constraints. *IEEE Journal on Selected Topics in Processing*, 1(4), 714–724.
- Shi, S., Schubert, M., & Boche, H. (2008). Downlink MMSE transceiver optimization for multiuser MIMO system: MMSE balancing. *IEEE Transactions on Signal Processing*, 56(8), 3702–3712.
- Bogale, T. E., Chalise, B. K., & Vandendorpe, L. (2011). Robust transceiver optimization for downlink multiuser MIMO systems. *IEEE Transactions on Signal Processing*, 59(1), 446–453.
- Lin, C. Y., Wu, J. Y., & Lee, T. S. (2007). Robust constrained-optimization-based linear receiver for highrate MIMO-OFDM against channel estimation error. *IEEE Transactions on Signal Processing*, 55(6), 2628–2645.
- Breed, B. R., & Strauss, J. (2002). A short proof of the equivalence of LCMV and GSC beamforming. *IEEE Transactions on Signal Processing*, 9(6), 168–169.
- Lloyd, S. (1982). Least squares quantization in pcm. *IEEE Transactions on Information Theory*, 28, 129–137.
- Shahbazpanahi, S., Beheshti, M., Gershman, A. B., Gharavi-Alkhansari, M., & Wong, K. M. (2004). Minimum variance linear receivers for multiaccess MIMO wireless systems with space-time block coding. *IEEE Transactions on Signal Processing*, 52(12), 3306–3313.
- Rong, Y., Vorobyov, S. A., & Gershman, A. B. (2006). Robust linear receivers for multi-access space-time block coded MIMO systems: A probabilistically constrained approach. *IEEE Journal on Selected Areas* in Communications, 24(8 pt 2), 1560–1570.

- 19. Chong, E. K. P., & Zak, S. H. (2010). An introduction to optimization (3rd ed). New York: Wiley.
- Meyr, H., Moeneclaey, M., & Fechtel, S. A. (1998). Digital communication receivers: Synchronization, channel estimation signal processing. In *Wiley series in telecommunications and signal processing*. New York: Wiley.
- Golub, G. H., & Van Loan, C. F. (1996). *Matrix computations* (3rd ed.). Baltimore: The Johns Hopkings University Press.
- Vucic, N., Boche, H., & Shi, S. (2009). Robust transceiver optimization in downlink multiuser MIMO systems. *IEEE Transactions on Signal Processing*, 57(9), 3576–3587.
- Pan, C. H., Lee, T. S., & Li, Y. (2007). An efficient near-ML algorithm with SQRD for wireless MIMO communications in metro transportation systems. In *Proceedings of the IEEE ITSC* (pp. 603–606), Seattle, WA, USA.
- Islam, M. N., & Adve, R. (2011). Tranceiver design using linear precoding in a multiuser MIMO system with limited feedback. *IET Journals in Communications*, 5(1), 27–38.
- Ubaidulla, P., & Chockalingam, A. (2009). Robust THP transceiver designs for multiuser MIMO downlink with imperfect CSIT. EURASIP Journal on Advances in Signal Processing, 2009, Article No. 8.
- Hu, C.-C., & Yang, C.-L. (2011) Combined transceiver optimization for uplink multiuser MIMO with limited CSI. *ISRN Signal Processing 2011*, Article ID 735695, 6 pp. doi:10.5402/2011/735695.
- Otnes, R., & Tüchler, M. (2002). Soft iterative channel estimation for turbo equalization: Comparison
 of channel estimation algorithm. In *Proceeding of the international conference communications systems*(pp. 72–76), Singapore.

Author Biography



Chien-Hung Pan received the B.S. degree in Department of Electronic and Computer Engineering from National Taiwan University of Science and Technology, Taipei, Taiwan, 33 and the M.S. and Ph.D. degrees in Institute of Communications Engineering from National Chiao Tung University, Hsinchu, Taiwan. His current research focuses on multimode transmission, precoder selection and interference cancellation for wireless MIMO communication.