

Portraying the life cycle of ideas in social psychology through functional (textual) data analysis: a toolkit for digital history

Valentina Rizzoli¹ · Matilde Trevisani² · Arjuna Tuzzi³

Received: 9 November 2022 / Accepted: 21 April 2023 / Published online: 18 May 2023 © The Author(s) 2023, corrected publication 2023

Abstract

This paper presents a method for the digital history of a discipline (social psychology in this application) through the analysis of scientific publications. The titles of a comprehensive set of papers published in the Journal of Personality and Social Psychology (1965– 2021) were collected, yielding a total of 10,222 items. The corpus thus constructed underwent several stages of preprocessing until the final conversion into a terms x time-points matrix, where terms are stemmed words and multi-words. After normalizing frequencies via a chi square-like transformation, clusters of words portraying similar temporal patterns were identified by functional (textual) data analysis and distance-based curve clustering. Among the best candidates in terms of the number of clusters, the solutions with six, nine and thirteen clusters (from lower to higher resolution) have been chosen and the nesting relationship demonstrated. They reveal-at different levels of granularity-increasing, decreasing, and stable keywords trends, highlighting methods, theories, and application domains that have become more popular in recent years, lost popularity, or have remained in common use. Moreover, this method allows to highlight historical issues (such as crises in the discipline or debates over the use of terms). The results highlight the core topics of social psychology in the past and today, underlying the crucial contribution of this method for the digital history of a discipline.

Keywords Digital history · History of social psychology · Diachronic corpora · Functional data analysis · Curve clustering

Valentina Rizzoli valentina.rizzoli@uniroma1.it

¹ Department of Communication and Social Research (CORIS), Sapienza University of Rome, Rome, Italy, Lazio

² Department of Economics, Business, Mathematics and Statistics (DEAMS), University of Trieste, Trieste, Italy

³ Department of Philosophy, Sociology, Education and Applied Psychology (FISPPA), University of Padua, Padua, Italy

Tracing the history of a discipline

Within the general frame of statistical methods for digital history, the present paper offers a representation of the life cycle of ideas (Tuzzi, 2018a) in the field of social psychology. This is done by conducting analyses of scientific publications in the pivotal North American journal, *Journal of Personality and Social Psychology* (JPSP).

Disciplines are not only a product of the interactive dynamics among scholars but also shape their understanding of the world. Scholars contribute to the definition of disciplines as well as are bound by the theories, techniques, and practices that are considered foundational and mainstream. The effects of this interplay are visible in scientific production: On the one hand, publications contribute to determining a discipline and its development in a given historical moment and context (Livingstone, 2003); on the other hand, they are bound by certain norms that establish what is part of the core and what is excluded. The contents of scientific production have the function of denoting a tradition (Gilbert, 1977; Erikson & Eralndson, 2014), and scientific journals can be seen as a place where the exchange of ideas and dissemination of research take place. They are a valuable source of information to trace the history of scientific debate; that is, the history of ideas in a specific field (Tuzzi, 2018b).

The analysis of scientific production to portray the life cycle of ideas constitutes a systematic way to read the history of a discipline. It offers an alternative to a more traditional historical account of what is known ex-post and constructed ad hoc to convey a consistent and consequential history (e.g., handbooks), thereby implying the risk of creating ceremonial or presentist histories (Hilgard et al., 1991). However, in the approach to directly analyzing scientific production in terms of published works a subjective agent remains that is the choice of the data source.

Digital history (Cohen et al., 2008) can be ascribed to the field of *digital humanities*, a domain that consists of a constellation of research fields and arises from the interaction between the humanities and digital technologies (cf. Svensson, 2010). It relies on what Moretti (2005, 2013) calls *distant reading*. Digital methods and tools for studying the history of a discipline recently gained ground in the psychological sciences (Fox Lee, 2016).

Scientometrics and beyond

When collections of scientific products are employed as data sources to obtain knowledge about a field's temporal evolution, history can be represented either through metadata and bibliometric indices or through the chronological analysis of its contents (themes, methods, and fields of application).

Bibliometric analyses (which include measuring the impact of scientific publications based on citations) proved effective to analyze science and its products (scientometrics). These studies generally aim to quantify and measure the main features and performance of publications in order to construct accurate formal representations of their trends for explanatory, evaluative, and administrative purposes (De Bellis, 2009). With particular reference to scientific publications in social psychology, Quiñones-Vidal et al. (2004) analyzed the structure of the *Journal of Personality and Social Psychology* on the basis of aspects related to the number of published articles, productivity, collaborations, and affiliations. The authors noted, in particular, an increase in references to milestone articles as well as changes in the structure of the articles themselves, which became longer and included more

studies and bibliographical references. They also noted that the nationality of the authors was fairly diverse in this journal and included a large share of non-US authors. Haslam and Kashima (2010) examined the growth of social psychology in Asia from 1970 to 2008 in terms of the number of articles that included authors with Asian university affiliations. They highlighted the most frequent Asian countries represented in the various periods considered and noted that Asian social psychology is becoming increasingly autonomous and distinctive. van Leeuwen (2013) analyzed the characteristics (length and number of citations and references) of articles published in social psychology from 1991 to 2010 (collected from accredited databases of scientific articles). The results of the study showed the dominant position of the US in the field of social psychology and claimed an increase in the number of bibliographic references over time, mostly found in the *Web of Science* database.

Considering the alternative perspective that aims to exploit the analysis of contents, it is possible to read the history of a discipline in terms of the topics covered by its scientific products (contentometrics; Tuzzi, 2018b). Several initial studies have analyzed the contents of scientific publications through traditional qualitative content analysis (Tuzzi, 2003; with regard to psychological sciences: Fisch & Daniel, 1982; Doise, 1980; Christie, 1965; Higbee & Wells, 1972; Higbee et al., 1976; Smoke, 1935; Fried et al., 1973; Mark & Cook, 1976; Diamond & Morton, 1978; Lubek, 1993). More recently, several studies have instead analyzed the content of scientific production in the psychological sciences through quantitative methods ascribable to digital history. Pettit (2016) introduced a reflection on the history of psychology in the age of big data, bringing up the use of Google Books Ngram Viewer as a means of tracing cultural changes over time. Burman (2018) highlighted how publications' search engines (with specific reference to PsychINFO) encompass and reflect the history of a discipline. With the same idea and focusing specifically on psychology, Flis and van Eck (2017) highlighted the structure of the psychological literature in a corpus of articles (titles and abstracts) over a period from 1950 to 1999 by observing word co-occurrences. They identified a stable structure in literature—with the exception of psychoanalysis—which includes two main clusters: one referring to a Western, more applied tradition, and the other to an Eastern one that is experimental and physiological. With a focus on social psychology, Vala et al. (1996) identified the research topics considered mainstream in European social psychology by analyzing the contributions presented at the European Association of (Experimental) Social Psychology General Meeting in 1993. The authors highlighted a strong focus on intergroup processes as well as the presence of the social cognition perspective, along with an interest in some applied social topics, such as political processes. Spini et al. (2009) analyzed the keywords from five journals in different periods (1971–1972, 1985–1986, 1992–1993, the second half of 1999–first half of 2001) in order to highlight the effect of temporal dimension in research products and showed that most empirical studies are conducted on student samples and do not include time or age variables, particularly in European mainstream publications. They also showed a prevalence of experimental studies in the laboratory. Cretchley et al. (2010) mapped the history of the Journal of Cross-Cultural Psychology by highlighting themes and concepts that emerged from analyzing word frequencies and co-occurrences. They showed a prevailing orientation towards experimental psychology, with an initial emphasis on child development and, later, on psychology and personality and increasing attentiveness to cultural characteristics (values, orientation, and acculturation). Harrod et al. (2009) analyzed the evolution of research on groups in Social Psychology Quarterly from 1975 to 2005. The results of their study showed that the scholars' interest in groups declined from the late 1970s until the 1980s, increased during most of the 1990s, and came to a halt at the end of the 1990s and the beginning of the 2000s. They also noted that the most popular research topics were group structure and the laboratory experiment method. Green et al. (2013) analyzed the lexical similarities of articles in *Psychological Review* (1894–1903) to enlighten the "genres" (i.e., research traditions not necessary formalized in schools) of American psychology, finding, together with the traditional schools, other research traditions on the topics of color vision, spatial vision, philosophy/metatheory, and emotion. Rizzoli et al. (2019) mapped the themes, processes, and methods of social psychology as depicted in the *European Journal of Social Psychology* publications (1971–2016) and highlighted distinctive characteristics of European social psychology according to the journal association (European Association of Social Psychology). They found that despite the publications reflecting several of the new theoretical proposals of the considered time-spans, they did not fully reflect the variety of perspectives and methods of social psychology and that the "social" is mainly present as social issues.

Contentometrics digital history

In relation to *contentometrics digital history*, the most commonly used methods rely on the statistical analysis of textual data; namely, identification of distinctive keywords in terms of over- and under-representation in time-spans (Guérin-Pace et al., 2012; Spini et al., 2009), lexical-based measures of similarity (e.g., Green et al., 2013), occurrences and co-occurrences of words (e.g., Cretchley et al., 2010; Flis & van Eck, 2017), (lexical) correspondence analysis (e.g., Rizzoli, 2018; Rizzoli et al., 2019; Vala et al., 1996), topic detection and topic trends (e.g., Rizzoli, 2018; Rizzoli et al., 2019), indices of a topic's presence with respect to the use or non-use of certain keywords (e.g., Harrod et al., 2009).

To get an idea of the historical change in topics, the time variable (periods, time-spans, years) is observed in association with their content in these works. Except for topic detection, such studies mainly resort to measures that identify words that are both the most frequent and the most relevant in specific periods to offer an idea of the most discussed and peculiar topics but are not effective in highlighting the role of the marginal (non-frequent) or most-common (yet non-peculiar) ones. Methods for topic detection and topic extraction can partly solve this problem, as after having identified a topic—defined by a set of words that are associated with a high probability (e.g., LDA; Blei et al., 2003; cf. Sbalchiero, 2018) or by a set of words that co-occur (e.g., Reinert method; Reinert, 1983; cf., Sbalchiero, 2018; Rizzoli, 2018; Rizzoli et al., 2019)—it is possible to observe a temporal trend and then observe topics that fall into disuse or become popular. However, the abstract topics that the above-mentioned methods identify (on the basis of recurrent patterns of co-occurring words) typically blur the importance of single words—as they disregard the relevance of individual words for themselves (keywords)-and, because of their simple automatism, hardly correspond to those that a historian of the discipline would identify. In the same vein, there are keywords that can cut across a topic [understood in its statistical sense as the outcome of topic modelling (TM)] and can convey a story on their own (see Sect. "Conclusions" for further notes on the comparison between topic-based methods and our procedure). This criticality can be overcome by observing the temporal trajectory of individual words. For instance, Pettit (2016) showed the role of words through using Google Ngram Viewer. However, the same author warned against using this tool since the frequency of words over time is not a reliable index by itself. First, the same word can carry different meanings at different times, which can be disambiguated only by the context of use (e.g., specific journals). Second, it does not provide a general mapping of a general topic and its components. Defining a set of keywords that serve as proxies for themes, methods, and processes can in turn allow to overcome these critical issues.

Although various possibilities for achieving a good reading of history have been explored, digital history remains an evolving and yet unconsolidated field. In this paper, we proposed a method that—in an effort to surmount all the critical aspects so far exposed allows for detecting the life cycle of a set of keywords and, through a correspondence of this set to theories, approaches, methods, and fields of application, allows to infer the history of a discipline. This contribution offers a glimpse into the history of social psychology from the viewpoint of one of the pivotal North American journals in the field (i.e., the JPSP) and a path for reading a discipline history, providing a vehicle for critical reflection (Apfelbaum, 1992; Danziger, 1995; Gergen, 1973) and simultaneously a means for defining its identity (Graumann, 1988). Moreover, it offers an innovative statistical learning procedure to study the history of a discipline in the era of big data (cf. Foster et al., 2021) from an empirical and systematic analysis of its products. In particular, from a functional data analysis (FDA) perspective, this approach assumes that the trajectories drawn over time by the occurrences of keywords in a mainstream journal reflect the relevance of corresponding ideas (topics, themes) in the scientific debate and, by clustering keywords that portray similar temporal patterns, allows to grasp the important latent dynamics and thus reconstruct a temporal evolution of the discipline as a whole.

Method

Corpus description and preprocessing

As an official journal of the *American Psychological Association*, *JPSP* is considered a flagship journal in the area of social psychology (Tesser, 1991, p. 349) and a mainstream source of data for tracing the history of American social psychology. In order to compile our text corpus, all the available titles, keywords, abstracts, and references (authors, year, volume, issue) from *JPSP* articles were downloaded from the Scopus database and were double-checked on the journal's website to fill in possible gaps and solve any inconsistencies (e.g., duplicate or, rarely, triplicate records). The result of this first task was a collection of 10,403 items from a time span of 57 years—from Volume No. 1, Issue No. 1 (1965) to No. 121, Issue No. 6 (2021)¹—for a total number of 121 volumes and 694 issues of the journal. *JPSP* publishes 12 issues per year; however, the distribution of volumes and issues has been partially uneven over time. Since 1980, there are two volumes per year, with more than one volume per year occasionally until 1980. The number of articles per year is 179 on average.

Items that do not include relevant content for retrieval were excluded (e.g., editorials, master heads, errata, acknowledgements), and the resulting corpus reduced to 10,222 articles.

With reference to the pre-processing phase, *JPSP* consistently uses American English spellings, which was thus maintained. To achieve a reliable wordlist of the corpus, all uppercase letters were replaced with lowercase letters, punctuation marks and blanks were

¹ Some of the latest articles that were downloaded and were "in press" at the time of downloading currently fall within the first issues of 2022.

considered separators between words, and numbers have been maintained. At the end of the tokenization phase, the corpus consisted of N = 118,326 word-tokens (total number of occurrences) and the wordlist included V = 8882 word-types (number of different forms). The basic lexical measures show a good level of redundancy that fully supports a quantitative lexical-based approach (Lebart et al., 1998; Tuzzi, 2003; Bolasco, 2013). The type/token ratio (TTR) was 7.51% and the number of hapaxes was 43.54%.

In order to retrieve the most meaningful keywords, we decided to enrich and expand the list of word-types by including Multiword Expressions (MWEs), i.e., sequences of words that represent a meaningful compound. MWEs were identified in our titles by means of a specific information retrieval procedure that exploited part of speech (POS) regular expressions (REs), e.g., an adjective followed by a noun produces an MWE, such as in "social interaction" (Pavone, 2018). Further relevant keywords (both single words and MWEs) were identified in the corpus of titles by matching with lists retrieved from two encyclopedias of social psychology (Manstead et al., 1995; Baumeister & Vohs, 2007; cf. Sánchez-Berriel et al., 2018) and from our corpus references (that is, recent articles the list of keywords is available in for each article). At the end of this process, we replaced words with stems using the Porter Stemming Algorithm (Porter, 1980) to overcome some of the limitations of an analysis based on word-types (e.g., plural forms for nouns).

To transform information embedded in our texts into textual data, we produced a contingency table that reported the occurrences of each keyword in each year. The term-document matrix (TDM) includes all keywords that occurred at least once in 5 years (on average), i.e., meaningful stems (e.g., *motiv*, *cognit*) and stem sequences (e.g., *individu differ*, *attitud chang*) that occur in the corpus of titles at least 11 times, for a total number of 1214 keywords (rows) and 57 time-points (columns). The TDM is the result of a manifold information retrieval and selection process and represents the data structure employed in the following statistical analyses.

Finding patterns: a knowledge-based system

The system that we adopt to produce a digital history of social psychology starts from the basic assumption that each time series of word occurrences—that is, each row of TDM portrays the life cycle of that word. Moreover, to reconstruct the micro-history of each word and identify its latent dynamics, we used a FDA approach and, within it, curve clustering. Finally, an exploratory perspective guided us in building a knowledge-based system (KBS), where human learning derives from integrating statistical learning with experts' knowledge provided by different sources. In the first stage of KBS, linguistic experts assisted corpus creation. Then, experts of the specific domain being investigated (here, social psychology) assisted in both interpretations of results and decision-making, potentially enabling the learning process to culminate in a conclusive reading (or alternative readings) of the history (Trevisani & Tuzzi, 2018a, 2018b). Our procedure implements a sort of triangulation (Heath, 2015) or, in one of possible declinations of the concept, integration between quantitative and qualitative viewpoints: the quantitative (statistical) analysis serves as an exploratory tool which, on the basis of quantitative and replicable results, offers a set of best candidate solutions to respond to the task of the study; the qualitative (expert) understanding verifies whether the output of the quantitative procedure corresponds to the qualitative expectation and, hence, chooses the solution that is most explanatory and meaningful to the specific task. Moreover, statistical analysis and qualitative judgement can alternate: the latter can intervene downwards of a quantitative analysis to evaluate what candidate

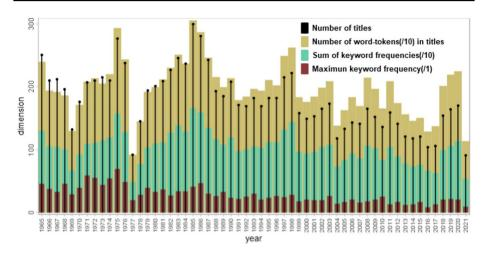


Fig. 1 Subcorpora dimension: for each year, number of texts (dot-line), total number of word-tokens in texts/10, sum of keyword frequencies in TDM/10 (column sum), maximum keyword frequency in TDM

solutions can be meaningfully interpreted (Sect. "Experts' Viewpoint"), but the same expert choices can be justified and placed in a coherent frame on a basis of data-driven analyses (Sect. "Exploring the Nested Temporal Structure"). A statistical learning process moves from the resulting TDM and consists of five steps: (1) normalizing time trajectories of word (raw) frequencies, chosen according to aspects of life cycles that are considered substantive when comparing words; (2) smoothing time trajectories of word (normalized) frequencies, interpreted as functional data (FD); (3) curve clustering (CC) to group keywords that experienced a similar life cycle and detecting all important dynamics underlying the evolution of word micro-histories; (4) interpreting using expert opinion to decipher the detected dynamics and thus composing one or more readings of the evolution of the knowledge field as a whole; (5) (optional step) exploring a possible nesting between clusterings with different levels of resolution (from more coarse-grained to more fine-grained). The calculations were performed with the support of R (R core team, 2022) libraries fda (Ramsay et al., 2020), kml (Genolini et al., 2015), clusterCrit (Desgraupes, 2018), and cluster-Sim (Walesiak & Dudek, 2020), supplemented by ad hoc R code.

Normalization

A diachronic corpus is typically characterized by the following features: (i) the size of the subcorpora (number of available texts for each time-point and their size in word-tokens) potentially varying greatly over time (Fig. 1) and (ii) the large number of rare events (LNRE) property of textual data, i.e., the presence of a large number of word-types whose probability of occurring is quite low, which implies high variability in popularity (total occurrences) of individual words in the entire corpus, high asymmetry of frequency spectrum by time point, and data sparsity (many zeros and small counts in the TDM) (Fig. 2).

As the above considerations indicate, a form of normalization by time point should be regarded as necessary in order to adjust the uneven size of subcorpora across time and hence regularize the "signal". A further form of normalization by word might be appropriate in order to adjust the great disparity in word popularity, thus making it possible to

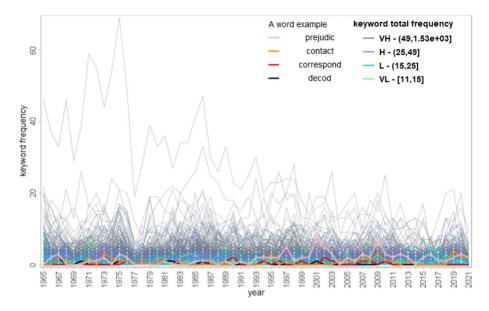


Fig. 2 Keyword occurrences: trajectories by frequency class (VH=very high, H=high, L=low, VL=very low)

compare word trajectories by timing (synchrony) regardless of height (popularity). Among several alternatives for data normalization in this study, we have chosen a chi square-like transformation, which is a double normalization, i.e., both by column (time) and row (word) of the TDM. In detail, if n_{ii} is the raw frequency of word *i* at time point *j*, n_{i} is the *i*-row sum, *n*, *j* is the *j*-column sum, and *n* is the matrix total of TDM, the chi-square transformation is given by $y_{ii} = n_{ii}/(n_{i} \sqrt{n_i}/n)$. A well-known effect of the chi-square distance, which informed our normalization, is the emphasis assigned to "categories" characterized by low frequency. The transformed frequency y_{ii} (relativized with respect to word popularity n_i) allows low-frequency words to emerge so much that the driving baton in subsequent smoothing and clustering passes from popular to less frequent words. This emphasis is not an issue in our case (as we deal with keywords, every word is important in itself even if shows a low frequency), rather it is a strength, since words with low corpus frequency (though greater than the threshold) are, if meaningful, generally peculiar, that is words that thanks to their distinctiveness improve interpretation and explanatory power of results. More specifically, when the objective is-like ours-to reconstruct an historical evolution, such influence of infrequent and peculiar words naturally leads to a division of the time period in phases and epochs. This normalization has, in fact, previously proved effective in grouping words with similar timings of birth/death and presence/absence along the time span considered (Trevisani & Tuzzi, 2018a, 2018b).

Smoothing

In order to capture the life cycle of words, it is natural to resort to an FDA approach, whereby the trajectory of (normalized) frequencies, $\mathbf{y}_i = \{y_{ij}\}$ for each word *i* at time points $j = t_1, ..., t_T$, is viewed as a realization of an underlying continuous function

 $x_i(t)$ —sufficiently smooth or regular—that represents the word's temporal evolution. To filter $x_i(t)$ from the noisy observation \mathbf{y}_i , we adopted the basis function approach, where $x_i(t)$ is expressed as a finite linear combination of real-valued functions φ_k , called basis functions (Ramsay & Silverman, 2005).

$$x_i(t) = \sum_{k=1}^{K} c_{ik} \phi_k(t) c_{ik} \in R, K < \infty$$

Moreover, we consider B-spline bases, the most popular basis system for building spline functions that are piecewise polynomials joined smoothly. We chose splines since they are general enough to accurately approximate a large variety of smooth functions and yet restrictive enough to benefit from the simplicity of parametric estimation. Thus, they enable the recognition of continuous and regular curves, and hence more easily interpretable shapes, from the extremely bumpy (peak-and-valley) trend that is typical of word trajectories.

We perform optimal smoothing using the roughness penalty (or regularization) approach, whereby, after placing knots—points where the polynomials join—at each data point (a conventional choice of a smoothing spline), the wiggliness of the spline is controlled by penalizing its roughness according to the definition of smoothness desired. Namely, the estimate of x_i is the function minimizing the penalized residual sum of squares $PENSSE(x_i) = SSE(x_i) + \lambda PEN_r(x_i)$, where $SSE(x_i)$ is the residual sum of squares measuring the fit to the data, $PEN_r(x)$ is the penalty term measuring a function roughness (by the integrated squared *r*-th derivative over the observation interval, $PEN_r(x) = \int [D^r x(s)]^2 ds$), and λ is a smoothing parameter measuring the trade-off between the fit to the data; as $\lambda \to \infty$, the condition $PEN_r(x) \to 0$ (zero penalty or "hypersmooth" x) means the fitted curve is a spline of order r (e.g., a straight line for r=2 and a cubic polynomial for r=4, the classic and acceleration penalty, respectively).

A major problem is the choice of the optimal amount of smoothing. One of the main automated selection procedures employs generalized cross validation (GCV), which is a faster approximation of cross validation (CV) and has been reported to possibly reduce the tendency of CV to under-smooth in some conditions (Hastie et al., 2009). In detail, $GCV(\lambda) = \frac{T}{(T-df(\lambda))^2}SSE(\hat{x}_i)$, where $df(\lambda)$ is the effective degrees of freedom under regularization and monotonically decreases in λ with maximum equal to K when $\lambda = 0$. GCV provides a convenient approximation to leave-one-out CV for linear fitting under squared error loss. Further criteria (e.g., AIC, BIC, AICc) are commonly employed in automated smoothing selection, which is still an area of active research, and yet none uniformly outperforms the others (Lee, 2003). Automated methods are generally suitable when the number of time observations is not small (T > 20).

In practice, we select the best model by varying:

- spline order *m* from 1 to 8;
- roughness penalty order r: besides the standard r=m-2, r=2 for m>3, r=1 for m>2, r=0 for every m (lower derivatives lead to simple equations and a piecewise constant or linear fit, while higher derivatives lead to rather complex mathematics and a very smooth fit);
- λ over an appropriate range of values: $\log_{10}\lambda$ from -6 to 9.

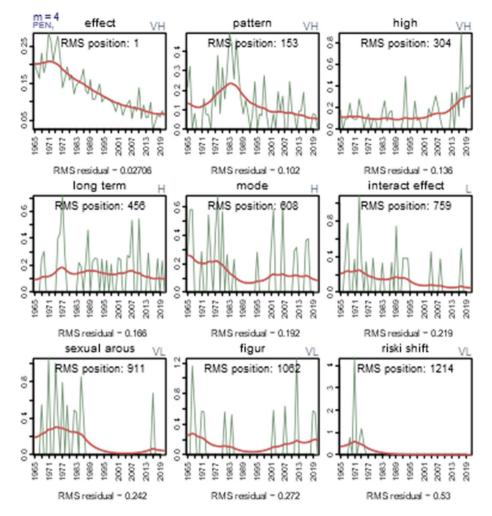


Fig. 3 A sample of fitted curves according to increasing root mean squared residual. Fit of the optimal smoothing spline to chi square-like normalized data (red line)

The minimum GCV has been achieved by setting m=4 with PEN₁ roughness penalty and $\lambda = 10^{1.5}$, whence $df(\lambda) = 5.43$ (compare this to the fixed number of basis functions K=T+m-2=59 in an un-penalized fit). Note that the second and third sub-optimal fits are coincident and practically indistinguishable from the first (in ascending order, the minimum GCV=0.050664/0.050666/0.068789 obtained at m=4/3/3 with r=1/1/0 and $df(\lambda)=5.43/5.32/24.22$, respectively).

From a visual inspection, the fitted curves seem well approximating words' time evolution without overfitting (Fig. 3).

Clustering

The exploratory nature of the main task—namely, learning any major latent dynamics—led us to take an unsupervised, and hence distance-based, approach for CC. The alternative,

supervised or model-based approach, is typically chosen for confirmatory analyses where findings and arguments are put to trial. Moreover, we need a mostly automated procedure that is fast and relatively easy to use and understand even by non-statisticians of interdisciplinary research groups. A model-based approach is generally more demanding in terms of computing and inferential expertise than a distance-based one.

We applied a k-means algorithm for FD. It is a common choice, especially when combined with the finite basis expansion approach, where the distance between curves is approximated by using the discretely observed evaluation points of the estimated curves $x_i(t)$. We used the L₂ norm or Euclidean distance as it is the most popular metric, though an equally simple alternative would be the L₁ or Manhattan distance. Such conventional distances meet our needs since they evaluate a one-to-one mapping of each pair of sequences. In fact, one of our objectives was to compare curve profiles after data transformation. Accordingly, our strategy entail first transforming data and then seeing what this involves for clustering results by using a distance measure that can approximate the area between two curves as simply as possible. The alternative way of directly choosing a dissimilarity measure that is invariant to specific distortions of the data is not suitable here, as filtering needs to be performed on preprocessed data [see an overview of FD clustering in Jacques and Preda (2014)]. Moreover, for each potential cluster number (*k* from 2 to an appropriate range maximum), we re-ran the algorithm starting from 20 different initial configurations, thus generating 20 possible partitions.

At this step of our KBS, clustering validation was performed by using the internal information of the clustering process to evaluate the goodness of a clustering structure without reference to external information (which will be done in the next step). Internal validation can also be used to decide what the most appropriate number of clusters is in a certain application. In our research context, no "natural" or "true" clusters exist in the available data, so there is not even a "true" number of clusters. Since we only have to be reasonably confident that nothing relevant has been left unexplored, the idea is to identify a set of best candidates for cluster number by pooling the ratings from a large number of clustering quality criteria [about 50, see Desgraupes (2018) and Genolini et al. (2015)]. It is well known that one index does not fit all situations; rather, the many existing indices can be grouped into different types, each measuring a different aspect of clustering quality. Ergo, we have gathered a large basket of indices in order not to favor any single criterion, as each is equally valid in principle. These include measures of within-cluster homogeneity (e.g., Ball-Hall, Banfeld-Raftery, C-index, Gap, Krzanowski-Lai, Marriot, Scott-Symons), of between-cluster separation (e.g., Rubin, Scott, Ratkowsky-Lance), and of their combination (e.g., Calinski-Harabasz, Davies-Bouldin, Dunn, and its generalizations, Gamma, Hartigan, McClain, PBM, Point-Biserial, Ray-Turi, SD, Silhouette, Friedman, Xie-Beni, Tau), as well as measures of similarity between the empirical within-cluster distribution and distributional shapes, such as the Gaussian distribution (e.g., BIC, AIC, and their variants). In detail, we form a list of prioritized solutions for cluster number by: first, computing a cluster number ranking for each quality index; then, pooling all rankings to calculate the frequency of being ranked first (top-1), second (top-2), third (top-3), and fourth (top-4) for each cluster number; finally, retrieving an ordered set of best candidates for cluster number from an automated selection that combines the cumulate and marginal frequency of being in the top four positions for each cluster number. The procedure essentially mimics the qualitative selection based on the "human" visual inspection of both the height and color composition of each bar corresponding to cluster number in the graphical representation (Fig. 4). Some results are recurring in our analyses: the lowest cluster numbers (2/3)

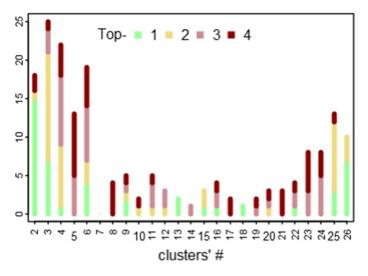


Fig. 4 Frequency of being ranked first (top-1), second (top-2), third (top-3) and fourth (top-4) for each cluster number

are the best rated and the highest ones (of the considered range; here, 25/26) are in general frequently selected in the highest positions. This last finding, on the one hand, may reflect the lack of a defined structure and parsimonious grouping but, on the other, may be a failure due to the standard assumption underlying many quality criteria of normally distributed data and, hence, of compact and convex clusters. However, the range of more interesting solutions concerns intermediate cluster numbers. In the current application, for example, the ordered list of selected candidates is 2, 3, 4, 6, 9, 13 (after excluding 25/26). Hence, the KBS produces the best partitions corresponding to cluster numbers 4, 6, 9, 13 in order to subject them to the scrutiny of experts.

In order to choose the best partition among the 20 replicates for each cluster-number candidate, we used the Rand index. In our pooling-based selection, multiple criteria place the candidate in the top-1 or, in general, in the top positions. However, the score that each criterion assigns to the candidate is associated with the specific partition (out of 20) over which it is maximized. Therefore, once extracted, all the distinct partitions resulting from the multiple criteria supporting the candidate, the partition that maximizes the average Rand index (Rand, 1971) of agreement with all the others is chosen as the best partition for the cluster-number candidate (namely, the partition that best mediates between all the other compared partitions). Moreover, we use a generalization of the standard Rand index, a "multiple" Rand index (Trevisani, 2018) that provides a measure of concordance between multiple partitions and also can be computed at several levels (of the overall partition, of single clusters as well as of individual words), thus offering a measure of stability of clustering results for each of these levels (e.g., multiple Rand index of the best partition for cluster number 6 is 0.95 (Fig. 5) and 0.98 for cluster A of the same partition (Fig. 6). Particularly, the multiple Rand index for single words tells us how much a specific word is consistently grouped (or separated) from other words across different partitions, hence highlighting which words are "regular" members and which are "odd" within a cluster. In the lists included in the figures, words are ordered by both their popularity and their individual multiple Rand index (both from

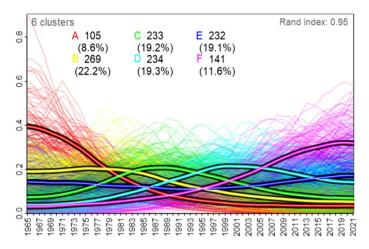


Fig. 5 Clustering cl-6 all six groups: keyword curves and cluster mean curve

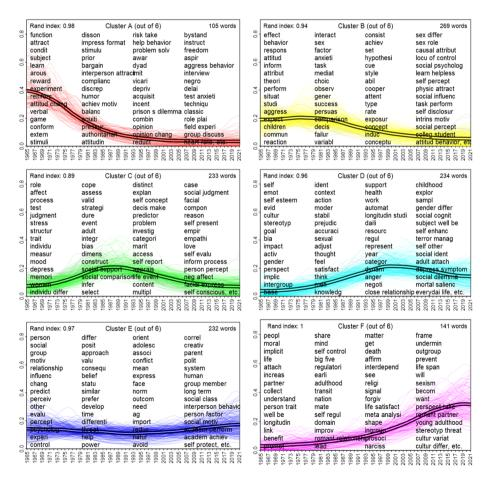


Fig. 6 Clustering cl-6 individual clusters: most relevant keywords, keyword curves and cluster mean curve

highest to lowest) to guide interpretation (words are transcribed on cluster graphs up to a maximum of 60 for sake of readability; however, a special place is invariably dedicated to multi-words, commonly in the rightmost column of the list, as they are generally not among the most popular words but are useful to enhance the interpretability of word groups).

Experts' viewpoint

At this point, we submitted the clustering results—the overall best partition and single clusters for each cluster number candidate (e.g., Figs. 5, 6 for cluster number 6)—to subject matter experts. In order to ease the comparison between different groupings (see section below), we may provide also indices of agreement and graphs of set overlaps between different clusterings. Experts interpreted the content and latent meaning of word groups in order to identify topics, methods, and research areas, and hence possibly recognize an evolution of the field as a whole from the group temporal phases and dynamics. While interpreting, experts can formulate new research questions that may lead to further insights. If they come up with several convincing readings, the experts can opt for one or more historical narratives (see section below for a special case).

Exploring the nested temporal structure

The set of best candidates for cluster number generates clusterings from more coarsegrained (lower resolution) to more fine-grained (higher resolution). These competing solutions can be non-conflicting if a nesting relationship (or nearly so) between them exists. Yet, being the temporal connotation a key feature in this study, we investigated whether a fine-grained clustering can unfold a more modulated scanning of time phases and dynamics that were uncovered by a coarse-grained clustering. From the perspective of analyzing a clustering dynamic behavior, we expected a split of coarse-grained single cluster dynamics into coherent fine-grained sub-cluster dynamics plus a possible accordance of coarsegrained dynamics through fine-grained clusters of transition. The following procedure is again eminently explorative and consists of subsequent steps of (i) nesting analysis, (ii) temporal reordering (surveilled by expert opinion), and (iii) final modulation of coarsegrained clustering dynamics into nested clusters coupled with transitional clusters of finegrained clustering (Fig. 9).

Let's assume that the experts consider convincing a set of clusterings corresponding to cluster numbers $k_1 < k_2 < ...$ (in our example, the set is: 6, 9, 13). Let's use the short-name cl-k for a k-cluster partition henceforth. We consider coarse-grained clustering the cl- k_1 whose clusters have been chronologically ordered, from the cluster of words that have disappeared to the cluster of emerging words in the period examined (Fig. 6), thus identifying the subsequent basic patterns in the field evolution ('A' = "steeply decreasing", 'B' = "stable till mid-'80 s then decreasing", 'C' = "culminant period'80 s-'90 s", 'D' = "culminant 2000 then stable", 'E' = "stable trend", and 'F' = "increasing from 2000"). For the sake of completeness, we used the "peak chronology", i.e., we considered the time combined with the height of the highest peak (where the trend culminates) of each cluster to establish the chronological order.

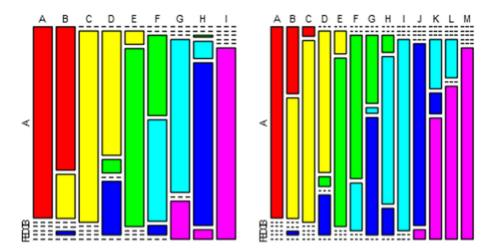


Fig. 7 Nesting of fine-grained clusterings into coarse-grained clustering: cl-9 (left) and cl-13 (right) into cl-6 (in reading both conditional distributions cl-6|cl-9 and c-6|cl-13, patterns 'A', 'B', 'C', 'D', 'E' and 'F' correspond to colors red, yellow, green, turquoise, blue and purple as in Fig. 6)

The initial step (i) consists of reordering the clusters of the fine-grained clusterings by a nesting analysis with the chronology of $cl-k_1$ as reference. This step may also need more iterates until the final nesting structure generates a split reproducing at best, down to the highest levels of resolution, the reference chronological order. In practice, in the final arrangement, the order of fine-grained clusters produces a gradual changeover from one basic pattern to the subsequent one (Fig. 7). The reading of nesting structure is twofold—i.e., either how a low-resolution clustering splits into a higher resolution clustering or how a high-resolution clustering composes a lower resolution clustering. Regardless, the information retrieved is the same. A mosaic plot can provide a visualization of either reading. For instance, if we represent the distribution of $cl-k_1$ conditional to cl-kwith $k > k_1$ (Fig. 7), we see the split of cl- k_1 into cl-k. Nesting of cl-k clusters is perfect or partial according to a 100% or less than 100% one-color rectangle (note that there are k_1 different colors in this reading). Clusters with partial nesting may be "transitional", i.e., they can represent the changeover from one basic pattern to the subsequent one. Moreover, it may so happen that the reference chronological order is not exactly reproduced at higher levels of resolution; this can reasonably occur for basic patterns without a clear temporal trend. For example, the distribution of cl-6 conditional to cl-13 (right panel of Fig. 7) shows that nesting is perfect for A, C, E, I, J, M-and nearly so for H, L—while a transition may occur through B. Also note the transversal behavior of pattern 'E' = "stable trend" (blue color) that fills non-sequential high-resolution clusters.

Next step (ii) involves the intervention of experts and is an in-depth analysis of the nesting structure for each basic pattern separately in order to examine whether finer groupings provide temporal sub-phases or sub-clusters of themes. This time, mosaic plots represent the distribution of cl-*k* conditional to $cl-k_1$ to show how cl-k clusters compose $cl-k_1$ basic patterns. As an example, we show the composition of each basic pattern by both cl-9 and cl-13 (Fig. 8; note that there are 13 different colors in this alternative reading). In order, 'A' is composed by A and B of both cl-9 and cl-13, which divide words into more and

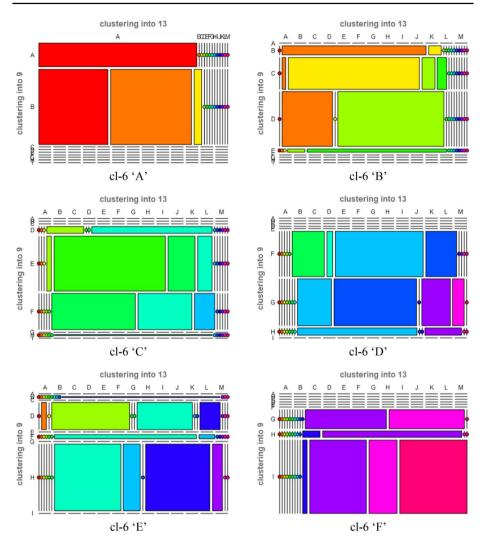


Fig. 8 Composition of basic patterns by fine-grained clusters

less steeply ceased (Appendix 1 and 2); 'B' is composed by B/C/D of both cl-9 and cl-13; C and D are almost coincident in cl-9 and cl-13; C characterizes the words of end'70 s early'80 s; 'C' is composed by E and F of cl-9, E/F/G of cl-13; E (almost coincident) and F of both cl-9 and cl-13 characterize the'80 s and'90 s respectively; 'D' is composed by F and G of cl-9, essentially H and I (a bit F and K) of cl-13; 'E' is composed by D and H of cl-9, (a bit D,) G and J of cl-13; and 'F' splits into G and I of cl-9, K/L/M of cl-13. Transitional finer clusters and transversal coarser clusters may pop up (e.g., cl-13 cluster B is clearly transitional between 'A' and 'B', while F might be between 'C' and 'D'; pattern 'E' is clearly transversal as it fills non-sequential finer clusters).

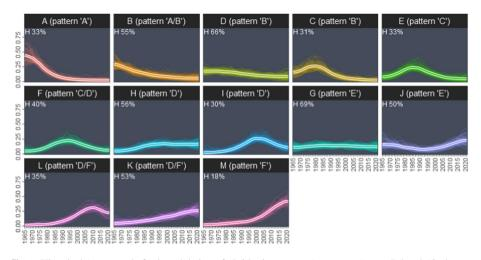


Fig. 9 Historical 'panorama': final modulation of cl-6 basic patterns (panorama 'scenes') by cl-13 clusters (panorama 'frames' nested or transitional into/between scenes)

The conclusive step (iii) is the reconstruction of an "historical panorama", which can show the sequence of clusters of a fine-grained clustering (panorama frames) ordered according to the temporal phases or basic patterns (background scenes) of the coarsegrained clustering (Fig. 9 shows the sequence of cl-13 clusters, each one associated with some reference pattern of cl-6). Recognition of transitional clusters occurs by two criteria: Either (i) in the "direct" nesting (of the finer grouping into the coarser one), the finer cluster is nested into more than one basic pattern with a small difference between the portions of nesting (we set this difference less or equal to 15%) or (ii) the "indirect" nesting (as derived from the full nesting structure across all the cluster numbers > k_1) indicates a pattern different from the one derived directly (in our example, we find from indirect nesting that B, F, L and K are transitional cl-13 clusters for 'A'/'B', 'C'/'D' and, the last two, 'D'/'F' reference patterns, respectively).

Finally, within the associated pattern, the finer clusters can be furtherly reordered—first, according to the "substantive chronology" dictated by expert opinion [conclusive interpretation of (ii) step] and second, according to the peak chronology dictated by the shape of curves to more strictly respect time evolution. In our study, for instance, the sequence of cl-13 clusters does not exactly follow the alphabetical order set at the initial stage of the procedure; C and D, both nested into pattern 'B' of cl-6, are inverted because the peak is more recent for C. The same occurs for K and L, whereas G shifts as it forms, together with J (U-like trend), the basic pattern 'E' of "evergreen" words.

Results

With reference to the number of clusters and the resulting granularity, the solution chosen was a combination of both the statistical learning procedure and the expertise of the scholars involved. However, as we will show below, the choice of a larger or smaller number of clusters (among the best partitions) does not affect the goodness of the result but only its level of granularity (cf. Appendix 3).

Among the best candidates in terms of the cluster numbers suggested by the criteria (Fig. 4), and taking into account the nesting analysis (Sect. "Exploring the Nested Temporal Structure"), partitions with 6, 9, and 13 clusters are good solutions in terms of the readability of the results.

In the coarser solution with six clusters (cl-6; Fig. 5), cluster A (8.6% of the keywords; Fig. 6) includes keywords that were prominent in the early years of the journal and then almost disappeared (pattern 'A', namely, steeply decreasing). These include words that fell into disuse and those that mainly pertain to the first studies on social influence. They are as follows: group decision processes, attitude and opinion change, obedience to authority (e.g., group discuss, conform, complianc, attitude chang, opinion chang, authoritarian), neo-behaviorism (e.g., *reinforc*), cognitive dissonance theory (*disson*), as well as game theories. The word "negro" also appears in this cluster as, over time, it has been replaced by terms more consistent with a modern conception of politically correct language. The word "subject" experienced a similar decreasing trend since it was dropped after an outcry in the US from students (who were often the "subjects" of studies). The fourth edition of the APA manual (1994) stated that, when human beings are mentioned, it is preferable to use "participant" instead of "subject." This change persisted for a while although we expected a resumption in the use of the term, which did not occur, given that in the sixth edition of the same manual (2010), the word "subject" was again accepted in psychological scientific publications. With respect to methods, this cluster contains keywords related to interviewing and field experiments (*intervie, field experi*), which are currently no longer present in the publications of this journal. This cluster is split into A and B of both 9-cluster (cl-9; Appendix 1) and 13-cluster (cl-13; Appendix 2) solutions, as shown in Fig. 8. The finergrained clusters A and B of both solutions divide words with decreasing trends in more (cf. A, nested into pattern 'A', in Fig. 9) or less (ibid., cf. B, transitional between 'A' and 'B', i.e., referred to pattern 'A/B') steep descending patterns. For example, keywords that are today considered "politically incorrect" scientific terms as well as those that refer to studies on conditioning, highly used and then fallen into disuse, are included in cluster A (of both cl-9 and cl-13), which has a highly decreasing trend. Whereas, words relating to obedience to authority and cognitive dissonance fall into cluster B (of both cl-9 and cl-13), which show a less pronounced decreasing pattern without a final drop-out.

Cluster B of cl-6 (22.2% of the keywords; Fig. 6) includes keywords with an approximately stable trend until the mid-1980s, when it begins to slowly decrease (pattern 'B', in short, stable till mid-'80 then decreasing). The keywords it contains mainly refer to studies on attitude and behavior (*behavior*, *attitud*), aggression (*aggress*), and to the specific set-up of such studies, referring to the effects on participants subjected to stimuli (e.g., *exposur*, *rate*, *induc*) or assigned tasks to be completed. Other keywords concern sociopsychological processes and theories, such as "causal attribution" and "locus of control" (*causal attribut*, *locu of control*). It contains also a number of words referring to methods (e.g., *variabl*, *hypothesi*, *mediat*) and the discipline itself (e.g., *social psycholog*), probably characteristic of the reflections arising from the so-called "crisis of social psychology" (cf. Gergen, 1973; Harré & Secord, 1972; McGuire, 1973). This coarser cluster is split into finer grained B, C and D in both cl-9 and cl-13 solutions (Fig. 8). These three clusters have a consistent slight downward pattern but are distinguished by different peaks in popularity. B (of both cl-9 and cl-13), as mentioned above, has a peak in the early years of the journal life, D is more flattened and, lastly, C has a peak in the end'70 s–early'80 s (Fig. 9). Note that C and D are almost coincident in cl-9 and cl-13 (cf. also Appendix 3).

Cluster C of cl-6 (19.2% of the keywords; Fig. 6) groups keywords related to processes and methods adopted mainly in the 80 s and 90 s (pattern 'C', namely, culminant period'80 s-'90 s), especially focusing on the structure of the individual attitude, decision making, and personality. For example, in this cluster, there are words referring to memory, decision-making, social judgment, and social comparison (judgment, memori, decis make, social judgment, social comparison). It contains words related to the structure of personality and individual differences (e.g., individu, individu differ, trait). References to methods are mainly linked to self-report measures and measurement scales of constructs (e.g., *measur, scale, dimens, self report*). In finer-grained solutions, this cluster is split into E and F of cl-9, and into E, F, and G of cl-13 (Fig. 8). It is worth noting that clusters of finer partitions are still characterized by peaks placed in the middle years of the time frame but keyword popularity relates to narrower periods (cf. Appendix 3). For example, cluster E of cl-9 has a slight peak in the late'80 s (immediately following C of cl-9), whereas F has a peak in the 90 s. These clusters contain keywords that recall theories and processes that were popular in the late'80 s (e.g., self awar, self conscious) and'90 s (e.g., memori, emotion, mood). This confirms that choosing either a rougher or a finer partition (among the best ones) only changes the detail level of the results. Cluster E of cl-13 shows a peak in the'80 s (cf. E, nested into pattern 'C', in Fig. 9) and, similarly to the cluster (of cl-9) described earlier with the same time trend, contains keywords such as "self-awareness" (self awar) or "self-efficacy" (self efficaci). Cluster F of cl-13, similarly to F of cl-9, peaked in the'90 s (ibid., cf. F, transitional between 'C' and 'D') and includes keywords such as "mood" or "emotion" as well. Cluster G of cl-13 collects keywords with a stable trend, such as *mesur*—referring to the measurement of psychological attributes, which remains a milestone in mainstream social psychology also today (c.f., Sijtsma & van der Ark, 2020)—, i.e. contains "evergreen" words, thereby subsumed by the nesting procedure to another pattern (see below; ibid., cf. G, nested into pattern 'E').

Cluster D of cl-6 (19.3% of the keywords; Fig. 6) groups keywords with an increasing trend culminating in the 2000s and becoming stable afterwards (pattern 'D', in short, culminant 2000 then stable). It includes references to social cognition (e.g., *social cognit*, *stereotyp*, *bia*), that is, a perspective (and related processes) becoming dominant in social psychology especially in those years (considering the necessary delay of scientific publications). Some keywords refer to key themes in social psychology as self and identity, emotions, intergroup relations, as well as theories including the theory of social identit, *intergroup*). Moreover, it contains keywords referring to fields of application (e.g., *health*, *work*). This cluster is split into clusters F and G of cl-9, and into H and I (also F, K and L but just for a minor part) of cl-13 (Fig. 8). As before, the trend remains similar in the clusters of the finer-grained partitions but with peaks (more or less marked) in more specific and consecutive periods (cf. F, transitional between 'C' and 'D', H and I, both nested into pattern 'D', K and L, both transitional between 'D' and 'F', shown in Fig. 9).

Cluster E of cl-6 (19.1% of keywords; Fig. 6) includes words that show a nearly stable trend over time (i.e., evergreen, constituting pattern 'E'). Some of these sets of keywords seem to be general words related to the description (e.g., *approach*) or conduction

of studies (i.e., related to the method of analysis), such as experiment (experi), control (control), prediction (predict), and correlation (correl). Other keywords refer to the groups (group, group member) and their dynamics, such as influence (influenc) and conflict (con*flict*), which is a distinctive topic of social psychology. This cluster is split into D (for a minor part) and H of cl-9 (Fig. 8), which both have a temporal trend that never vanishes, but the former represents slightly more popular keywords in the first years considered (as already described), whilst the latter pertains to the last period. We have already described some keywords of cluster D of cl-9 that remain stable over time but were a little more used in the first part of the time-span, such as "effect." On the contrary, cluster H of cl-9 contains keywords with an opposite bent, such as experiment *motiv*, *relationship*, *chang*. It should always be considered that the decreasing temporal pattern assigned to a keyword can mean either that the topics (methods, themes, application domains) it refers to are less frequently dealt with or that the stylistic choices exploited to tackle the topics in scientific literature has changed over time. For example, the keyword "effect" has not fallen into disuse (its presence over time never ceased completely), but it might be less used today when drafting a paper title as it does not represent any novelty. The same reasoning can be followed and reversed for keywords with an increasing temporal pattern. With respect to cl-13, cluster E is split into D (for a minor part), G, and J (Fig. 8). The solution that envisages 13 clusters manages to capture interesting extra nuances (cf. Appendix 3): A cluster containing keywords slightly more popular in the early years (cf. D, nested into pattern 'B', in Fig. 9) is maintained; beyond that, there is a cluster of evergreen words (without peaks; ibid., cf. G, nested into pattern 'E'). Moreover, a third cluster with a slightly U-shaped trend (ibid., J, nested into pattern 'E') emerged and includes keywords that come back into fashion. In coarser-grained clusterings, the same keywords are placed into clusters with increasing, decreasing (e.g., in cl-9), or stable trends when the shape of their life cycle is less marked (e.g., in cl-6). Cluster J of cl-13 contains, for example, are themes that return to be addressed more consistently in recent years, such as inequality, power, racism, and intergroup contact (e.g., power, social class, racial, race, interraci, contact). A further example is given by keywords referring to replicability (replic) and academic success (academ achiev). Given the periods of popularity of these keywords, they might refer to the so-called "crises" that at least twice affected social psychology at different times: the aforementioned general crisis of social psychology ('70 s) and the current one (which started in 2010), called "replication crisis", which has several assumptions in common with the previous one (cf. Mülberger, 2018; Stam, 2018).

Cluster F of cl-6 (11.6% of the keywords; Fig. 6) includes keywords that experienced an increasing trend: they become popular from the 2000s onwards (pattern 'F', in short, increasing from 2000). These keywords recall theories, such as the regulatory focus theory (*regulatori*), studies on personality (e.g., *big five, person trait, narciss*), culture (*cultur variat, cultur differ*), and intergroup processes (e.g., *outgroup*). Moreover, it contains references to recent popular themes, such as romantic relationships, well-being, life satisfaction (*romant relationship, romant partner, well be, life satisfact*), and some socially relevant issues, such as sexism and religion (e.g., *sexism, religi*). This cluster also includes method-related keywords, such as "implicit measures", "longitudinal studies", and "meta-analyses" (*implicit, longitudin, meta analysi*). Cluster F is split mainly into G (for a minor part) and I of cl-9, and into K, L, and M of cl-13 (Fig. 8). As already shown above, when increasing the capillarity level, more detailed results are achieved. In cl-9, cluster G mirrors an increasing pattern, but it culminates in the 2000s when it reaches a plateau, whereas cluster I shows a peak in the last years considered and contains keywords already pointed in the cl-6 context (e.g., *big five, narciss, person trait, romant relationship, life satisfact, well be, meta analysi, sexism, cultur variat*). Clusters of cl-13 offer further details by identifying three different patterns with increasing trends (cf. Appendix 3): L shares similar trend and content with cluster G of cl-9 (where the peak is only more pronounced at the beginning and then decreases slightly; cf. L, transitional between 'D' and 'F', in Fig. 9) and differentiates from K, which has a less pronounced peak and the frequency of its keywords does not decrease even in the most recent years (ibid., cf. K, pattern 'D/F'). Cluster M portrays a clearly increasing pattern since the 2000s (ibid, cf. M, nested into pattern 'F'), thus clearly highlighting what can be considered "hot topics" (or methods) of the very last years considered in this analysis, e.g., life satisfaction (*life satisfact*), meta-analysis (*meta analysi*), narcissism (*narciss*), and *sexism*.

Conclusions

This work aimed at reading the history of social psychology as mirrored by the titles of articles published in a mainstream journal. It is grounded in the assumption that the time series of keywords' occurrences are an effective way to trace the life cycle of the main contents of a journal and can highlight which were the core themes of a discipline in the past and today (in terms of methods, theories, and application domains). To represent and analyze the latent dynamics of the micro-histories of a large set of keywords, we used a FDA approach and a KBS that combines statistical learning with experts' knowledge. The flexibility of the procedure proposed in this article, which exploits both qualitative and quantitative information, represents a strength of the method.

A further aspect to be enhanced is the readability and interpretability of the results obtained. The method achieved interesting and useful results for an overall representation of the history of social psychology. Surely, for careful observers of the historical development of the discipline and for regular readers of the journal, most of these results do not come as a surprise. It is well known that some themes have fallen into disuse, others have grown over time, some have remained constantly present, and others have experienced ups and downs in terms of diffusion and popularity. However, it is worth remembering that, beyond common sense, being able to grasp phenomena, measure them, and effectively plot their diachronic development represents a step forward for the methods of digital history (and it is the true role of statistical learning).

Our process to reconstruct the life cycle of ideas in the field of social psychology led to clusters of keywords that have experienced a similar temporal evolution but could be ascribed to different topics. From this viewpoint, the method is markedly different from more traditional methods for TM whose primary objective is identifying latent topics by detecting recurrent words in documents. Temporal topic analysis, then, extends basic TM to address topic changes of a temporally evolving document corpus. The temporal dimension can enter either added in a refinement step (e.g., Griffiths & Steyvers, 2004) or included in the data representation (e.g., Blei & Lafferty, 2006; Roberts et al.,

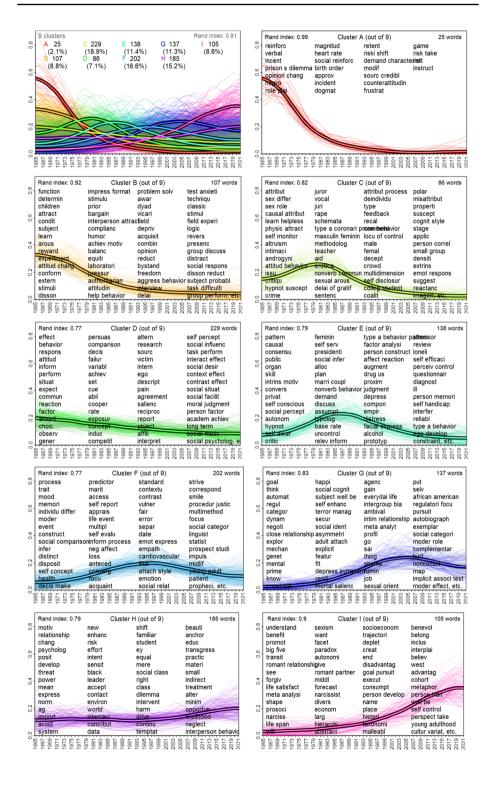
2016; Wang & McCallum, 2006). Differences between our KBS and TM approaches are noticeable: our approach leads to clusters representing latent dynamics (average trend of words sharing a similar temporal pattern) and that can be multi-topic (individual keywords or word subsets of the cluster can be ascribed to different ideas and topics); TM produces (soft) clusters representing topics (set of words semantically consistent with the drafting of a theme from being co-occurring in documents) and possibly reconstructs the temporal development of each topic (as a whole thus) either completely ignoring (standard TM) or sacrificing (temporal approach) the individual evolution of single words. In conclusion, our approach shares with a temporal TM similar aims to some extent, but is preferable when (key)words are themselves carriers of ideas and hence their own lifecycle is important per se and, in general, when topic categorization is in the end a superstructure more cumbersome than useful (in our opinion, the implementation of theoretical models still leads to limited results). TM tends to cage words in an architecture that is, if not static, however clumsily changing to grasp the individual destinies and changes of words. On this last regard, keywords which change their meaning or aspect over time and so cross different topics would likely be overlooked and missed by TM.

A noteworthy result of applying this method is the possibility of evincing, as a consequence of expert reading of the findings, historical issues (such as crises in the discipline or debates over the use of terms) beyond the life cycle of themes, methods, and processes (see Appendix 3). This method thus makes it possible to grasp important historical issues—even if they are marginal in the journal—thanks to the process of keywords selection (and normalization choice), favoring a more comprehensive reading of history.

The most challenging aspect of a statistical procedure that aims to identify clusters is to decide the number of groups (in our case, groups of keywords that experienced a similar temporal development in terms of presence, absence and frequency) without having any a priori information on the "appropriate" (true, best, expected or desirable) cluster number. In our procedure, the process to select the most appropriate number of clusters is highly articulated and based on pooling a plurality of criteria, but the decision was ultimately taken in agreement with the essential intervention of experts. The most interesting element of this work is that it manages to effectively show that, once sensible and well-founded clusters have been found, the choice between coarser—or finer—clustering solutions is only the level of detail: finer partitions detail the keywords' trajectories in more specific (but coherent) trends if compared with more general dynamics from which they derive. The method, with the addition of in-depth work on nested structures, also offers different levels of reading—finer and coarser—with a consistency that is not often found in cluster-based analyses. From a statistical learning point of view, these findings are crucial.

Appendix 1

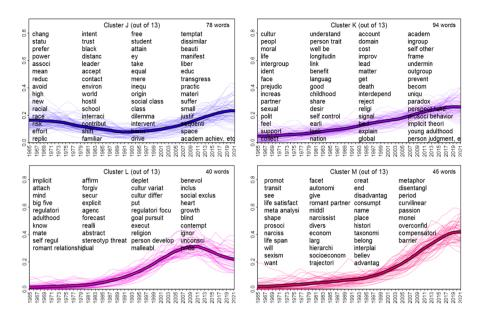
Clustering cl-9: all nine groups and individual clusters: most relevant keywords, keyword curves and cluster mean curve.



Appendix 2

Clustering cl-13: all 13 groups and individual clusters: most relevant keywords, keyword curves and cluster mean curve.

-								
1	3 clusters			partition 1			(out of 13)	60 words
°.	A 60 0 (4.9%)	78 G8 (6.4%) (7.3	9 J 40 3%) (3.3%)	M 45 (3.7%)	S condit	imit	heart rate	dogmat
-	😫 116 ໌ 🗧	104 H 1	26 <mark>K</mark> `78	. ,	experiment reinforc	vicari acquisit	social reinforc birth order	retent riski shift
	(9.6%)	(8.6%) (10.	4%) (6.4%)		attitud chang	incent	distract	demand characteris
0.6	(12.2%) (9 L 94 5%) (7.7%)		• verbal	prison s dilemma		anticipatori
	(12.2.0) ((12.070) (0.	(1.170)	LA	game	opinion chang reduct	approv chanc	retali locu
5					S- Clisson	instruct	isol	impos
°			K. XXAA		stimulu	freedom	film	amount
					prior interperson attea	aggress behavior chegro	rsocial respons incident	modif sourc credibl
2					S balanc	est anxieti	obes	forc complianc
		2000			equiti	role plai	subject probabl	altruist behavior
					attitudin	magnitud	attack	counterattitudin
8.	N @ F @ @ N 0	0 - 0 0 0 - 0	0000000000	N0-00000	o risk take	group discuss	CONCESS	
196	1967 1968 1973 1973 1975 1975	19/3 1987 1985 1985 1987 1989 1989	1990 1990 1990 2000 2000 2000 2000	2007 2019 2015 2015 2015 2015 2019 2019 2019	1965 1967 1969 1971 1973 1975 1975	1979 1981 1985 1985 1987 1989 1981	1990 1990 2000 2000 2000 2000	2007 2011 2013 2015 2015 2015 2015 2015
r								
8.0	function		(out of 13)	116 words	[®] attribut	Cluster C self disclosur	(out of 13)	78 words
°]	determin	exposur induc	recognit word	pressur authoritarian	o attribut	help behavior	properti suscept	rape emot respons
- 1	aggress	extern	discrep	frequenc	type	altruism	hypnot suscept	suggest
9.0	expect	complex	initi	symbol	feedback	speech	attribut process	schemata
°	children	stimuli fear	humor perceptu	problem solv awar	○ sex role recal	field	cognit style field experi	reactanc imageri
	task	involv	subsequ	awar interact effect	causal attribut /	colleg student phenomenon	crime	type a coronari pro
7	attract	impress format	punish	cognit disson	t comment	intimaci	person correl	masculin feminin
3	observ	intern	achiev motiv	disson reduct	locu of control	androgyni	densiti	attribut analysi
	success	ego descript	inconsist task perform	social situat social facilit	male learn helpless	attitud behavior	juror extrins	confront
8	learn	agreement	laboratori	task difficulti	decept	bystand	sever	methodolog
1	arous	bargain	aspect	group perform	crowd	polar	deindividu	sex type
	reward	complianc	Own	self attribut	multidimension	misattribut	vocat	sexual arous
gl	cooper	affili	extens	cross cultur studi, e	e physic attract	group size	juri	field studi, etc.
6	1975 1969 1973 1975 1975 1975	1979 1981 1985 1985 1987 1989 1981	1993 1997 1999 1999 1999 2003 2003	2007 2011 2015 2015 2015 2015 2019 2019 2019	1965 1965 1969 1975 1975 1975	1979 1981 1983 1985 1985 1989 1989	1985 1987 1989 1989 1989 1989 1989 1980 1980 1980	2007 2011 2015 2015 2015 2015 2015
_			(out of 13)	148 words	_		(out of 13)	104 words
8.0	effect	similar	set	defens	8 judgment	empir	self conscious	feminin
	behavior respons	factor anxieti	strategi hypothesi	research social interact	analysi stress	person percept distress	social percept autonom	stranger critiqu
	cognit	differenti	cue	social psycholog	dia manana a	organ	match	self serv
9.0	attitud	help	style	self percept	₀ depress ○ scale	facial express	stressor	questionnair
	inform	mediat	abil	social influenc		skill	hypnot	diagnost
					pattern		nyphot	
	theori	choic	attent	moral judgment	causal	intrins motiv	review	presidenti
4.0	perform	gener	attent rate	moral judgment effect of person	causal 文. dimens	intrins motiv procedur	review issu	presidenti masculin
0.4	perform evalu	gener persuas	attent rate concept	moral judgment effect of person social desir	tausal dimens explan	intrins motiv procedur alcohol	review issu loneli	presidenti masculin person memori
0.4	perform	gener	attent rate concept conceptu	moral judgment effect of person social desir small group	dimens explan consensu sex differ	intrins motiv procedur alcohol self monitor	review issu	presidenti masculin
0.2 0.4	perform evalu situat studi structur	gener persuas comparison decis failur	attent rate concept conceptu physic competit	moral judgment effect of person social desir small group person factor context effect	causal dimens explan consensu sex differ problem	intrins motiv procedur alcohol self monitor encod	review issu loneli self efficaci self awar social behavior	presidenti masculin person memori social infer self handicap alloc
0.2 0.4	perform evalu situat studi structur reaction	gener persuas comparison decis failur variabl	attent rate concept conceptu physic competit eharacterist	moral judgment effect of person social desir small group person factor	dimens explan consensu sex differ	intrins motiv procedur alcohol self monitor encod convers privat	review issu loneli self efficaci self awar social behavior critic	presidenti masculin person memori social infer self handicap alloc interfer
0.2	perform evalu situat studi structur reaction interact	gener persuas comparison decis failur variabl consist	attent rate concept conceptu physic competit sharacterist compet	moral judgment effect of person social desir small group person factor context effect contrast effect real life	causal dimens explan consensu sex differ problem public compon	intrins motiv procedur alcohol self monitor encod convers privat prototyp	review issu loneli self efficaci self awar social behavior critic perceiv control	presidenti masculin person memori social infer self handicap alloc interfer reliabl
0.0 0.2 0.4	perform evalu situat studi structur reaction interact belief	gener persuas comparison decis failur variabl consist achiev	attent rate concept physic competit competit compet altern	moral judgment effect of person social desir small group person factor context effect contrast effect real life social stereotyp, et	causal dimens explan consensu sex differ problem public cumpon self present	intrins motiv procedur alcohol self monitor encod convers privat prototyp intrins	review issu loneli self efficaci self awar self awar social behavior critte perceiv control- blame	presidenti masculin person memori social infer self handicap alloc interfer reliabl cognit process, etc
0.2	perform evalu situat studi structur reaction interact	gener persuas comparison decis failur variabl consist	attent rate concept conceptu physic competit sharacterist compet	moral judgment effect of person social desir small group person factor context effect contrast effect real life	causal dimens explan consensu sex differ problem public compon	intrins motiv procedur alcohol self monitor encod convers privat prototyp intrins	review issu loneli self efficaci self awar social behavior critic perceiv control	presidenti masculin person memori social infer self handicap alloc interfer reliabl
0.2	perform evalu situat studi structur reaction interact belief	gener persuas comparison decis failur variabi consist achiev £26	attent rate concept conceptu physic competit competit competit altern attern <u>attern</u>	moral judgment effect of person social desir small group person factor context effect contrast effect real He social stereotyp, et Lo & L & & & & & & & & & & & & & & & & &	causal dimens explan consensu sex differ problem public cumpon self present	intrins motiv procedur alcohol self monitor encod eonvers privat prototyp intrins	review issu loneli self efficaci self awar cotal behavior critte perceiv control- blame	presidenti masculin person memori social infer self handicap alloc interfer reliabi cognil process, etc 2000 H & 2000 H & 2000 Cognil process, etc 2000 H & 2000 H & 2000 Cognil process, etc
100 0.2	perform evalu situat studi structur reaction interact belief	gener persuas comparison decis failur variabi consist achiev £26	attent rate concept conceptu physic competit characterist compet altern attern couce of 13)	moral judgment effect of person social desir small group person factor contrast effect real life social stereotyp, et 10 8 9 8 8 8 8 8 89 words	causal dimens explan consensu sev differ public self present self present self present consensu self present self present consensu self present consensu con	intrins motiv procedur alcohol self monitor encod tonvers privat prototyp intrins Cluster G	review issu loneli self additer self awar social behavior critic perceiv control blame self & 600 00000000000000000000000000000000	presidenti masculin person memori social infer self handicap alloc interfer reliabl cognit process, etc
0.8 0.0 0.2	perform evalu situat studi structur reaction interact belief 246 00 24 00 00 000 00 00 00 00 000 00 00 00 00 00 00	gener persuas comparison decis failur variabl consist achiev Cluster F marit access	attent rate concept physic competit sharacterist compet altern compet altern compet competit sharacterist competit competit competit sharacterist competit competit competit sharacterist competit competit competit sharacterist competit competit sharacterist competit competit sharacterist competit altern competit competit competit competit competit sharacterist competit c	moral judgment effect of person social desir small group person factor contrast effect rear life social stereotyp, et 100 80 40 40 40 40 89 words attach style induct	causal dimens explan sex differ public set differ public set protein set firesent set foresent set foresent set foresent public set foresent set for	intrins motiv procedur alcohol self monitor encod privat prototyp intrins Cluster G control individu	review issu loneli self afficaci self awar critic perceiv control blame control control blame control control blame control control blame control control blame control control control blame control contro	presidenti masculin person memori social infer self handicap alloc cognit process, etc cognit process, etc 88 & 28 & 28 & 28 & 28 & 28 & 28 & 28 &
0.8 0.0 0.2	perform evalu situat studi structur reaction interact belief process trait mood	gener persuas comparison decis failur variabl consist achiev Cluster F marit access self report	attent rate concept physic competit sharacterist competit altern (out of 13) contextu contextu contextu	moral judgment effect of person social desir small group person factor contrast effect contrast effect contrast effect contrast effect contrast effect social stereotyp, et social stereotyp, et socia	causal dimens explan sex differ problem puble set of present set of present set of present set of present social group	intrins motiv procedur alcohol self monitor encod privat privat prototyp intrins Cluster C control individu differ	review issu ioneli self afraci self awar social behavior cnto blame perceiv control- blame s (out of 13) outcom adult need	presidenti masculin person memori social infer self handicap alloc self handicap alloc cognit process, etc cognit process, etc cognit process, etc discrimin impress examin
6 0.8 0.0 0.2	perform evalu situat studi reaction interact belief belief belief belief belief belief belief belief process trait mood	gener persuas comparison decis failur variabl consist achiev Cluster F marit access self report apprais	attent rate concept concept physic competit ebaracterist compet altern (out of 13) contextu contrast twin symptom	moral judgment effect of person social desir small group person factor context effect contrast effect contrast effect social stereotyp, et 89 words attach style induct emotion confirmatori	ausai dimens explan sex differ public set differ public set protein set protei	intrins motiv procedur alcohol self monitor encod privat prototyp intrins Cluster C control individu differ measur	review issu loneli self and self awar social behavior critic perceiv control blame 6 (out of 13) outcom adult need ag	presidenti masculin person memori social infer sell' handicap alloc interfer reliabi cognit process, etc cognit process, etc cognit process, etc cognit process, etc inpress examin domin
0.6 0.8 0.0 0.2	perform evalu situat studi reaction interact belief process trait process trait mood memori ndividu differ	gener persuas comparison decis falur variab consist achiev Cluster F marit access self report apprais life event	attent rate concept physic competit sharacterist competit altern (out of 13) contextu contextu contextu	moral judgment effect of person social desir small group person factor contrast effect contrast effect contrast effect contrast effect contrast effect contrast effect contrast effect contrast effect contrast effect social stereotyp, et g & & & & & & & & & & & & & & & & & & &	causal dimens explan sex differ problem puble set of present set of present set of present set of present social group	intrins motiv procedur alcohol self monitor encod privat privat privat get \$2 \$2 \$5 \$5 \$5 Cluster C control individu differ measur valu	review issu ioneli self afraci self awar social behavior cnto blame perceiv control- blame s (out of 13) outcom adult need	presidenti masculin person memori social infer self handicap alloc self handicap alloc cognit process, etc cognit process, etc cognit process, etc discrimin impress examin
0.6 0.8 0.0 0.2	perform evalu situat studi reaction interact belief to the table process trait mood memori individu differ cope assess	gener persuas comparison decis failur variab consist achiev cluster F marit access self report apprais life event social judgment empathi	attent rate conceptu physic competit eventuality competit altern altern (out of 13) contextu contrast twin symptom retriev fair separ	moral judgment effect of person social desir small group person factor context effect contrast effect contrast effect social stereostyp, ed 89 words attach style induct attach style emotion confirmatori ill group desis make social relat	causal explan consensu sex differ public public self prosent self prosent self prosent social group person social group trole model affect relationship	intrins motiv procedur alcohol self monitor encod privat prototyp intrins Cluster C control individu differ measur valu consequ develop	review issu loneli self atwar self attwar self at	presidenti masculin person memori sedi hindri sedi hindri alloci interfer sedinbi cognit process, ettr cognit process, ettr discrimin impress examin domin investig futur group member
14 0.6 0.8 10.0 0.2	perform evalu situat studi structur reaction interact belief t2268 bel	gener persuas comparison decis failur variabi consist achiev Cluster F marit access self report apprais life event social judgment event variabi self evalu	attent rate concept conceptu conceptu competit com	moral judgment effect of person social desir small group person factor context effect contrast effect contrast effect social stereotyp, et social stereotyp, et social stereotyp, et social states style attach style induct emotion group decis make social relat	causal explan consensu sex differ public public serif protent secial person social person social affect relationship elationship	intrins motiv procedur alcohol self monitor engod privat prototyp intrins Cluster C control individu differ measur valu consequ develop time	review issu loneli self afficaci self awar self afficaci self awar self afficaci self awar self afficaci self awar self afficaci self awar blame self afficaci self awar self afficaci self awar self amar self awar self amar self awar self amar self awar self awar self amar self awar self amar self amar sel	presidenti masculin person memori social infer self handicap alloc interfer reliabl cognit process, etc cognit process, etc discrimin imprensi interfers examin domin investig futur group member long term
0.4 0.6 0.8 0.6 0.2	perform evalu situat studi reaction interact belief free to the studies process trait mood memori assess event construct	gener persuas comparison decis fallur variabi consist achiev Cluster F marit access self report apprais life event social judgment empathi self evalu inform process	attent rate concept concept competit shara.terist competit altern contextu contrast win symptom retriev fair separ date emot express	moral judgment effect of person social desir small group person factor context effect contrast effect contrast effect social stereotyp, eff 20 to 100 to 200 9 words attach style induct group decis make social retar	causal causal causal explan consensu sex differ public public self present self present self present self present group person social group tels social group tels social	intrins motiv procedur alcohol self monitor encod privat prototyp intrins Cluster C control individu differ measur valu consequ develop time threat	review issu loneli self anvar self anvar sel	presidenti masculin person memori social infer self handicap alloc interfer estibil cognit process, etc discrimi impress examin domin investig futur group member long term interperson behavi
0.4 0.6 0.8 10.0 0.2	perform evalu situat studi structur reaction interact belief process trait mood memori individu differ cope assess event construct social support	gener persuas comparison decis failur vanabi consist achiev Cluster F marit access self report apprais life event social judgment empathi self evalu inform process neg affect	attent rate concept concept competit co	moral judgment effect of person social desir small group person factor context effect contrast effect contrast effect contrast effect social strengtyp, ed good to good the good strengtyp, ed good to good the good attach style attach style induct emotion confirmatori induct esocial relat strive correspond circumplex	Causal causal explan consensu sex differ puble puble serif present consensu serif present consensu serif present consensu serif present consensu serif present consensu social person social role relationship relationship test	intrins motiv procedur alcohol self monitor engod privat prototyp intrins Cluster C control individu differ measur valu consequ develop time threat	review issu loneli self afficaci self awar self afficaci self awar self afficaci self awar self afficaci self awar self afficaci self awar perceiv control blame second behavior control second behavior second behavior secon	presidenti masculin person memori social infer self handicap alloc interfer cognet process, ent cognet process, ent cognet process, ent discrimin impress examin domini group member futur group member biog term person blatavi
0.2 0.4 0.6 0.8 0.6 0.2	perform evalu situat situat structur reaction interact belief belief belief process trrait mood memori individu differ cope assess event social compariso infer	gener persuas comparison decis fallur vartabl consist acchiev Cluster F marit access self report apprais life event social judgment empathi self evalu inform process reg affect rioss	attent rate concept concept concept concept concept concept concept concept concept concept compet attent compet attent contast twin symptom retriev fair spar dete empath spar social brevess social brevess social brevess social brevest social brevest socia	moral judgment effect of person social desir small group person factor context effect contrast effect contrast effect contrast effect contrast effect contrast effect contrast effect social strenctyp, et judgment social strenctyp, et judgment soci	Causal causal explan consensu sex differ public consensu serif present consensu serif present consensu serif consensu serif consensu serif consensu serification	intrins motiv procedur alcohol self monitor encod privat prototyp intrins Cluster C control individu differ measur valu consequ develop time threat	review issu loneli self anvar self anvar sel	presidenti masculin person memori social infer self handicap alloc interfer estibil cognit process, etc discrimi impress examin domin investig futur group member long term interperson behavi
0.2 0.4 0.6 0.8 0.6 0.2	perform evalu situat situat situat situat process process process trait mood belief trait mood memori ndividu differ social social support social support social support	gener persuas comparison decis failur variabi consist acchiev consist acchiev could be appeared consist acchiev cluster F marit access self report apprais life event social judgment empathi mform process neg affect ricks optim, appreced	attent rate concept concept concept competint competint compatint compatint compatint compatint contrast twin separ date empetheses contrast twin separ date empetheses contrast twin contrast twin separ contrast contrast twin contrast twin contrast contrast twin contrast	moral judgment effect of person social desir small group person factor contrast effect contrast effect social strevent emotion continuator ill group decis make social relat strive controphere procedur justic model of person perceper percept	 causal explan causal explan consensu explan consensu ex differ problem problem set if present set is is social group model affect role model affect role preceiv other consenting 	Intris motiv procedur alcohol erocatur erocatur erocatur privat privat privat privat privat privat control undividu differ measur valu consequ develop time time confid time alcohol undividu consequ develop time confid c	review issu Joneli self atvar self atvar sel	presidenti masculin person memori sedi handicap altor fer reliabi cognit process, etc cognit process, etc cognit process, etc cognit process, etc cognit process, etc discrimi impress examin domin investig futur group member long term interper solutat social motiv trait infer readem perform
0.2 0.4 0.6 0.8 0.0 0.2	perform evalu situat studi studiu reaction interact belief process process ratio belief process ratio belief process ratio advised process sees social social social support social soci	gener persuas comparison decis falur varabit achiev Cluster F maiti accies self report apprais life even self evalu inform process neg affect rocoss self evalu	attent rate concept concept concept dearance server attent compet attent compet attent compet attent context c	moral judgment effect of person social desir small group person factor context effect contrast effect contrast effect contrast effect contrast effect contrast effect contrast effect social stereotyp, et al. (2000) 89 words attach style group decis make social relat strive group decis make social relat strive model of person techerson percep	Causal causal explan consensu sex differ puble puble self present social person social relationship relationship ercept	Intris motiv procedur alcohol encod encod encod encod privat privat privat privat privat privat privat privat privat control encod e	review issu Joneli self efficaci self favar self efficaci self avar croud behaviour parceix control- biane (out of 13) outcom aduit in enerd ag state state refer states states stat	presidenti masculin person memori social infer self handicap alloc interfer cegni process, etc cegni process, etc cegni process, etc discrimin impress examin domin imvestig futur group member long terrson behavin person stutues social motiv trati infer neatmo perform self protect
0.2 0.4 0.6 0.8 0.0 0.2	perform evalu situat studi <u>structure</u> reaction interact <u>belief</u> process raat mood process raat mood mood structure process state structure structure process state structure s	gener persuas comparison decis faitur variabil consist achiev consist achiev consist achiev consist achiev consist achiev consist achiev consist achiev consist achiev consist achiev consist achiev consist achiev consist achiev consist achiev consist achiev consist achiev consist achiev consist access self report apprais all consist access self report apprais self actur consist self actur consist self actur consist self actur consist self actur consist self actur consist con	attent rate concept concept decompeting attention attention attention contextual context	moral judgment effect of person social desir small group person factor context effect context effect social stereotyp, eff group decis make social relat strive model of person procedur justic model of person percept psychology effects social relat social relat strive model of person percept psychology effects	causal explan consensu explan consensu ex differ proceed explan consensu ex differ proceed explan ex	Intrise motiv procedur alcohol eself monitor eself monitor eself monitor prototyp prototyp intrise control differ measur valu develop consequ develop valid control develop de	review issu loneli self affacai self affacai select distinct	presidenti masculin person memori social infer self handicap alter fer reliabi to cognit process, etc cognit process, etc cognit process, etc cognit process, etc cognit process, etc discrimi impress examin domin investig futur group member long term interior situat social motiv trait infer sectamperform self protect factor structur, etc
0.2 0.4 0.6 0.8 0.0 0.2	perform evalu situat studi <u>structure</u> reaction interact <u>belief</u> process raat mood process raat mood mood structure process state structure structure process state structure s	gener persuas comparison decis faltur variabil consist achiev consist access self report apprais affect indos consist consist consist access self approit apprais affect consist c	attent rate concept concept concept dearance server attent compet attent compet attent compet attent context c	moral judgment effect of person social desir small group person factor context effect contrast effect contrast effect contrast effect contrast effect contrast effect contrast effect social stereotyp, et al. (2000) 89 words attach style group decis make social relat strive group decis make social relat strive model of person techerson percep	causal explan consensu explan consensu ex differ proceed explan consensu ex differ proceed explan ex	Intris motiv procedur alcohol encod encod encod encod privat privat privat privat privat privat privat privat privat control encod e	review issu Joneli self efficaci self favar self efficaci self avar croup perceiv control- biane (out of 13) outcom aduit in enerd ag state state refer state state refer states states	presidenti masculin person memori social infer self handicap interfer reliabi 157 words discrimin imvestig futur group member jottoperson behavi person situat social motiv trait infer sector structur, etc
0.2 0.4 0.6 0.8 0.0 0.2	perform evalu situat studi <u>structure</u> reaction interact <u>belief</u> process raat mood process raat mood mood structure process state structure structure process state structure s	gener persuas comparison decis fatur oschov sonadri access self report apprais self re	attent rate concept concept concept concept dear attent encept competities attent competities attent context c	moral judgment effect of person social desir small group person factor context effect contrast effect contrast effect contrast effect contrast effect contrast effect social stereotyp, et accial ster	causal explan consensu explan consensu ex differ proceed explan consensu ex differ proceed explan ex	Intris motiv procedur alcohol encod encod encod privat privat privat privat privat privat control control control control control control control control control develop threat control develop threat control develop develo	review issu loneli self atvar self atvar control control lotter control con	presidenti masculin person memori social infer self handicap alter fer reliabi to cognit process, etc cognit process, etc cognit process, etc cognit process, etc cognit process, etc discrimin investig futur group member long term inerson stituat social motiv trait infer nachem perform self protect factor structur, etc
0.8 0.0 0.2 0.4 0.6 0.8 0.0 0.2 0.2 0.2 0.2 0.2 0.2 0.2 0.2 0.2	perform evalu situat tructure reaction internet reaction process tratt opported tratter process tratt opported seese event social support social support social support social support social support self	gener persuas comparison decis fatur variabit decis social decis social decis set report apprais set report social uppraise set report set report standard set	attent rate concept concept concept dear activit dear act	moral judgment effect of person social desir small group person factor context effect contrast effect contrast effect contrast effect contrast effect contrast effect social strenctyp, et group decis make social relat group decis make social relat social relat social relat social relative procedur justic contramoti effect social relative social role, etc.	scausal causal explan explan sex differ public consensu ser differ public consensu ser differ public composition social person social of person social affect relationship relat tentienco percept experi tentienco social of the experi test streecty of streecty	Intria motiv procedur alcohol erord erord erord privat privat privat privat privat privat control control control control control control control control deneipo dene	review issu Joneli self efficaci self foraci self avar controller perceiv control- blame (out of 13) outcom aduit need ag system controller blass (out of 13) outcom aduit integr blass select distinct (out of 13) outcom aduit integr blass select distinct (out of 13)	presidenti masculin person memori social infer self handicap alloc interfer estabal cognit process, ett estabal tooses, ett estabal 157 words discrimin impress examin domin interperson behavi person situat social motiv trait infer factor structur, etc 2000 2000 2000 2000 2000 2000 2000 200
0.8 1965 0.0 0.2 0.4 0.6 0.8 1965 0.0 0.2	perform evalu situat studi structur reaction interact belief belief belief process rrat mood process rrat mood ndividu differ cope sasess social compariso inferact social support social differ social support social socia	gener persuas comparison decis faitur variabil consisti achiev ac	attent rate concept bysis concept competition description competition description competition description description description (out of 13) contextu separa data emot experi line control description descriptio	moral judgment. effect of person social desir small group person factor context effect contrast effect contrast effect social streetoryn, ef social str	 causal causal explan causal explan consensu explan consensu explan proble proble	Intrins motiv procedur alcohol ercodur active protection protectio	review iissu loneli self affacai self affacai state ag state state ag state ag state state ag state state state stateg state stateg state stateg state	presidenti masculin person memori social infer self handicap alloc reliabi cognit process, erri cognit process, erri cognit process, erri cognit process, erri morress discrimin investig futur group member long term interperson behavin person stuat social rotur self protect factor structur, etc shame shame
0.8 1965 0.0 0.2 0.4 0.6 0.8 0.0 0.2 0.2	perform evalu situat tructure reaction interact process table process table process table process table process table to the table to tabl	gener persuas comparison decis fatur warabit consist agrand decis fatur warabit consist agrand decis solitation consist agrand decis solitation consist agrand decis solitation consist agrand solitation consist agrand decis solitation consist agrand solitation soli	attent rate concept concept concept concept dear attern compet attern compet attern compet attern context cont	moral judgment effect of person social desir small group person factor context effect contrast effect contrast effect contrast effect contrast effect contrast effect social stereotyp, et accial ster	causal causal dimens explan consensu sex differ public public public public procession sectification stereotyp goal automation automation	Intria motiv procedur alcohol encod encod encod encod encod privat privat privat privat privat privat control control control control control control develop there develop there encod evelop control control encod develop there encod evelop there encod control control control control control control there encod evelop encod evelop enc	review see fifticaci self efficaci self efficience sel	presidenti masculin person memori social infer self handicap interfer reliabi 157 words discrimin impress examin domin imvestig tradup member long term interperson behavi person situat social motiv tradi infer sediem geform self protect tradi infer sediem geform self protect tradi infer sediem geform self protect 179 words
6 0.8 1965 0.0 0.2 0.4 0.6 0.8 0.0 0.2 0.2	perform evalu situat studi structur reaction interact belief beli	gener persuas comparison decis faitur variabil consist achiev achiev achiev achiev achiev achiev achiev achiev access self report apprais life event apprais self valu protoces and achiev self valu protoces and achiev access self report apprais optim consist inform process optim construction optim	attent rate concept concept bysic concept base concept base concept concept base concept base concept base concept base concept context contex	moral judgment effect of person social desir small group person factor contrast effect contrast effect social states of the social states of the social states of the social states of the social states of the induct on economic states of the induct on economic states of the social relat strive correspond correspond correspond correspond correspond correspond correspond strive correspond strive correspond strive correspond strive correspond correspond strive correspond strive correspond strive correspond correspond strive strive s	scausal causal explan explan sex differ public public person social person social person social person social pole pole test infect relationship perceiv person social pole test infect relationship perceiv person social pole test infect relationship perceiv sesses sesses social perceiv social perceiv social perceiv social social perceiv social	Intrins motiv procedur alcohol ercodur ercodur ercodur ercodur ercodur privat p	review iissu loneli self affacei self affacei self affacei self affacei self affacei self affacei lone of the self affacei (out of 13) outcom adu adu adu adu adu adu adu adu adu adu	presidenti masculin person memori self handicap alloc realization cognit process, entr cognit process, entr cognit process, entr cognit process, entr cognit process, entr cognit process, entr cognit process, entr interpress examin interpresson behavio futur group member long term futur group member long term social motiv trait infer entrait infer for foreit factor structur, etc shame sexual orient central
0.6 0.8 1965 0.0 0.2 0.4 0.5 0.8 0.0 0.2	perform evalu situat tructure reaction interact process table process table process table process table process table to the table to tablet to table to tab	gener persuas comparison decis fatur warabit consist agrand decis fatur warabit consist agrand decis solitation consist agrand decis solitation consist agrand decis solitation consist agrand solitation consist agrand decis solitation consist agrand solitation soli	attent rate concept concept concept concept dear attern compet attern compet attern compet attern context cont	moral judgment, effect of person social desir small group person factor context effect realized social stereotyp, eff social relat social relat social relat social of person correspond circumplex procedur justic model of person social of person social stereotyp, eff social relat social relation social social social social social social social relation social social social social social social socia	 causal causal causal causal consensu explan <	Intrins motiv procedur alcohol protochyp prototyp prototyp prototyp prototyp mittins Cluster C control develop wala consequ develop dure orient agrees autor data dure supprototyp alcohol develop dure supprototyp alcohol develop dure supprototyp alcohol develop dure supprototyp alcohol develop dure supprototyp alcohol dure dure dure supprototyp alcohol dure dure dure dure dure dure dure dure	review see fifficaci self efficaci self efficience self effi	presidenti masculin person memori social infer self handicap interfer reliabi 157 words discrimin impress examin domin imvestig tradup member long term interperson behavi person situat social mortiv tradi infer sector behavi person situat sector behavi person behavi person situat sector behavi person situat sector person behavi person behavi person behavi person behavi person behavi person behavi person behavi person behavi person behavi set person behavi person behavi pers
0.6 0.8 1965 0.0 0.2 0.4 0.6 0.8 0.0 0.2	perform evalu situat studi structure reaction interact process abelief process rat modof process rat modof modof seess seess seess seess seess seess seess seess seef see see	gener persuas comparison decis falur variabil consist active variabil active consist active consist active consist active accessor accesso	attent rate concept physic concept attent attent attent context attent attent context attent context attent context vin separ attent context vin separ attent attent attent context vin separ attent attent attent context vin separ attent attent at	moral judgment, effect of person social desir small group person factor contrast effect contrast effect contrast effect contrast effect contrast effect contrast effect contrast effect contrast effect contrast effect contrast effect social stereotyp, ef 99 words attach style induct emotion continuator ill group decis make social relat strike model of person procedur justic model of person social stereotyp, eff social relat strike social relat strike social relat strike social relat strike social relat strike social relat social relat strike social relat social relat strike social relat strike social relat strike social relat social relat strike social relat social relation social relation social relation social relation social relation social relation social relation social social social social social social social social social social social social social social social social social social	 causal causal explan causal explan consensu explan consensu consensent consensent consensent consensent consensent consensent consensent consensent consensent consent consen consent <liconsent< li=""> consen<</liconsent<>	Intrins motiv procedur alcohol gerild alcohol gerild alcohol geril	review review issu loneli self attaci self attaci self attaci self attaci self attaci self attaci self attaci self behavior self behavior self behavior self behavior self behavior self behavior self behavior self behavior state adult adult state correl state select distinct (out of 13) strateg bias select distinct (out of 13) strateg bias bias select distinct fund in second fund state bias select distinct fund in second fund stateg bias	presidenti masculin person memori sedi handicap social infer sedi handicap ulter fer reliabi to sedi to se se se social process, etc cognit process, etc cognit process, etc cognit process, etc discrimin investig futur group member long term futur group member long term social motiv trait infer sectam protect factor structur, etc shame experienti setwiti bereav
0.4 0.6 0.8 1966 0.0 0.2 0.4 0.5 0.8 0.0 0.2 0.2	perform evalu situat thruchur received process rrait process rrait process rrait process rrait seed concept seven	gener persuas comparison decis fature achieve	attent rate concept concept concept data data (cut of 13) context cont	moral judgment effect of person social desir small group person factor contrast effect contrast effect contrast effect social strengthy, ed social strengthy, ed social strengthy, ed social strengthy, ed social strengthy, ed social relat strengthy, ed social relat strive correspond corremplex social relat social relation social relati	causal causal dimens explan consensu sex differ public public public person social affect relationship relationship relationship relationship relationship experiment social group social relationship relationship relationship relationship recept stereotyp goal stereotyp again regoil close relationship regoil close relationship regoil close relationship regoil close relationship	Intrins motiv procedur alcohol encoder protectur protect	review issu loneli self efficaci self afficaci self afficaci self afficaci self afficaci self afficaci self afficaci self afficaci self afficaci (out of 13) outcom acut bias state natur correl creativ bias select distinct tratege bias select distinct fundamente (out of 13) outcom acut mean acut correl creativ bias select distinct fundamente (out of 13) tratege bias select distinct fundamente	presidenti masculin person memori social infer self handicap alloc interfor cognit process, ere discrimin impress discrimin impress discrimin impress discrimin investig futur group member long term interperson behavit social motiv trait infer readme geforme factor structur, etc shame shame rumin orienter self volces factor structur, etc shame shame experienti selv bereav african american
0.4 0.5 0.8 1965 0.0 0.2 0.4 0.6 0.8 0.0 0.2	perform evalu situat studi <u>structure</u> reaction interact process reaction process rat media differ cope sector sec	gener gener persuas comparison decis faltur variabil consist active variabil active consist active consist active consist active access self report access self report access access self report access access self report access acce	attent rate concept physic concept attent attent concept attent attent attent concept attent attent attent context via separation context	moral judgment. effect of person social desir small group person factor contrast effect contrast effect contrast effect social stereotyp, ef- social stereotyp, ef- social stereotyp, ef- group decis make social relat strive confirmatori ili group decis make social relat strive social relat strive social relat strive social relat strive social relat strive social relat strive social relat strive social relat strive social relat social relat strive social relat social relat strive social relat social relat	 causal causal causal causal consensu explan consensu explan public public public public public public public public prosont social group model affect relationship relationship percont cuttage percept cost stereotyp goal regul 	Intrins motiv procedur alcohol procedur alcohol prototyp prototyp intrins Cluster G control differ measur valu consequ develop times untrins self enhanc terror mang augress augress authattach featur	review review issu loneli self atraci self atraci self atraci self atraci self atraci self atraci perceiv contret. blame accession outcom adult outcom adult reed adult anatur correl outcom adult adult anatur correl outcom adult	presidenti masculin person memori social infer self handicap allor for reliabi cognit process, etc cognit process, etc cognit process, etc cognit process, etc cognit process, etc cognit process, etc discrimin investig futur group member long term interperson behavi interperson behavi interperson behavi interperson behavi interperson behavi sectam protect factor structur, etc shame central sectam perform setal orient sectam perform setal orient sectam perform setal orient bereav all orient sectam perform setal orient sectam perform sectam pe
0.4 0.6 0.8 1965 0.0 0.2 0.4 0.6 0.8 0.0 0.2 0.2	perform evalu situat thrustine reaction process rrait mod memori seess event social supports onstruct seef concess event social supports onstruct seef steem predictor seef steem process set sees event seef concess set set predictor set set set process set	gener persuas comparison decis fatur access sortiation access sort	attent rate concept concept concept bysic concept that concept concept attern (out of 13) context contrast twin separ context contrast twin separ cardiovasolia- emot expres emot expres emot expres emot expres make (out of 13) contrast twin separ cardiovasolia- emot expres emot expres emot expres make make atternet cardiovasolia- ment expres emot expres make make cardiovasolia- ment expres make atternet cardiovasolia- ment expres emot expres make atternet cardiovasolia- ment expres emot expres make atternet cardiovasolia- ment expres emot expres make atternet cardiovasolia- ment make emot expres emot expres emot expres make atternet cardiovasolia- ment make emot expres emot expres e	moral judgment. effect of person social desir small group person factor context effect contrast effect social strengtyp, ed social strengtyp, ed social strengtyp, ed social strengtyp, ed social relation induct emotion oroup decis make social relation strive correspond circumplex social relation social relati	causal causal dimens explan consensu sex differ public public public public procent tast procept tast presport tast </td <td>Intria motiv procedur alcohol errord protectur protectur protectur protectur protectur protectur protectur protectur protectur individu differ measur consecu develop time consecu develop time consecu develop time treat consecu develop time treat consecu develop time treat consecu develop time treat consecu develop time treat consecu develop time treat consecu develop time treat consecu develop time treat consecu develop time treat consecu develop time treat consecu develop time consecu develop time consecu develop time consecu develop time consecu develop time consecu develop time consecu develop time consecu develop time consecu develop time consecu develop time consecu develop time consecu develop time consecu develop time consecu develop time consecu develop time consecu develop time consecu develop time terror manag suppress consecu develop terror fit develop terror fit develop time consecu develop terror fit develop terror fit develop time treat fit develop time treat fit fit develop time treat fit develop time treat fit develop time treat fit develop time fit develop time treat fit develop time time time treat fit develop time time time time time time time time</td> <td>review issu issu loneli self efficaci self avar of the self efficaci self avar of the self efficaci self avar of the self self of the self self of the self self of the self self of the self self self self self self outcom self self outcom self out</td> <td>presidenti masculin person memori social infer self handicap alloc interfer cognit process, ere cognit pro</td>	Intria motiv procedur alcohol errord protectur protectur protectur protectur protectur protectur protectur protectur protectur individu differ measur consecu develop time consecu develop time consecu develop time treat consecu develop time treat consecu develop time treat consecu develop time treat consecu develop time treat consecu develop time treat consecu develop time treat consecu develop time treat consecu develop time treat consecu develop time treat consecu develop time consecu develop time consecu develop time consecu develop time consecu develop time consecu develop time consecu develop time consecu develop time consecu develop time consecu develop time consecu develop time consecu develop time consecu develop time consecu develop time consecu develop time consecu develop time consecu develop time terror manag suppress consecu develop terror fit develop terror fit develop time consecu develop terror fit develop terror fit develop time treat fit develop time treat fit fit develop time treat fit develop time treat fit develop time treat fit develop time fit develop time treat fit develop time time time treat fit develop time time time time time time time time	review issu issu loneli self efficaci self avar of the self efficaci self avar of the self efficaci self avar of the self self of the self self of the self self of the self self of the self self self self self self outcom self self outcom self out	presidenti masculin person memori social infer self handicap alloc interfer cognit process, ere cognit pro
1 0.4 0.6 0.8 1965 0.0 0.2 0.4 0.6 0.8 0.0 0.2 0.2	perform evalu situat studi <u>structure</u> reaction interact process raat mood process raat mood process raat mood second sec	gener gener persuas comparison decis faltur variabil consist active variabil active variabil consist active variabil access self report apprais self report apprais self report apprais self report apprais self report self r	attent rate concept physic concept attent attent concept attent attent attent concept attent attent attent context via separation context	moral judgment. effect of person social desir small group person factor context effect contrast effect contrast effect emotion continue termination attach size size at the social stereotyp, eff social stereotyp, eff social stereotyp, eff emotion continuation group desis make social relat strive correspond circumplex social relat strive social relat strive social relat strive social relat strive social relat strive social relat social relat strive social relat social relat strive social relat social social social social social soci	 causal causal causal causal consensu explan consensu explan poble person person poble proje model affect poble poble poble proje proj	Intrins motiv procedur alcohol procedur alcohol prototyp prototyp intrins Cluster G control differ measur valu consequ develop times untrins self enhanc terror mang augress augress authattach featur	review review issu loneli self atraci self atraci self atraci self atraci self atraci self atraci perceiv contret. blame accession outcom adult outcom adult reed adult anatur correl outcom adult adult anatur correl outcom adult	presidenti masculin person memori social infer self handicap allor for reliabi (cognit process, etc.) (cognit proc
	perform evalu situat studi structur reaction interact process abelief process arrat mood process arrat mood process arrat mood social comparios social support social support social support social support social support social support self motive emotive emotive emotive emotive emotive self social support social support social support social support social support self social support self social support self social support	gener gener persuas comparison decis failur Cluster F marit access self report apprais self report apprais life eventionent self evalu- lifor eventionent courser option self evalu- lifor eventionent courser option self evalu- adolese bases access adolese bases adolese bases accuraci import hought	attent rate concept concept description concept description description concept description description concept description de	moral judgment, effect of person social desir small group person factor context effect contrast effect contrast effect context effect contrast effect emotion context effect emotion context effect context effect context effect context effect context effect context effect emotion context effect emotion em	 causal causal causal causal consensu explan consensu explan public public person person person model aroup model percent percent<td>Intrins motiv procedur alcohol ercodur alcohol ercodur</td><td>review issu loneli self affacai self affacai self affacai self affacai self affacai self affacai self affacai self affacai self affacai self affacai adult need ag state ag state ag state correativ correativ correativ select distinct (out of 13) distinct adult integroups select distinct threarch wergdai life egocentr threarch wergen life egocentr threarch meta analyti post affect post post post post post post post post</td><td>presidenti masculin person memori social infer self handicap alloc reliabi comment comment self pandicap alloc reliabi comment comment comment self pandicap alloc reliabi comment comment self pandicap alloc reliabi comment person self protect factor structur, etc shame serio person self protect factor structur, etc sentral seriorito self protect factor structur, etc shame seriorito self protect factor structur, etc shame serioritotur, etc shame serioritotur self protect factor structur, etc shame serioritotur self protect factor structur, etc shame serioritotur self protect factor structur, etc shame self incan american self incan american self incan allocap fical allocap fical allocap self protect factor structur, etc self incan allocap self protect factor structur, etc self incan american self incan american self incan allocap fical allocap fical allocap self incan allocap</td>	Intrins motiv procedur alcohol ercodur alcohol ercodur	review issu loneli self affacai self affacai self affacai self affacai self affacai self affacai self affacai self affacai self affacai self affacai adult need ag state ag state ag state correativ correativ correativ select distinct (out of 13) distinct adult integroups select distinct threarch wergdai life egocentr threarch wergen life egocentr threarch meta analyti post affect post post post post post post post post	presidenti masculin person memori social infer self handicap alloc reliabi comment comment self pandicap alloc reliabi comment comment comment self pandicap alloc reliabi comment comment self pandicap alloc reliabi comment person self protect factor structur, etc shame serio person self protect factor structur, etc sentral seriorito self protect factor structur, etc shame seriorito self protect factor structur, etc shame serioritotur, etc shame serioritotur self protect factor structur, etc shame serioritotur self protect factor structur, etc shame serioritotur self protect factor structur, etc shame self incan american self incan american self incan allocap fical allocap fical allocap self protect factor structur, etc self incan allocap self protect factor structur, etc self incan american self incan american self incan allocap fical allocap fical allocap self incan allocap
02 04 0.6 0.8 1965 0 02 04 0.6 0.8 1965 0 02	perform evalu situat studi structure reaction interact process belief process statistics process statistics process statistics process statistics process statistics social support social	gener persuas comparison decis failur warabit consisti apprais de de de de de de consisti apprais de de de de de consisti apprais de d	attent rate concept concept physic competing competing competing competing contextu	moral judgment, effect of person social desir small group person factor context effect realized in the social sectory of the social group decis make social relat social relation social relation soc	causal causal dimens explan consensu sex differ public public consensu set fifter public public public set fifter public person social group etalationship relationship relationship relationship respective stereotyp goal automat experiment close relationship regular nertal perceiv stereotyp goal automat experiment close relationship regular nertal perceiv stereotyp goal automat experiment close relationship regular nertal perceiv scose relationship regular scose relationship regular scose relationship regular scose relationship perina perina	Intris motiv procedur alcohol group alcohol group alcohol	review issu lonell self aroad self aro	presidenti masculin person memori social infer self handicap social infer reliabi uter fer reliabi self andicap self handicap self handicap self handicap self handicap self handicap self handicap self handicap self handicap self handicap self protect factor structur, etc. Self and self handicap self protect factor structur, etc. Self handicap self protect factor structur, etc. Self handicap self andicap self andicap s
02 04 0.6 0.8 1965 0 02 04 0.6 0.8 1965 0 02	perform evalu situat toucher process trait obelief process trait obelief process trait obelief process trait obelief seese trait obelief seese trait obelief seese trait see trait seese t	gener persuas comparison decis faitur decis achiev consolid active self report access self report access self report apprais life event social judgment empathin uncess social judgment empathin terest consolid access self report apprais life event social judgment empathin uncess report converg standard econverg econve	attent rate concept concept concept concept attaction concept	moral judgment. effect of person social desir small group person factor context effect contrast effect contrast effect social stereotyp, eff social relat strive social relat social relat soc	 causal causal explan causal explan causal explan consensu explan consensu explan consensu explan consensu explan consensu explan consensu explan consensu explan consensu explan consensu explan consensu group consensu group consensu group consensu group consensu group consensu group consensu explan consensu consensensensensensensensensensense	Intrins motiv procedur alcohol ercodur alcohol ercodur	review review issu loneli self attraci self attraci self attraci self attraci and person self attraci self attraci self attraci self attraci adult need adult need adult reed adult reed adult reed adult state parter select (out of 13) outcome adult reed reed red r	presidenti masculin person memori social infer self handicap alloc reliabi control and and and and control and and and control and and control and and inference and and inference and and inference and and inference and and and and and person status social motiv social motiv social motiv social motiv social motiv social motiv social motiv social motiv social motiv social motiv self protect factor structur, etc.
0.2 0.4 0.6 0.8 1965 0.0 0.2 0.4 0.6 0.8 0.0 0.2 0.2	perform evalu situat toucher process trait obelief process trait obelief process trait obelief process trait obelief seese trait obelief seese trait obelief seese trait see trait seese t	gener persuas comparison decis failur warabit consisti apprais de de de de de de consisti apprais de de de de de consisti apprais de d	attent rate concept concept physic competing competing competing competing contextu	moral judgment. effect of person social desir small group person factor context effect contrast effect contrast effect social stereotyp, eff social relat strive social relat social relat soc	 causal causal causal causal consensu explan consensu explan public public person person person model aroup model percent percent<td>Intrins motiv procedur alcohol ercodur alcohol ercodur</td><td>review issu lonell self aroad self aro</td><td>presidenti masculin person memori social infer self handicap alloc reliabi control and and and and control and and and control and and control and and inference and and inference and and inference and and inference and and and and and person status social motiv social motiv social motiv social motiv social motiv social motiv social motiv social motiv social motiv social motiv self protect factor structur, etc.</td>	Intrins motiv procedur alcohol ercodur alcohol ercodur	review issu lonell self aroad self aro	presidenti masculin person memori social infer self handicap alloc reliabi control and and and and control and and and control and and control and and inference and and inference and and inference and and inference and and and and and person status social motiv social motiv social motiv social motiv social motiv social motiv social motiv social motiv social motiv social motiv self protect factor structur, etc.



Appendix 3

Reconstruction of the history of social psychology from the JPSP.

Chronology	Trend	Pattern	Cl-6	Cl-9	Cl-13	Themes, methods and processes	Examples of key- words
Late 1960s	Steeply decreas- ing	ʻA'	A	Α, Β	A	Neo-behaviorism, social influence, group decision processes, attitude and opinion change, game theories, communication (source cred- ibility)	CONDIT, conform, attitude chang, opinion chang, reinforc, social reinforce, game, prison s dillemma group discuss, source credibility
	Decreasing	ʻA/B'	A, B	В	В	Aggression, cognitive dis- sonance theory, obedience to authority, impression formation	Aggress, cognit diss, disson reduc, authoritarian, impress formation

Chronology	Trend	Pattern	Cl-6	Cl-9	Cl-13	Themes, methods and processes	Examples of key- words
70 s-80 s	Stable till mid-'80 then decreasing	[•] В'	B, E	D	D	Attitude and behavior, moral judgment, general words referring to methods	Effect, behavior, attitude, persua- sion, variabl, hypothesi, mediat, moral judgment,
	Peak in the end'70 s– early'80 s	'Β'	В	С	С	Causal attribu- tion, locus of control, altru- ism and helping behavior, sexual/physi- cal attraction, sex role, field experiments	Causal attribut, locu of control, sex, physic attract, altruism, bystand, male, field experi, field studi, sexual arous
'80 s–'90 s	Peaked in the'80 s	ʻC'	C	Ε	Е	Self awarness, self efficacy, questionnaire, addiction	Self conscious, self awar, self efficacy, drug us, question- naire, scale, alchool
	Peaked in the'90 s	ʻC/D'	C, D	E, F	F	Mood, emotion, personality (and its measure- ment), social comparison	Mood, emotion, neg affect, emot express, empath trait, social com- parison, model of person, inventori, self report
2000s	Culminant 2000 then stable	'D'	D	H, G, F	Н	Self, motivation, gender	Self, motiv, emot, women, gender, gender differ
	markedly culmi- nant 2000	ʻD'	D	G, F	Ι	Social cognition, stereotype, ter- ror management theory, close relationship, construal level theory, social identity theory	Stereotyp, close relationship, con- strual, social cog- nit, terror manag, social ident, intergroup bia, social categori
evergreen	stable	Έ'	C, E	Η	G	Study conduction (experiment, correlation), groups, percep- tion, individual difference, con- flict, interper- sonal behavior	Group, individu, dif- fer, conflict, correl, group member, interperson behav- iour, interperson
	u shape	ʻE'	Ε	D, H	J	Inequality, power, racism, inter- group contact, replication crisis/crises of social psychol- ogy	Power, social class, racial, race, interraci, black, contact, student, academic achiev,

Chronology	Trend	Pattern	Cl-6	Cl-9	Cl-13	Themes, methods and processes	Examples of key- words
2000s— onwards	increasing from 2000 with a peak in 2010	'D/F'	F	G, I	L	Implicit, big five, romantic relation- ship, cultural differences, regulatory focus theory, religion	Implicit, romant relationship, explicit, culture variat, culture differ, regulatori focu, religion
	increasing from 2000	'D/F'	F	G, H, I	К	Intergroup processes, well being, longitu- dinal studies, death	Intergroup, prejudic, well be, longitu- din, death, ingroup
	steeply increas- ing from 2000	'F'	F	Ι	М	Life satisfaction, meta-analysis, narcissism, sexism	Narciss meta analysi life satisfact, sexism

Funding Open access funding provided by Università degli Studi di Roma La Sapienza within the CRUI-CARE Agreement. This work was financially supported by Università degli Studi di Padova (Grant No. CPDA145940).

Open Access This article is licensed under a Creative Commons Attribution 4.0 International License, which permits use, sharing, adaptation, distribution and reproduction in any medium or format, as long as you give appropriate credit to the original author(s) and the source, provide a link to the Creative Commons licence, and indicate if changes were made. The images or other third party material in this article are included in the article's Creative Commons licence, unless indicated otherwise in a credit line to the material. If material is not included in the article's Creative Commons licence and your intended use is not permitted by statutory regulation or exceeds the permitted use, you will need to obtain permission directly from the copyright holder. To view a copy of this licence, visit http://creativecommons.org/licenses/by/4.0/.

References

- Apfelbaum, E. (1992). Some teachings from the history of social psychology. Canadian Psychology/psychologie Canadienne, 33(3), 529–539. https://doi.org/10.1037/h0078726
- Baumeister, R. F., & Vohs, K. D. (2007). Encyclopedia of Social Psychology. Sage.
- Blei, D. M., Lafferty, J. D. (2006). Dynamic topic models. Proceedings of the 23rd International Conference on Machine Learning, Pittsburgh, PA, USA. pp 113–120
- Blei, D. M., Ng, A. Y., & Jordan, M. (2003). Latent dirichlet allocation. The Journal of Machine Learning Research, 3, 993–1022. https://doi.org/10.5555/944919.944937
- Bolasco, S. (2013). L'analisi automatica dei testi: fare ricerca con il text mining [Automatic Text Analysis: Conducting Research with Text Mining.] Roma: Carocci.
- Burman, J. T. (2018). Through the looking-glass: PsycINFO as an historical archive of trends in psychology. *History of Psychology*, 21(4), 302–333. https://doi.org/10.1037/hop0000082
- Christie, R. (1965). Some implications of research trends in social psychology. In O. Klineberg & R. Christie (Eds.), *Perspectives in social psychology* (pp. 141–152). Holt, Rinehart, & Winston.
- Cohen, D. J., Frisch, M., Gallagher, P., Mintz, S., Sword, K., Taylor, A. M., & Turkel, W. J. (2008). Interchange: The promise of digital history. *The Journal of American History*, 95(2), 452–491. https://doi. org/10.2307/25095630
- Cretchley, J., Rooney, D., & Gallois, C. (2010). Mapping a 40-year history with leximancer: Themes and concepts in the journal of cross-cultural psychology. *Journal of Cross-Cultural Psychology*, 41(3), 318–328. https://doi.org/10.1177/0022022110366105

- Danziger, K. (1995). Neither science nor history? Psychological Inquiry, 6(2), 115–117. https://doi.org/10. 1207/s15327965pli0602_2
- De Bellis, N. (2009). *Bibliometrics and citation analysis: from the science citation index to cybermetrics*. Scarecrow press.
- Desgraupes, B. (2018). clusterCrit: Clustering Indices. R package version 1.2.8. https://CRAN.R-project. org/package=clusterCrit
- Diamond, S. S., & Morton, D. R. (1978). Empirical landmarks in social psychology. Personality and Social Psychology Bulletin, 4(2), 217–221. https://doi.org/10.1177/014616727800400208
- Doise, W. (1980). Levels of explanation in the European Journal of Social Psychology. European Journal of Social Psychology, 10(3), 213–231. https://doi.org/10.1002/ejsp.2420100302
- Erikson, M. G., & Erlandson, P. (2014). A taxonomy of motives to cite. Social Studies of Science, 44(4), 625–637. https://doi.org/10.1177/0306312714522871
- Fisch, R., & Daniel, H. D. (1982). Research and publication trends in experimental social psychology: 1971–1980—A thematic analysis of the journal of experimental social psychology, the European journal of social psychology, and the Zeifschrift für Soziaipsychologie. *European Journal of Social Psychology*, 12(4), 395–412. https://doi.org/10.1002/ejsp.2420120406
- Flis, I., & van Eck, N. J. (2017). Framing psychology as a discipline (1950–1999): A large-scale term cooccurrence analysis of scientific literature in psychology. *History of Psychology*. https://doi.org/10. 1037/hop0000067
- Foster, I., Ghani, R., Jarmin, R. S., Kreuter, F., & Lane, J. (Eds.). (2021). Big data and social science: Data science methods and tools for research and practice. CRC Press.
- Fox Lee, S. (2016). Digital methods for the history of psychology: Introduction and resources. *History of Psychology*, 19(1), 72. https://doi.org/10.1037/h0101509
- Fried, S. B., Gumpper, D. C., & Allen, J. C. (1973). Ten years of social psychology: Is there a growing commitment to field research? *American Psychologist*, 28(2), 155. https://doi.org/10.1037/h0034202
- Genolini, C., Alacoque, X., Sentenac, M., & Arnaud, C. (2015). kml and kml3d: R packages to cluster longitudinal data. *Journal of Statistical Software*, 65(4), 1–34. https://doi.org/10.18637/jss.v065.i04
- Gergen, K. J. (1973). Social psychology as history. Journal of Personality and Social Psychology, 26(2), 309. https://doi.org/10.1037/h0034436
- Gilbert, G. N. (1977). Referencing as persuasion. Social Studies of Science, 7(1), 113-122.
- Graumann, C. F. (1988). Introduction to a history of social psychology. In M. Hewstone, W. Stroebe, J.-P. Codol, & G. M. Stephenson (Eds.), *Introduction to Social Psychology* (pp. 3–19). Basil Blackwell.
- Green, C. D., Feinerer, I., & Burman, J. T. (2013). Beyond the schools of psychology 1: A digital analysis of psychological review, 1894–1903. *Journal of the History of the Behavioral Sciences*, 49(2), 167–189. https://doi.org/10.1002/jhbs.21592
- Griffiths, T., & Steyvers, M. (2004). Finding scientific topics. Proceedings of the National Academy of Sciences U S A, 101(suppl.1), 5228–5235.
- Guérin-Pace, F., Saint-Julien, T., & Lau-Bignon, A. W. (2012). The words of L'Espace géographique: A lexical analysis of the titles and keywords from 1972 to 2010. L'espace Géographique, 41(1), 4–31. https://doi.org/10.3917/eg.411.0004
- Harré, R., & Secord, P. F. (1972). The explanation of social behaviour. Basil Blackwell.
- Harrod, W. J., Welch, B. K., & Kushkowski, J. D. (2009). Thirty-one years of group research in Social Psychology Quarterly (1975–2005). *Current Research in Social Psychology*, 14(6), 75–103.
- Haslam, N., & Kashima, Y. (2010). The rise and rise of social psychology in Asia: A bibliometric analysis. Asian Journal of Social Psychology, 13(3), 202–207. https://doi.org/10.1111/j.1467-839X.2010. 01320.x
- Hastie, T., Tibshirani, R., & Friedman, J. (2009). The elements of statistical learning. Springer.
- Heath, L. (2015). Triangulation: methodology. In L. Heath (Ed.), International Encyclopedia of the Social & Behavioral Sciences (2nd ed., pp. 639–644). Elsevier.
- Higbee, K. L., Lott, W. J., & Graves, J. P. (1976). Experimentation and college students in social psychology research. *Personality and Social Psychology Bulletin*, 2(3), 239–241. https://doi.org/10.1177/01461 6727600200306
- Higbee, K. L., & Wells, M. G. (1972). Some research trends in social psychology during the 1960s. American Psychologist, 27(10), 963. https://doi.org/10.1037/h0033453
- Hilgard, E. R., Leary, D. E., & McGuire, G. R. (1991). The history of psychology: A survey and critical assessment. Annual Review of Psychology, 42(1), 79–107. https://doi.org/10.1146/annurev.ps. 42.020191.000455
- Jacques, J., & Preda, C. (2014). Functional data clustering: A survey. Advances in Data Analysis and Classification, 8(3), 231–255. https://doi.org/10.1007/s11634-013-0158-y

- Lee, T. C. M. (2003). Smoothing parameter selection for smoothing splines: A simulation study. Computational Statistics and Data Analysis, 42, 139–148. https://doi.org/10.1016/S0167-9473(02) 00159-7
- Lebart, L., Salem, A., & Berry, L. (1998). Exploring textual data. Netherlands: Springer. https://doi.org/10. 1007/978-94-017-1525-6
- Livingstone, D. N. (2003). Putting science in its place: Geographies of scientific knowledge. University of Chicago Press.
- Lubek, I. (1993). Social psychology textbooks: An historical and social psychological analysis of conceptual filtering, consensus formation, career gatekeeping and conservativism in science. In H. J. Stam, W. Thorngate, L. P. Mos, & B. Kaplan (Eds.), *Recent Trends in Theoretical Psychology* (pp. 359–378). Springer.
- Manstead, A. S., Hewstone, M. E., Fiske, S. T., Hogg, M. A., Reis, H. T., & Semin, G. R. (1995). The blackwell encyclopedia of social psychology. Blackwell Publishers.
- Mark, M. M., Cook, T. D., & Diamond, S. S. (1976). Fourteen years of social psychology: A growing commitment to field experimentation. *Personality and Social Psychology Bulletin*, 2(2), 154–157. https://doi.org/10.1037/0003-066X.33.1.30
- McGuire, W. J. (1973). The yin and yang of progress in social psychology: Seven koan. Journal of Personality and Social Psychology, 26(3), 446–456. https://doi.org/10.1037/h0034345
- Moretti, F. (2005). Graphs, Maps Trees: Abstract Models for a Literary History. Lonon Verso.
- Moretti, F. (2013). Distant Reading. Lonon Verso.
- Mülberger, A. (2018). When and why did psychologists start to worry about replication? Paper Presented at the Annual Meeting of the European Society for the History of the Human Sciences, Groningen (NL).
- Pavone, P. (2018). Automatic multiword identification in a specialist corpus. In A. Tuzzi (Ed.), Tracing the Life-Cycle of Ideas in the Humanities and Social Sciences (pp. 151–166). Springer.
- Pettit, M. (2016). Historical time in the age of big data: Cultural psychology, historical change, and the Google Books Ngram Viewer. *History of Psychology*, 19, 141–153. https://doi.org/10.1037/hop00 00023
- Porter, M. F. (1980). An algorithm for suffix stripping. *Program*, 14(3), 130–137. https://doi.org/10. 1108/eb046814
- Quiñones-Vidal, E., Loźpez-García, J. J., Peñaranda-Ortega, M., & Tortosa-Gil, F. (2004). The nature of social and personality psychology as reflected in JPSP, 1965–2000. *Journal of Personality and Social Psychology*, 86(3), 435. https://doi.org/10.1037/0022-3514.86.3.435
- Ramsay, J. O., Graves, S., & Hooker, G. (2020). *fda: Functional Data Analysis*. R package version 5.1.5.1. https://CRAN.R-project.org/package=fda
- Ramsay, J. O., & Silverman, B. W. (2005). Functional data analysis. Springer.
- Rand, W. M. (1971). Objective criteria for the evaluation of clustering methods. Journal of the American Statistical Association, 66(336), 846–850. https://doi.org/10.2307/2284239
- R Core Team (2022). R: A language and environment for statistical computing. R Foundation for Statistical Computing, Vienna, Austria. https://www.R-project.org/
- Reinert, M. (1983). Une methode de classification descendante hierarchique: application a l'analyse lexicale par contexte. Les Cahiers De L'analyse Des Données, 8(2), 187–198.
- Rizzoli, V. (2018). Histories of social psychology in europe and north america, as seen from research topics in two key journals. In A. Tuzzi (Ed.), *Tracing the Life-Cycle of Ideas in the Humanities and Social Sciences* (pp. 65–86). Springer.
- Rizzoli, V., Castro, P., Tuzzi, A., & Contarello, A. (2019). Probing the history of social psychology, exploring diversity and views of the social: Publication trends in the European Journal of Social Psychology from 1971 to 2016. European Journal of Social Psychology, 49(4), 671–687. https:// doi.org/10.1002/ejsp.2528
- Roberts, M. E., Steward, B. M., & Airoldi, E. M. (2016). A model of text for experimentation in the social sciences. *Journal of the American Statistical Association*, 111(515), 988–1003.
- Sánchez-Berriel, I., Suárez, O. S., Rodríguez, V. G., & Aguiar, J. P. (2018). Network analysis techniques applied to dictionaries for identifying semantics in lexical spanish collocations. In P. Cantos-Gómez & M. Almela-Sánchez (Eds.), *Lexical Collocation Analysis: Advances and Applications* (pp. 39–57). Springer.
- Sbalchiero, S. (2018). Topic detection. A statistical model and a quali-quantitative method. In A. Tuzzi (Ed.), *Tracing the Life-Cycle of Ideas in the Humanities and Social Sciences* (pp. 189–210). Springer.

Sijtsma, K., & van der Ark, A. L. (2020). Measurement Models for Psychological Attributes. CRC Press.

Smoke, K. L. (1935). The present status of social psychology in America. *Psychological Review*, 42(6), 537–543. https://doi.org/10.1037/h0058585

- Spini, D., Elcheroth, G., & Figini, D. (2009). Is there space for time in social psychology publications? A content analysis across five journals. *Journal of Community & Applied Social Psychology*, 19(3), 165–181. https://doi.org/10.1002/casp.991
- Stam, H. J. (2018). Once more with feeling: The eternal recurrence of the reproducibility crisis in psychology. Paper presented at the Annual Meeting of the European Society for the History of the Human Sciences, Groningen (NL).
- Svensson, P. (2010). The landscape of digital humanities. Digital Humanities Quarterly, 4(1), 1-33.
- Tesser A. (Ed.). (1991). Editorial. Journal of Personality and Social Psychology, 61(3), 349–350. https:// doi.org/10.1037/h0092816
- Trevisani, M. (2018). Functional data analysis and knowledge-based systems. In A. Tuzzi (Ed.), Tracing the Life-Cycle of Ideas in the Humanities and Social Sciences (pp. 167–187). Springer. https://doi.org/10. 1007/978-3-319-97064-6_9
- Trevisani, M., & Tuzzi, A. (2018a). Learning the evolution of disciplines from scientific literature: A functional clustering approach to normalized keyword count trajectories. *Knowledge-Based Systems*, 146, 129–141. https://doi.org/10.1016/j.knosys.2018.01.035
- Trevisani, M., & Tuzzi, A. (2018b). The recent history of statistics: comparing temporal patterns of word clusters. In A. Tuzzi (Ed.), *Tracing the Life-Cycle of Ideas in the Humanities and Social Sciences* (pp. 105–129). Springer. https://doi.org/10.1007/978-3-319-97064-6_6
- Tuzzi, A. (2003). L'analisi del Contenuto: Introduzione ai Metodi a alle Tecniche di Ricerca. Carrocci.
- Tuzzi, A. (2018a). Tracing the Life-Cycle of Ideas in the Humanities and Social Sciences. Springer. https:// doi.org/10.1007/978-3-319-97064-6
- Tuzzi, A. (2018b). Introduction tracing the history of a discipline through quantitative and qualitative analyses of scientific literature. In A. Tuzzi (Ed.), *Tracing the Life-Cycle of Ideas in the Humanities and Social Sciences* (pp. 1–22). Springer. https://doi.org/10.1007/978-3-319-97064-6_1
- Vala, J., Lima, M. L., & Caetano, A. (1996). Mapping European social psychology: Co-word analysis of the communications at the 10th General Meeting of the EAESP. *European Journal of Social Psychology*, 26(5), 845–850. https://doi.org/10.1002/(SICI)1099-0992(199609)26:5%3c845::AID-EJSP785%3e3.0. CO;2-9
- van Leeuwen, T. (2013). Publication trends in social psychology journals: a long-term bibliometric analysis. *European Journal of Social Psychology*, 43(1), 9–11. https://doi.org/10.1002/ejsp.1933
- Walesiak, M., & Dudek, A. (2020). The choice of variable normalization method in cluster analysis. In K. S. Soliman (Ed.), *Education Excellence and Innovation Management: A 2025 Vision to Sustain Economic Development During Global Challenges* (pp. 325–340). International Business Information Management A ssociation.
- Wang, X., McCallum, A. (2006). Topics over time: a non-Markov continuous-time model of topical trends. Proceedings of the 12th ACM SIGKDD international conference on Knowledge discovery and data mining, Philadelphia, PA, USA. pp 424–433