Cosmogenic ²²Na, ⁷Be and terrestrial ¹³⁷Cs, ⁴⁰K radionuclides in ground level air samples collected weekly in Kraków (Poland) over years 2003–2006

Sylwia Błażej · Jerzy W. Mietelski

Received: 22 August 2013/Published online: 9 March 2014 © The Author(s) 2014. This article is published with open access at Springerlink.com

Abstract A low background gamma spectrometer with an Etruscan, 2500 years old lead shield and a muon veto detector were applied to study ²²Na and ⁷Be activity concentration in ground level air aerosol samples collected weekly over the years 2003-2006 in Kraków. Each sample was formed with ca 100 000 m³ of passed air, collected with two parallel ASS-500 high volume air samplers. The results for ⁴⁰K and ¹³⁷Cs are also presented for reference and comparison. Presented frequency distributions for activity concentration and correlation between the obtained results are discussed. The activity concentration results confirmed seasonal variation of activity to be different for all the investigated radionuclides. Moreover, the seasonal variation in nucleus activity ratio was also noticed for ²²Na and ⁷Be. Cosmogenic radionuclides being mainly of stratospheric origin, are subsequently attached to fine aerosols, via which they are transported to the ground level air. The mean aerosol transport time within the troposphere was estimated as equal to 7.5 days on average, reaching even 50 days in warm seasons. Limitations of the applied model were identified.

Keywords Cosmogenic radionuclides \cdot Radioactivity of air \cdot ²²Na \cdot ⁷Be \cdot ¹³⁷Cs \cdot ⁴⁰K \cdot Aerosol retention time \cdot Low background gamma spectrometry

S. Błażej · J. W. Mietelski (🖂)

Introduction

The cosmogenic radionuclides present in the Earth's atmosphere are produced mainly by secondary cosmic rays in the stratosphere or troposphere, with the relative volume of about 2/3 and 1/3, respectively [1]. The maximum production rate is noticeable at the altitude of approximately 20 km [2, 3]. Spallation reactions caused by high-energy particles on oxygen, argon or nitrogen atoms are one of the important processes [4]. For example, ⁷Be, one of the most active cosmogenic radionuclides, can origin from several nuclear $^{14}N(p,2\alpha)^7Be$, $^{16}O(p,^{10}B)^7Be$, processes such as: $^{14}N(n, {}^{8}Li)^{7}Be \text{ or } {}^{16}O(n, {}^{10}Be)^{7}Be [1, 5].$ The second cosmogenic nuclide studied here, ²²Na, is formed mainly in spallation of argon nuclei by a secondary cosmic ray neutron [4]. ⁷Be decays ($T_{1/2} = 53.3$ days) by electron capture to stable ⁷Li emitting gamma radiation of 477.6 keV and a monoenergetic neutrino. ²²Na decays ($T_{1/2} = 2.602$ years) by a beta plus process to ²²Ne emitting a photon of 1,274.53 keV, a positron and a neutrino. Both nuclides were also formed due to thermonuclear explosions in the atmosphere [6] conducted in the cold war era. Relatively short half-life times of the nuclides made their current activity levels no longer affected by nuclear tests. The production rate is mostly affected by the solar activity with a reverse proportional relation, i.e. the higher solar activity, the lower production rate. Numerous studies [7-14] have reported the relation between ⁷Be activity and the solar cycle. However, the most detailed study was recently published as two papers [5, 15]. Such a reverse proportionality to the solar activity results from additional screening of the Earth's atmosphere with the magnetic field generated by charged particles from the solar wind trapped in the magnetosphere (so called Forbush effect). The Sun's activity is basically multi-cyclic, with the main cycle of 11 years. Many parameters

The Henryk Niewodniczański Institute of Nuclear Physics PAN, Radzikowskiego 152, 31-342 Kraków, Poland e-mail: jerzy.mietelski@ifj.edu.pl

characterize the Sun activity: one of such is called the Wolf number and it is a normalized number of black spots on the Sun. Due to the relationship between cosmogenic radionuclides production and the Earth's magnetosphere, a dependence of production rate of such radionuclides on the geomagnetic latitude is observed. A high production rate at high latitudes drops low close to the magnetic equator. Generated nuclides are attached to fine aerosols present at high altitudes and transported along to the ground level air [16]. The effectiveness of such a transport process depends on many factors; in the temperate climate zone one of the most important ones is the temperature gradient in the troposphere, which governs the air convection. This vertical movement of air masses is much more intense in warm seasons than in the cold ones. The resulting seasonal variation of ⁷Be is a well known phenomenon [17-19]. The typical ground air activity concentration for ⁷Be corresponds to few mBq/m³, whereas the activity concentration for ²²Na falls below 1 μ Bg/m³. This explains why ⁷Be activity concentration in air happens to be the subject to numerous reports, which it is not the case for ²²Na [20]. Contemporary detection of ²²Na faces difficulties. Still, both ⁷Be and ²²Na used to be applied in modelling the transport of aerosols from the stratosphere to the ground level air [4, 21, 22] as an alternative to more typical usage of ⁷Be and ²¹⁰Pb [23, 24]. Recently, the progress on low-background gamma spectrometry achieved mostly due to application of anticoincidence active shields or digital coincidence systems, resulted in the "renaissance" of new studies on ²²Na [15, 25, 26].

Many atmospheric processes affect radionuclides concentration in air. A number of studies reported the relationship between the precipitation yield and the level of the observed activity of cosmogenic radionuclides. Rain effectively cleans the air from aerosols, hence from cosmogenic radionuclides. In general, the observed level of cosmogenic radionuclides, based mainly on 'Be studies, depends also on the exchange of air between the stratosphere and troposphere, particularly including springtime injections of the stratospheric air into the troposphere [1, 14, 27-31]. Apart from this depends on the vertical thermal movements velocity in the troposphere governed by temperature distribution [32], the precipitation rates [7, 9, 15, 33-37], horizontal atmospheric movements of air masses from lower to higher latitudes [1, 22, 32] and the atmospheric diffusion [38]. All the processes contribute to seasonal changes in 'Be concentrations in ground level air [9, 39], which sometimes "mask" the solar cycle dependence [12, 40]. In Europe springtime increase of ⁷Be concentration in air is typical. In Japan, however, it seems to be accompanied by a similar increase in autumn [41, 42] or even winter [43], that have never been observed in Europe. The paper [46] provided an explanation to the peculiarity of Japanese ⁷Be observation [41–45] as resulting from the influence of very cold air blown from Siberia in winters, which clashes with much warmer air masses coming from the Pacific Ocean.

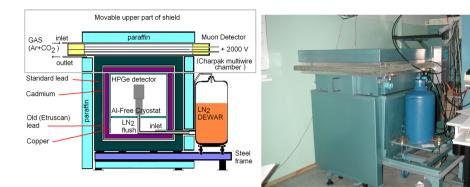
The model proposed in [4] used both ⁷Be and ²²Na to determine the mean time for the retention of aerosols in the troposphere. One of the goals of our study was to adopt this model to the European data to check its applicability to other areas. We aimed at checking weekly the regularity in ⁷Be and ²²Na behaviour reported in our previous study for half-a-year samples [19], and we also wished to demonstrate our capability to determine ²²Na activities on the levels falling below 1 μ Bq/m³, as we apply the spectrometer with a cosmic muons veto detector and 2,500 years old lead in shield. Apart from cosmogenic radionuclides, the activity concentration of two terrestrial nuclides, namely ¹³⁷Cs (anthropogenic) and ⁴⁰K were measured to find similarities and differences with the cosmogenic nuclides. The study was conducted as a PhD project whose selected main findings are presented here.

Method

Samples

Samples of ground level air aerosols were collected over the years 2003-2006 at the premises of our Institute in Kraków (Southern Poland, 50.08°N, 19.92°E, 240 m a.s.l.) with two high volume aerosol sampling stations produced by CLOR (Polish Central Laboratory for Radiation Protection), Warsaw, type ASS-500. The nominal airflow rate for both ASS-500 is 500 m³/h. [47]. They use Petryanov FPP-1.5-1.5 filters. The ASS-500 is a typical aerosol sampler used presently at 12 locations in Poland for routine air radioactivity monitoring. The monitoring network works on weekly basis, collecting aerosols from 50 000 to 80 000 m³ of air on a single ASS-500 filter. Our two air samplers are not identical. The filter dimensions of the older model are $0.57 \text{ m} \times 0.45 \text{ m}$, while the other square filter is 0.45 m by 0.45 m [19]. The exposed filters (with the supporting cloth removed) are pressed to 4-5 mm high pellets with a 51 mm diameter. In routine monitoring such filter pellets undergo a whole day measurement with a typical low background germanium gamma spectrometer equipped in a 10 cm lead with copper and cadmium linings, providing a minimum detectable activity for 22 Na of about 0.7 μ Bq/m³. This enables us to detect ²²Na in some single filters only during warm seasons, i.e. spring or summer. Here we applied a double filter pellet 51 mm in diameter but about 10 mm high. Each examined sample contained aerosols from about 100,000-150,000 m³ of air.

Fig. 1 The scheme of the shield (*left*) and the view of ultra low background gamma spectrometer (*right*) applied in our measurements [49]



Measurement system

An ultra low-background homemade gamma spectrometric system (Fig. 1) was arranged for the measurements [48, 49]. It comprised about a 25 % efficiency HPGe detector situated in a stainless steel and a copper U-type aluminium free cryostat, with a carbon composite endcup top window and a shield made of (from inside to outside): 1 cm electrolytic copper, 5 cm Etruscan, 2,500 years old lead, 2 mm cadmium, a standard 10 cm lead and the 10 cm outer steel containers filled with paraffin. An active shield made of a multiwire proportional chamber, served as muon veto detector. 0.44 pulses/second are recorded in the spectrum range from 40 keV to 3 MeV [49]. It was calibrated with a widely available mix multi-gamma source produced by Polatom, Świerk (SZN-3) in a form of a single pressed filter 51 mm in diameter, and about 5 mm high. A trick was performed to circumvent production of a dedicated calibration source. The calibration curve was calculated from the data obtained by adding two calibration source spectra, corresponding to two measurements-one in a standard geometry, and another one performed within the same time but with a plain pressed filter used as a separator. Obviously, while calibrating the spectra were added, time retained, and activity was doubled.

Each sample, i.e. a double filter exposed for a week, was measured for 7 days. The measurement was performed at least 1 month after collecting the aerosol in order to reduce unsupported activity of short lived radon (222 Rn, 220 Rn) progenies, leaving only in both U and Th series supported component for short lived isotopes. A sample spectrum compared to background is presented in Fig. 2. Please note that 40 K peak is not visible in the presented background, hence 22 Na peak is practically undisturbed by Compton edge from 40 K peak.

The minimum detectable activity (using the standard Currie formula, [51]) for ²²Na was reduced from about 0.7 μ Bq/m³ in a routine monitoring regime (i.e. a single filter, 1 day measurement, a standard low background spectrometer) by almost an order of magnitude, and fell to

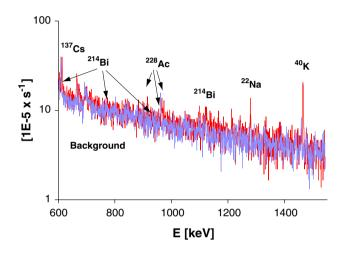


Fig. 2 A part of gamma ray spectrum for air filter sample No 38, 2004 (*red*) compared with the spectrometer background (*blue*). (Color figure online)

about 0.1 μ Bq/m³ for our set-up (a double filter, an ultra low level spectrometer, 7 days measurements).

Quality assurance

The presented measurements were collected over a period of 4 years. A standard source, i.e. ¹³⁷Cs and ⁶⁰Co, was measured to check stability of the detector efficiency calibration over the time, randomly at first, later regularly once a week, between each of the two measurements. The calibration was also positively double-checked by comparing ⁴⁰K, ⁷Be and ¹³⁷Cs results from the double filter set with the results for the same radionuclides from a routine measurement of a single filter. While conducting the measurements reported here, our laboratory participated in intercalibration runs in the field of gamma spectrometry organized by the IAEA, IRMM and Polish National Atomic Agency, PAA; the results were approved. Soon after finishing the measurements, i.e. since 2008, the laboratory was granted Polish accreditation for gamma spectrometric measurements (ISO 17025).

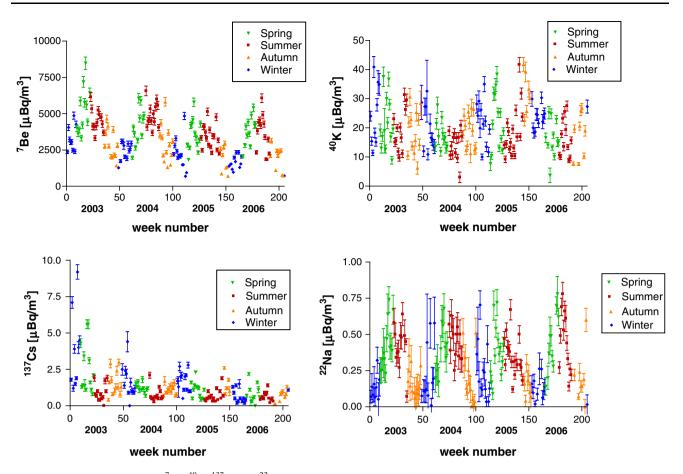


Fig. 3 Activity concentration of ⁷Be, ⁴⁰K, ¹³⁷Cs and ²²Na in ground level air in Kraków in Jan 2013–Dec 2006 for weekly-collected aerosols samples. Conventional four seasons (spring, summer, autumn and winter) are marked with *different symbols*

Applied model for aerosol time retention

The model for mean aerosol retention time proposed in paper [4] is described with the Eq. 1:

$$R_{\rm a} = \frac{P_{\rm Be}(1 - \exp(-\lambda_{\rm Be}T_{\rm s}))\exp(-\lambda_{\rm Be}T_{\rm t})}{P_{\rm Na}(1 - \exp(-\lambda_{\rm Na}T_{\rm s}))\exp(-\lambda_{\rm Na}T_{\rm t})}$$
(1)

where $R_{\rm a}$ —⁷Be to ²²Na activity concentration ratio observed in ground air; *P*—production rate in the stratosphere, index denotes the radionuclides, ⁷Be or ²²Na, assumed $P_{\rm Be}/P_{\rm Na}$ was equal to 1.1×10^3 ; λ -decay constant, indexes as above; $T_{\rm t}$ —mean time of aerosol retention in the troposphere (unknown—estimated from the model), $T_{\rm s}$ —mean time of aerosol retention in the stratosphere (20 days assumed following the original paper [4])

The model concept can be explained as follows. In the stratosphere aerosols are marked with two isotopes of different half-life time, which start to act as a clock. Given their mean activity ratio on the ground level (R_a), with an assumed retention time in the stratosphere and the

Table 1 Mean and median activity concentrations for ⁷Be, ²²Na, ¹³⁷Cs and ⁴⁰K in ground level air in Kraków, for four seasons over years 2003–2006 [μ Bq/m³]

	Spring	Summer	Autumn	Winter
⁷ Be				
Mean	4,058	4,024	2,482	2,280
Median	4,050	4,087	2,379	2,155
²² Na				
Mean	0.41	0.41	0.16	0.18
Median	0.39	0.40	0.14	0.13
¹³⁷ Cs				
Mean	1.44	0.73	1.23	1.80
Median	1.15	0.56	1.08	1.32
⁴⁰ K				
Mean	19.5	17.1	22.1	23.6
Median	17.0	16.5	21.8	23.0

production rate, the retention time in the troposphere can be obtained by fitting. Recently, this model was applied for initial studies by another Polish team [24].

Results

Activity concentration

The results for activity concentration of ⁷Be and ²²Na, as well as ¹³⁷Cs and ⁴⁰K in the ground level air in Kraków (Southern Poland) obtained weekly over the years 2003–2006 are presented in Fig. 3. All results display seasonal variations. To analyse such a seasonal regularity over the years, the results of each year were divided into "spring" i.e. mid-March, April, May, mid-June (weeks 10–22 of each year), "summer", i.e. mid-June, July, August, mid-September (weeks 23–35), "autumn" i.e. mid-September, October, November, mid-December (weeks 36–48), and finally "winter" i.e. mid-December, January, February, mid-March (weeks 49–9 of the following year). The mean and median values for activity concentration for all those four seasons of the studied radionuclides are presented in Table 1.

For ⁷Be a large periodic spread was observed. Spring 2003 started with the activity concentration of 3,313 μ Bq/m³ and rose up suddenly to 8,470 μ Bq/m³. Over summer the concentration decreased from 6,140 to 3,307 μ Bq/m³. Autumn showed further decrease to the level of 1,420 μ Bq/m³. The lowest concentration of 1,270 μ Bq/m³ was recorded for one winter week of 2003. A similar scheme has been found to repeat for the following years. Surprisingly apart from such a periodic structure, a tendency of slight decrease in time is also observable, which was rather unexpected, since solar activity kept decreasing over these years: the Wolf number (or Annual Sunspot number) decreased from about 60 in 2003 to below 20 in 2006 [5].

The activity concentration of 40 K in air filters also revealed some seasonal structure. The arithmetic mean was equal to 19.7 μ Bq/m³, with the minimum at 3.0 μ Bq/m³ and maximum at 40.8 μ Bq/m³. The lowest values were observed in summer. The main source of 40 K is re-suspension of soil particles [50]. This might explain why at summer time, with high vegetation, 40 K levels are low. High winter levels might come from the local emission burning wood, biomass and coal for heating [50, 52].

Activity concentration of ¹³⁷Cs in ground level air (Fig. 3) also displays a kind of cyclic structure with minima in late spring-early summer when high vegetation reduced resuspension. Maxima are observed in winters. It suggests that local resuspension cannot be the dominant effect, as Polish winters are characterised with snow covering lands and frozen soil, hence a direct aeolian erosion resulting in high resuspension is very unlikely. However, other local emissions—wood and biomass related burning seems to be responsible for such winter enhancement of ¹³⁷Cs [52] concentration in air. The highest activity concentration of this isotope was recorded in 2003, mean

activity for winter was equal to $3.90 \ \mu\text{Bq/m}^3$, ranging from 1.20 to $9.20 \ \mu\text{Bq/m}^3$, which decreased later in spring to a mean of $2.52 \ \mu\text{Bq/m}^3$ with respective ranges from 0.80 to $5.60 \ \mu\text{Bq/m}^3$. Summer mean was equal to $0.98 \ \mu\text{Bq/m}^3$ and it ranged from 0.40 to $1.90 \ \mu\text{Bq/m}^3$, while autumn mean was higher again and ranged between 0.4 and $2.5 \ \mu\text{Bq/m}^3$.

The activity concentrations for ²²Na have maxima in warm seasons, reaching 0.75 μ Bq/m³ whereas minima close to 0.1 μ Bq/m³ fall within cold seasons. The recorded values correspond with the results reported for a similar period in Switzerland [15] and Finland [26]. The activity concentration determined for other radionuclides were found also comparable to the literature data.

The frequency distributions over all seasons for ⁷Be activity concentration in ground level air in Kraków is bimodal, with median or mean values close to 4,000 μ Bq/m³ for spring and summer, whereas for autumn and winter to about 2,300 μ Bq/m³. Frequency distributions for ²²Na in ground level air also show at least bimodal distribution. Despite a bit unclear shape, due to relatively large uncertainties, the means are close to medians and both are more than twice higher for warm seasons (spring, summer) than for the cold ones (autumn, winter). On the contrary to both cosmogenic radionuclides the frequency distribution of

Table 2 Squared Pearson correlation factors (r^2 —first number in each cell) and significance levels (p, second number in cells) for the observed ground level activity concentration in given seasons

	⁷ Be	⁴⁰ K	¹³⁷ Cs	²² Na
Spring (a	$r^{2}; p)$			
⁷ Be	1	0.245; 0.0005	0.246; 0.0005	0.49; <0.0001
⁴⁰ K		1	0.192; 0.0004	0.154; 0.007
¹³⁷ Cs			1	0.029; 0.246
²² Na				1
Summer	$(r^{2}; p)$			
⁷ Be	1	0.028; 0.352	0.215; 0.0004	0.43; <0.0001
⁴⁰ K		1	0.374; <0.0001	0.003; 0.712
¹³⁷ Cs			1	0.072; 0.400
²² Na				1
Autumn	$(r^2; p)$			
⁷ Be	1	0.053; 0.097	0.018; 0.516	0.30; 0.0022
⁴⁰ K		1	0.346; 0.0010	0.018; 0.549
¹³⁷ Cs			1	0.004; 0.222
²² Na				1
Winter ($r^{2}; p)$			
⁷ Be	1	0.115; 0.020	0.117; 0.022	0.12; 0.022
⁴⁰ K		1	0.0613; 0.0933	0.066; 0.086
¹³⁷ Cs			1	0.033; 0.222
²² Na				1
·				

For clarity reasons only half of the table is presented

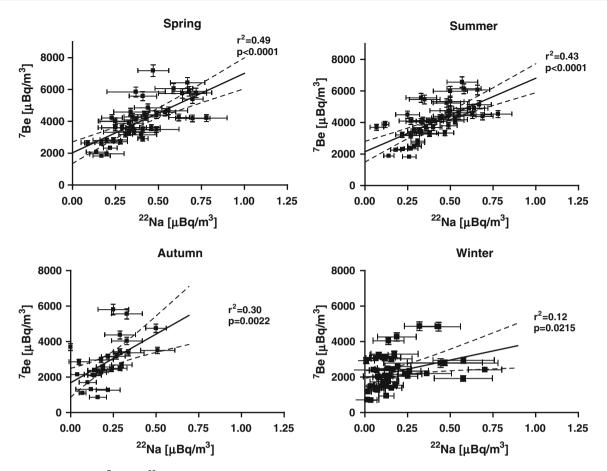


Fig. 4 Correlation plots for ⁷Be and ²²Na activity concentration in ground level air in Kraków in years 2003–2006

activity concentration ¹³⁷Cs is asymmetric in shape, with the mean from 20 to 50 % higher than the median. Another contrasting features—with regards to cosmogenic radionuclides—are summer minima and winter maxima for activity concentration. Frequency distribution for ⁴⁰K activity concentration in ground level air seems rather polymodal.

Correlations

High correlation can be expected for activity concentration of radionuclides of similar origin: cosmogenic (⁷Be, ²²Na) and terrestrial (¹³⁷Cs, ⁴⁰K). Table 2 presents the correlation between activity concentration for all four radionuclides and four seasons. The correlation between ⁷Be and ²²Na (see also Fig. 4) was the highest for spring (squared Pearson factor $r^2 = 0.49$, significance level p < 0.0001) and only slightly lower was for summer ($r^2 = 0.43$, p < 0.0001), whereas it was much lower for autumn ($r^2 = 0.30$, p = 0.0022), and the lowest value was found for winter ($r^2 = 0.12$, p = 0.0215). The correlation plot (Fig. 4) for winter might suggest at least two correlation lines to be present: one with a slope of about 6×10^3 (similar to that of warm seasons), and the second one, much stepper with 2 \times $10^4.$

The majority of ¹³⁷Cs observed in ground level air are expected to originate from resuspension and burning of biomass (mostly in winter). However, one cannot exclude that some ¹³⁷Cs can appear in ground level air introduced from the stratosphere. The proportion between them might be governed by such factors as the volume and kind of precipitation, temperature, or the tropopause thickness [53, 54]. Thus one can assume two components for 137 Cs, one dominant terrestrial, well correlated with ⁴⁰K, and a stratospheric one, correlated with cosmogenic nuclides (⁷Be or ²²Na). Correlation between ¹³⁷Cs and ⁷Be is rather weak, the highest in spring $(r^2 = 0.246, p = 0.0005)$ and only slightly lower in summer ($r^2 = 0.215$, p = 0.0004). It is much lower in winter ($r^2 = 0.117$, p = 0.022), and no correlation at all was found during autumn ($r^2 = 0.018$, p = 0.516). Similarly, no correlation between ²²Na and ¹³⁷Cs was observed. It suggests that even some ¹³⁷Cs still comes from the stratosphere, it is much less intense than the one of terrestrial origin. The clearest correlation between ¹³⁷Cs and ⁴⁰K was noticed for summer ($r^2 =$ 0.374, p < 0.0001) and autumn ($r^2 = 0.346, p = 0.001$). It

was much lower for spring ($r^2 = 0.192$, p = 0.0004), and the lowest for winter $(r^2 = 0.0613, p = 0.0933)$. The winter samples are the most puzzling for ¹³⁷Cs, as they reveal lack of correlation between ⁴⁰K and ¹³⁷Cs, accompanied with the highest values for ¹³⁷Cs. It cannot be the cosmogenic component, as for cosmogenic radionuclides the minimum is observed in cold seasons, so the emission from burned biomass, namely wood, seems to be the most likely explanation [52]. We know from other studies [55] that in Kraków winters display the lowest activity concentration for plutonium in air, with relatively highest ²³⁸Pu/²³⁹⁺²⁴⁰Pu ratio, which might suggest sea-spray from the North Sea (or other spent nuclear fuel) to be an important source of radionuclides in winter. However, the massive sea spray should increase ⁴⁰K, what is not observed. ⁴⁰K is present in the air not only due to soil resuspension and ashed biomass (regular heating for houses), but also due to industrial air pollution rich in minerals. Since this fraction is relatively high and it increases only slightly in cold seasons due to releases from large heating centrums, it stabilises the scale of potassium seasonal variations making it poorly correlated with ¹³⁷Cs. Similarly to ¹³⁷Cs, no correlation between ⁴⁰K and both cosmogenic radionuclides (²²Na, ⁷Be) was noticed for the ground level air in Kraków in all the examined seasons, except for a weak correlation observed in spring. However, this correlation between ⁴⁰K and cosmogenic radionuclides noticed for spring (for ²²Na: p = 0.0070 and for ⁷Be: p = 0.0005) seems to be apparent—the enhanced ⁴⁰K is likely to originate from pollens or resuspension of soil due to agricultural works in the fields, whereas cosmogenic radionuclides are of stratospheric origin.

⁷Be/²²Na activity ratio for weekly samples and the resulting aerosol retention time

The observed activity ratio for ${}^{7}\text{Be}/{}^{22}\text{Na}$ in ground level air measured on weekly basis shows a cyclic, seasonal structure with warm periods (spring or summer) maxima and minima in winter or autumn (Fig. 5). It confirms our previous findings [19] where half-year sets of samples were studied and a seasonal variation of ²²Na to ⁷Be was suggested. Such a variation of cosmogenic isotopes activity ratio was observed and discussed in recent papers from Finland (26) and Switzerland (15). The Finnish paper explains such features by a relationship with global meteorological parameters such as North Atlantic Oscillation, whereas the latter one provides explanation based on the introduced mixing cycle starting with spring injection of cosmogenic nuclides from the stratosphere, summer intense downward mixing within upper troposphere, lowering of mixing height in autumn, and finally almost no mixing in winter.

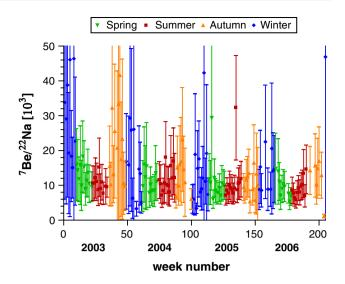


Fig. 5 Activity ratio for ${}^{7}\text{Be}/{}^{22}\text{Na}$ in ground level air collected weekly in Kraków over 2003–2006. Periodic structure is clearly visible with higher values for cold seasons

The results presented here allow to adopt a model for aerosol retention developed by Tokuyama and Igarashi [4]. In the original paper the model was applied as follows: the ratio of activity concentration in ground level air ⁷Be/²²Na (equal to R_a in Eq. 1) was used to estimate the retention time for aerosols in the troposphere, T_t (Eq. 1). Since this ratio is season dependable, it should be calculated for each season separately. Frequency distribution for the ⁷Be/²²Na activity ratio does not take a Gaussian shape, it is rather bimodal or polymodal (see Fig. 6). The data for summer (with high ²²Na values, so with relatively smaller uncertainties) display the narrowest distribution. Likely, some of the width observed for the frequency distributions comes from the relatively high uncertainties in ²²Na activity concentration. The mean value for all our results (n = 173) is equal to $R_a = (15.9 \pm 5.1) \times 10^3$, whereas seasonal mean values are shown in Table 3 together with similar results for Japan in 1998. In both countries they were lower for spring and summer (close to 1×10^4) and higher (close to 2×10^{4} for autumn or winter, however the seasonal difference is bigger for Poland which likely results from the lack of autumn maximum of cosmogenic radionuclides reported for Japan (see "Introduction"). Taking into consideration the mean or median value for R_a and assuming retention time in the stratosphere T_s equal to 20 days [4] the resulting mean retention time T_t is equal to about 7.5 days for the entire data set, whereas for warm seasons (when R_a is close to 1×10^4), with the same T_s the value of $T_{\rm t}$ assumed, it grows to about 50 days (Fig. 7). The cold season with R_a close to 2 \times 10⁴ seems to be well described with this model. T_s massively longer then 20 days assumed

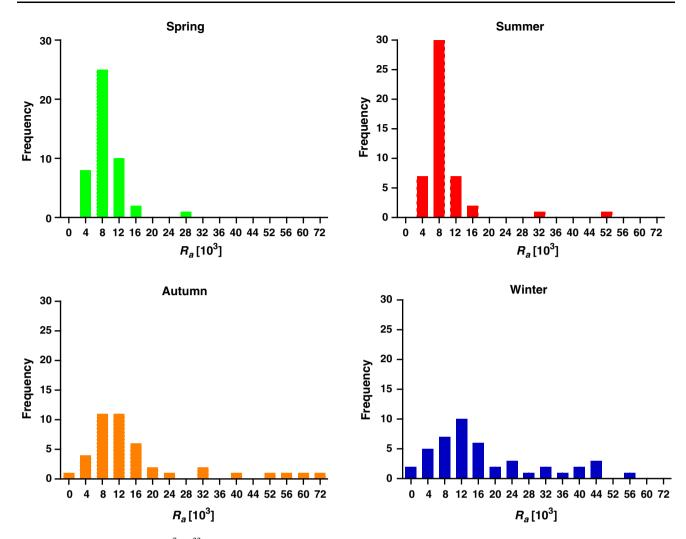


Fig. 6 Frequency distribution of ${}^{7}\text{Be}/{}^{22}\text{Na}$ activity ratio (R_{a}) for different seasons over years 2003–2006

Table 3 Mean values for activity ratio R_a in different seasons of 2003–2006 obtained for Poland (present work) compared to the results from Japan [4]

	$R_{\rm a}$ (mean)						
	All seasons	Spring	Summer	Autumn	Winter		
Poland Japan [4]	$(15.9 \pm 5.1) \times 10^3$	11.2×10^{3} (10.0 ± 1.2) × 10 ³	11.1×10^{3} (8.4 ± 1.5) × 10 ³	21.3×10^{3} (8.0 ± 1.2) × 10 ³	18.9×10^{3} (16 ± 4.2) × 10 ³		

in the original model [4], namely ranging from 102 to 205 days, was obtained recently within the same model in another study [24]. In the presented paper, the T_t is assumed as known, based on $^{210}\text{Po}/^{210}\text{Pb}$ system, and the model was used to determine T_s . With longer T_s applied, much shorter T_t is obtained, far below 10 days as it can be seen from Fig. 7. It does not seem to be very realistic, revealing rather weakness of the applied model.

Conclusions

Studies on air activity of cosmogenic ⁷Be measured together with ²²Na and other radionuclides seem to provide a solidly reliable system for studying the atmospheric processes. The applied detection system and sample collection method allowed to measure in weekly collected samples not only ⁷Be, ¹³⁷Cs and ⁴⁰K but also much less active,

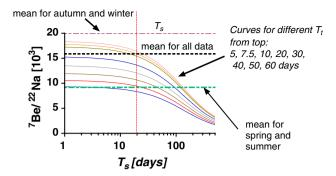


Fig. 7 Aactivity ratio ${}^{7}\text{Be}/{}^{22}\text{Na}(R_a)$ in ground level air as a function of retention time for aerosols in the stratosphere (T_s) . The curves present results of the model given by Eq. 1 [4]. The retention time in the troposphere T_t can be read out from the picture provided R_a is known and T_s assumed

hence much more difficult to measure, ²²Na. The determined activities are comparable with those reported by other investigators and show seasonal variation. The increase of cosmogenic radionuclides concentration in air in spring and summer seems to be caused by an injection of stratospheric air followed by the intense mixing of the troposphere. The activity ratio for ⁷Be and ²²Na allowed us to estimate the retention time for tropospheric aerosols, which appeared to be season dependent: it is longer for warmer seasons (spring, summer), and shorter for colder (autumn, winter) ones. During warmer seasons the temperature gradient between the tropopause and ground level air is much higher, which results in much more intense-in comparison to colder seasons-convectional vertical movements of air masses. This apparently enhances time of aerosol retention in air during warm seasons by nearly an order of magnitude, from less than 10 days as average for all seasons to about 50 days in warm seasons.

Open Access This article is distributed under the terms of the Creative Commons Attribution License which permits any use, distribution, and reproduction in any medium, provided the original author(s) and the source are credited.

References

- 1. Gaggeler HW (1995) Radioactivity in the atmosphere. Radiochim Acta 70(71):345-353
- Lal L, Peters B (1967) Cosmic ray produced radioactivity on the Earth. In: Flugge S (ed) Encyclopaedia of physics, vol 46/2. Springer, New York, pp 1–6
- Gerasopoulosa E, Zerefos CS, Papastefanou C, Zanis P, O'Brien K (2003) Low-frequency variability of beryllium-7 surface concentrations over the Eastern Mediterranean. Atmos Environ 37(13):1745–1756
- Tokuyama H, Igarashi S (1998) Seasonal variation in the environmental background level of cosmic-ray-produced ²²Na at Fukui City, Japan. J Environ Radioact 38(2):147–161

- Piñero-Garcia F, Ferro-Garcia MA (2013) Evolution and solar modulation of ⁷Be during the solar cycle 23. J Radioanal Nucl Chem 296:1193–1204
- Perkins RW, Nelsen JM (1965) Cosmic-ray produced radionuclides in the environment. Health Phys 11:1297–1304
- Cannizzaro F, Greco G, Raneli M, Spitale MC, Tomarchio E (2004) Concentration measurements of ⁷Be at ground level air at Palermo, Italy: comparison with solar activity over a period of 21 years. J Environ Radioact 72:259–271
- Daish SR, Dale AA, Dale CJ, May R, Rowe JE (2005) The temporal variations of ⁷Be, ²¹⁰Pb and ²¹⁰Po in air in England. J Environ Radioact 84(3):457–467
- Baeza A, Del Rio LM, Jimenez A, Miro C, Paniagua JM, Rufo M (1996) Analysis of the temporal evolution of atmospheric Be-7 as a vector of the behaviour of other radionuclides in the atmosphere. J Radioanal Nucl Chem Art 207(2):331–344
- Aldahan A, Possnert G, Vintersved I (2001) Atmospheric interactions at northern high latitudes from weekly Be-isotopes in surface air. Appl Radiat Isot 54(2):345–353
- Al-Azmi D, Sayed AM, Yatim HA (2001) Variations in Be-7 concentrations in the atmosphere of Kuwait during the period 1994 to 1998. Appl Radiat Isot 55(2001):413–417
- Buraeva EA, Davydov MG, Zorina LV, Malyshevskii VS, Stasov VV (2007) Content of cosmogenic ⁷Be in the air layer at the ground at temperate latitudes. Atomic Energy New York - C/C of Atomnaia Energiia 102(6):463–468
- Phillips GW, Share GH, King SE, August RA, Tylka AJ, Adams JH Jr, Panasyuk MI, Nymmik RA, Kuzhevskij BM, Kulikauskas VS, Zhuravlev DA, Smith AR, Hurley DL, McDonald RJ (2001) Correlation of upper-atmospheric ⁷Be with solar energetic particle events. Geophys Res Lett 28(5):939–942
- Papastefanou C, Ioannidou A (2004) Beryllium-7 and solar activity. Appl Radiat Isot 61(6):1493–1495
- Steinmann P, Zeller M, Beuret P, Ferreri G, Estier S (2013) Cosmogenic ⁷Be and ²²Na in ground level air in Switzerland (1994–2011). J Environ Radioact 124:68–73
- Arnold J, Al-Salih H (1955) Beryllium-7 produced by cosmic rays. Science 121:451–453
- Duenas C, Fernandez MC, Liger E, Carretero J (1999) Gross alpha, gross beta activities and ⁷Be concentrations in surface air: analysis of their variations and prediction model. Atmos Environ 33(22):3705–3715
- Lee S-H, Pham MK, Povinec PP (2002) Radionuclide variations in the air over Monaco. J Radioanal Nucl Chem 254(3):445–453
- Grabowska S, Mietelski JW, Kozak K, Gaca P (2003) Gamma emitters on micro-becquerel activity level in air at Kraków (Poland). J Atmos Chem 46:103–116
- Jasiulionis R, Wershofen H (2005) A study of the vertical diffusion of the cosmogenic radionuclides, ⁷Be and ²²Na in the atmosphere. J Environ Radioact 79(2):157–169
- Peters B (1959) Cosmic-ray produced radioactive isotopes as tracers for studying large-scale atmospheric circulation. Atmos Terrest Phys 13:351
- Feely HW, Larsen RJ, Sanderson CG (1989) Factors that cause seasonal variations in Beryllium-7 concentrations in surface air. J Environ Radioact 9:223–249
- Koch DM, Jacob DJ, Graustein WC (1996) Vertical transport of tropospheric aerosols as indicated by ⁷Be and ²¹⁰Pb in a chemical tracer model. J Geophys Res 101:18651–18666
- 24. Długosz-Lisiecka M, Bem H (2012) Determination of the mean aerosol residence times in the atmosphere and additional ²¹⁰Po input on the base of simultaneous determination of ⁷Be, ²²Na, ²¹⁰Pb, ²¹⁰Bi and ²¹⁰Po in urban air. J Radioanal Nucl Chem 293:135–140
- Zhang W, Yi J, Mekarski P, Hoffman I, Ungar K, Leppänen AP (2010) A system for low-level the cosmogenic ²²Na radionuclide

measurement by gamma-gamma coincidence method using BGO detector. J Radioanal Nucl Chem 287:551-555

- 26. Leppänen AP, Usoskin IG, Kovaltsev GA, Paatero J (2012) Cosmogenic ⁷Be and ²²Na in Finland: production, observed periodicities and connection to climatic phenomena. J Atmos Solar Terr Phys 74:164–180
- Todorovic D, Popovic D, Radenkovic M, Djuric G (1999) Concentration measurements of ⁷Be and ¹³⁷Cs in ground level air in Belgrade city area. Environ Int 25(1):59–66
- 28. Gerasopoulosa E, Zanis P, Stohl A, Zerefos CS, Papastefanou C, Ringerd W, Toblere L, Hubener S, Gaggeler HW, Kanterg HJ, Tositti L, Sandrini S (2001) A climatology of ⁷Be at four highaltitude stations at the Alps and the Northern Apennines. Atmos Environ 35:6347–6360
- Tositti L, Hübener S, Kanter HJ, Ringer W, Sandrini S, Tobler L (2004) Intercomparison of sampling and measurement of ⁷Be in air at four high-altitude locations in Europe. Appl Radiat Isot 61(6):1497–1502
- Todorovic D, Popovic D, Djuric G, Radenkovic M (2005) ⁷Be to ²¹⁰Pb concentration ratio in ground level air in Belgrade area. J Environ Radioact 79(3):297–307
- Ioannidou A, Manolopoulou M, Papastefanou C (2005) Temporal changes of ⁷Be and ²¹⁰Pb concentrations in surface air at temperate latitudes (40°N). Appl Radiat Isot 63:277–284
- Kulan A, Aldhan A, Possnert G, Vintersved I (2006) Distribution of Be-7 in surface air Europe. Atmos Environ 40(21):3855–3868
- Bettoli MG, Cantelli L, Degetto S, Tositti L, Tubertini O, Valcher S (1995) Preliminary investigations on Be-7 as a tracer in the study of environmental processes. J Radioanal Nucl Chem Art 190:137–147
- Othman I, Al-Masri MS, Hassan M (1998) Fallout of ⁷Be in Damascus City. J Radioanal Nucl Chem 238:187–192
- 35. Likuku AS (2006) Factors influencing ambient concentrations of ²¹⁰Pb and ⁷Be over the city of Edinburgh (55.9°N, 03.2°W). J Environ Radioact 87(3):289–304
- 36. Hasegawa H, Akata N, Kawabata H, Chikuchi Y, Sato T, Kondo K, Inaba J (2007) Mechanism of ⁷Be scavenging from the atmosphere through precipitation in relation to seasonal variations in Rokkasho village, Aomori Prefecture, Japan. J Radioanal Nucl Chem 273(1):171–175
- 37. Yi Yong, Peng Zhou, Guangshan Liu (2007) Atmospheric deposition fluxes of ⁷Be, ²¹⁰Pb and ²¹⁰Po at Xiamen, China. J Radioanal Nucl Chem 273(1):157–162
- 38. Simon J, Mersova J, Sykora I, Jeskovsky M, Holy K (2009) Modelling of temporal variations of vertical concentration profile of ⁷Be in the atmosphere. Atmos Environ 43:2000–2004
- 39. Komura K, Manikanda N, Yamaguchi Y, Inoue M, Murata Y (2004) Activity levels of airborne radionuclides at Hegura Island, Japan. Book of extended synopsis. In: International conference on isotopes in environmental studies, Aquatic Forum 2004, Monaco, 25–29 Oct 2004, IAEA–CN-118/158, p. 290–291
- Azara M, Camacho-Garcia A, Gonzalez-Gómez C, López-Penalver JJ, El Bardouni T (2003) Seasonal Be-7 concentrations in near-surface air of Granada (Spain) in the period 1993–2001. Appl Radiat Isot 59:159–164

- Yoshimori M (2005) Beryllium-7 radionucleide as a tracer of vertical air mass transport in the troposphere. Adv Space Res 36(5):828–832
- 42. Muramatsu H, Yoshizawa S, Abe T, Ishii T, Wada M, Horiuchi Y, Kanekatsu R (2008) Variation of 7Be concentration in surface air at Nagano, Japan. J Radioanal Nucl Chem 275(2):299–307
- Narazaki Y, Fujitaka K, Igarashi S, Ishikawa Y, Fujinami N (2003) Seasonal variation of ⁷Be deposition in Japan. J Radioanal Nucl Chem 256(3):489–496
- 44. Momoshima N, Nishio S, Kusano Y, Fukuda A, Ishimoto A (2006) Seasonal variations of atmospheric ²¹⁰Pb and ⁷Be concentrations at Kumamoto, dry and total depositions. J Radioanal Nucl Chem 268(2):297–304
- 45. Sugihara S, Momoshima N, Maeda Y, Osaki S (2000) Variation of atmospheric Be-7 and Pb-210 Depositions at Fukuoka, Japan. In: Highlights of IRPA 10th Congress, May 2000, Hiroshima (Japan). www.irpa.net/irpa10/cdrom/00822.pdf
- 46. Yamamoto M, Sakaguchi A, Sasaki K, Hirose K, Igarashi Y (2006) Seasonal and spatial variation of atmospheric ²¹⁰Pb and ⁷Be deposition: features of the Japan Sea side of Japan. J Environ Radioact 86(1):110–131
- Bysiek M, Biernacka M, Lipiński P (2001) Radioactivity of ground-level air in Poland. Results from ASS-500 stations network. Nukleonika 46(4):171–174
- Kozak K, Mietelski JW, Jasińska M, Gaca P (2001) Decreasing of the natural background counting—passive and active method. Nukleonika 46(4):165–169
- Mietelski JW, Hajduk Z, Hajduk L, Jurkowski J (2004) Some background effects observed with a low-level gamma spectrometer with Muon veto detector. Book of extended synopsis. In: International conference on isotopes in environmental studies, aquatic forum 2004, Monaco, 25–29 Oct. 2004, IAEA–CN-118, pp. 292–293
- Sykora I, Povinec P, Brestakova L, Florek M, Holy K, Masarik J (2012) Resuspension processes control variations of Cs activity concentrations in the ground-level air. J Radioanal Nucl Chem 293:595–600
- Currie L (1968) Limits for qualitative detection and quantitative determination: application to radiochemistry. Anal Chem 40: 586–593
- 52. Bourcier L, Sellegri K, Masson O, Zangrado R, Barbante C, Gambaro A, Pichon J-M, Boulon J, Laj P (2010) Experimental evidence of biomass burning as a source of atmospheric ¹³⁷Cs, puy de Dôme (1465 m asl), France. Atmos Environ 44: 2280–2286
- Kownacka L, Jaworowski Z (1994) Nuclear weapon and chernobyl debris in the troposphere and lower stratosphere. Sci Total Environ 144:201–215
- Kownacka L, Borkowski JL (1996) Changes in the vertical distribution of fission products over Poland during the period 1973–1994. Acta Geophys Pol 44(1):43–59
- 55. Kierepko R, Mietelski JW, Borowiec W, Tarasiewicz S, Błażej S, Kapała J (2009) Plutonium traces in atmospheric precipitation and in aerosols from Kraków and Bialystok. Radiochim Acta 97(4–5):253–255