#### **EMPIRICAL RESEARCH**



# Associations Between Psychosocial Well-Being, Stressful Life Events and Emotion-Driven Impulsiveness in European Adolescents

Stefanie Do<sup>1,2</sup> · Juul M. J. Coumans<sup>3</sup> · Claudia Börnhorst<sup>1</sup> · Hermann Pohlabeln<sup>1</sup> · Lucia A. Reisch<sup>4</sup> · Unna N. Danner<sup>5,6</sup> · Paola Russo<sup>7</sup> · Toomas Veidebaum<sup>8</sup> · Michael Tornaritis<sup>9</sup> · Dénes Molnár<sup>10</sup> · Monica Hunsberger<sup>11</sup> · Stefaan De Henauw<sup>12</sup> · Luis A. Moreno<sup>13</sup> · Wolfgang Ahrens<sup>1,2</sup> · Antje Hebestreit <sup>10</sup>

Received: 21 May 2021 / Accepted: 18 October 2021 / Published online: 9 November 2021 © The Author(s) 2021

#### **Abstract**

Knowing the extent to which mental well-being and stressful life events during adolescence contribute to personality characteristics related to risk-taking behaviors, such as emotion-driven impulsiveness, is highly relevant for the development of health promotion measures. This study examined whether psychosocial well-being and different stressful life events are associated with emotion-driven impulsiveness. In total, 3,031 adolescents (52% girls;  $M_{age} = 13.6$  years) were included from the I. Family Study, a cross-sectional examination on lifestyle-related behaviors conducted across eight European countries in 2013/14. Linear mixed-effects regression models showed that higher psychosocial well-being was associated with lower emotion-driven impulsiveness independent of socio-demographic, health-related, and parental variables. A higher number of stressful life events was associated with higher emotion-driven impulsiveness. Psychosocial well-being and stressful life events need to be further considered in the development and tailoring of health promotion strategies that aim to reduce emotion-driven impulsiveness.

Keywords Negative urgency · Impulsivity · Mental well-being · Stressful life events · Adolescence

**Supplementary information** The online version contains supplementary material available at https://doi.org/10.1007/s10964-021-01533-w.

- Antje Hebestreit sec-epi@leibniz-bips.de
- Leibniz Institute for Prevention Research and Epidemiology, Achterstrasse 30, 28359 Bremen, Germany
- Faculty of Mathematics and Computer Science, University of Bremen, Bibliothekstrasse 5, 28359 Bremen, Germany
- Department of Health Psychology, Faculty of Psychology, Open University of the Netherlands, Valkenburgerweg 177, 6419 AT Heerlen, The Netherlands
- <sup>4</sup> Copenhagen Business School, Dalgas Have 15, 2000 Frederiksberg, Denmark
- Altrecht Eating Disorders Rintveld, Wenshoek 4, 3705 WE Zeist, The Netherlands
- Department of Clinical Psychology, Utrecht University, Utrecht, The Netherlands
- Institute of Food Sciences, National Research Council, Via Roma 64, 83100 Avellino, Italy

#### Introduction

Adolescence is a critical period in life in which a combination of rapid psychosocial changes, somatic growth, and brain maturation processes provide a fertile ground for

- Department of Chronic Diseases, National Institute for Health Development, Hiiu 42, 11619 Tallinn, Estonia
- <sup>9</sup> Research and Education Institute of Child health, REF, 138, Limassol Avenue, 2015 Strovolos, Cyprus
- Department of Pediatrics, Medical School, University of Pécs, József A. u. 7, 7623 Pécs, Hungary
- University of Gothenburg, School of Public Health and Community Medicine, Institute of Medicine, Box 453, SE-405 30, Gothenburg, Sweden
- Department of Public Health, Faculty of Medicine and Health Sciences, Ghent University, C. Heymanslaan 10, ingang 42 verdieping 5, 9000 Gent, Belgium
- GENUD (Growth, Exercise, Nutrition and Development) Research Group, Instituto Agroalimentario de Aragón (IA2), Instituto de Investigación Sanitaria Aragón (IIS Aragón), Centro de Investigación Biomédica en Red Fisiopatología de la Obesidad y Nutrición (CIBERObn), Universidad de Zaragoza (UNIZAR), Facultad de Ciencias de la Salud, Domingo Miral s/n, 50009 Zaragoza, Spain



developing behavioral patterns maintained throughout the life course (Arain et al., 2013). Investigating associations between mental well-being and emotion-driven impulsiveness in adolescence are needed to develop strategies that improve adolescents' emotion regulation. Particularly considering stressful life events may provide more nuanced information for tailoring interventions that target emotion-driven impulsiveness. Hence, this study investigates the associations between psychosocial well-being, the presence of stressful life events and emotion-driven impulsiveness in a large European adolescent sample aged 12–18.

During adolescence, heightened responsiveness to incentives and emotionally arousing contexts may influence decision-making and lead to the initiation of risk-taking behaviors that may be detrimental to health (Smith et al., 2013). The dual system model of adolescent brain development suggests two independently developing but interacting brain systems that contribute to risk-taking behaviors in adolescence (Shulman et al., 2016): (1) The socio-emotional system which increases motivation to pursue rewards and peaks in adolescence, and (2) the cognitive control system which controls impulses but develops at a slower pace than the socio-emotional system. The imbalance in developmental pace makes adolescence a life time of heightened emotionality and unstable self-regulatory abilities. This suggests that adolescents are more likely to engage in impulsive actions than individuals of other ages to alleviate negative emotions from aversive states or moods for short-term relief (Hasking & Claes, 2019). Besides, adolescents also differ in their ability to control their impulses which is also dependent on their individual predisposition towards impulsivity. Impulsivity is a multifaceted psychological construct that is associated with maladaptive or problematic behaviors (Whiteside et al., 2005).

One facet of trait impulsivity is emotion-driven impulsiveness, i.e., negative urgency, which is the tendency to act rashly when experiencing negative emotions, such as sadness, anxiety, anger, and distress (Cyders & Smith, 2008). Higher emotion-driven impulsiveness cause individuals to alleviate their negative emotions through different unhealthy behaviors, such as substance abuse (Stautz & Cooper, 2013) or unhealthy eating behaviors (Coumans, Danner, Intemann, et al., 2018). However, research examining factors that could decrease adolescents' emotion-driven impulsiveness through managing negative emotions more effectively, such as via promoting mental well-being is scarce. A few studies on the association between mental well-being and emotion-driven impulsiveness did not provide findings on psychosocial domains (Ravert & Donnellan, 2020; Rose et al., 2018).

#### **Psychosocial Well-Being**

Negative emotions are associated with lower levels of mental well-being (Diener et al., 2009). Mental well-being

can be described as a multidimensional construct with cognitive and affective dimensions comprising of three components: life satisfaction, positive, and negative affect (Diener et al., 2009). There is an overall consensus that mental well-being is a multidimensional concept that subsumes different life aspects and entails the presence of positive factors (Steptoe, 2019). Psychosocial well-being, for example, is one of the dimensions of mental well-being which focusses on psychological (intrapersonal) and social (interpersonal) levels of positive functioning (Burns, 2015), and considers resources like self-esteem, optimism, and social support (World Health Organization, 2004). Higher psychosocial well-being in youth has been associated with supportive social relationships that in turn may reduce negative emotions through social support (Chen et al., 2017). In this regard, emotion-driven impulsiveness can be understood as lying on the pathway as an underlying trait that subsequently leads to maladaptive behavior (Segerstrom & Smith, 2019). Only few studies examined the association between different mental well-being constructs and emotion-driven impulsiveness (Ravert & Donnellan, 2020; Rose et al., 2018). Furthermore, previous studies have reported that sex, age, country, body mass index (BMI), physical activity, sleep characteristics, parental educational level, and parental impulsive behavior were associated with both mental well-being (Hunsberger et al., 2016; Morris et al., 2007; Thumann et al., 2019) and emotion-driven impulsiveness (Delgado-Rico et al., 2012; Guerrero et al., 2019; Morris et al., 2007). Overall, these results indicate a link between mental well-being and emotion-driven impulsiveness which prompts the necessity to further investigate different mental well-being constructs in order to improve adolescents' emotion-driven impulsiveness.

#### Stressful Life Events

Another dimension of mental well-being is the exposure to stress (Steptoe, 2019). Individuals who report that they are less happy about their life do not only report more negative affect but also experience stress more easily and frequently (Ng et al., 2009). In general, stress is caused by a stressor defined as a perceived threat that may exceed an individual's capabilities and resources for coping and cause negative emotions, such as distress (Lazarus, 2000). Chronic and repeated exposure to stress can overburden neuroendocrine, autonomic, and immune systems when attempting to maintain homeostasis and, subsequently, harm body and brain functions (McEwen, 2007). This is particularly detrimental in sensitive developmental periods, such as childhood and adolescence (Hughes et al., 2017). Stressful life events in early life have been associated with disturbances in cognitive and socio-emotional development (Pakulak et al., 2018) which play an important role in



managing negative emotions. A recent review indicated a lack of knowledge on the salience of different types of stressful life events at different developmental points (Cohen et al., 2019). To date, no research has been conducted on the association between different stressful life events and emotion-driven impulsiveness. As an integral part of psychosocial well-being, stressful life events may provide more nuanced information for tailoring interventions that target emotion-driven impulsiveness.

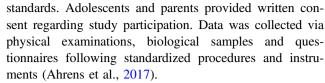
# **Current Study**

There is only scarce evidence on the association between mental well-being and emotion-driven impulsiveness. In particular, there is no evidence on psychosocial well-being and stressful life events. To close this gap, these study's aims were to investigate the associations between psychosocial well-being, the presence of stressful life events, and emotion-driven impulsiveness in a large cross-sectional European adolescent sample aged 12 to 18. Based on current evidence, it was hypothesized that higher levels of psychosocial well-being are associated with lower levels of emotion-driven impulsiveness. The direction of this association remains after adjusting for relevant socio-demographic, health behaviors, and parental emotiondriven impulsiveness. Further, it was hypothesized that a higher number of stressful life events is associated with higher levels of emotion-driven impulsiveness and that the strength of association differs between single stressful life events.

#### **Methods**

#### **Study Population**

In the present study, the analysis sample was drawn from I. Family which is a multicenter study based on the prospective IDEFICS cohort (Ahrens et al., 2017). During the baseline examination (2007-2008) children aged 2 to 9.9 years from Belgium, Cyprus, Estonia, Germany, Hungary, Italy, Spain, and Sweden were enrolled from two communities per country with similar socio-demographic profile. Within each community all children attending kindergartens and primary schools were eligible. Parents were approached via these settings and asked for consent to examine their children. In I. Family (2013-2014), participation was offered again to the IDEFICS children and also to siblings who have not been examined earlier. The cohort study was performed according to the standards of the Declaration of Helsinki. Ethical approval was obtained from the ethics committees by all eight study centers according to local



The analysis sample included data from 3,031 adolescents and their siblings between 12 to 18 years of age from 2,732 families. Adolescents with self-reported mental disorders, e.g., attention deficit hyperactivity disorder (ADHD), and with missing information on any study variable were excluded. In a subsample with additional information on parental emotion-driven impulsiveness data from 997 adolescents from 859 families was available. The selection process of the analysis sample and subsample is shown in Fig. 1.

# **Emotion-Driven Impulsiveness**

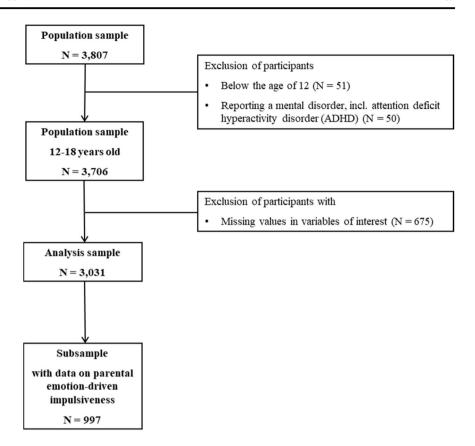
The Negative Urgency subscale from the Urgency, Premeditation, Perseverance, Sensation seeking, and Positive urgency (UPPS-P) questionnaire (Whiteside & Lynam, 2001) was used to operationalize emotion-driven impulsiveness. The Negative Urgency subscale included twelve items on a four-point Likert scale ranging from "1" (strongly agree) to "4" (strongly disagree). A sum score was calculated when at least eight items were completed (Whiteside & Lynam, 2001). All items of the original scale, except for one item, were inversely coded to allow all items to run in the same direction. A higher score indicated a higher level of emotion-driven impulsiveness, i.e., being more likely to act rashly in the context of negative emotions; vice versa, a lower score indicated a lower level. The validity and reliability of the UPPS-P have been shown elsewhere (Whiteside & Lynam, 2001; Whiteside et al., 2005). In the present study, the internal consistency was good with a Cronbach's alpha of 0.88. In all analyses, the negative urgency score for adolescents was used as the outcome variable.

# **Psychosocial Well-Being**

Psychosocial well-being was measured using 16 items of four subscales of the KINDL<sup>R</sup> Questionnaire for Measuring Health-Related Quality of Life (HRQoL) in children and adolescents (Ravens-Sieberer & Bullinger, 2000): emotional well-being, self-esteem, family life, and relations to friends. The scale was initially developed in German but was translated to English and other languages. Survey centers were asked to use available language versions. A well-being score was calculated by summing up the 16 items scored on a five-point Likert scale ranging from "0" (Never) to "4" (All the time). Six items of the original scale were inversely coded to allow all items to run in the same



Fig. 1 Flow chart of participants



direction. Consequently, the well-being score ranged from 0 to 64, with a higher score indicating higher psychosocial well-being and a lower score indicating lower psychosocial well-being. The validity and reliability of the KINDL<sup>R</sup> have been shown elsewhere (Bullinger et al., 2008). In the present study, Cronbach's alpha for this set of items was 0.77, indicating good internal consistency.

#### Stressful Life Events

Stressful life events were operationalized as point-intime adverse life events and assessed by a modified version of the Social Readjustment Rating Scale (Holmes & Rahe, 1967). Respondents were asked to answer the question "Which of the following events did you encounter?" based on a multiple item checklist for lifetime events which, for instance, included parental divorce or separation, death of a family member, parental job loss, long-term separation from a close family member, serious illnesses, or the addition of a new family member. Respondents could tick check boxes to report events. The number of stressful life events in this study ranged from "0" to "5".

Further, respondents could provide information on their age at event and tick additional check boxes to indicate whether they felt rather strongly or rather little troubled by the event. A recent stressful life event was defined as an

event that occurred within the last twelve months by subtracting the age at event from the current age. The timeliness of the event was then categorized as: 1 = no event, 2 = recent event (< = 1 year), and 3 = past event (> 1 year). Similarly, the perceived severity of the event was measured as: 1 = no event, 2 = strongly troubled by event, and 3 = little troubled by event.

#### Sex

Sex was gauged as male and female (0 = male, 1 = female).

#### Age

Age of study participants was measured in years.

# **Country of Recruitment**

Countries of recruitment included Belgium, Cyprus, Estonia, Germany, Hungary, Italy, Spain, and Sweden (Ahrens et al., 2017).

#### **Highest Parental Educational Level**

Highest parental educational level was determined according to the "International Standard Classification of Education



(ISCED)" (UNESCO Institute for Statistics, 2012) (0-2 = low, 3-5 = medium, and 6-8 = high).

#### **Pubertal Status**

Pubertal status was assessed using questions adapted from a self-administered rating scale for pubertal development (Carskadon & Acebo, 1993) and was coded into 0 = no and 1 = yes (yes indicates commencement of menarche for girls and starting or completed voice alterations for boys).

#### **Body Mass Index (BMI)**

BMI was expressed as BMI z-score based on the extended international body mass index cut-offs for thinness, overweight, and obesity (Cole & Lobstein, 2012) to account for differences in BMI by age and sex. BMI z-scores were divided into two categories: overweight/obese (>=25) and thinness/normal weight (<25).

### **Sleep Characteristics**

Sleep characteristics were determined via self-reported sleep quality derived from the question: "During the past month, how would you rate your sleep quality overall?" (1 = very good, 2 = good, 3 = bad, and 4 = very bad). The two highest response categories "3" (bad) and "4" (very bad) were combined into one category due to their lower frequencies.

## **Physical Activity**

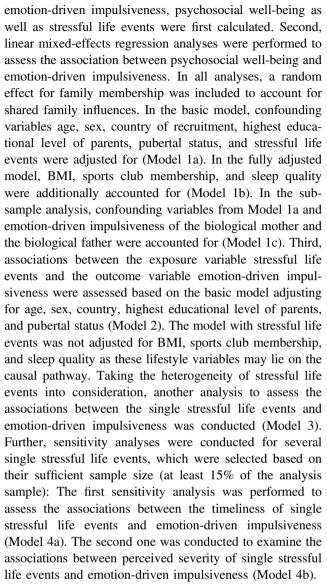
Physical activity was measured via self-reported sports club membership obtained from one question asking whether the respondents were members of a sports club (0 = no and 1 = yes). Sports club membership was previously found to be significantly associated with meeting the physical activity recommendation (Sprengeler et al., 2017).

# **Parental Emotion-Driven Impulsiveness**

In certain subgroups with further information on parental emotion-driven impulsiveness, the negative urgency score from biological parents were considered as additional confounding variables.

#### **Statistical Analysis**

Descriptive characteristics are presented as mean, standard deviation, minimum, and maximum for continuous variables and number and percentage for categorical variables. To assess the relationship between the exposure and outcome variables, Spearman's rank correlation coefficients of



For all regression analyses, predictors and estimated parameters using the maximum likelihood method were included. Unstandardized regression coefficients (B) and 95%-confidence intervals (95%-CI) were reported and the term statistical significance was used to refer to coefficients for which the 95%-CI does not include zero. All analyses were carried out with the statistical software R (Version 4.0.2; (R Core Team, 2020)) using the lme4 package (Bates et al., 2015) for the linear mixed-effects regression.

#### Results

# **Descriptive Statistics**

The analysis sample consisted of 3,031 adolescents aged 12–17.9 years (mean: 13.6 years) with 52% (N = 1,587) girls. Main characteristics of the analysis sample are



Table 1 Descriptive results of the study population

	Analysis sample $N = 3,031$		Subsample		
			N = 997		
	mean (SD)	min-max	mean (SD)	min-max	
Negative urgency score	25.2 (7.5)	8–48	25.1 (7.4)	12–48	
Well-being score	43.6 (6.6)	9-58	43.8 (6.1)	9-58	
Negative urgency score Biological mother	-	-	34.5 (6.5)	12–48	
Negative urgency score Biological father	_	-	35.6 (6.8)	12–48	
Age	13.6 (1.1)	12-17.9	13.7 (1.2)	12-17.9	
	N (%)		N (%)		
Sex					
female	1,587 (52%)		506 (51%)		
male	1,444 (48%	1,444 (48%)			
Highest educational level of parents <sup>a</sup>					
low	175 (6%)		36 (4%)		
medium	1,347 (44%)		409 (41%)		
high	1,509 (50%)		552 (55%)		
Country					
Belgium	64 (2%)		11 (1%)		
Cyprus	744 (25%)		310 (31%)		
Estonia	497 (16%)		111 (11%)		
Germany	243 (8%)		30 (3%)		
Hungary	426 (14%)		208 (21%)		
Italy	552 (18%)		153 (15%)		
Spain	126 (4%)		44 (5%)		
Sweden	379 (13%)		130 (13%)		
Pubertal status					
prepubertal	801 (26%)		257 (26%)		
pubertal BMI <sup>b</sup>	2,230 (74%)		740 (74%)		
overweight/obese (>=25)	833 (27%)		265 (26%)		
thinness/normal weight (<25)	2,198 (73%)		732 (74%)		
Physical activity (Sports club membership)					
no	1,261 (42%	)	394 (40%)		
yes	1,770 (58%)		603 (60%)		
Sleep quality					
very good	1,116 (37%)		369 (37%)		
fairly good	1,591 (52%)		519 (52%)		
bad/very bad	324 (11%)		109 (11%)		
Stressful life events $^{\rm b}$					
0	1,857 (61%	`	707 (71%)		

Table 1 (continued)

	Analysis sample	Subsample	
	N = 3,031	N = 997	
	mean (SD) min-max	mean (SD) min-max	
1	820 (27%)	242 (24%)	
>2	354 (12%)	48 (5%)	

<sup>&</sup>lt;sup>a</sup>Based on International Standard Classification of Education Maximum (ISCED: maximum of both parents)

described in Table 1. The majority of adolescents in the sample was thin or normal weight (73%), member of a sports club (58%) and reported a fairly good sleep quality (52%). The most common reported individual stressful life events were the death of a grandparent or other family member (40%), or the addition of new family members (23%) (Supplementary Table 1). Compared to the subsample with additional information on parental emotiondriven impulsiveness, key variables were similarly distributed in both samples with slight differences in stressful life events (27% in the analysis sample reporting at least one stressful life event vs. 24% in the subsample). Further descriptive details on the study population can be found in the supplementary material (Supplementary Tables 2a, 2b, and 2c).

## **Psychosocial Well-Being**

With regard to the linear mixed-effects analysis, an inverse association was found between the well-being score and the negative urgency score. This means that for every 5-point increase in the well-being score, there was a 0.46 (95%-CI [-0.51, -0.40]) unit decrease in the negative urgency score (Model 1a; Table 2). The association was slightly attenuated in Model 1b when additionally adjusting for BMI, sports club participation, and sleep quality (B = -0.40, 95%-CI [-0.45, -0.34]). Results were also very similar in the subsample analysis with additional adjustment for the negative urgency scores of biological parents in Model 1c (B = -0.16, 95%-CI [-0.19, -0.12]).

#### Stressful Life Events

Moreover, Model 2 revealed a positive association between stressful life events and emotion-driven impulsiveness. This means that for every additional adverse life event, there was a 0.08 (95% CI [0.05, 0.11]) unit increase in the negative urgency score (Model 2; Table 2). The analysis with the single stressful life events displayed the largest



<sup>&</sup>lt;sup>b</sup>Displayed as categorical variables but included as continuous variables in the regression analyses

Table 2 Results from linear mixed-effects regression analyses: Associations between psychosocial well-being, stressful life events (exposures) and emotion-driven impulsiveness (outcome)

	Negative urgency score					
	Analysis sample $N = 3,031$			Subsample $N = 997$		
	Model 1a		Model 1b		Model 1c	
	В	95%-CI	В	95%-CI	В	95%-CI
Well-being score <sup>a</sup>	-0.46	-0.51; -0.40	-0.40	-0.45; -0.34	-0.16	-0.19; -0.12
	Model 2		/	/	/	/
	В	95%-CI				
Stressful life events	0.08	0.05; 0.11				

Bold letters indicate statistical significance based on confidence limits

All models included a random effect for family affiliation

Model 1a and Model 2: adjusted for age, sex, highest educational level of parents, country, pubertal status, and stressful life events (only in Model 1a)

Model 1b: adjusted as Model 1a plus BMI, sleep quality, and physical activity

Model 1c: adjusted as Model 1a plus negative urgency score for biological mother and father

95%-CI: 95%-confidence interval

**Table 3** Results from linear mixed-effects regression analyses: associations between single stressful life events (exposures) and emotion-driven impulsiveness (outcome) in analysis sample

	Negative urgency score  analysis sample $N = 3031$		
	Model 3		
	В	95%-CI	
Stressful life events			
Divorce or separation of parents/step-parents	0.13	0.07; 0.19	
Death of a parent/step-parent	0.10	-0.03;0.23	
Death of a sibling	0.28	0.05; 0.51	
Death of a grandparent or other family member		-0.01;0.08	
Addition of new family members	0.07	0.02; 0.13	
Job loss of parent/s	0.10	0.02; 0.17	
Major frustrations at school	0.31	0.25; 0.37	
Major frustrations with peers	0.38	0.31; 0.46	
Long-term separation from a close family member	0.11	0.02; 0.20	
Serious diseases, surgery or accidents	0.15	0.08; 0.22	
Serious diseases, surgery or accidents of a family member	0.07	-0.01; 0.14	
Moving (into a new flat/family home)	0.07	0.02; 0.13	

Bold letters indicate statistical significance based on confidence limits All models included a random effect for family affiliation

Model 3: adjusted for age, sex, highest educational level of parents, country, and pubertal status

95%-CI: 95%-confidence interval

positive associations between major frustrations with peers (B = 0.38, 95%-CI [0.31, 0.46]; Table 3) or at school

 $(B=0.31, 95\%\text{-CI}\ [0.25, 0.37])$  and the negative urgency score. Respectively, the lowest positive associations were found for addition of a new family member  $(B=0.07, 95\%\text{-CI}\ [0.02, 0.13])$  and moving into a new flat or family home  $(B=0.07, 95\%\text{-CI}\ [0.02, 0.13])$ . Additional sensitivity analyses on selected stressful life events, such as addition of new family members and major frustrations at school, indicated that associations with recent stressful life events in comparison to no event were slightly larger than for past stressful life events in comparison to no event (Model 4a; Supplementary Table 4a). For major frustrations at school, associations were also larger when the respondent was strongly troubled by the event (Model 4b; Supplementary Table 4b).

#### **Discussion**

Given that mental well-being and stressful life events during adolescence may influence the development of risk-taking behaviors, it is essential to obtain an understanding of their contribution to personality characteristics, such as emotion-driven impulsiveness. Previous studies on the relationship between mental well-being and emotion-driven impulsiveness are scarce and neither provide information on psychosocial domains of mental well-being (Ravert & Donnellan, 2020; Rose et al., 2018) nor close the knowledge gap on the contribution of specific stressful life events at different developmental points (Cohen et al., 2019). As an integral part of psychosocial well-being, investigating stressful life events could provide useful information for tailoring interventions. Therefore, this study aimed to examine the associations



a1 unit = 5 points

between psychosocial well-being, the presence of stressful life events and emotion-driven impulsiveness among adolescents from a large European study conducted in eight countries.

# Psychosocial Well-Being and Emotion-Driven Impulsiveness

Findings in this study show that adolescents with higher psychosocial well-being were less likely to act emotiondriven impulsive after controlling for socio-demographic, health-related, and parental variables. This is in line with previous studies which examined different mental wellbeing constructs and emotion-driven impulsiveness. The first study demonstrated in a mediation analysis that lower weight-related quality of life was associated with higher emotion-driven impulsiveness through the mediating effects of emotional eating, and food addiction (Rose et al., 2018). Similarly, the second study showed that lower life satisfaction, psychological, and eudemonic well-being was associated with higher emotion-driven impulsiveness, amongst other facets of impulsivity (Ravert & Donnellan, 2020). Generally, different conceptualizations and measures of mental well-being are in place (Lindert et al., 2015); in the present study the concept of psychosocial well-being was closely related to quality of life and subjective well-being (Diener et al., 2009). Hence, findings are consistent with this previous research supporting an inverse relationship between mental well-being and emotion-driven impulsiveness, i.e., higher psychosocial well-being is associated with lower emotion-driven impulsiveness, and vice versa. One explanation is that adolescents with poorer psychosocial well-being tend to have more negative feelings and thoughts about their situation placing a higher load on their working memory, leaving less room for other cognitive control functions for goal-directed behavior (Miyake & Friedman, 2012). Subsequently, they are more likely to engage in impulsive behavior when they experience negative emotions than adolescents who report having better psychosocial well-being; they have more cognitive resources available to focus on long-term goals and tend to engage in more controlled behavior. Another explanation may pertain to individual differences in emotion-driven impulsiveness in which impulsive behavior can improve current mood when feeling negative emotions through immediately rewarding activities, such as alcohol use (Stautz & Cooper, 2013) or snacking behavior (Coumans, Danner, Intemann, et al., 2018). Previous studies illustrating that lower mental well-being is associated with higher emotion-driven impulsiveness, has yet been limited to a small sample of obese adolescents (Rose et al., 2018) or only included adults (Ravert & Donnellan, 2020). Results from this study indicate that psychosocial well-being might be an important predictor for emotion-driven impulsiveness in adolescents as well. These results extend and refine previous research on the relationship between mental wellbeing and emotion-driven impulsiveness but longitudinal studies are ultimately needed to inform the directionality of this relationship.

# Stressful Life Events and Emotion-Driven Impulsiveness

Furthermore, it is demonstrated that adolescents who reported at least one stressful life event were more likely to act impulsively when experiencing negative emotions after controlling for age, sex, country, highest educational level of parents, and pubertal status. This may be explained by previous research on early life adversity. Early life adversity is known to impair cognitive functions associated with key learning processes, such as emotion regulation (Milojevich et al., 2020; Shonkoff et al., 2011). Additionally, it has been reported that early life adversity may lead to neurocognitive adaptations that cause reduced stress reactivity, a tendency to focus on short-term goals, impulsive response selection, and emotion dysregulation with a preference towards negative states (Lovallo, 2013; Lovallo et al., 2013). Especially children (Lovallo, 2013; Lovallo et al., 2013) are exceptionally vulnerable to the effects of an overactive stress response as they do not have sufficient resources for coping with stressful life events. For instance, results from analyses with single stressful life events illustrate that particularly major frustrations at school and significant frustrations with peers were associated with emotion-driven impulsiveness during adolescence. However, due to the cross-sectional nature of this study, it is also possible that adolescents with higher levels of emotion-driven impulsiveness may experience higher levels of frustrations at school or with peers. Interestingly, results from the sensitivity analyses indicate that more recent stressful life events had a larger effect on emotion-driven impulsiveness. A similar pattern was observed for adolescents who were strongly troubled by stressful life events. It is likely that stressful life events may consume more resources for coping if experienced recently and there are individual differences in perceived severity. Considering the types, timeliness and perceived severity of stressful life events is needed to interpret their association with emotion-driven impulsiveness more precisely.

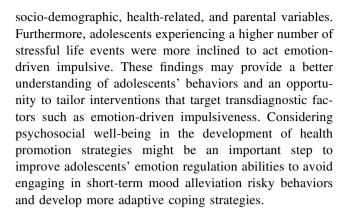
This study adds to the existing literature on the association between mental well-being and emotion-driven impulsiveness in a large European study of adolescents following a standardized protocol. This unique dataset further facilitated the examination of different types of stressful life events on emotion-driven impulsiveness. However, some limitations must be taken into consideration when



interpreting these results. First, the cross-sectional study design neither allowed investigating a temporal relationship nor establishing a causal relationship between the exposure variables and the outcome of interest. In future studies, a longitudinal approach would enable drawing temporal and causal links. Second, we employed data from self-reports which are often sensitive to biases such as social desirability or recall bias. Yet, one of the subscales of the UPPS-P was used to measure the outcome variable emotion-driven impulsiveness, which has been proven to be useful in measuring general behavior over time in a large group of individuals (Cyders & Coskunpinar, 2011). It has also been widely applied to investigate related research questions in the same sample from I. Family (Coumans, Danner, Ahrens, et al., 2018; Coumans, Danner, Internann, et al., 2018) and in other comparable adolescent samples (Dir et al., 2016; Smith et al., 2021). Third, the medical history of adolescents was self-reported and no more than 50 adolescents have reported a mental disorder. It is likely that adolescents underreported any kind of mental disorders in the analysis sample. Fourth, the operationalization of perceived severity of stressful life events would have been more precise through a weighted score, e.g., events for which adolescents reported to be "rather strongly troubled" could be assigned double the weight as compared to events for which adolescents felt "rather little troubled". However, these weights would underlie strong assumptions and assignment would be mainly arbitrary. Future studies could assess the perceived severity by investigating the cognitive appraisal of adverse life events or conducting real-time data collection methods, such as ecological momentary assessments. Last, culture may have an influence on mental well-being because of culture-specific patterns in experiencing well-being (Tov & Diener, 2009). However, conclusions related to cultural differences cannot be drawn since there was no data available from representative population samples from each of the countries.

#### **Conclusion**

Due to a life time of heightened emotionality and unstable self-regulatory abilities adolescents are more likely to engage in impulsive actions that are driven by emotions. However, less is known about how to improve adolescents' impulsive behavior, such as the influence of mental well-being on emotion-driven impulsiveness. In this study, the aim was to investigate the association between psychosocial well-being and stressful life events with emotion-driven impulsiveness in European adolescents aged 12 to 18 years. This study demonstrates that adolescents with higher psychosocial well-being were less likely to act emotion-driven impulsive independent of



**Acknowledgements** We are grateful to all the children and their parents who took part in the I. Family Study. Thanks for the support of participating communities, as well as for the effort of the entire I. Family research team.

Authors' Contributions A.H. conceived of the study, participated in its design and coordination of the study, the interpretation of the data and helped to draft the manuscript; J.C. and C.B. participated in the design of the study, took part in the interpretation of the data and helped to draft the manuscript; S.D. conceived of the study, participated in the design of the study, performed the statistical analysis and drafted the manuscript; W.A., H.P., L.R., T.V., M.T., D.M., S.D.H., L.M., U.D., P.R., M.H. helped to draft the manuscript. All authors read and approved the final manuscript.

**Funding** This work was done as part of the I.Family Study (http://www.ifamilystudy.eu/). We gratefully acknowledge the financial support of the European Commission within the Seventh RTD Framework Program Contract No. 266044. Open Access funding enabled and organized by Projekt DEAL.

Data Sharing Declaration The datasets generated and/or analyzed during the current study are not publicly available but are available from the I. Family consortia (http://www.ifamilystudy.eu/) on reasonable request.

#### **Compliance with Ethical Standards**

Conflict of Interest The authors declare that they have no conflict of interest.

Compliance with Ethical Standards This work was done as part of the I.Family Study (http://www.ifamilystudy.eu/). The I.Family Study was performed according to the standards of the Declaration of Helsinki.

Preregistration (only if relevant) None.

Ethical Approval Ethical approval was obtained from the ethics committees for all participating centers in each country: Ethics Committee, University Hospital, Gent, Belgium; Cyprus National Bioethics Committee, Nicosia, Cyprus; Tallinn Medical Research Ethics Committee, Tallinn, Estonia; Ethics Committee of the University of Bremen, Bremen, Germany; Egészségügyi Tudományos Tanács, Pécs, Hungary; Azienda Sanitaria Locale Avellino Comitato Etico, Avellino, Italy; Regionala Etikprövningsnämnden i Göteborg, Gothenburg, Sweden; Comité Ético de Investigación Clínica de Aragón, Zaragoza, Spain.



**Informed Consent** All parents and their children above 12 years old signed informed consent, while younger children gave oral consent prior to the examinations in addition to the signed parental consent.

**Publisher's note** Springer Nature remains neutral with regard to jurisdictional claims in published maps and institutional affiliations.

Open Access This article is licensed under a Creative Commons Attribution 4.0 International License, which permits use, sharing, adaptation, distribution and reproduction in any medium or format, as long as you give appropriate credit to the original author(s) and the source, provide a link to the Creative Commons license, and indicate if changes were made. The images or other third party material in this article are included in the article's Creative Commons license, unless indicated otherwise in a credit line to the material. If material is not included in the article's Creative Commons license and your intended use is not permitted by statutory regulation or exceeds the permitted use, you will need to obtain permission directly from the copyright holder. To view a copy of this license, visit <a href="http://creativecommons.org/licenses/by/4.0/">http://creativecommons.org/licenses/by/4.0/</a>.

# References

- Ahrens, W., Siani, A., Adan, R., De Henauw, S., Eiben, G., Gwozdz, W., Hebestreit, A., Hunsberger, M., Kaprio, J., Krogh, V., Lissner, L., Molnár D., Moreno, L. A., Page, A., Picó, C., Reisch, L., Smith, R. M., Tornaritis, M., Veidebaum, T., Williams, G., Pohlabeln, H. & Pigeot, I.; I.Family Consortium. (2017). Cohort Profile: The transition from childhood to adolescence in European children–how I. Family extends the IDEFICS cohort. *International Journal of Epidemiology*, 46(5), 1394–1395j. https://doi.org/10.1093/ije/dyw317.
- Arain, M., Haque, M., Johal, L., Mathur, P., Nel, W., Rais, A., Sandhu, R., & Sharma, S. (2013). Maturation of the adolescent brain. *Neuropsychiatric Disease and Treatment*, 9, 449–461. https://doi.org/10.2147/NDT.S39776.
- Bates, D., Maechler, M., Bolker, B., & Walker, S. (2015). Fitting linear mixed-effects models using lme4. *Journal of Statistical Software*, 67(1), 1–48. https://doi.org/10.18637/jss.y067.i01.
- Bullinger, M., Brütt, A. L., Erhart, M., & Ravens-Sieberer, U. (2008). Psychometric properties of the KINDL-R questionnaire: Results of the BELLA study. *European Child & Adolescent Psychiatry*, 17, 125–132. https://doi.org/10.1007/s00787-008-1014-z.
- Burns, R. (2016). Psychosocial Well-being. In Pachana, N. A. (Ed.), Encyclopedia of Geropsychology (pp. 1–8). Springer Singapore. https://doi.org/10.1007/978-981-287-080-3\_251-1
- Carskadon, M. A., & Acebo, C. (1993). A self-administered rating scale for pubertal development. *J Adolesc Health*, 14(3), 190–195. https://doi.org/10.1016/1054-139x(93)90004-9.
- Chen, E., Brody, G. H., & Miller, G. E. (2017). Childhood close family relationships and health. *American Psychologist*, 72(6), 555.
- Cohen, S., Murphy, M. L. M., & Prather, A. A. (2019). Ten surprising facts about stressful life events and disease risk. *Annual Review of Psychology*, 70(1), 577–597. https://doi.org/10.1146/annurev-psych-010418-102857.
- Cole, T. J., & Lobstein, T. (2012). Extended international (IOTF) body mass index cut-offs for thinness, overweight and obesity. *Pediatric Obesity*, 7(4), 284–294. https://doi.org/10.1111/j.2047-6310.2012.00064.x.
- Coumans, J. M. J., Danner, U. N., Ahrens, W., Hebestreit, A., Intemann, T., Kourides, Y., Lissner, L., Michels, N., Moreno, L. A., Russo, P., Stomfai, S., Veidebaum, T. & Adan, R. A. H.; I.Family Consortium. (2018). The association of emotion-driven impulsiveness,

- cognitive inflexibility and decision-making with weight status in European adolescents. *International Journal of Obesity*, 42(4), 655–661. https://doi.org/10.1038/ijo.2017.270.
- Coumans, J. M. J., Danner, U. N., Intemann, T., De Decker, A., Hadjigeorgiou, C., Hunsberger, M., Moreno, L. A., Russo, P., Stomfai, S., Veidebaum, T., Adan, R. A. H. & Hebestreit, A.; I. Family Consortium. (2018). Emotion-driven impulsiveness and snack food consumption of European adolescents: Results from the I. Family study. *Appetite*, 123, 152–159. https://doi.org/10. 1016/j.appet.2017.12.018.
- Cyders, M. A., & Coskunpinar, A. (2011). Measurement of constructs using self-report and behavioral lab tasks: is there overlap in nomothetic span and construct representation for impulsivity? Clinical Psychology Review, 31(6), 965–982. https://doi.org/10. 1016/j.cpr.2011.06.001.
- Cyders, M. A., & Smith, G. T. (2008). Emotion-based dispositions to rash action: positive and negative urgency. *Psychological Bulletin*, *134*(6), 807–828. https://doi.org/10.1037/a0013341.
- Delgado-Rico, E., Río-Valle, J. S., González-Jiménez, E., Campoy, C., & Verdejo-García, A. (2012). BMI predicts emotion-driven impulsivity and cognitive inflexibility in adolescents with excess weight. *Obesity*, 20(8), 1604–1610. https://doi.org/10.1038/oby.2012.47.
- Diener, E., Scollon, C. N., & Lucas, R. E. (2009). The evolving concept of subjective well-being: the multifaceted nature of happiness (E. Diener, Ed. Vol. 39). Springer. https://doi.org/10.1007/978-90-481-2354-4\_4
- Dir, A. L., Banks, D. E., Zapolski, T. C., McIntyre, E., & Hulvershorn, L. A. (2016). Negative urgency and emotion regulation predict positive smoking expectancies in non-smoking youth. *Addictive Behaviors*, 58, 47–52. https://doi.org/10.1016/j.addbeh.2016.02.014.
- Guerrero, M. D., Barnes, J. D., Walsh, J. J., Chaput, J. P., Tremblay, M. S., & Goldfield, G. S. (2019). 24-Hour movement behaviors and impulsivity. *Pediatrics*, 144(3). https://doi.org/10.1542/peds. 2019-0187
- Hasking, P., & Claes, L. (2019). Transdiagnostic mechanisms involved in nonsuicidal self-injury, risky drinking and disordered eating: Impulsivity, emotion regulation and alexithymia. *Journal* of American College Health, 1–7. https://doi.org/10.1080/ 07448481.2019.1583661
- Holmes, T. H., & Rahe, R. H. (1967). The social readjustment rating scale. *Journal of Psychosomatic Research*, 11(2), 213–218. https://doi.org/10.1016/0022-3999(67)90010-4.
- Hughes, K., Bellis, M. A., Hardcastle, K. A., Sethi, D., Butchart, A., Mikton, C., Jones, L., & Dunne, M. P. (2017). The effect of multiple adverse childhood experiences on health: a systematic review and meta-analysis. *The Lancet Public Health*, 2(8), e356–e366. https://doi.org/10.1016/s2468-2667(17)30118-4.
- Hunsberger, M., Lehtinen-Jacks, S., Mehlig, K., Gwozdz, W., Russo, P., Michels, N., Bammann, K., Pigeot, I., Fernández-Alvira, J. M., Thumann, B. F., Molnar, D., Veidebaum, T., Hadjigeorgiou, C., & Lissner, L.; IDEFICS Consortium. (2016). Bidirectional associations between psychosocial well-being and body mass index in European children: longitudinal findings from the IDE-FICS study. BMC Public Health, 16(1), 1–10. https://doi.org/10.1186/s12889-016-3626-4.
- Lazarus, R. S. (2000). Toward better research on stress and coping. *American Psychologist*, *55*(6), 665–673. https://doi.org/10.1037//0003-066x.55.6.665.
- Lindert, J., Bain, P. A., Kubzansky, L. D., & Stein, C. (2015). Well-being measurement and the WHO health policy Health 2010: systematic review of measurement scales. *European Journal of Public Health*, 25(4), 731–740. https://doi.org/10.1093/eurpub/cku193.
- Lovallo, W. R. (2013). Early life adversity reduces stress reactivity and enhances impulsive behavior: Implications for health behaviors. *International Journal of Psychophysiology*, 90(1), 8–16. https://doi.org/10.1016/j.ijpsycho.2012.10.006.



- Lovallo, W. R., Farag, N. H., Sorocco, K. H., Acheson, A., Cohoon, A. J., & Vincent, A. S. (2013). Early life adversity contributes to impaired cognition and impulsive behavior: studies from the Oklahoma Family Health Patterns Project. *Alcoholism: Clinical and Experimental Research*, 37(4), 616–623. https://doi.org/10.1111/acer.12016.
- McEwen, B. S. (2007). Physiology and neurobiology of stress and adaptation: central role of the brain. *Physiological Reviews*, 87 (3), 873–904. https://doi.org/10.1152/physrev.00041.2006.
- Milojevich, H. M., Machlin, L., & Sheridan, M. A. (2020). Early adversity and children's emotion regulation: Differential roles of parent emotion regulation and adversity exposure. *Development* and *Psychopathology*, 32(5), 1788–1798. https://doi.org/10.1017/ S0954579420001273.
- Miyake, A., & Friedman, N. P. (2012). The nature and organization of individual differences in executive functions: Four general conclusions. *Current Directions in Psychological Science*, 21(1), 8–14. https://doi.org/10.1177/0963721411429458.
- Morris, A. S., Silk, J. S., Steinberg, L., Myers, S. S., & Robinson, L. R. (2007). The Role of the Family Context in the Development of Emotion Regulation. *Social Development*, 16(2), 361–388. https://doi.org/10.1111/j.1467-9507.2007.00389.x.
- Ng, W., Diener, E., Aurora, R., & Harter, J. (2009). Affluence, Feelings of Stress, and Well-being. *Social Indicators Research*, 94(2), 257–271. https://doi.org/10.1007/s11205-008-9422-5.
- Pakulak, E., Stevens, C., & Neville, H. (2018). Neuro-, cardio-, and immunoplasticity: Effects of early adversity. *Annual Review of Psychology*, 69(1), 131–156. https://doi.org/10.1146/annurev-psych-010416-044115.
- R Core Team. (2020). *R: A language and environment for statistical computing*. In R Foundation for Statistical Computing. https://www.R-project.org/
- Ravens-Sieberer, U., & Bullinger, M. (2000). KINDL-R. Questionnaire for measuring health-related quality of life in children and adolescents, revised version. Manual. Retrieved from https://www.kindl.org/english/manual
- Ravert, R. D., & Donnellan, M. B. (2020). Impulsivity and Sensation Seeking: Differing Associations with Psychological Well-Being. Applied Research in Quality of Life, 1–13. https://doi.org/10. 1007/s11482-020-09829-y
- Rose, M. H., Nadler, E. P., & Mackey, E. R. (2018). Impulse control in negative mood states, emotional eating, and food addiction are associated with lower quality of life in adolescents with severe obesity. *Journal of Pediatric Psychology*, 43(4), 443–451. https:// doi.org/10.1093/jpepsy/jsx127.
- Segerstrom, S. C., & Smith, G. T. (2019). Personality and coping: Individual differences in responses to emotion. *Annual Review of Psychology*, 70, 651–671. https://doi.org/10.1146/annurev-psych-010418-102917.
- Shonkoff, J. P., Duncan, G. J., Fisher, P. A., Magnuson, K., & Raver, C. (2011). Building the brain's "air traffic control" system: How early experiences shape the development of executive function. Retrieved from https://developingchild.harvard.edu/wp-content/uploads/2011/05/How-Early-Experiences-Shape-the-Development-of-Executive-Function.pdf
- Shulman, E. P., Smith, A. R., Silva, K., Icenogle, G., Duell, N., Chein, J., & Steinberg, L. (2016). The dual systems model: Review, reappraisal, and reaffirmation. *Developmental Cognitive Neuroscience*, 17, 103–117. https://www.ncbi.nlm.nih.gov/pmc/articles/PMC6990093/pdf/main.pdf
- Smith, A. R., Chein, J., & Steinberg, L. (2013). Impact of socioemotional context, brain development, and pubertal maturation on adolescent risk-taking. *Hormones and Behavior*, 64(2), 323–332. https://doi.org/10.1016/j.yhbeh.2013.03.006.
- Smith, K. E., Lavender, J. M., Leventhal, A. M., & Mason, T. B. (2021). Facets of impulsivity in relation to diet quality and

- physical activity in adolescence. *International Journal of Environmental Research and Public Health*, 18(2), 613 https://doi.org/10.3390/ijerph18020613.
- Sprengeler, O., Wirsik, N., Hebestreit, A., Herrmann, D., & Ahrens, W. (2017). Domain-specific self-reported and objectively measured physical activity in children. *International Journal of Environmental Research and Public Health*, 14(3), 242 https://doi.org/10.3390/ijerph14030242.
- Stautz, K., & Cooper, A. (2013). Impulsivity-related personality traits and adolescent alcohol use: a meta-analytic review. *Clinical Psychology Review*, 33(4), 574–592. https://doi.org/10.1016/j.cpr. 2013.03.003.
- Steptoe, A. (2019). Happiness and health. *Annual Review of Public Health*, 40, 339–359. https://doi.org/10.1146/annurev-publhealth-040218-044150
- Thumann, B. F., Börnhorst, C., Michels, N., Veidebaum, T., Solea, A., Reisch, L., Moreno, L. A., Lauria, F., Kaprio, J., Hunsberger, M., Felső, R., Gwozdz, W., De Henauw, S., & Ahrens, W.; IDEFICS and I.Family Consortia. (2019). Cross-sectional and longitudinal associations between psychosocial well-being and sleep in European children and adolescents. *Journal of Sleep Research*, 28(2), e12783. https://doi.org/10.1111/jsr.12783.
- Tov, W., & Diener, E. (2009). Culture and Subjective Well-Being. In: Diener, E. (ed) Culture and Well-Being. Social Indicators Research Series, vol 38. Springer, Dordrecht. https://doi.org/10. 1007/978-90-481-2352-0\_2
- UNESCO Institute for Statistics. (2012). *International Standard Classification and Education ISCED 2011*. S. a. C. O. United Nations Educational. http://uis.unesco.org/sites/default/files/documents/international-standard-classification-of-education-isced-2011-en.pdf
- Whiteside, S. P., & Lynam, D. R. (2001). The five factor model and impulsivity: Using a structural model of personality to understand impulsivity. *Personality and Individual Differences*, 30(4), 669–689. https://doi.org/10.1016/S0191-8869 (00)00064-7.
- Whiteside, S. P., Lynam, D. R., Miller, J. D., & Reynolds, S. K. (2005). Validation of the UPPS impulsive behaviour scale: a four-factor model of impulsivity. *European Journal of Personality*, 19 (7), 559–574. https://doi.org/10.1002/per.556.
- World Health Organization. (2004). Promoting mental health: concepts, emerging evidence, practice: summary report/a report from the World Health Organization, Department of Mental Health and Substance Abuse in collaboration with the Victorian Health Promotion Foundation and the University of Melbourne. World Health Organization. https://apps.who.int/iris/handle/10665/42940
- **Stefanie Do** is a Ph.D. candidate at the University of Bremen and the Leibniz Institute for Prevention Research and Epidemiology BIPS. Her major research interests include Resilience Factors and Mechanisms, Population Health Surveillance and Monitoring and Life Course Epidemiology.
- **Juul M. J. Coumans** is a Ph.D. candidate and Lecturer at the Open University of the Netherlands. Her major research interests include E-Health, Cognition and Health Behaviors.
- **Claudia Börnhorst** is a Statistician at the Leibniz Institute for Prevention Research and Epidemiology BIPS in Bremen (Germany).



Her major research interests include Statistical Methods in Epidemiology, Childhood Obesity and Life Course Epidemiology.

**Dénes Molnár** is a Professor at the University of Pécs (Hungary). His major research interests include Metabolic and Eating Disorders and the Prevention of Adult Diseases in Childhood.

**Hermann Pohlabeln** is a Senior Statistician at the Leibniz Institute for Prevention Research and Epidemiology – BIPS in Bremen (Germany). His major research interests include Cancer Epidemiology, Risk Factors of Childhood Diseases and Statistical Methods in Epidemiology.

**Monica Hunsberger** is a Senior Lecturer at University of Gothenburg (Sweden). Her major research interests include Lifestyle and Obesity Prevention/Intervention.

**Lucia A. Reisch** is a Professor at the Copenhagen Business School (Norway). Her major research interests include Behavioral Economics, Behavioral Public Policy and Sustainable Consumption.

**Stefaan De Henauw** is a Professor at the University of Ghent (Belgium). His major research interests include Child and Adolescent Health, Nutrition and Physical Activity.

**Unna N. Danner** is a Senior Researcher at Altrecht Eating Disorders Rintveld and Utrecht University (the Netherlands). Her major research interests include Eating Disorders, Neuropsychology and Cognition.

**Luis A. Moreno** is a Professor at the University of Zaragoza (Spain). His major research interests include Epidemiological Studies of Diet and Obesity, and Obesity Prevention Programs in Children and Adolescents.

**Paola Russo** is a Senior Researcher at the Institute of Food Sciences of the National Research Council of Italy (CNR) in Avellino (Italy). Her major research interests include Nutrition and Childhood Obesity.

**Wolfgang Ahrens** is a Professor at the University of Bremen and the Leibniz Institute for Prevention Research and Epidemiology – BIPS in Bremen (Germany). His major research interests include Etiology of Cancer and Lifestyle-related Disorders, Childhood Obesity and Surveillance of Non-communicable Diseases.

**Toomas Veidebaum** is the Research Director of the National Institute for Health Development in Talinn (Estonia). His major research interests include Childhood Obesity.

**Antje Hebestreit** is a Senior Researcher at the Leibniz Institute for Prevention Research and Epidemiology – BIPS in Bremen (Germany). Her major research interests include Determinants and Health Consequences of Diet in Child and Adolescent Health.

**Michael Tornaritis** is the Director of the Research and Education Institute of Child health (REF) in Strovolos (Cyprus). His major research interests include Childhood Obesity.

