

An Adaptive Algorithm for the Time Dependent Transport Equation with Anisotropic Finite Elements and the Crank–Nicolson Scheme

Samuel Dubuis¹ · Marco Picasso¹

Received: 22 November 2016 / Revised: 6 July 2017 / Accepted: 7 August 2017 / Published online: 19 August 2017 © The Author(s) 2017. This article is an open access publication

Abstract Anisotropic finite elements and the Crank–Nicolson scheme are considered to solve the time dependent transport equation. Anisotropic a priori and a posteriori error estimates are derived. The sharpness of the error indicator is studied on non-adapted meshes and time steps. An adaptive algorithm in space and time is then designed to control the error at final time. Numerical results show the accuracy of the method.

Keywords Anisotropic a posteriori error estimates · Time dependent transport equation

1 Introduction

Anisotropic adaptive meshes with large aspect ratio have proved to be extremely efficient for partial differential equations with free boundaries or boundary layers, see for instance [1-3] for applications in computational fluid dynamics. In most cases, the adaptive criteria are based on heuristics or interpolation error estimates rather than rigorous a posteriori error estimates. This is particularly the case when the time dependent transport equation is involved, since few a posteriori error estimates are available [4].

In [5], anisotropic a posteriori error estimates were derived for the time dependent transport equation discretized in space only. An adaptive algorithm with meshes having large aspect ratio was proposed. Since the error due to time discretization was not considered, small time steps were used. In this paper, the error due to time discretization is taken into account. More precisely, the order two Crank–Nicolson scheme is used and an appropriate piecewise quadratic time reconstruction is advocated, as in [6]. The quality of our error estimator is first validated on non-adapted meshes and constant time steps. An adaptive algorithm is then

 Marco Picasso marco.picasso@epfl.ch
 Samuel Dubuis samuel.dubuis@epfl.ch

¹ Institute of Mathematics, Station 8, EPFL, 1015 Lausanne, Switzerland

proposed, with goal to build a sequence of anisotropic meshes and time steps, so that the final error is close to a preset tolerance. Numerical results on adapted, anisotropic meshes and time steps show the efficiency of the method.

2 Statement of the Problem and Numerical Schemes

2.1 Problem Setting

Given an open set $\Omega \subset \mathbb{R}^2$, T > 0, $\beta \in C^1(\overline{\Omega})$, div $\beta = 0$, $f \in C([0, T]; L^2(\Omega))$ and $u_0 \in C(\overline{\Omega})$, we are looking for $u : \Omega \times [0, T] \longrightarrow \mathbb{R}$ satisfying the transport problem

$$\begin{cases} \frac{\partial u}{\partial t} + \beta \cdot \nabla u = f \text{ in } \Omega \times (0, T), \\ u = 0 \text{ on } \Gamma^{-} \times (0, T), \\ u(\cdot, 0) = u_{0}, \end{cases}$$
(1)

where $\Gamma^- = \{x \in \partial \Omega : \beta \cdot n < 0\}$, with *n* being the unit outer normal of Ω . With the above assumptions, the problem (1) has a unique solution $u \in C^0([0, T]; L^2(\Omega))$, see for instance [7]. Throughout this paper, it will be assumed that the data *T*, Ω , *f*, β and u_0 are such that *u* is smooth enough to justify all required computations.

It is well known that the classical Galerkin formulation is unsuitable for the transport equation and that some stabilization techniques are necessary. Assume that Ω is a polygon and Γ^- is the union of edges lying on $\partial \Omega$. For any h > 0, let \mathcal{T}_h be a conformal triangulation of $\overline{\Omega}$ into triangles K of diameter h_K less than h. Let V_h be the set of continuous piecewise linear functions on each triangle of \mathcal{T}_h , with zero value on Γ^- . A possible finite element discretization in space is to search for $u_h : \Omega \times (0, T) \longrightarrow \mathbb{R}$ such that $u_h(\cdot, 0) = r_h u_0 (r_h$ is the Lagrange interpolant) and, for all $0 \le t \le T$

$$\int_{\Omega} \left(\frac{\partial u_h}{\partial t} + \beta \cdot \nabla u_h - f \right) (v_h + \delta_h \beta \cdot \nabla v_h) \, dx = 0 \quad \forall v_h \in V_h, \tag{2}$$

where $\delta_h > 0$ is a stabilization parameter that will be specified later on. A numerical study of (2) with anisotropic finite elements has already been proposed in [5], our goal is to take into account an order two in time discretization, namely the Crank–Nicolson scheme. Let N be a non-negative integer and consider a partition $0 = t^0 < t^1 < \cdots < t^N = T$. We denote by $\tau^{n+1} = t^{n+1} - t^n$ the time step, $n = 1, 2, \ldots, N - 1$. Starting from $u_h^0 = r_h u_0$, for $n = 0, 1, \ldots, N - 1$, we are looking for $u_h^{n+1} \in V_h$ such that

$$\int_{\Omega} \left(\partial u_h^{n+1} + \beta \cdot \nabla u_h^{n+1/2} - f^{n+1/2} \right) \left(v_h + \delta_h \beta \cdot \nabla v_h \right) dx = 0 \quad \forall v_h \in V_h,$$
(3)

where

$$\partial u_h^{n+1} = \frac{u_h^{n+1} - u_h^n}{\tau^{n+1}}, \quad u_h^{n+1/2} = \frac{u_h^{n+1} + u_h^n}{2}, \quad f^{n+1/2} = \frac{f(\cdot, t^{n+1}) + f(\cdot, t^n)}{2}.$$

We will only consider one mesh T_h for the theoretical analysis of the scheme (3). Comments are added in the case of dynamic meshes in Sect. 4.2.

351

2.2 Anisotropic Finite Elements

In this paper, anisotropic finite elements will be used, that is to say meshes with possibly large aspect ratio. We will use the notations and results of [8–10], see also [11] for similar results. Let $K \in \mathcal{T}_h$ and $\mathcal{T}_K : \hat{K} \longrightarrow K$ be the affine transformation mapping the reference triangle \hat{K} into K defined by

$$x = T_K(\hat{x}) = M_K \hat{x} + t_K,$$

with $M_K \in \mathbb{R}^{2 \times 2}$, $t_K \in \mathbb{R}^2$. Observe that M_K is invertible, so it admits a singular value decomposition $M_k = R_K^T \Lambda_K P_K$, where R_K and P_K are orthogonal matrices and

$$\Lambda_K = \begin{pmatrix} \lambda_{1,K} & 0\\ 0 & \lambda_{2,K} \end{pmatrix}, \quad \lambda_{1,K} \ge \lambda_{2,K} > 0.$$

We note

$$R_K = \begin{pmatrix} r_{1,K}^T \\ r_{2,K}^T \end{pmatrix},$$

where $r_{1,K}$, $r_{2,K}$ are the unit vectors corresponding to directions of maximum and minimum stretching, respectively, so that $\lambda_{1,K}$, $\lambda_{2,K}$ are the value of maximum and minimum stretching. With these notations, the following interpolation results holds for the Lagrange interpolant r_h [8,9]:

$$\|v - r_h v\|_{L^2(K)}^2 + \lambda_{2,K}^2 \|\nabla (v - r_h v)\|_{L^2(K)}^2 \le C L_K^2(v) \quad v \in H^2(\Omega),$$
(4)

where C > 0 is a constant depending only on the reference triangle \hat{K} , and

$$L_{K}^{2}(v) = \lambda_{1,K}^{4} \int_{K} (r_{1,K}^{T} H(v) r_{1,K})^{2} dx + \lambda_{1,K}^{2} \lambda_{2,K}^{2} \int_{K} (r_{1,K}^{T} H(v) r_{2,K})^{2} dx + \lambda_{2,K}^{4} \int_{K} (r_{2,K}^{T} H(v) r_{2,K})^{2} dx,$$
(5)

where H(v) is the Hessian matrix defined by

$$H(v) = \begin{pmatrix} \frac{\partial^2 v}{\partial x_1^2} & \frac{\partial^2 v}{\partial x_1 \partial x_2} \\ \frac{\partial^2 v}{\partial x_1 \partial x_2} & \frac{\partial^2 v}{\partial x_2^2} \end{pmatrix}.$$
 (6)

The considerations that follow require also the use of Clément's interpolant. Since anisotropic meshes are considered, we assume that each vertex has a number of neighbours bounded from above, uniformly with respect to h. Moreover, we suppose that for each K, the diameter of $\Delta \hat{K} = T_K^{-1}(\Delta K)$, where ΔK is the union of triangles sharing a vertex with K, is uniformly bounded, independently of the mesh geometry. For more details, we refer again to [8–10]. In this framework, the following estimation holds

$$\| v - R_h v \|_{L^2(K)}^2 + \lambda_{2,K}^2 \| \nabla (v - R_h v) \|_{L^2(K)}^2 \le C \omega_K^2(v) \quad v \in H^1(\Omega),$$
(7)

where R_h is the Clément's interpolant, C > 0 is a constant depending only on the reference triangle \hat{K} , and

$$\omega_K^2(v) = \lambda_{1,K}^2(r_{1,K}^T G_K(v) r_{1,K}) + \lambda_{2,K}^2(r_{2,K}^T G_K(v) r_{2,K}),$$
(8)

🖉 Springer

with

$$G_{K}(v) = \begin{pmatrix} \int_{\Delta K} \left(\frac{\partial v}{\partial x_{1}}\right)^{2} dx & \int_{\Delta K} \frac{\partial v}{\partial x_{1}} \frac{\partial v}{\partial x_{2}} dx \\ \int_{\Delta K} \frac{\partial v}{\partial x_{1}} \frac{\partial v}{\partial x_{2}} dx & \int_{\Delta K} \left(\frac{\partial v}{\partial x_{2}}\right)^{2} dx \end{pmatrix}$$

3 Error Estimates

3.1 A Priori Error Estimates

We now prove that the solution of the numerical method (3) converges to that of problem (1) for anisotropic meshes. This has already been proved for isotropic meshes in [12]. The stabilization parameter is kept constant in time and space. The key ingredient of the proof consists in taking test functions of the form $v + \delta_h \frac{\partial v}{\partial t}$ [12] and to observe that, since β is divergence free, we have for all $v \in H^1(\Omega)$ vanishing on Γ^-

$$\int_{\Omega} (\beta \cdot \nabla v) v dx = \int_{\Omega} \frac{1}{2} \operatorname{div}(\beta v^2) dx = \frac{1}{2} \int_{\partial \Omega} (\beta \cdot n) v^2 dx \ge 0.$$
(9)

Since \mathbb{P}_1 finite elements and the Crank–Nicolson method are used, it is expected that the error at final time $||u(T) - u_h^N||_{L^2(\Omega)}$ reduces to $O(h^{3/2} + \tau^2)$ in the isotropic settings.

Theorem 1 Assume that β is not identically zero on Ω . Let u be the solution of (1) and let u_h^N be the solution of (3) with a constant δ_h defined by

$$\delta_h = \frac{\max_{K \in \mathcal{T}_h} \lambda_{2,K}}{2\|\beta\|_{(L^{\infty}(\Omega))^2}}.$$
(10)

Let

$$\tau = \max_{n=0,\dots,N-1} \tau^{n+1}.$$

Assume that the data T, Ω , f, β , u_0 are such that $u \in H^1(0, T; H^2(\Omega))$ and $\frac{\partial^3 u_h}{\partial t^3} \in L^2(0, T; L^2(\Omega))$. Let $e(t^n) = u(t^n) - u_h^n$, n = 0, ..., N. Then, there exists C > 0 independent of the data T, Ω , f, β , u_0 , the mesh size, aspect ratio and the time step such that

$$\begin{aligned} \|e(T)\|_{L^{2}(\Omega)}^{2} + \delta_{h}^{2} \|\beta \cdot \nabla e(T)\|_{L^{2}(\Omega)}^{2} &\leq C \bigg(\|e(0)\|_{L^{2}(\Omega)}^{2} + \delta_{h}^{2} \|\beta \cdot \nabla e(0)\|_{L^{2}(\Omega)}^{2} \\ &+ \int_{0}^{T} \sum_{K \in \mathcal{T}_{h}} \left(\bigg(\frac{1}{\delta_{h}} + \frac{\delta_{h} \|\beta\|_{(L^{\infty}(K))^{2}}^{2}}{\lambda_{2,K}^{2}} \bigg) L_{K}^{2}(u) \\ &+ \bigg(\delta_{h} + \frac{\delta_{h}^{3} \|\beta\|_{(L^{\infty}(K))^{2}}^{2}}{\lambda_{2,K}^{2}} \bigg) L_{K}^{2} \bigg(\frac{\partial u}{\partial t} \bigg) \bigg) dt \bigg) \\ &+ e \left(4T\tau^{4} + 2\delta_{h}\tau^{4} + 16T\tau^{2}\delta_{h}^{2} \right) \int_{0}^{T} \left\| \frac{\partial^{3}u_{h}}{\partial t^{3}} \right\|_{L^{2}(\Omega)}^{2} dt, \end{aligned}$$
(11)

where L_K is defined by (5).

353

Remark 1 In the case of isotropic meshes, $\lambda_{1,K} \simeq \lambda_{2,K} \simeq h_K$ and $L_K^2(u) \le Ch_K^4 |u|_{H^2(K)}^2$, where *C* is independent of the mesh size but can depend on the mesh aspect ratio. Thus, in these settings, (11) reduces to

$$||e(T)||_{L^{2}(\Omega)}^{2} \leq C(h^{3} + \tau^{4}) + h.o.t.,$$

where *h.o.t.* stands for higher order terms.

Remark 2 As already explained in [5], estimate (11) is optimal with respect to the space discretization parameter for anisotropic meshes. Indeed, assume that the solution u depends only on one variable and that the mesh is aligned with the solution, then the estimate (11) reduces to

$$\|e(T)\|_{L^{2}(\Omega)}^{2} \leq C\left(\left(\max_{K\in T_{h}}\lambda_{2,K}\right)^{3}+\tau^{4}\right)+h.o.t.$$

and $\max_{K \in T_h} \lambda_{2,K} \to 0$ is sufficient to ensure the convergence of the numerical method.

Remark 3 We have not been able to prove that

$$\int_0^T \left\| \frac{\partial^3 u_h}{\partial t^3} \right\|_{L^2(\Omega)}^2 dt$$

is bounded independently of h and τ . The proof is not obvious, even for parabolic problems [13], and out of the scope of the present paper. It should be noticed that an a priori error estimate can also be proved introducing the anisotropic equivalent of the hyperbolic projector used in [12]. In this case, only derivatives of the exact solutions

$$\int_0^T \left\| \frac{\partial^3 u}{\partial t^3} \right\|_{L^2(\Omega)}^2 dt, \quad \int_0^T \left\| \frac{\partial^4 u}{\partial t^4} \right\|_{L^2(\Omega)}^2 dt, \quad \sup_{t \in [0,T]} \left\| \frac{\partial^3 u}{\partial t^3} \right\|_{L^2(\Omega)}^2$$

appear in the error bound instead of $\int_0^T \left\| \frac{\partial^3 u_h}{\partial t^3} \right\|_{L^2(\Omega)}^2 dt$. We have completed the proof, which is not presented here since it is significantly longer than the one below.

Remark 4 As in [12], a similar analysis can be performed if div $\beta \neq 0$ under restrictions on *h* and τ , with the price to pay that all the constants involved depends exponentially on the final time and the divergence of β .

Proof Observe that

$$\int_{\Omega} (u(T) - u_h^N)^2 dx + \delta_h^2 \int_{\Omega} (\beta \cdot \nabla (u(T) - u_h^N))^2 dx$$

$$\leq \underbrace{2 \int_{\Omega} (u(T) - u_h(T))^2 dx + 2\delta_h^2 \int_{\Omega} (\beta \cdot \nabla (u(T) - u_h(T)))^2 dx}_{I_1}$$

$$+ \underbrace{2 \int_{\Omega} (u_h(T) - u_h^N)^2 dx + 2\delta_h^2 \int_{\Omega} (\beta \cdot \nabla (u_h(T) - u_h^N))^2 dx}_{I_2},$$

Springer

where $u_h(t)$ is the solution of (2). Then we apply Theorem 3.1 of [5] on I_1 and we obtain

$$\begin{split} &\int_{\Omega} e^{2}(T)dx + \delta_{h}^{2} \int_{\Omega} (\beta \cdot \nabla e(T))^{2} dx \\ &\leq C \left(\int_{\Omega} e^{2}(0)dx + \int_{\Omega} (\beta \cdot \nabla e(0))^{2} dx + \int_{0}^{T} \sum_{K \in \mathcal{T}_{h}} \left(\left(\frac{1}{\delta_{h}} + \frac{\delta_{h} \|\beta\|_{(L^{\infty}(K))^{2}}^{2}}{\lambda_{2,K}^{2}} \right) L_{K}^{2}(u) \right. \\ &+ \left(\delta_{h} + \frac{\delta_{h}^{3} \|\beta\|_{(L^{\infty}(K))^{2}}^{2}}{\lambda_{2,K}^{2}} \right) L_{K}^{2} \left(\frac{\partial u}{\partial t} \right) dt \right) + I_{2}, \end{split}$$
(12)

where C > 0 depends on the reference triangle \hat{K} only. In particular, C is independent of Ω , f, β , u_0 , u, T, N, the mesh size and aspect ratio and the time step.

We now have to estimate I_2 . By using several times the Fundamental Theorem of Calculus, one can derive that

$$\frac{u_h(t^{n+1}) - u_h(t^n)}{\tau^{n+1}} = \frac{\partial_t u_h(t^{n+1}) + \partial_t u_h(t^n)}{2} + r^{n+1},$$
(13)

where

$$r^{n+1} = \frac{1}{2\tau^{n+1}} \int_{t^n}^{t^{n+1}} \left(\int_{t^n}^s \int_{t^n}^t \frac{\partial^3 u_h}{\partial t^3}(\zeta) d\zeta dt + \int_{t^{n+1}}^s \int_{t^n}^t \frac{\partial^3 u_h}{\partial t^3}(\zeta) d\zeta dt \right) ds$$

In particular, we observe that

$$|r^{n+1}|^{2} \leq (\tau^{n+1})^{3} \int_{t^{n}}^{t^{n+1}} \left(\frac{\partial^{3} u_{h}}{\partial t^{3}}(t)\right)^{2} dt.$$
(14)

In the sequel, we will note $e_h^n = u_h(t^n) - u_h^n$. By using (2), (3) and (13), the following relation holds for the numerical error

$$\int_{\Omega} \left(\frac{e_h^{n+1} - e_h^n}{\tau^{n+1}} + \beta \cdot \nabla \left(\frac{e_h^{n+1} + e_h^n}{2} \right) \right) (v_h + \delta_h \beta \cdot \nabla v_h) \, dx$$
$$= \int_{\Omega} r^{n+1} \left(v_h + \delta_h \beta \cdot \nabla v_h \right) \, dx, \quad \forall v_h \in V_h.$$
(15)

Choosing

$$v_h = \frac{e_h^{n+1} + e_h^n}{2} + \delta_h \frac{e_h^{n+1} - e_h^n}{\tau^{n+1}}$$

and using (9), we therefore obtain

$$\begin{split} &\frac{1}{2\tau^{n+1}} \left(\|e_{h}^{n+1}\|_{L^{2}(\Omega)}^{2} - \|e_{h}^{n}\|_{L^{2}(\Omega)}^{2} \right) + \frac{\delta_{h}^{2}}{2\tau^{n+1}} \left(\|\beta \cdot \nabla e_{h}^{n+1}\|_{L^{2}(\Omega)}^{2} - \|\beta \cdot \nabla e_{h}^{n}\|_{L^{2}(\Omega)}^{2} \right) \\ &+ \delta_{h} \int_{\Omega} \left(\frac{e_{h}^{n+1} - e_{h}^{n}}{\tau^{n+1}} + \beta \cdot \nabla \left(\frac{e_{h}^{n+1} + e_{h}^{n}}{2} \right) \right)^{2} dx \\ &\leq \int_{\Omega} r^{n+1} \left(\frac{e_{h}^{n+1} + e_{h}^{n}}{2} + \delta_{h}^{2}\beta \cdot \nabla \left(\frac{e_{h}^{n+1} - e_{h}^{n}}{\tau^{n+1}} \right) \right) dx \\ &+ \delta_{h} \int_{\Omega} r^{n+1} \left(\frac{e_{h}^{n+1} - e_{h}^{n}}{\tau^{n+1}} + \beta \cdot \nabla \left(\frac{e_{h}^{n+1} + e_{h}^{n}}{2} \right) \right) dx. \end{split}$$

Using Cauchy-Schwarz and Young's inequality yields

$$\begin{split} & \frac{1}{2\tau^{n+1}} \left(\|e_h^{n+1}\|_{L^2(\Omega)}^2 - \|e_h^n\|_{L^2(\Omega)}^2 \right) + \frac{\delta_h^2}{2\tau^{n+1}} \left(\|\beta \cdot \nabla e_h^{n+1}\|_{L^2(\Omega)}^2 - \|\beta \cdot \nabla e_h^n\|_{L^2(\Omega)}^2 \right) \\ & + \frac{\delta_h}{2} \int_{\Omega} \left(\frac{e_h^{n+1} - e_h^n}{\tau^{n+1}} + \beta \cdot \nabla \left(\frac{e_h^{n+1} + e_h^n}{2} \right) \right)^2 dx \\ & \leq \|r^{n+1}\|_{L^2(\Omega)} \left\| \frac{e_h^{n+1} + e_h^n}{2} + \delta_h^2 \beta \cdot \nabla \left(\frac{e_h^{n+1} - e_h^n}{\tau^{n+1}} \right) \right\|_{L^2(\Omega)} + \frac{\delta_h}{2} \left\|r^{n+1}\|_{L^2(\Omega)}^2 \right. \end{split}$$

Multiplication by $2\tau^{n+1}$ and use of Cauchy–Schwarz, triangle and Young's inequalities yield after summing from 0 to N - 1

$$\begin{split} \|e_h^N\|_{L^2(\Omega)}^2 + \delta_h^2 \|\beta \cdot \nabla e_h^N\|_{L^2(\Omega)}^2 \\ &+ \delta_h \sum_{n=0}^{N-1} \tau^{n+1} \int_{\Omega} \left(\frac{e_h^{n+1} - e_h^n}{\tau^{n+1}} + \beta \cdot \nabla \left(\frac{e_h^{n+1} + e_h^n}{2} \right) \right)^2 dx \\ &\leq \sum_{n=0}^{N-1} \left(2T \tau^{n+1} + 8T \frac{\delta_h^2}{\tau^{n+1}} + \delta_h \tau^{n+1} \right) \|r^{n+1}\|_{L^2(\Omega)}^2 \\ &+ \sum_{n=0}^{N-1} \frac{\tau^{n+1}}{4T} \left(\|e_h^{n+1}\|_{L^2(\Omega)}^2 + \delta_h^2 \|\beta \cdot \nabla e_h^{n+1}\|_{L^2(\Omega)}^2 \right) \\ &+ \sum_{n=0}^{N-1} \frac{\tau^{n+1}}{4T} \left(\|e_h^n\|_{L^2(\Omega)}^2 + \delta_h^2 \|\beta \cdot \nabla e_h^n\|_{L^2(\Omega)}^2 \right) \\ &\leq \sum_{n=0}^{N-1} \left(2T \tau^{n+1} + 8T \frac{\delta_h^2}{\tau^{n+1}} + \delta_h \tau^{n+1} \right) \|r^{n+1}\|_{L^2(\Omega)}^2 \\ &+ \sum_{n=0}^{N} \frac{\tau^n + \tau^{n+1}}{4T} \left(\|e_h^n\|_{L^2(\Omega)}^2 + \delta_h^2 \|\beta \cdot \nabla e_h^n\|_{L^2(\Omega)}^2 \right). \end{split}$$

Here we use the fact that $e_h^0 = 0$ and we have set $\tau^0 = \tau^{N+1} = 0$. Finally, we use the discrete Gronwall's Lemma (see [14], Lemma 5.1) and we get

$$\begin{split} \|e_{h}^{N}\|_{L^{2}(\Omega)}^{2} + \delta_{h}^{2}\|\beta \cdot \nabla e_{h}^{N}\|_{L^{2}(\Omega)}^{2} + \delta_{h} \sum_{n=0}^{N-1} \tau^{n+1} \int_{\Omega} \left(\frac{e_{h}^{n+1} - e_{h}^{n}}{\tau^{n+1}} + \beta \cdot \nabla \left(\frac{e_{h}^{n+1} + e_{h}^{n}}{2}\right)\right)^{2} \\ & \leq \exp\left(\sum_{n=0}^{N} \frac{\mu_{n}}{1 - \mu_{n}}\right) \sum_{n=0}^{N-1} \left(2T\tau^{n+1} + 8T\frac{\delta_{h}^{2}}{\tau^{n+1}} + \delta_{h}\tau^{n+1}\right) \|r^{n+1}\|_{L^{2}(\Omega)}^{2}, \end{split}$$

where $\mu_n = \frac{\tau^n + \tau^{n+1}}{4T} < 1$. Since $\sum_{n=0}^N \frac{\mu_n}{1-\mu_n} \le 1$ and using (14), we obtain

$$I_2 \le e \left(4T\tau^4 + 16T\delta_h^2\tau^2 + 2\delta_h\tau^4\right) \int_0^T \left\|\frac{\partial^3 u_h}{\partial t^3}\right\|_{L^2(\Omega)}^2 dt.$$
(16)

Estimates (16) and (12) together yield the result.

🖄 Springer

3.2 A Posteriori Error Estimate

We now prove an a posteriori error estimate involving time and space discretization for problem (3). As in [5], the following choice for the stabilization parameter δ_h is advocated. For all $K \in \mathcal{T}_h$, if β is not identically zero on K, then

$$\delta_{h|K} = \frac{\lambda_{2,K}}{2 \left\|\beta\right\|_{(L^{\infty}(K))^2}} \quad \forall K \in \mathcal{T}_h,$$
(17)

else $\delta_{h|K}$ is set to zero. As proposed in [6], we introduce a piecewise quadratic reconstruction of the computed solution in order to recover an $O(\tau^2)$ error estimator. We shall use the following notation

$$\partial^2 u_h^{n+1}(x) = \frac{\frac{u_h^{n+1}(x) - u_h^n(x)}{\tau^{n+1}} - \frac{u_h^n(x) - u_h^{n-1}(x)}{\tau^n}}{\frac{\tau^{n+1} + \tau^n}{2}} \quad x \in \bar{\Omega}, \quad n \ge 1.$$

Then, for n = 1, 2, 3, ..., N - 1, we define

$$u_{h\tau}(x,t) = u_{h}^{n}(x) + (t-t^{n})\partial u_{h}^{n+1}(x) + \frac{1}{2}(t-t^{n})(t-t^{n+1})\partial^{2}u_{h}^{n+1}(x) \quad (x,t) \in \bar{\Omega} \times [t^{n}, t^{n+1}], \quad (18)$$

and for n = 0,

$$u_{h\tau}(x,t) = u_h^0(x) + (t-t^0)\partial u_h^1(x) \quad (x,t) \in \bar{\Omega} \times [t^0,t^1],$$
(19)

Observe that (18) is a Newton polynomial; for every $n \ge 1$, $u_{h\tau}$ is the unique quadratic polynomial in time that equals u_h^{n-1} , u_h^n , u_h^{n+1} , at time t^{n-1} , t^n , t^{n+1} , respectively.

We first prove the following lemma :

Lemma 1 We have, for all $v_h \in V_h$:

$$\int_{\Omega} \left(\frac{\partial u_{h\tau}}{\partial t} + \beta \cdot \nabla u_{h\tau} - f \right) (v_h + \delta_h \beta \cdot \nabla v_h) dx$$
$$= \int_{\Omega} \theta (v_h + \delta_h \beta \cdot \nabla v_h) dx, \qquad (20)$$

where θ is defined, for $(x, t) \in \overline{\Omega} \times [t^n, t^{n+1}]$, by

$$\theta(x,t) = \left(\frac{\tau^n}{2}(t-t^{n+1/2}) + \frac{1}{2}(t-t^n)(t-t^{n+1})\right)\beta \cdot \nabla \partial^2 u_h^{n+1}(x) + f^{n+1/2}(x) + (t-t^{n+1/2})\frac{f^{n+1}(x) - f^{n-1}(x)}{\tau^{n+1} + \tau^n} - f(x,t), \quad n \ge 1,$$
(21)

and

$$\theta(x,t) = (t - t^{1/2})\beta \cdot \nabla\left(\frac{u_h^1 - u_n^0}{\tau^1}\right) + f^{1/2} - f, \quad n = 0.$$
(22)

Proof We start with n = 0. Then

$$\int_{\Omega} \left(\frac{\partial u_{h\tau}}{\partial t} + \beta \cdot \nabla u_{h\tau} \right) (v_h + \delta_h \beta \cdot \nabla v_h) dx$$
$$= \int_{\Omega} \left(\frac{u_h^1 - u_h^0}{\tau^1} + \beta \cdot \nabla u_{h\tau} \right) (v_h + \delta_h \beta \cdot \nabla v_h) dx$$

thus using (3), we get

$$\int_{\Omega} \left(\frac{\partial u_{h\tau}}{\partial t} + \beta \cdot \nabla u_{h\tau} - f \right) (v_h + \delta_h \beta \cdot \nabla v_h) dx$$
$$= \int_{\Omega} \left(\beta \cdot \nabla (u_{h\tau} - u_h^{1/2}) + f^{1/2} - f \right) (v_h + \delta_h \beta \cdot \nabla v_h) dx.$$

The result is then obtained noticing that

$$\int_{\Omega} \left(\beta \cdot \nabla (u_{h\tau} - u_h^{1/2}) \right) (v_h + \delta_h \beta \cdot \nabla v_h) dx$$
$$= \int_{\Omega} \left((t - t^{1/2}) \beta \cdot \nabla \left(\frac{u_h^1 - u_h^0}{\tau^1} \right) \right) (v_h + \delta_h \beta \cdot \nabla v_h) dx$$

For $n \ge 1$, we have

$$\int_{\Omega} \left(\frac{\partial u_{h\tau}}{\partial t} + \beta \cdot \nabla u_{h\tau} \right) (v_h + \delta_h \beta \cdot \nabla v_h) dx = \int_{\Omega} \left(\frac{u_h^{n+1} - u_h^n}{\tau^{n+1}} + (t - t^{n+1/2}) \partial^2 u_h^{n+1} \right) \\ + \beta \cdot \nabla \left(u_h^n + (t - t^n) \frac{u_h^{n+1} - u_h^n}{\tau^{n+1}} + \frac{1}{2} (t - t^n) (t - t^{n+1}) \partial^2 u_h^{n+1} \right) \right) (v_h + \delta_h \beta \cdot \nabla v_h) dx,$$

so that using (3), we have

$$\int_{\Omega} \left(\frac{\partial u_{h\tau}}{\partial t} + \beta \cdot \nabla u_{h\tau} - f \right) (v_h + \delta_h \beta \cdot \nabla v_h) dx$$

=
$$\int_{\Omega} \left((t - t^{n+1/2}) \left(\beta \cdot \nabla \left(\frac{u_h^{n+1} - u_n^n}{\tau^{n+1}} \right) + \partial^2 u_h^{n+1} \right) + f^{n+1/2} - f \right)$$

$$(v_h + \delta_h \beta \cdot \nabla v_h) dx$$

$$+ \int_{\Omega} \beta \cdot \nabla \left(\frac{1}{2} (t - t^n) (t - t^{n+1}) \partial^2 u_h^{n+1} \right) (v_h + \delta_h \beta \cdot \nabla v_h) dx.$$
(23)

We then take the difference of (3) with superscript n and (3) with superscript n-1 to obtain

$$\int_{\Omega} \left(\partial^2 u_h^{n+1} + \beta \cdot \nabla \frac{u^{n+1} - u^{n-1}}{\tau^n + \tau^{n+1}} - \frac{f^{n+1} - f^{n-1}}{\tau^n + \tau^{n+1}} \right) (v_h + \delta_h \beta \cdot \nabla v_h) dx = 0.$$

Inserting into (23) yields the result.

We are now ready to prove our a posteriori error estimate.

Theorem 2 Assume that the data T, Ω , f, β , u_0 are such that $u \in L^2(0, T; H^1(\Omega)) \cap H^1(0, T; L^2(\Omega))$. Let $\delta_{h|K}$ be defined by (17). Let $u_{h\tau}$ be defined by (18), (19) and set $e = u - u_{h\tau}$. Then there exists C > 0, independent of T, Ω , f, β , u_0 , the mesh size, aspect ratio and the time step such that

$$\|e(T)\|_{L^{2}(\Omega)}^{2} \leq C \bigg(\|e(0)\|_{L^{2}(\Omega)}^{2} + \sum_{n=0}^{N-1} \sum_{K \in \mathcal{T}_{h}} \int_{t^{n}}^{t^{n+1}} \bigg(\bigg(\left\| f - \frac{\partial u_{h\tau}}{\partial t} - \beta \cdot \nabla u_{h\tau} \right\|_{L^{2}(K)} + \|\theta\|_{L^{2}(K)} \bigg) \omega_{K}(e) + c_{n} \|\theta\|_{L^{2}(K)}^{2} \bigg) \bigg) dt,$$
(24)

where ω_K is defined by (8), θ by (21) and $c_n = \begin{cases} \tau^1 & n = 0, \\ T & n \ge 1 \end{cases}$.

Proof Let $t \in (t^n, t^{n+1})$, $n \ge 1$. Using (9), (1), (3) and Lemma 1, we have

$$\frac{1}{2}\frac{d}{dt}\int_{\Omega}e^{2}dx \leq \int_{\Omega}\left(\frac{\partial e}{\partial t}e + (\beta \cdot \nabla e)e\right)dx$$

$$= \int_{\Omega}\left(f - \frac{\partial u_{h\tau}}{\partial t} - \beta \cdot \nabla u_{h\tau}\right)edx$$

$$= \int_{\Omega}\left(f - \frac{\partial u_{h\tau}}{\partial t} - \beta \cdot \nabla u_{h\tau}\right)(e - v_{h} - \delta_{h}\beta \cdot \nabla v_{h})dx$$

$$- \int_{\Omega}\theta\left(v_{h} + \delta_{h}\beta \cdot \nabla v_{h}\right)dx.$$
(25)

The triangle and Cauchy-Schwarz inequalities imply

$$\frac{1}{2}\frac{d}{dt}\int_{\Omega}e^{2}dx \leq \sum_{K\in\mathcal{T}_{h}}\left(\left(\left\|f-\frac{\partial u_{h\tau}}{\partial t}-\beta\cdot\nabla u_{h\tau}\right\|_{L^{2}(K)}\right.\right.\\\left.\left.\left.\left.\left.\left.\left.\left.\left|\theta\right|\right|_{L^{2}(K)}\right)\left(\left\|e-v_{h}\right\|_{L^{2}(K)}+\left\|\delta_{h|K}\beta\cdot\nabla v_{h}\right\|_{L^{2}(K)}\right)\right.\right.\right.\right.\\\left.\left.\left.\left.\left.\left.\left.\left.\left|\theta\right|\right|_{L^{2}(K)}\right|\left|e\right|\right|_{L^{2}(K)}\right)\right)\right|_{L^{2}(K)}\right)\right|_{L^{2}(K)}\right)$$

Choosing $v_h = R_h e$, using estimation (7) and definition of $\delta_{h|K}$, we have

$$\|e - R_h e\|_{L^2(K)} + \|\delta_{h|K}\beta \cdot \nabla R_h e\|_{L^2(K)} \le C\omega_K(e),$$
(26)

see [5] for details. Therefore we have

$$\frac{1}{2}\frac{d}{dt} \|e\|_{L^2(\Omega)}^2 \le C \sum_{K \in \mathcal{T}_h} (\alpha_K + \theta_K) \,\omega_K(e) + \sum_{K \in \mathcal{T}_h} \theta_K \,\|e\|_{L^2(K)} \,,$$

where we have set

$$\alpha_K = \left\| f - \frac{\partial u_{h\tau}}{\partial t} - \beta \cdot \nabla u_{h\tau} \right\|_{L^2(K)} \quad \text{and} \quad \theta_K = \|\theta\|_{L^2(K)},$$

and where C denotes a positive constant, independent of T, Ω , f, β , u_0 , the mesh size, aspect ratio and the time step, which may change from line to line. Using the discrete Cauchy–Schwarz and Young's inequalities we therefore obtain

$$\frac{1}{2}\frac{d}{dt}\left\|e\right\|_{L^{2}(\Omega)}^{2} \leq C \sum_{K \in \mathcal{T}_{h}} \left(\alpha_{K} + \theta_{K}\right) \omega_{K}(e) + \frac{1}{2\varepsilon} \sum_{K \in \mathcal{T}_{h}} \theta_{K}^{2} + \frac{\varepsilon}{2} \left\|e\right\|_{L^{2}(\Omega)}^{2},$$

where ε is any positive number. Multiplying by $2e^{-\varepsilon t}$ and integrating between time t^1 and T, we get

$$\|e(T)\|_{L^{2}(\Omega)}^{2} e^{-\varepsilon T} - \|e(t^{1})\|_{L^{2}(\Omega)}^{2} e^{-\varepsilon t^{1}}$$

$$\leq C \sum_{n=1}^{N-1} \sum_{K \in \mathcal{T}_{h}} \int_{t^{n}}^{t^{n+1}} e^{-\varepsilon t} \left((\alpha_{K} + \theta_{K}) \omega_{K}(e) + \frac{1}{\varepsilon} \theta_{K}^{2} \right) dt$$

Finally, we choose $\varepsilon = \frac{1}{T}$ so that the exponential growth in time is eliminated:

$$\|e(T)\|_{L^{2}(\Omega)}^{2} \leq C\left(\left\|e(t^{1})\right\|_{L^{2}(\Omega)}^{2} + \sum_{n=1}^{N-1}\sum_{K\in\mathcal{T}_{h}}\int_{t^{n}}^{t^{n+1}}\left(\left(\alpha_{K}+\theta_{K}\right)\omega_{K}(e) + T\theta_{K}^{2}\right)dt\right).$$
 (27)

In order to estimate $\|e(t^1)\|_{L^2(\Omega)}^2$, we proceed in the same manner to obtain

$$\|e(t^{1})\|_{L^{2}(\Omega)}^{2} \leq C \bigg(\|e(0)\|_{L^{2}(\Omega)}^{2} + \sum_{K \in \mathcal{T}_{h}} \int_{0}^{t^{1}} \big((\alpha_{K} + \theta_{K})\omega_{K}(e) + \tau^{1}\theta_{K}^{2}\big) dt\bigg).$$
(28)

The desired estimate is obtained plugging (28) into (27).

Remark 5 Estimate (24) is not a standard a posteriori estimate since the exact solution *u* is contained in $\omega_K(e)$. However, post-processing techniques can be applied in order to approximate $G_K(e)$, for instance Zienkiewicz–Zhu (ZZ) post-processing. More precisely, we will replace the first order partial derivatives with respect to x_i

$$\frac{\partial(u-u_{h\tau})}{\partial x_i} \text{ by } \Pi_h \frac{\partial u_{h\tau}}{\partial x_i} - \frac{\partial u_{h\tau}}{\partial x_i}, \quad i = 1, 2,$$

where, for any $v_h \in V_h$, for any vertex P of the mesh

$$\Pi_h \frac{\partial v_h}{\partial x_i}(P) = \frac{\sum_{K \in \mathcal{T}_h} \sum_{P \in K} |K| \frac{\partial v_h}{\partial x_i |K|}}{\sum_{K \in \mathcal{T}_h} \sum_{P \in K} |K|}$$

is an approximate $L^2(\Omega)$ projection of $\partial v_h / \partial x_i$ onto V_h . Numerical results already presented in [5,6,15–17] showed the efficiency of ZZ post-processing for anisotropic meshes for elliptic, parabolic, and hyperbolic problems.

Remark 6 The following a posteriori error estimate can also be proved. Starting form (25), we have

$$\frac{1}{2}\frac{d}{dt}\|e\|_{L^{2}(\Omega)}^{2} \leq \int_{\Omega} \left(\frac{\partial e}{\partial t}e + (\beta \cdot \nabla e)e\right) dx = \int_{\Omega} \left(f - \frac{\partial u_{h\tau}}{\partial t} - \beta \cdot \nabla u_{h\tau}\right) e dx.$$

Cauchy-Schwarz inequality implies that

$$\frac{1}{2}\frac{d}{dt}\|e\|_{L^{2}(\Omega)}^{2} \leq \left\|f - \frac{\partial u_{h\tau}}{\partial t} - \beta \cdot \nabla u_{h\tau}\right\|_{L^{2}(\Omega)} \|e\|_{L^{2}(\Omega)},$$

which yields

$$\|e(T)\|_{L^{2}(\Omega)} \leq \|e(0)\|_{L^{2}(\Omega)} + \int_{0}^{T} \left\| f - \frac{\partial u_{h\tau}}{\partial t} - \beta \cdot \nabla u_{h\tau} \right\|_{L^{2}(\Omega)} dt.$$
(29)

Estimate (29) was already pointed out in [4] and is valid for non-smooth solutions. Numerical experiments (not reported here) have shown that (29) is suboptimal for smooth solutions, thus estimate (24) should be preferred for smooth solutions.

Remark 7 We have not been able to prove a lower bound corresponding to estimate (24), this being also the case for parabolic problems with anisotropic finite elements [6]. However, for elliptic problems [16], we have been able to prove a lower bound provided that

$$\lambda_{1,K}^2(r_{1,K}^T G_K(e)r_{1,K}) = \lambda_{2,K}^2(r_{2,K}^T G_K(e)r_{2,K}),$$

that is to say that the error is equidistributed in both directions $r_{1,K}$, $r_{2,K}$.

Remark 8 Estimate (24) can be generalized in the case div $\beta \neq 0$ under the assumptions of the Theorem 2. In this case, the constant involved in (24) depends exponentially on the final time *T* and $\|\text{div }\beta\|_{L^{\infty}(\Omega)}$. Indeed, (25) becomes

$$\begin{split} \frac{1}{2} \frac{d}{dt} \int_{\Omega} e^2 dx &\leq \frac{1}{2} \frac{d}{dt} \int_{\Omega} e^2 dx + \frac{1}{2} \int_{\partial \Omega} (\beta \cdot n) e^2 dx \\ &= \frac{1}{2} \frac{d}{dt} \int_{\Omega} e^2 dx + \frac{1}{2} \int_{\Omega} \operatorname{div} (\beta e^2) dx \\ &= \int_{\Omega} \left(\frac{\partial e}{\partial t} e + (\beta \cdot \nabla e) e \right) dx - \frac{1}{2} \int_{\Omega} (\operatorname{div} \beta) e^2 dx \\ &= \int_{\Omega} \left(f - \frac{\partial u_{h\tau}}{\partial t} - \beta \cdot \nabla u_{h\tau} \right) e dx - \frac{1}{2} \int_{\Omega} (\operatorname{div} \beta) e^2 dx. \end{split}$$

We conclude the proof using the same techniques as in Theorem 2, using the Gronwall's Lemma to control $\frac{1}{2} \int_{\Omega} (\operatorname{div} \beta) e^2 dx$. Therefore, (24) becomes

$$\begin{aligned} \|e(T)\|_{L^{2}(\Omega)}^{2} &\leq e^{\|\operatorname{div}\beta\|_{L^{\infty}(\Omega)}T} C\bigg(\|e(0)\|_{L^{2}(\Omega)}^{2} \\ &+ \sum_{n=0}^{N-1} \sum_{K \in \mathcal{T}_{h}} \int_{t^{n}}^{t^{n+1}} \bigg(\bigg(\bigg\|f - \frac{\partial u_{h\tau}}{\partial t} - \beta \cdot \nabla u_{h\tau}\bigg\|_{L^{2}(K)} \\ &+ \|\theta\|_{L^{2}(K)}\bigg) \,\omega_{K}(e) + c_{n} \,\|\theta\|_{L^{2}(K)}^{2}\bigg)\bigg) dt, \end{aligned}$$

where *C* and c_n are as in Theorem (2).

3.3 A Posteriori Error Indicators

We now define our error indicator

$$\eta = \left((\eta^A)^2 + (\eta^T)^2 \right)^{1/2}.$$

Here the anisotropic error indicator in space η^A is defined by

$$\eta^A = \left(\sum_{n=0}^{N-1} \sum_{K \in \mathcal{T}_h} (\eta^A_{K,n})^2\right)^{1/2}$$

with

$$(\eta_{K,n}^{A})^{2} = \int_{t^{n}}^{t^{n+1}} \left\| f - \frac{\partial u_{h\tau}}{\partial t} - \beta \cdot \nabla u_{h\tau} \right\|_{L^{2}(K)} \omega_{K}(e) dt.$$

The error indicator in time is defined by

$$\eta^{T} = \left(\sum_{n=0}^{N-1} \sum_{K \in \mathcal{T}_{h}} (\eta^{T}_{K,n})^{2}\right)^{1/2}$$

with

$$(\eta_{K,n}^{T})^{2} = c_{n} \int_{t^{n}}^{t^{n+1}} \|\theta\|_{L^{2}(K)}^{2} dt$$
(30)

with θ given in Lemma 1 and c_n as in Theorem 2. The reader should note that the other terms in (24) have not been considered since they are of higher order. In order to check the sharpness of these error indicators, we will compare them to the true errors. To this end, we introduce the effectivity indices *ei* and ei^{ZZ} defined by

$$ei = \frac{\eta}{\|e(T)\|_{L^{2}(\Omega)}}, \quad ei^{ZZ} = \frac{\left(\int_{0}^{T} \|\Pi_{h} \nabla u_{h\tau} - \nabla u_{h\tau})\|_{L^{2}(\Omega)}^{2} dt\right)^{1/2}}{\left(\int_{0}^{T} \|\nabla (u - u_{h\tau})\|_{L^{2}(\Omega)}^{2} dt\right)^{1/2}}$$

Here ei measures the sharpness of our space-time error indicator, whereas ei^{ZZ} measures the quality of our Zienkiewicz–Zhu post-processing.

4 Numerical Experiments

4.1 Numerical Experiments on Non-adapted Meshes with Constant Time Steps

We now investigate the sharpness of our indicators by performing numerical experiments on nonadapted meshes with constant time steps. Problem (1) is considered in the unit square $\Omega = (0, 1)^2$, with T = 0.5, f = 0, $\beta = (1, 0)^T$, the initial condition is given by the smooth function

$$u_0(x_1, x_2) = \tanh(-C((x_1 - 0.25)^2 - 0.01)), \tag{31}$$

 Γ^{-} is the left boundary of Ω , thus the exact solution $u(x_1, x_2, t)$ is given by

$$u(x_1, x_2, t) = u_0(x_1 - t, x_2).$$

The solution is smooth with small variations, except in a thin layer of width controlled by C, the larger C, the smaller the layer, the larger the error for a given mesh size. Several experiments have been performed on anisotropic meshes with aspect ratio varying from 50 to 500, where we keep the time step constant. In what follows, h₁-h₂ denotes the mesh size in the directions x_1 , x_2 and τ is the time step.

We first investigate the sharpness of the anisotropic error indicator in space η^A , choosing $\tau = O(h^2)$ so that the error due to time discretization is negligible, see Tables 1 and 2. It is observed that the $L^2(\Omega)$ error at final time is $\simeq O(h^{1.8})$ while the $L^2(0, T, H^1(\Omega))$ error is $\simeq O(h)$. The post-processed ZZ gradient is asymptotically exact, while the effectivity index *ei* converges to a value close to 20. These results agree with those of [5].

363

h ₁ -h ₂	τ	$e_{L^2(H^1)}$	ei ^{ZZ}	$e(T)_{L^2}$	η^A	η^T	ei
0.01–0.5	0.002	0.125	0.99	0.0013	0.0195	0.00078	14.60
0.005-0.25	0.0005	0.067	1.00	0.00046	0.0073	0.000049	15.77
0.0025-0.125	0.000125	0.034	1.00	0.00015	0.0026	0.0000033	17.22
0.00125-0.0625	0.00003125	0.0168	1.00	0.000044	0.00088	0.00000021	20.09
0.001-0.5	0.000125	0.012	1.00	0.0000107	0.00062	0.00000401	58.31
0.0005-0.25	0.00003125	0.0062	1.00	0.00001	0.00023	0.00000026	20.78

Table 1 Convergence results when $\tau = O(h^2)$ with C = 60 and aspect ratio 50 (rows 1–4) and 500 (rows 5–6)

Table 2 Convergence results when $\tau = O(h^2)$ with C = 240 and aspect ratio 50 (rows 1–4) and 500 (rows 5–6)

h ₁ -h ₂	τ	$e_{L^2(H^1)}$	ei ^{ZZ}	$e(T)_{L^2}$	η^A	η^T	ei
0.01–0.5	0.002	1.23	0.54	0.023	0.099	0.0094	4.40
0.005-0.25	0.0005	0.50	0.77	0.0062	0.041	0.00078	6.72
0.0025-0.125	0.000125	0.21	0.96	0.0013	0.015	0.000055	11.90
0.00125-0.0625	0.00003125	0.10	1.00	0.00028	0.0053	0.0000036	19.07
0.001-0.5	0.00025	0.072	0.99	0.00013	0.0037	0.000023	27.34
0.0005-0.25	0.0000625	0.037	1.00	0.000065	0.0014	0.000015	21.62

Table 3 Convergence results when $h = O(\tau^2)$ with C = 60 and aspect ratio 50 (rows 1–4) and 500 (rows 5–7)

h ₁ -h ₂	τ	$e_{L^2(H^1)}$	ei ^{ZZ}	$e(T)_{L^2}$	η^A	η^T	ei
0.01–0.5	0.025	0.68	0.18	0.046	0.032	0.095	2.21
0.0025-0.125	0.0125	0.22	0.16	0.013	0.0063	0.028	2.09
0.000625-0.03125	0.00625	0.058	0.14	0.0035	0.0010	0.0072	2.09
0.00015625-0.0078125	0.003125	0.015	0.32	0.00089	0.00045	0.0018	2.13
0.001-0.5	0.025	0.68	0.017	0.046	0.0032	0.096	2.07
0.00025-0.125	0.0125	0.22	0.015	0.013	0.00063	0.028	2.03
0.0000625-0.03125	0.00625	0.058	0.025	0.0036	0.00018	0.0073	2.05

Then, we check that the quadratic reconstruction in (18) and (19) yields an error indicator of optimal second order in time. We choose $h \simeq O(\tau^2)$ so that the error due to the space discretization is negligible. The numerical results presented in the Tables 3 and 4 show that both the $L^2(\Omega)$ error at final time and the time indicator η^T are $\simeq O(\tau^2)$. The effectivity index tends to a value close to 2. Note that in this case, e^{iZZ} is away from 1, which implies that the post-processing included in our error indicator in space η^A is not accurate; but this is unimportant since η^A is much smaller than the error indicator in time η^T .

In order to check that the effectivity index does not depend on Ω and T, we reproduce the same experiment on a domain $\Omega = (0, 10) \times (0, 1)$ for several values of the final time

h ₁ -h ₂	τ	$e_{L^2(H^1)}$	ei ^{ZZ}	$e(T)_{L^2}$	η^A	η^T	ei
0.01–0.5	0.025	6.18	0.11	0.24	0.15	0.84	3.66
0.0025-0.125	0.0125	4.28	0.047	0.12	0.033	0.38	3.16
0.000625-0.03125	0.00625	2.15	0.048	0.050	0.0059	0.12	2.42
0.00015625-0.0078125	0.003125	0.75	0.039	0.016	0.0026	0.034	2.11
0.0000390625-0.001953125	0.0015625	0.21	0.13	0.042	0.0018	0.0087	2.11
0.001-0.5	0.025	6.37	0.011	0.24	0.015	0.94	3.9
0.00025-0.125	0.0125	4.30	0.0045	0.12	0.0034	0.39	3.17
0.0000625-0.03125	0.00625	2.15	0.0039	0.051	0.0010	0.12	2.42
0.000015612-0.0078125	0.003125	0.75	0.011	0.016	0.00076	0.034	2.10

Table 4 Convergence results when $h = O(\tau^2)$ with C = 240 and aspect ratio 50 (rows 1–5) and 500 (rows 6–8)

Table 5 Convergence results when $\Omega = [0, 10] \times [0, 1]$ and <i>T</i>	T	$e_{L^2(H^1)}$	ei ^{ZZ}	$e(T)_{L^2}$	η^A	η^T	ei
varies; $h_1 = 0.000625$, $h_2 = 0.03125$, $\tau = 0.000125$	0.5	0.014	1.00	0.000031	0.00070	0.000015	22.63
	1	0.0205	1.00	0.000043	0.00099	0.000019	22.87
	1.5	0.024	1.00	0.000052	0.0012	0.000023	23.31
	5	0.045	1.00	0.000085	0.0022	0.000041	26.25
	9.5	0.073	1.00	0.00013	0.0031	0.000056	23.12
Table 6 Convergence results when $\Omega = [0, 10] \times [0, 1]$ and <i>T</i>	T	$e_{L^2(H^1)}$	ei ^{ZZ}	$e(T)_{L^2}$	η^A	η^T	ei
varies; $h_1 = 0.000625$, $h_2 = 0.03125$, $\tau = 0.00625$	0.5	0.059	0.24	0.0036	0.0018	0.0073	2.11
$n_2 = 0.05125, t = 0.00025$	1	0.16	0.12	0.0071	0.0025	0.014	2.08
	1.5	0.29	0.084	0.011	0.0031	0.021	2.08
	5	1.59	0.028	0.032	0.0057	0.073	2.21
	9.5	3.60	0.017	0.057	0.0079	0.14	2.43

T. The corresponding results are presented in Tables 5 and 6 for C = 60 and meshes with aspect ratio 50. The effectivity index remains close to the values obtained previously.

In order to obtain an effectivity index close to one, we divide the space indicator η^A by 20 and the time indicator η^T by 2. We report the result obtain in Tables 7 and 8 where we consider the normalized error indicator

$$\sqrt{\frac{(\eta^A)^2}{400} + \frac{(\eta^T)^2}{4}}.$$

The corresponding effectivity index is shown to be near a value of 1 when $h^{3/2} = O(\tau^2)$. In the sequel, we will always consider the normalized indicators without introducing new notations.

<i>h</i> ₁ - <i>h</i> ₂	τ	$e_{L^2(H^1)}$	ei ^{ZZ}	$e(T)_{L^2}$	$\eta^A/20$	$\eta^T/2$	ei
0.01-0.05	0.005	0.13	0.96	0.0025	0.001	0.0024	1.02
0.004-0.2	0.0025	0.049	0.98	0.0007	0.00015	0.00060	0.93
0.0016-0.08	0.00125	0.022	1.00	0.00016	0.000077	0.00015	1.03
0.00064-0.032	0.000625	0.0084	1.00	0.000038	0.00002	0.000038	1.12
0.001-0.5	0.0005	0.012	1.00	0.000020	0.000040	0.000027	1.7
0.0004-0.2	0.00025	0.0047	1.00	0.000010	0.0000086	0.0000068	1.16
0.00016-0.08	0.000125	0.0021	1.00	0.00000304	0.0000026	0.0000017	1.01

Table 7 Convergence results with the normalized error indicator when $h^{3/2} = O(\tau^2)$ with C = 60 and aspect ratio 50 (rows 1–4) and 500 (rows 5–7)

Table 8 Convergence results with the normalized error indicator when $h^{3/2} = O(\tau^2)$ with C = 240 and aspect ratio 50 (rows 1–4) and 500 (rows 5–7)

h ₁ -h ₂	τ	$e_{L^2(H^1)}$	ei ^{ZZ}	$e(T)_{L^2}$	$\eta^A/20$	$\eta^T/2$	ei
0.01-0.05	0.005	1.43	0.47	0.031	0.0053	0.028	0.91
0.004-0.2	0.0025	0.55	0.52	0.010	0.0014	0.01	1.01
0.0016-0.08	0.00125	0.18	0.703	0.0027	0.00045	0.0028	1.03
0.00064-0.032	0.000625	0.06	0.83	0.00069	0.00012	0.00070	1.04
0.001-0.5	0.0005	0.075	0.96	0.00044	0.00020	0.00046	1.12
0.0004-0.2	0.00025	0.029	0.98	0.00012	0.000051	0.00011	1.04
0.00016-0.08	0.000125	0.013	1.00	0.000032	0.000015	0.000029	1.1

4.2 An Adaptive Algorithm in Space and Time

Although the analysis in Sect. 3 is restricted to a single mesh T_h , we now present an adaptive space-time algorithm which involves several meshes. Then the question of interpolation between meshes is discussed.

The goal of the adaptive space-time algorithm is to control $||e(T)||_{L^2(\Omega)}$. Given a prescribed tolerance *TOL*, we want to ensure that

$$0.75 \, TOL \le \left(\frac{(\eta^A)^2 + (\eta^T)^2}{T}\right)^{1/2} \le 1.25 \, TOL$$

A sufficient condition is to ensure that, for n = 0, 1, 2, ..., N - 1

$$\frac{0.75^2 \, TOL^2 \, \tau^{n+1}}{2} \le \sum_{K \in \mathcal{T}_h} (\eta^A_{K,n})^2 \le \frac{1.25^2 \, TOL^2 \, \tau^{n+1}}{2},\tag{32}$$

and

$$\frac{0.75^2 \, TOL^2 \, \tau^{n+1}}{2} \le \sum_{K \in \mathcal{T}_h} (\eta_{K,n}^T)^2 \le \frac{1.25^2 \, TOL^2 \, \tau^{n+1}}{2}.$$
(33)

The main steps of the adaptive algorithm are summarized in Fig. 1. At each time step, a new mesh is built, whenever needed. Then, the previous finite element approximation, u_h^n , has to be interpolated in order to compute the current one, u_h^{n+1} . More precisely, if we denote

Set $\mathcal{T}^0_{h,0}, u^0_h, n = 0, t = 0, \tau^1, i = 0.$ while t < T do Initialization. Time loop $t = t + \tau^{n+1}$ Increment next time step Compute u_h^{n+1} on $\mathcal{T}_{h,i}^n$ for $K \in \mathcal{T}_{h,i}^{n}$ do Compute $\eta^A_{K,n}, \eta^T_{K,n}$ Error estimators end for if (32) and (33) are satisfied then $\mathcal{I}_{h,0}^{n+1} = \mathcal{I}_{h,i}^{n}, \tau^{n+2} = \tau^{n+1}$ Mesh and time step are correct $\begin{array}{c} \mathcal{T}_{h,0}^{n+1} \\ i=0 \end{array}$ n = n + 1Go to next iteration else $t = t - \tau^{n+1}$ if (32) is not satisfied then Mesh adaptation Build new adapted mesh $T_{h,i+1}^n$ if n > 0 then $u_h^n = \pi_{h,i+1}^n u_h^n$ Interpolate the old solution on the new mesh end if i = i + 1end if if (33) is not satisfied then Time adaptation If $\sum_{K \in \mathcal{T}_k} (\eta_{K,n}^T)^2$ is too big (resp. too small), decrease (resp. increase) τ^{n+1} end if end if end while

Fig. 1 Adaptive algorithm. The index *i* denotes the number of remeshing required to build an acceptable mesh at current time, starting from the mesh accepted at previous time

by $\mathcal{T}_{h,i}^n$ and $\mathcal{T}_{h,i+1}^n$ two successive meshes generated at time t^{n+1} , and by $V_{h,i}^n$, $V_{h,i+1}^n$ the associated finite elements spaces, we consider the interpolation operator

$$\pi_{h,i+1}^n: V_{h,i}^n \longrightarrow V_{h,i+1}^n.$$

If a new mesh has to be built, then we interpolate the values of u_h^n from $V_{h,i}^n$ to $V_{h,i+1}^n$ and compute $u_h^{n+1} \in V_{h,i+1}^n$ such that

$$\int_{\Omega} \left(\frac{u_h^{n+1} - \pi_{h,i+1}^n u_h^n}{\tau^{n+1}} + \frac{1}{2} \beta \cdot \nabla \left(u_h^{n+1} + \pi_{h,i+1}^n u_h^n \right) - f^{n+1/2} \right) (v_h + \delta_h \beta \cdot \nabla v_h) = 0,$$
(34)

for all $v_h \in V_{h,i+1}^n$ Five interpolation operators have been considered.

- the linear Lagrange interpolation,
- the exact L^2 projection [5,18],
- the conservative algorithm of [19],
- the Ritz hyperbolic projection [12],
- the modified hyperbolic projection defined below.

We give more details on the last choice. For $g \in H^1(\Omega)$, we define $\pi_{h,i+1}^n : H^1(\Omega) \to V_{h,i+1}^n$ by

$$\int_{\Omega} \pi_{h,i+1}^{n} g v_{h} dx + \int_{\Omega} (\delta_{h} \beta \cdot \nabla \pi_{h,i+1}^{n} g) (\delta_{h} \beta \cdot \nabla v_{h}) dx$$
$$= \int_{\Omega} g v_{h} dx + \int_{\Omega} (\delta_{h} \beta \cdot \nabla g) (\delta_{h} \beta \cdot \nabla v_{h}) dx, \forall v_{h} \in V_{h,i+1}^{n}.$$
(35)

The projection $\pi_{h,i+1}^n$ clearly satisfies the following property

$$\|\pi_{h,i+1}^{n}g\|_{L^{2}(\Omega)}^{2} + \|\delta_{h}\beta \cdot \nabla\pi_{h,i+1}^{n}g\|_{L^{2}(\Omega)}^{2} \le \|g\|_{L^{2}(\Omega)}^{2} + \|\delta_{h}\beta \cdot \nabla g\|_{L^{2}(\Omega)}^{2}.$$
 (36)

Stability of the scheme (34) is not guaranteed with the four first interpolation operators. Stability can be proven when $\pi_{h\,i+1}^n$ is defined by (35) and δ_h constant.

Lemma 2 Assume that δ_h is constant and f = 0. Let u_h^{n+1} be the solution of (34) with $\pi_{h,i+1}^n$ being defined by (35). Then, we have

$$\int_{\Omega} (u_h^{n+1})^2 dx + \delta_h^2 \int_{\Omega} (\beta \cdot \nabla u_h^{n+1})^2 dx \le \int_{\Omega} (u_h^n)^2 dx + \delta_h^2 \int_{\Omega} (\beta \cdot \nabla u_h^n)^2 dx, \quad \forall n = 0, \dots, N.$$

Proof Choose

$$u_h = \frac{u_h^{n+1} + \pi_{h,i+1}^n u_h^n}{2} + \delta_h \frac{u_h^{n+1} - \pi_{h,i+1}^n u_h^n}{\tau^{n+1}}$$

in (34). Using (9) yields

v

$$\begin{split} &\frac{1}{2\tau^{n+1}} \int_{\Omega} (u_h^{n+1})^2 dx + \delta_h \int_{\Omega} \left(\frac{u_h^{n+1} - \pi_{h,i+1}^n u_h^n}{\tau^{n+1}} + \beta \cdot \left(\frac{u_h^{n+1} + \pi_{h,i+1}^n u_h^n}{2} \right) \right)^2 dx \\ &+ \frac{1}{2\tau^{n+1}} \delta_h^2 \int_{\Omega} (\beta \cdot \nabla u_h^{n+1})^2 dx \\ &\leq \frac{1}{2\tau^{n+1}} \int_{\Omega} (\pi_{h,i+1}^n u_h^n)^2 dx + \frac{1}{2\tau^{n+1}} \delta_h^2 \int_{\Omega} (\beta \cdot \nabla \pi_{h,i+1}^n u_h^n)^2 dx. \end{split}$$

We conclude by multiplying on each side by $2\tau^{n+1}$ and using (36).

This stability result has a little interest in practice since δ_h is not constant for adapted meshes. In the numerical experiments, the best results have been obtained using the conservative algorithm of [19], the other four interpolation operators are shown to be less accurate.

The BL2D software [20] is used in order to build anisotropic meshes, the indicator $(\eta_K^A)^2$ being equidistributed in the directions of maximum and minimum stretching $r_{1,K}$, $r_{2,K}$. Each triangle K is aligned with the eigenvectors of the error gradient matrix $G_K(e)$, where ZZ post-processing is used in order to approximate $\partial e/\partial x_i$. We shortly describe this remeshing procedure. Since the BL2D software uses informations about vertices, we need to translate the error indicator η^A from triangles to vertices. We define, for all $K \in T_h$, the anisotropic error indicator in direction $r_{i,K}$, by

$$(\eta_{K,n}^{A,i})^2 = \int_{t^n}^{t^{n+1}} \left\| f - \frac{\partial u_{h\tau}}{\partial t} - \beta \cdot \nabla u_{h\tau} \right\|_{L^2(K)} (\lambda_{i,K}^2 r_{i,K}^T G_K(e) r_{i,K})^{1/2} dt, \quad i = 1, 2,$$

and for all vertex P

$$\eta_{P,n}^{A,i} = \left(\sum_{\substack{K \in \mathcal{T}_h \\ P \in K}} (\eta_{K,n}^{A,i})^4 \right)^{1/4}, \quad i = 1, 2.$$

Then, a sufficient condition to ensure (32) is the following. For all vertex P of the mesh, $\eta_{P,n}^{A,i}$ should satisfy

$$\frac{3}{2} \frac{0.75^4 TOL^4 (\tau^{n+1})^2}{4N_v^2} \le (\eta_{P,n}^{A,i})^4 \le \frac{3}{2} \frac{1.25^4 TOL^4 (\tau^{n+1})^2}{4N_v^2}, \quad i = 1, 2.$$
(37)

Hereabove, the factor 3 is due to the fact that summing over all vertices is equivalent to summing 3 times over all triangles; the factor 1/2 to the fact that the error is equidistributed

Deringer

in both directions $r_{1,K}$, $r_{2,K}$. Also, N_v denotes the number of vertices of the current mesh. The remeshing procedure is then the following : for every P, we set

$$\lambda_{i,P} = \frac{\sum_{\substack{K \in \mathcal{T}_h \\ P \in K}} \lambda_{i,K}}{\sum_{\substack{K \in \mathcal{T}_h \\ P \in K}} 1}, \quad i = 1, 2.$$

If (37) is not satisfied, we modify $\lambda_{i,P}$ by a factor β , else we keep it as is. Based on these stretching values, a new mesh will be generated by the BL2D software. The results for example (31) hereafter have been obtained setting $\beta = \frac{2}{3}$, while $\beta = \frac{1}{2}$ was set for example (38).

4.3 Numerical Results with Adapted Meshes and Adapted Time Steps

We now analyse the efficiency of the adaptive algorithm of Fig. 1. We first consider example (31) with C = 60. The initial mesh is an isotropic mesh with mesh size h = 0.01, while the initial time step is taken as $\tau^1 = 0.002$. The mesh and solution at final time are shown in Figs. 2 and 3 when using conservative interpolation [19], C = 240 and TOL = 0.001.

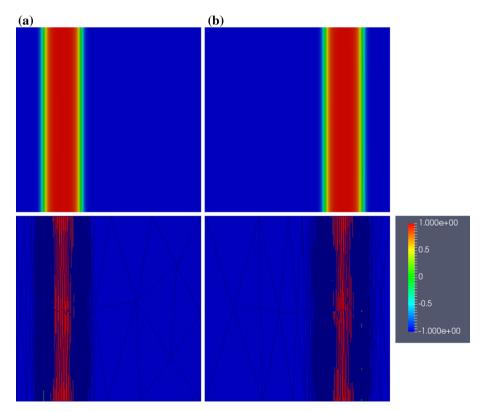


Fig. 2 Example (31). Mesh and solution with C = 240 and TOL = 0.001. Conservative interpolation between meshes is used **a** t = 0 **b** t = 0.5

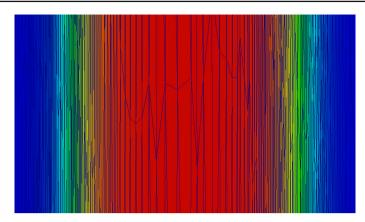


Fig. 3 Example (31). Zoom of Fig. 2 at final time

N_v :	Number of vertices of the mesh at final time
N_{τ} :	Number of time steps
N_m :	Number of remeshings
N_c :	Number of time step changes
<i>ar</i> :	Maximum aspect ratio at final time, the aspect ratio on an element K being $\lambda_{1,K}/\lambda_{2,K}$
\overline{ar} :	Average aspect ratio at final time

Table 9 Additional notations for the analysis of the adaptive algorithm

We investigate the number of vertices, aspect ratio, number of time steps and remeshings, for various values of the prescribed tolerance *TOL*. The notations are summarized in Table 9, the results in Table 10. The observations are the following when using conservative interpolation.

- The error at final time is approximatively divided by 2 when TOL is divided by 2.
- Both effectivity indices ei and ei^{ZZ} are close to one,
- The number of remeshing depends on the exact solution u (the larger C, the larger N_m).
- Since the solution depends only on the x_1 variable, the total number of vertices at final time is only doubled as the tolerance is divided by two (it should be multiplied by four with isotropic meshes).
- The total number of time steps is multiplied by $\sqrt{2}$ as the tolerance is divided by 2, which confirms the second order convergence of the error indicator in time η^T .

Linear interpolation, the L^2 projection, the Ritz hyperbolic projection and the modified hyperbolic projection (35) yield worse results, for instance the ZZ effectivity index is away of one. This has already been been observed in [5,17] for hyperbolic problems, whereas interpolation between meshes seems not to be an issue for parabolic problems [6].


The last test case is the stretching of a circle in a vortex flow. We again set $\Omega = (0, 1)^2$, T = 4. The initial condition is given by

$$u_0(x_1, x_2) = \tanh\left(-C(\sqrt{(x_1 - 0.5)^2 + (x_2 - 0.75)^2} - 0.15)\right),\tag{38}$$

D Springer

Table 10 Example (31)	ample (31)											
TOL	$e(T)_{L^2}$	ei	$e_{L^{2}(H^{1})}$	ei ^{ZZ}	η^A	η^T	ar	ār	N_{V}	N_{τ}	N_m	N_c
0.001	0.0049	0.14	0.093	0.82	0.00048	0.00046	475	78	516	366	38	284
0.0005	0.00202	0.17	0.053	0.9	0.00024	0.00023	565	82	1081	525	39	383
0.00025	0.0011	0.15	0.034	0.89	0.00012	0.00011	754	110	2031	764	33	396
0.000125	0.00046	0.18	0.0203	0.93	0.000062	0.000055	1225	139	3960	1202	35	422
0.001	0.012	0.054	0.303	0.44	0.00049	0.00045	1042	212	581	1632	98	1310
0.0005	0.0043	0.077	0.14	0.60	0.00024	0.00023	1588	224	1620	2312	94	1499
0.00025	0.0015	0.11	0.068	0.8	0.00012	0.00011	2306	233	4050	3222	84	1506
0.000125	0.0012	0.072	0.046	0.73	0.000062	0.000056	4810	380	5631	6965	105	932
0.001	0.00084	0.8	0.079	0.98	0.00049	0.00046	261	70	446	350	41	295
0.0005	0.00038	0.88	0.048	0.99	0.00025	0.00023	992	104	846	497	39	324
0.00025	0.00017	0.99	0.030	1.00	0.00012	0.00011	1153	140	1696	711	41	407
0.000125	0.000082	1.03	0.019	1.00	0.000063	0.000056	1983	192	3032	1016	45	547
0.001	0.000904	0.73	0.15	0.92	0.00049	0.00045	1170	208	671	1507	95	1031
0.0005	0.00042	0.79	0.088	0.96	0.00024	0.00022	2095	183	1967	2154	94	1209
0.00025	0.00019	0.89	0.054	0.99	0.00012	0.00011	2256	271	3307	3007	06	1452
0.000125	0.000086	0.96	0.034	1.00	0.000062	0.000056	3600	362	6623	4280	91	1825
Convergence (rows 9–12) (Convergence results for the adaptive (rows 9–12) $C = 240$ (rows 13–16)	(1)	thm with linear	interpolation	(rows 1-8) C =	algorithm with linear interpolation (rows 1–8) $C = 60$ (rows 1–4) $C = 240$ (rows 5–8) and conservative interpolation (rows 9–16) $C = 60$	7 = 240 (row	's 5–8) and c	onservative i	nterpolation	(rows 9–16)	C = 60

Fig. 4 Example (38). Mesh and solution at time t = 0, 1, 2, 3, 4, with C = 240 and TOL = 0.025. Conservative interpolation between meshes is used



where C = 60 or C = 240. No boundary conditions along $\partial \Omega$ are prescribed. The velocity field is defined by

$$\beta = \begin{pmatrix} -2\sin(\pi y)\cos(\pi y)\sin^2(\pi x)\cos(0.25\pi t)\\ 2\sin(\pi y)\cos(\pi y)\sin^2(\pi x)\cos(0.25\pi t) \end{pmatrix}.$$

The exact solution is not known, however, since the flow is reversed at t = 2, we must have $u(x_1, x_2, 4) = u_0(x_1, x_2)$.

This example is not covered by our our theory, since the velocity field β depends on time. Although the anisotropic error indicator in space η^A remains valid even for a time dependent velocity field β , the error indicator in time η^T should be modified. However, this is beyond the scope of the present study. Nevertheless, the use of the time indicator η^T defined by (30) yields good results. Several meshes and numerical solutions are presented in Fig. 4 when

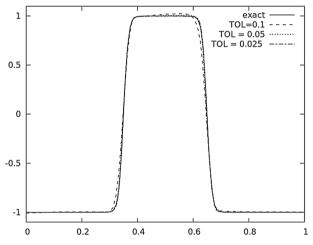


Fig. 5 Example (38). Exact and numerical solutions at time T = 4 with C = 60. Plot of $u_{h\tau}$ with respect to x_1 along the line $x_2 = 0.75$. Conservative interpolation between meshes is used

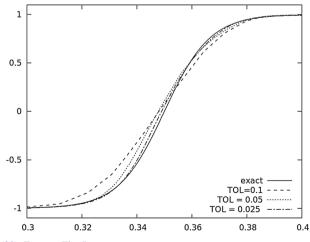


Fig. 6 Example (38). Zoom at Fig. 5

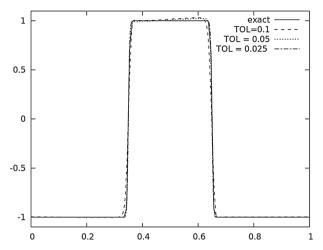


Fig. 7 Example (38). Exact and numerical solutions at time T = 4 with C = 240. Plot of $u_{h\tau}$ with respect to x_1 along the line $x_2 = 0.75$. Conservative interpolation between meshes is used

Table 11 Exemple 38	TOL	$e(T)_{L^2}$		Nv	Ντ
	0.1	0.026		928	705
	0.05	0.019		2565	1334
Stretching of a circle in a vortex	0.025	0.01	0.01 7259		2366
flow. Convergence results for the adaptive algorithm with $C = 60$	0.0125	0.0048		23,873	4413
(rows 1–4), $C = 240$, (rows 4–6).	0.1	0.049	0.049 1315		2577
Conservative interpolation	0.05	0.02 3779		5951	
between meshes is used	0.025	0.007		10,040	11,418
Table 12 Exemple 38	h	τ	$e(T)_{L^2}$	Nv	Ντ
	0.01	0.001	0.11	12,191	4000
	0.005	0.0004	0.057	48,354	10,000
Stretching of a circle in a vortex	0.0025	0.00016	0.025	192,657	25,000
flow. Convergence results with non-adapted meshes and constant	0.01	0.001	0.15	12,191	4000
time steps $(\tau^2 = O(h^{3/2}))$ with	0.005	0.0004	0.1	48,354	10,000
C = 60 (rows 1–3), $C = 240$, (rows 4–6)	0.0025	0.00016	0.071	192,657	25,000

TOL = 0.025 and conservative interpolation is used. In Figs. 5, 6, 7, and 8 and Table 11 we have checked convergence of the computed solution at final time for several values of TOL. For comparison, we present in Table 12 results with non-adapted uniform meshes and constant time steps. In Fig. 9, we compare the solution computed on a non-adapted meshes with the one obtained with the largest value TOL = 0.1 of the adaptive algorithm. Clearly, the coarsest adapted solution is more accurate than the finest non-adapted one. Note that the number of vertices of the non-adapted mesh is 200 larger than that of adapted meshes.

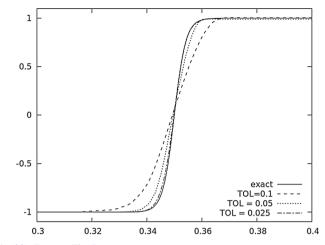


Fig. 8 Example (38). Zoom at Fig. 7

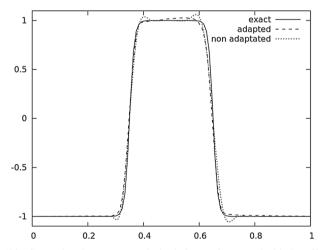


Fig. 9 Example (38). Comparison between numerical solutions at time T = 4 with C = 60. Plot of $u_{h\tau}$ with respect to x_1 along the line $x_2 = 0.75$. The adapted solution is computed with the Fig. 1 with TOL = 0.1. The non-adapted solution is computed on a fix uniform mesh with constant time steps (h = 0.0025, $\tau = 0.00016$)

Acknowledgements Frédéric Alauzet is acknowledged for providing the Wolf-Interpol program corresponding to conservative interpolation [19]. Swarnendu Sil is acknowledged for pointing out reference [7].

Open Access This article is distributed under the terms of the Creative Commons Attribution 4.0 International License (http://creativecommons.org/licenses/by/4.0/), which permits unrestricted use, distribution, and reproduction in any medium, provided you give appropriate credit to the original author(s) and the source, provide a link to the Creative Commons license, and indicate if changes were made.

References

- Alauzet, F., Loseille, A.: A decade of progress on anisotropic mesh adaptation for computational fluid dynamics. Comput. Aided Des. 72, 13–39 (2016)
- Castro-Diaz, M.J., Hecht, F., Mohammadi, B., Pironneau, O.: Anisotropic unstructured mesh adaption for flow simulations. Int. J. Numer. Methods Fluids 25, 475–491 (1997)
- Coupez, T.: Metric construction by length distribution tensor and edge based error for anisotropic adaptive meshing. J. Comput. Phys. 230, 2391–2405 (2011)
- Cockburn, B., Gremaud, P.-A.: Error estimates for finite element methods for scalar conservation laws. SIAM J. Numer. Anal. 33, 522–554 (1996)
- Bourgault, Y., Picasso, M.: Anisotropic error estimates and space adaptivity for a semidiscrete finite element approximation of the transient transport equation. SIAM J. Sci. Comput. 35, A1192–A1211 (2013)
- Lozinski, A., Picasso, M., Prachittham, V.: An anisotropic error estimator for the Crank–Nicolson method: application to a parabolic problem. SIAM J. Sci. Comput. 31, 2757–2783 (2009)
- Bardos, C.: Problèmes aux limites pour les équations aux dérivées partielles du premier ordre à coefficients réels; théorèmes d'approximations; application à l'équation du transport. Ann. Sci. de l' É.N.S 3, 185–233 (1970)
- 8. Formaggia, L., Perotto, S.: New anisotropic a priori error estimates. Numer. Math. 89, 641–667 (2001)
- 9. Formaggia, L., Perotto, S.: Anisotropic error estimates for elliptic problems. Numer. Math. 94, 67–92 (2003)
- Micheletti, S., Perotto, S., Picasso, M.: Stabilized finite elements on anisotropic meshes: a priori error estimates for the advection-diffusion and the Stokes problems. SIAM J. Numer. Anal 41, 1131–1162 (2003)
- 11. Kunert, G.: An a posteriori residual error estimator for the finite element method on anisotropic tetrahedral meshes. Numer. Math. **86**, 471–490 (2000)
- Burman, E.: Consistent SUPG-method for transient transport problems: stability and convergence. Comput. Methods Appl. Mech. Eng. 199, 1114–1123 (2010)
- 13. Quarteroni, A., Valli, A.: Numerical Approximation of Partial Differential Equations. Springer, Berlin (2008)
- Heywood, J., Rannacher, R.: Finite-element approximation of the nonstationary Navier-Stokes problem. Part iv: error analysis for second-order time discretization. SIAM J. Numer. Anal 27, 353–384 (1990)
- Picasso, M.: An anisotropic error estimator indicator based on Zienkiewicz–Zhu error estimator: application to elliptic and parabolic problems. SIAM J. Sci. Comput. 24, 1328–1355 (2003)
- Picasso, M.: Adaptive finite elements with large aspect ratio based on an anisotropic error estimator involving first order derivatives. Comput. Methods Appl. Mech. Eng. 196, 14–23 (2006)
- Picasso, M.: Numerical study of an anisotropic error estimator in the L²(H¹) norm for the finite element discretization of the wave equation. SIAM J. Sci. Comput. 32, 2213–2234 (2010)
- Farell, P.E., Piggott, M.D., Pain, C.C., Gorman, G.J., Wilson, C.R.: Conservative interpolation between unstructured meshes via supermesh construction. Comput. Methods Appl. Mech. Eng. 198, 2632–2642 (2009)
- Alauzet, F., Mehrenberger, M.: P¹-conservative solution interpolation on unstructured triangular meshes. Int. J. Numer. Methods Eng. 84, 1552–1588 (2010)
- Laug, P., Borouchaki, H.: The BL2D Mesh Generator: Beginner's Guide, User's and Programmer's Manual, Technical report RT-0194. Institut National de Recherche en Informatique et Automatique (INRIA), Rocquencourt (1996)