ORIGINAL PAPER



Efficacy of trapping protocols for *Agrilus* jewel beetles: a multi-country assessment

Giacomo Santoiemma¹ · David Williams² · Everett G. Booth³ · Giacomo Cavaletto¹ · James Connell⁴ · Gianfranco Curletti⁵ · Maarten de Groot⁶ · Sarah M. Devine^{3,14} · Abigail Enston² · Joseph A. Francese³ · Emily K. L. Franzen^{7,14} · Mischa Giasson⁸ · Eva Groznik^{6,9} · Jerzy M. Gutowski¹⁰ · Tine Hauptman^{6,9} · Werner Hinterstoisser⁴ · Gernot Hoch⁴ · Björn Hoppe¹¹ · Cory Hughes⁸ · Chantelle Kostaniwicz⁸ · Donnie L. Peterson¹² · Radosław Plewa¹³ · Ann M. Ray¹⁴ · Aurélien Sallé¹⁵ · Krzysztof Sućko¹⁰ · Jon Sweeney⁸ · Kate Van Rooyen⁸ · Davide Rassati¹

Received: 15 September 2023 / Revised: 20 November 2023 / Accepted: 24 November 2023 © The Author(s) 2024

Abstract

The genus *Agrilus* is one of the most diverse insect genera worldwide. The larval feeding activity causes extensive damage in both forests and orchards. In addition, more than 30 species have been introduced outside their native range so far, including the emerald ash borer *Agrilus planipennis* Fairmaire. Thus, the availability of efficient trapping protocols for early detection of *Agrilus* species at entry points is of utmost importance. In this study we tested whether trapping protocols developed for surveillance of *A. planipennis* in North America were also effective for other *Agrilus* species. In particular, through a multi-country assessment we compared the efficacy of detecting *Agrilus* species on: (i) green glue-coated prism traps vs. green Fluon-coated multi-funnel traps when baited with the green leaf volatile (*Z*)-3-hexenol or left unbaited; and (ii) green multi-panel traps vs. green multi-panel traps baited with dead adult *Agrilus* beetles (decoys). A total of 23,481 individuals from 45 *Agrilus* species were caught. Trap design significantly affected both species richness and abundance of *Agrilus* species in several of the countries where the trapping experiments were carried out, and green prism traps outperformed green multi-funnel traps in most cases. On the contrary, the addition of a (*Z*)-3-hexenol lure or dead adult beetle decoys on to traps did not improve trap catches. Our study highlights that reliable trap models to survey *Agrilus* species are already available, but also that there is the clear need to further investigate chemical ecology of *Agrilus* species to develop semiochemical lures that can improve detection efficacy.

Keywords Biosecurity · Early detection · Forest pests · Lures · Traps · Visual stimuli · Agrilus

Key message

- The genus *Agrilus* has > 3,300 species and includes a number of potentially invasive species
- Efficient trapping protocols are needed for surveillance and early detection of *Agrilus* species
- Green glue-coated prism traps generally performed better than green multi-funnel traps

Communicated by Antonio Biondi.

Giacomo Santoiemma and David Williams equally contributed to this work.

Extended author information available on the last page of the article

• The addition of a (*Z*)-3-hexenol lure or adult beetle decoys to traps did not increase trap catches

Introduction

The genus *Agrilus* (Coleoptera; Buprestidae) is one of the most diverse insect genera with over 3,300 species described worldwide (Jendek 2016; Kelnarova et al. 2019; Jendek and Grebennikov 2023). Adults mainly feed on leaves of host trees while larvae develop in living subcortical tissues (Kelnarova et al. 2019). The larval feeding activity can be sufficient to kill a host, especially when it has already been weakened by other abiotic (e.g., drought) or biotic (e.g., defoliation) factors (Muzika et al. 2000; Brück-Dyckhoff

et al. 2019), causing extensive damage in both forests and orchards (Brown et al. 2015; Zhang et al. 2021; Perish et al. 2023). In addition, the absence of visible evidence of feeding within wood products has likely facilitated invasion by *Agrilus* species (Ruzzier et al. 2023). More than 30 species have been introduced outside their native range (Ruzzier et al. 2023), including the emerald ash borer *A. planipen-nis* Fairmaire, which has caused massive ecological and economic damage in North America (Kovacs et al. 2010; Klooster et al. 2018). Given that further introductions can be expected due to increasing trade and climate change (Brock-erhoff and Liebhold 2017; Meurisse et al. 2019; Pureswaran et al. 2022), the availability of efficient trapping protocols for the early detection of introduced *Agrilus* species at entry points is of utmost importance.

Among the numerous trap types developed for Agrilus monitoring programs around the world (e.g., Poland et al. 2019; Imrei et al. 2020a), glue-coated prism traps and Fluoncoated multi-funnel traps are the most commonly adopted and recommended types (European Food Safety Authority et al. 2020; Evans et al. 2020; Silk et al. 2020a). Indeed, both were found to efficiently catch high numbers of Agrilus species and detect (i.e., the ability to catch a single beetle) them at low density (Francese et al. 2008, 2010a, 2011, 2013; Marshall et al. 2010; Petrice et al. 2013; Crook et al 2014; Brown et al. 2017; Rhainds et al. 2017). Other trap types and trapping strategies for Agrilus species have been developed over the years, including double-decker traps (McCullough and Poland 2017), branch-traps (Domingue et al. 2013), modified multi-funnel traps (Imrei et al. 2020b), fan-traps (Grégoire et al. 2022), and girdled or stressed trap trees (McCullough et al. 2009a, 2009b; Mercader et al. 2013). Some of these other trap types have proven effective at detecting A. planipennis at sites with low population densities (e.g., double-decker traps, girdled trap trees), and for capturing a range of other Agrilus species (e.g., branch traps, modified multi-funnel traps), but with the exception of the modified multi-funnel traps (Imrei et al. 2020b), none are commercially available.

Irrespective of the trap type, visual stimuli present on the trap can strongly affect its efficacy. *Agrilus* species strongly rely on color vision when searching for mates, suitable brood hosts, and food (Lelito et al. 2007; Domingue et al. 2011). Electroretinogram assays demonstrated that both male and female *A. planipennis* adults are sensitive to green, blue, red and ultraviolet specific wavelengths (Crook et al. 2009). Subsequent field studies showed that green and purple traps are efficient to catch *A. planipennis* and other *Agrilus* species (Crook et al. 2009; Francese et al. 2010b, 2011, 2013; Petrice et al. 2013; Poland and McCullough 2014; Kim et al. 2016; Rhainds et al. 2017; Cavaletto et al. 2020). In particular, specific shades of green (i.e., wavelength range 525–540 nm, and reflectance in the 49-67% range) are very attractive for male A. planipennis (Francese et al. 2010b; Domingue et al. 2012; Poland et al. 2019; Parker et al. 2020) presumably because it resembles foliage where they can find both mates and food (Rodriguez-Soana et al. 2007); thus, green is currently the most commonly adopted trap color for trapping Agrilus species (Rassati et al. 2019; Evans et al. 2020; Sallé et al. 2020; Wittman et al. 2021). Another key visual cue used by males to locate females seems to result from the light scattering effect produced by the microstructures present on elytra of adult beetles (Lelito et al. 2008; Domingue et al. 2014). In fact, dead adult beetles or bioreplicated decoys attached on leaves or plastic sticky cards were found to readily evoke the typical descending flights of males occurring when spotting a mate (Lelito et al. 2008; Domingue et al. 2014, 2015). Nonetheless, whether the presence of dead adult beetles or bioreplicated decoys on traps can increase trap efficacy is still unclear.

Besides visual stimuli, Agrilus species rely on olfactory stimuli when searching for mates, suitable host trees, and food (Pureswaran and Poland 2009; Silk et al. 2019; Imrei et al. 2020a). Many species breed in stressed trees and are particularly attracted to volatiles emitted from their hosts, suggesting that decisions regarding host suitability are made prior to alighting on the tree. For example, significantly more A. planipennis (McCullough et al. 2009a, 2009b), A. bilineatus (Weber) (Dunn et al. 1986), and A. anxius Gory (Silk et al. 2020b) or oak-associated Agrilus species (Sallé et al. 2020) were captured on traps placed on, or adjacent to, stressed (i.e., girdled) host trees compared to healthy host trees. Positive responses to extracts of host foliage and/or bark, as well as synthetic blends of compounds identified in host volatiles, have been observed in A. planipennis (Crook et al. 2008; Grant et al. 2010, 2011; Silk et al. 2011), other Agrilus species (Domingue et al. 2013; Vuts et al. 2016), and other species in the subfamily Agrilinae, namely Coraebus fasciatus (Herbst) (Fürstenau et al. 2012) and Coraebus undatus Fabricius (Fürstenau et al. 2015). Among these volatiles, one of the most adopted is the commercially available green leaf volatile, (Z)-3-hexenol. This compound was found to efficiently attract A. planipennis adult beetles both alone and in combination with other lures (De Groot et al. 2008; Grant et al. 2010, 2011; Silk et al. 2011; Ryall et al. 2012; Crook et al. 2014) and is commonly used as the main attractant in surveillance programs targeting the latter species.

In this study we tested whether trapping protocols most commonly adopted for surveillance of *A. planipennis* were also effective for other *Agrilus* species. In particular, we carried out a multi-country assessment comparing the efficacy of detecting *Agrilus* species on: (i) green glue-coated prism traps vs. green Fluon-coated multi-funnel traps when baited with the green leaf volatile (*Z*)-3-hexenol or left unbaited; and (ii) green multi-panel traps vs. green multi-panel traps baited with dead adult *Agrilus* beetles (decoys).

Materials and methods

Study sites and general experimental methods

The three trapping trials were carried out in 2021 and 2022 in nine different countries in Europe and North America: Austria, Canada, France, Germany, Italy, Poland, Slovenia, United Kingdom (UK), and Unites States of America (USA) (Table S1). In USA, three states were involved (Massachusetts, Ohio and Kentucky). Not all countries carried out all three trapping trials (Table S1).

Irrespective of the trapping trial, some general criteria were followed. Traps were always set up in a complete randomized block design within an oak-dominated forest, with 20-40 m spacing between treatments and about 60 m among blocks. Using a big-shot catapult (Hughes et al. 2014) or a carbon-fibre telescopic pole, traps were always suspended in the mid to upper canopy, 10-30 m above the ground, preferably in open and sunny spots and avoiding complete shade under branches. Mid-upper canopy was preferred over ground level because several studies showed that species richness and abundance of Agrilus species are generally higher at the canopy level than close to the ground (e.g., Francese et al. 2008; Crook et al. 2008, 2009; Ryall et al. 2012; Rassati et al. 2019; Sallé et al. 2020). Similarly, open sunny spots were preferred over shaded ones because traps more exposed to sunlight tend to catch more adults than those in shaded locations (e.g., Francese et al. 2008; Lyons et al. 2009). Traps were established in mid to late May, and beetles were collected every 2-4 weeks until mid to late August to cover the main flight period of Agrilus species (i.e., 4–8 collections).

Trial 1: Effect of trap design (green prism traps vs. green multi-funnel traps) on *Agrilus* detection on unbaited traps

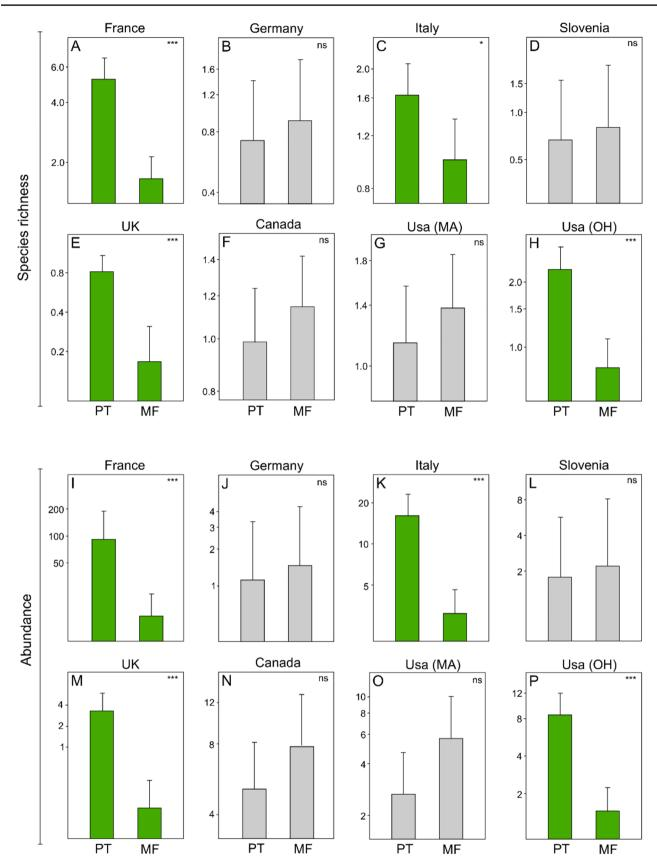
Field trials were conducted in 2021 in Canada, France, Germany, Italy, Slovenia, UK and USA (Massachusetts and Ohio) (Table S1). Green (540 nm, 49% reflectance; see Wittman et al. 2021), glue-coated prism traps were purchased from Andermatt Group (Grossdietwil, Switzerland and Fredericton, New Brunswick, Canada) (Fig. S1A), whereas green (530 nm, 49% reflectance; described by Francese et al. 2011) multi-funnel traps were purchased from ChemTica Internacional (Santo Domingo, Costa Rica) (Fig. S1B). Multi-funnel traps were pre-treated with a 50% solution of Fluon as a trap coating because of its ability to increase trap catch of woodboring beetles (Graham and Poland 2012; Allison et al. 2016) including A. planipennis (Lyons et al. 2012; Francese et al. 2013). Each trap type was replicated 10 times in all but two of the countries (i.e., Slovenia and France) (Table S1). The collecting cup of the multi-funnel traps was filled with approximately 200 ml of 50% propylene glycol solution either in water or in a solution as a pre-mixed marine / RV antifreeze in most of the countries. However, in a few cases either a saturated salt solution (table salt in water) or ventilated cups for dry trapping supplied with an insecticide net were used. The contents of the collecting cups from the multi-funnel traps were transferred to labelled containers and transported back to the laboratory for further analysis (the trap collection cup was reset with fresh solution following each collection). The green prism traps were examined at each collection date and any Agrilus beetles captured on the glue surface of the trap were picked off with forceps and transferred to a labelled collection vial or bag.

Trial 2: Effect of trap design (green prism traps vs. green multi-funnel traps) and (*Z*)-3-hexenol lure (present vs. absent) on *Agrilus* detection

Field trials were conducted in 2022 in the same sites and countries as trial 1 in 2021 (Table S1), except for the addition of a site in each of Austria and Sweden and the replacement of the Ohio site with a site in Kentucky in USA. Green prism traps and green multi-funnel traps were obtained from the same companies as in 2021 (i.e., Andermatt and Chem-Tica Internacional). (*Z*)-3-hexenol lure pouches were purchased from Synergy Semiochemicals Corporation (Delta, BC, Canada) or purchased together with the traps at Andermatt Group (i.e., Germany), and had a release rate of 50 mg/ day at 25°C. Each treatment was replicated 5–10 times depending on the country (Table S1). Traps were checked as explained above for trial 1.

Trial 3: Effect of decoys on *Agrilus* detection in green multi-panel traps

Field trials were conducted in 2022 in Canada, France, Italy, Poland, UK, and USA (Massachusetts and Ohio) (Table S1). Green multi-panel traps (i.e., Synergy Semiochemical Multitrap panel trap) were supplied by Synergy Semiochemicals Corporation (Delta, BC, Canada). Three individual dead *Agrilus* adult specimens were glued onto each panel surface of the multi-panel trap (i.e., 18 individuals/trap) to serve as decoys (Fig. S1C, D). Each country used as decoys the preserved cadavers of the most common *Agrilus* beetle species captured in the 2021 field trial, namely *A. olivicolor* Kiesenwetter in Italy, *A. laticornis* (Illiger) in France and UK, *A. biguttatus* (Fabricius) in Poland, *A. crinicornis* Horn in Canada and *A. bilineatus* in USA. We decided to bait traps with dead adults of a single species and test the effect on multiple species because previous studies showed



◄Fig. 1 Means from the generalized linear mixed models (Poisson or negative binomial distribution with a log link-function) testing the effect of trap type on the mean number of species (i.e., species richness) and mean number of individuals (i.e., abundance) of *Agrilus* species collected per trap per sampling period in each of the eight different countries where the trial was carried out in 2021 (trial 1). Trap type: PT=green prism traps; MF=green multi-funnel traps. *P*-values: *=0.05−0.01; **=0.01−0.001; ***=<0.001; ns=not significant (>0.05). Bars are green for countries where the effect was not significant. Error bars indicate the 95% positive confidence interval. Note the nonlinearity of the y-axis (due to log-link function in the models)

that the light-scattering effect produced by physical microstructures present on *Agrilus* species body is not speciesspecific (Lelito et al. 2008; Domingue et al. 2011, 2014). Each treatment was replicated 10 times in all countries except France (Table S1). The collecting cup of the multipanel traps was filled with approximately 200 ml of 50% propylene glycol solution either in water or in a solution as a pre-mixed marine / RV antifreeze in most of the countries, except Canada where a saturated salt solution was used.

Statistical analyses

The effects of trap design (trial 1), trap design, lure and their interaction (trial 2), and decoy presence (trial 3), were tested using generalized linear mixed models (GLMMs). Models were fitted with a Poisson distribution, or negative binomial distribution when data were over dispersed, using a log linkfunction. We opted for GLMMs over classic ANOVA given the non-normality and the correlated and longitudinal structure of the data. For each country and trial, species richness (i.e., total number of Agrilus species), total abundance (i.e., total number of Agrilus individuals), and the abundance of each Agrilus species (when represented by at least 10 individuals) were considered as response variables. In all cases, we treated the data collected from each trap and sampling period as a distinct statistical unit. This approach ensures more accurate parameter estimates and better model fit compared to pooling data from different sampling rounds. The block identity and the trap identity within each block were included in the models as random factors to account for the temporal pseudoreplication (repeated measures on each trap) and for the nested design of the trials. For trial 2, pairwise multiple comparisons were run using post-hoc tests with Holm correction of *p*-values. All the analyses were carried out in R (R Core Team 2021). Models were fitted using the 'glmmTMB' package (Brooks et al. 2022). Pairwise comparisons were run using the 'emmeans' package (Lenth et al. 2022). Models were checked for overdispersion, residual distribution, and residual temporal and spatial autocorrelation using the 'DHARMa' package (Hartig 2022).

Results

General results

A total of 23,481 individuals from 45 *Agrilus* species were caught (Table S2). Six species were represented by more than 1,000 individuals; among them, *A. laticornis* was the most abundant species (6,665 individuals), followed by *A. olivicolor* (4,136), *A. angustulus* (Illiger) (3,158), *A. obscuricollis* Kiesenwetter (2,069), *A. hastulifer* Ratzeburg (1,296), and *A. crinicornis* Horn (1,240). By contrast, 21 species were represented by less than 10 individuals (Table S2). Three countries were represented by more than 2,000 individuals, from 10 or more different species, i.e., France (8,048), Austria (5,521) and Italy (2,449). Only Poland and Sweden, in which only one trapping experiment was conducted, were represented by less than 200 individuals (Table S2). In general, species richness at the sampling sites tended to decrease with increasing latitude.

Trial 1: Effect of trap design (green prism traps vs. green multi-funnel traps) on *Agrilus* detection on unbaited traps

Trap type significantly affected both species richness and abundance of *Agrilus* species in France (Fig. 1A, I), Italy (Fig. 1C, K), UK (Fig. 1E, M) and Ohio (Fig. 1H, P), where green prism traps always outperformed green multi-funnel traps. On the contrary, no significant effect of trap type was observed in Germany (Fig. 1B, J), Slovenia (Fig. 1D, L), Canada (Fig. 1F, N), or Massachusetts (Fig. 1G, O) neither for species richness nor abundance.

At the species level, trap type significantly affected abundance of 14 of the 33 Agrilus species collected in 2021, even though the effect was not evident in all countries where the species were collected (Table 1). In countries where the effect of trap type was significant, A. angustulus, A. arcuatus (Say), A. celti Knull, A. convexicollis Redtenbacher, A. curtulus Mulsant & Rey, A. hastulifer, A. laticornis, A. masculinus Horn, A. obscuricollis, A. olivicolor, A. putillus Say, and A. viridis L. were caught significantly more in green prism traps than green multi-funnel traps, while the opposite trend was observed only for A. bilineatus (Table 1). The only species for which the effect of trap type was not consistent between countries was A. sulcicollis Lacordaire (i.e., better performance of green prism traps in France and green multi-funnel traps in Slovenia) (Table 1).

For species composition, most *Agrilus* species were collected by both trap types (i.e., 23), seven exclusively by green prism traps and three exclusively by green multifunnel traps (Fig. S2A). When singletons and doubletons were excluded, no species was found exclusively in green

Table 1 Output of the generalized linear mixed models testing the effect of trap type (trial 1) on abundance of single *Agrilus* species. In case of significant effect, the most efficient trap model is shown in parenthesis. PT = green prism traps; MF = green multi-funnel traps.

P-values: ns = not significant (> 0.05); *=0.05-0.01; **=0.01-0.001; ***= < 0.001. nt=species represented by less than 10 individuals which was not statistically analyzed. – = species not collected in the country

	Europe				North America			
	France	Germany	Italy	Slovenia	UK	Canada	USA (MA)	USA (OH)
A. angustulus	*** (PT)	ns	nt	nt	_	_	_	_
A. anxius	_	_	_	_	_	ns	-	-
A. arcuatus	_	_	_	_	_	nt	ns	*** (PT)
A. atricornis	_	_	_	_	_	-	_	nt
A. benjamini	_	_	_	_	_	-	_	nt
A. biguttatus	nt	nt	_	nt	_	-	-	-
A. bilineatus	_	_	_	_	_	ns	** (MF)	-
A. celti	_	_	-	_	_	-	_	*** (PT)
A. cephalicus	_	_	-	_	_	-	_	nt
A. convexicollis	nt	nt	*** (PT)	nt	_	-	_	-
A. crinicornis	_	_	-	_	_	ns	_	nt
A. curtulus	* (PT)	_	-	_	-	-	_	-
A. derasofasciatus	nt	_	-	_	-	-	_	_
A. ferrisi	_	_	-	_	-	-	_	nt
A. frosti	_	_	-	_	-	-	nt	_
A. geminatus	_	_	-	_	-	-	-	nt
A. graecus	nt	-	-	_	-	-	_	_
A. graminis	ns	_	ns	_	_	-	-	-
A. hastulifer	* (PT)	-	nt	nt	-	-	_	_
A. juglandis	_	_	_	_	_	-	nt	-
A. laticornis	*** (PT)	ns	ns	ns	*** (PT)	-	_	_
A. lecontei	-	_	_	_	_	-	-	ns
A. litura	_	-	nt	_	-	-	_	_
A. masculinus	_	-	_	_	-	-	_	* (PT)
A. obscuricollis	*** (PT)	nt	nt	ns	-	-	_	_
A. obsoletoguttatus	_	_	_	_	-	nt	nt	nt
A. olivicolor	*** (PT)	ns	*** (PT)	ns	_	-	_	_
A. otiosus	-	-	_	_	_	-	_	nt
A. planipennis	-	-	_	_	_	-	nt	_
A. politus	-	-	_	_	_	nt	_	_
A. putillus	_	-	_	-	_	-	-	** (PT)
A. sulcicollis	* (PT)	ns	_	* (MF)	nt	-	-	-
A. viridis	*** (PT)	ns	nt	_	_	_	_	_

multi-funnel traps, two exclusively in green prism traps, and 21 in both trap types (Fig. S2A).

Trial 2: Effect of trap design (green prism traps vs. green multi-funnel traps) and (*Z*)-3-hexenol lure (present vs. absent) on *Agrilus* detection

Both species richness and abundance of *Agrilus* species were affected by trap type in Austria (Figs. 2A, 3A), France (Figs. 2B, 3B), Italy (Figs. 2D, 3D), Slovenia (Figs. 2E, 3E), Sweden (Figs. 2F, 3F), UK (Figs. 2G, 3G), Kentucky

(Figs. 2I, 3I) and Massachusetts (Figs. 2J, 3J), where green prism traps outperformed green multi-funnel traps in all sites but Massachusetts, where the opposite trend was observed. On the contrary, there were no significant effects of trap type on species richness or abundance in Canada (Figs. 2H, 3H) and Germany (Figs. 2C, 3C). The (*Z*)-3-hexenol lure and the interaction between trap type and lure never affected species richness or abundance.

Trap type also significantly affected abundance of 15 out of the 36 *Agrilus* species collected in trial 2, but the effect was not evident in all countries where the species were

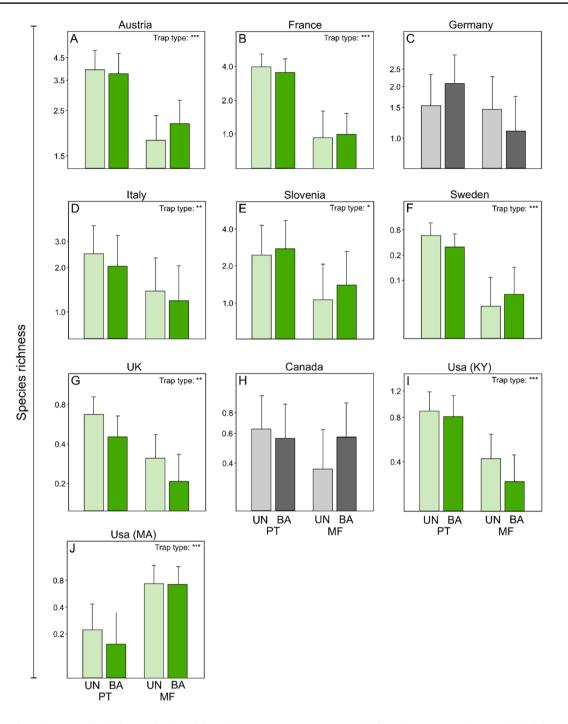


Fig. 2 Means from the generalized linear mixed models (Poisson or negative binomial distribution with a log link-function) testing the effect of trap type, (*Z*)-3-hexenol lure and their interaction on the mean number of species (i.e., species richness) of *Agrilus* species collected per trap per sampling period in each of the ten different countries where the trial was carried out in 2022 (trial 2). (*Z*)-3-hexenol lure: UN=unbaited; BA=baited. Trap type: PT=green prism traps;

MF=green multi-funnel traps. *P*-values: *=0.05-0.01; **=0.01-0.001; ***=<0.001. Bars are green for countries where a significant effect of either trap type, lure or their interaction was found and grey for countries where the effect of the latter variables were not significant. Error bars indicate the 95% positive confidence interval. Note the nonlinearity of the y-axis (due to log-link function in the models)

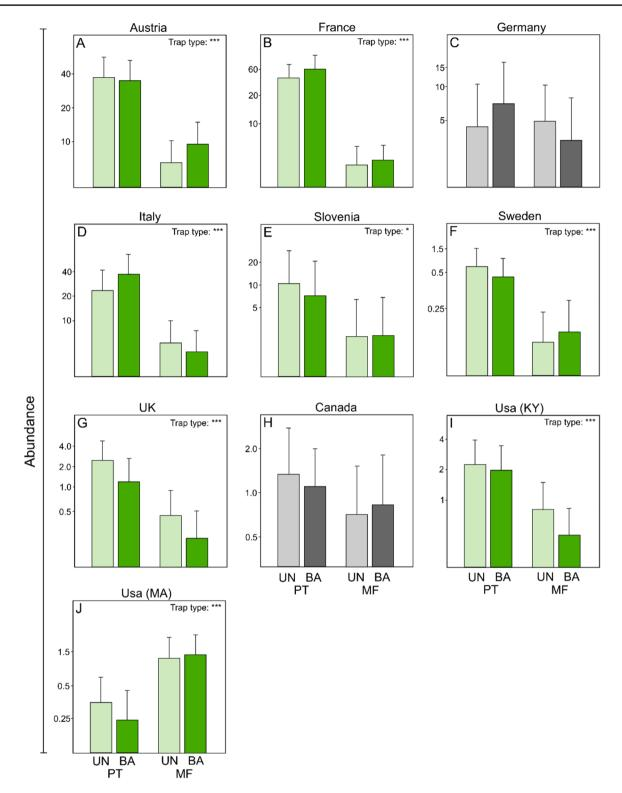


Fig. 3 Means from the generalized linear mixed models (Poisson or negative binomial distribution with a log link-function) testing the effect of trap type, (*Z*)-3-hexenol lure and their interaction on the mean number of individuals (i.e., abundance) of *Agrilus* species collected per trap per sampling period in each of the ten different countries where the trial was carried out in 2022 (trial 2). (*Z*)-3-hexenol lure: UN=unbaited; BA=baited. Trap type: PT=green prism traps;

MF=green multi-funnel traps. *P*-values: *=0.05-0.01; **=0.01-0.001; ***=<0.001. Bars are green for countries where a significant effect of either trap type, lure or their interaction was found and grey for countries where the effect of the latter variables were not significant. Error bars indicate the 95% positive confidence interval. Note the nonlinearity of the y-axis (due to log-link function in the models)

Table 2 Output of the generalized linear mixed models testing the effect of trap type and (*Z*)-3-hexenol lure (trial 2) on species richness, total abundance, and abundance of single *Agrilus* species. In case of significant effect, the most efficient trap model is shown in parenthesis. PT=green prism traps; MF=green multi-funnel traps. *P*-values:

ns = not significant (> 0.05); *=0.05-0.01; **=0.01-0.001; ***= < 0.001. nt = species represented by less than 10 individuals which was not statistically analyzed. The effects of (*Z*)-3-hexenol and the interaction between trap type and lure are not reported since they were never significant. – = species not collected in the country

	Europe							North America		
	Austria	France	Germany	Italy	Slovenia	Sweden	UK	Canada	USA (KY)	USA (MA)
A. anxius	_	_	_	_	_	_	_	ns	_	_
A. arcuatus	-	_	_	_	_	_	_	nt	ns	** (MF)
A. auricollis	_	_	_	_	nt	_	_	_	_	_
A. angustulus	*** (PT)	*** (PT)	ns	nt	ns	_	_	_	_	_
A. atricornis	_	_	_	_	_	_	_	_	nt	_
A. bilineatus	_	_	_	_	_	_	_	ns	nt	*** (MF)
A. biguttatus	nt	nt	ns	_	nt	_	nt	_	_	_
A. celti	_	_	_	_	_	_	_	_	*** (PT)	_
A. convexicollis	nt	_	ns	*** (PT)	nt	nt	_	_	_	_
A. crinicornis	_	_	_	_	_	_	_	ns	nt	_
A. croaticus	_	_	_	_	nt	_	_	_	_	_
A. curtulus	_	ns	_	_	nt	_	_	_	_	_
A. cyanescens	_	_	_	_	nt	_	_	_	_	_
A. defectus	_	_	_	_	-	_	_	_	_	nt
A. egeniformis	_	_	_	_	_	_	_	_	nt	_
A. egenus	_	_	_	_	_	_	_	_	nt	_
A. fallax	_	_	_	_	_	_	_	_	nt	_
A. ferrisi	-	_	-	-	-	-	_	-	nt	-
A. geminatus	-	-	-	-	-	-	-	-	*** (PT)	-
A. graminis	*** (PT)	*** (PT)	_	nt	ns	_	_	_	_	_
A. hastulifer	*** (PT)	*** (PT)	_	ns	_	-	_	_	_	-
A. laticornis	*** (PT)	*** (PT)	ns	*** (PT)	* (PT)	*** (PT)	*** (PT)	_	-	-
A. lecontei	-	-	_	-	-	_	-	-	** (PT)	nt
A. litura	*** (PT)	_	_	nt	nt	_	_	_	_	-
A. masculinus	_	-	_	-	-	-	-	nt	ns	nt
A. obscuricollis	*** (PT)	*** (PT)	nt	nt	ns	-	-	-	-	-
A. obsoletoguttatus	-	-	-	-	-	-	-	ns	nt	nt
A. olivicolor	*** (PT)	*** (PT)	ns	*** (PT)	** (PT)	-	-	-	-	-
A. otiosus	-	-	_	-	-	-	-	-	ns	-
A. pensus	-	-	-	-	-	-	_	nt	-	-
A. planipennis	_	-	_	-	-	-	-	_	nt	-
A. putillus	-	-	-	-	-	-	-	-	* (PT)	-
A. subrobustus	-	-	-	-	-	-	-	-	nt	-
A. sulcicollis	*** (PT)	*** (PT)	** (PT)	nt	* (PT)	nt	-	-	-	-
A. suvorovi	-	-	-	-	nt	-	-	-	-	-
A. viridis	nt	*** (PT)	nt	nt	_	_	_	_	_	_

collected (Table 2). In countries where the effect of trap type was significant, *A. angustulus*, *A. celti*, *A. convexicollis*, *A. geminatus* (Say), *A. graminis* Kiesenwetter, *A. hastulifer*, *A. laticornis*, *A. lecontei* Saunders, *A. obscuricollis*, *A. olivicolor*, *A. putillus*, *A. sulcicollis*, and *A. viridis* were caught significantly more in green prism traps than green multi-funnel traps, while the opposite trend was observed only for *A. arcuatus* and *A. biguttatus* (Table 2).

For species composition, most *Agrilus* species were collected by all treatments irrespective whether singletons and doubletons were included or excluded (i.e., 21) (Fig. S2B). Only a few species were instead found to be exclusive to

Table 3 Output of the generalized linear mixed models testing the effect of *Agrilus* decoy presence (trial 3) on species richness, total abundance, and abundance of single *Agrilus* species. The species used as decoy is indicated right under the country name. In case of significant effect, the most efficient trap model is shown in parenthe-

ses. Y = decoy presence; N = decoy absence. *P*-values: ns = not significant (> 0.05); * = 0.05 - 0.01; ** = 0.01 - 0.001; *** = < 0.001. nt = species represented by less than 10 individuals which was not statistically analyzed. – = species not collected in the country

	Europe			North America			
	France A. laticornis	Italy A. olivicolor	Poland A. biguttatus	UK A. laticornis	Canada A. crinicornis	USA (MA) A. bilineatus	USA (OH) A. bilineatus
Species richness	ns	ns	ns	ns	ns	ns	ns
Total abundance	ns	ns	ns	ns	ns	ns	ns
A. angustulus	ns	nt	nt	_	-	-	_
A. arcuatus	-	-	-	_	nt	ns	nt
A. betuleti	nt	-	-	_	-	-	-
A. biguttatus	nt	-	ns	nt	-	-	-
A. bilineatus	_	-	-	_	ns	nt	nt
A. celti	_	_	_	_	_	_	ns
A. convexicollis	_	ns	nt	_	-	-	-
A. crinicornis	_	-	-	_	ns	_	-
A. curtulus	nt	_	_	_	_	_	-
A. defectus	_	_	_	_	_	_	nt
A. geminatus	_	_	_	_	_	_	* (Y)
A. graminis	ns	nt	nt	_	_	_	-
A. hastulifer	* (N)	ns	nt	_	_	_	-
A. laticornis	ns	nt	ns	ns	_	_	-
A. lecontei	_	_	_	_	_	_	nt
A. masculinus	_	_	_	_	_	_	ns
A. obscuricollis	ns	nt	nt	_	_	_	_
A. obsoletoguttatus	_	_	_	_	nt	_	nt
A. olivicolor	ns	ns	_	_	-	_	_
A. osburni	_	_	_	-	nt	_	_
A. otiosus	_	_	_	-	_	_	nt
A. planipennis	_	_	_	-	_	_	nt
A. putillus	_	_	_	_	_	_	ns
A. sulcicollis	nt	_	** (N)	nt	_	_	_
A. viridis	nt	nt	_	_	_	_	-

certain treatments, and this value was even lower when singletons and doubletons were excluded (Fig. S2B).

Trial 3: Effect of decoys on *Agrilus* detection in green multi-panel traps

The presence of adult *Agrilus* decoys on green multi-panel traps did not affect species richness and abundance of *Agrilus* species in any country (Table 3). At the species level, a significant effect of the *Agrilus* decoys was observed only on 3 of the 25 *Agrilus* species collected, i.e., *A. hastulifer* in France, *A. sulcicollis* in Poland, and *A. bilineatus* in Ohio (Table 3). Traps baited with decoys of *A. laticornis* collected

fewer *A. hastulifer* than did unbaited traps. Similarly, traps baited with decoys of *A. sulcicollis* collected fewer *A. sulcicollis* than did unbaited traps. Conversely, traps baited with *A. bilineatus* decoys collected more *A. geminatus* than did unbaited traps (Table 3).

For species composition, most *Agrilus* species were collected by both unbaited and *Agrilus* decoy-baited multi-panel traps (i.e., 21), two exclusively by unbaited multi-panel traps and two exclusively by decoy-baited multi-panel traps (Fig. S2C). When singletons and doubletons were excluded, no species was found exclusively in unbaited multi-panel traps, one exclusively in decoy-baited multi-panel traps, and 21 in both trap types (Fig. S2C).

Discussion

More than 30 Agrilus species have been introduced outside their native range, including European species introduced into North American forests (e.g., A. sulcicollis) and North American species introduced into European forests (e.g., A. bilineatus) (Hızal and Arslangündoğdu 2018). For this reason, the availability of efficient trapping protocols that can be integrated in surveillance programs is of utmost importance (Poland and Rassati 2019; Nahrung et al. 2023). Through extensive trapping trials in Europe and North America, we showed that trap types commonly used for early detection and monitoring of A. planipennis (i.e., green prism traps and multi-funnel traps) are reliable also for detection of other Agrilus species, even though depending on the scope of the surveillance programs one trap design might be more suitable than the other. In addition, our trials indicated that baiting traps with (Z)-3-hexenol or adult beetle decoys does not seem to increase general trap efficacy.

Trap design significantly affected both species richness and abundance of Agrilus species in several of the countries where the trapping experiments were carried out. In particular, when a significant effect was found, green prism traps outperformed green multi-funnel traps in all cases but one. A very similar pattern was observed also at the species level. The efficacy of colored prism traps in attracting Agrilus species is well known (Francese et al. 2008; Petrice et al. 2013; Poland et al. 2019), and this trap design has been used for monitoring the spread of the emerald ash borer in USA and Canada. Nonetheless, the higher efficacy of prism traps compared to multi-funnel traps that we found was rarely observed in previous studies (e.g., Francese et al. 2005), which often highlighted a similar efficacy of the two trap designs or even a higher efficacy of multi-funnel traps (Francese et al. 2011, 2016; Crook et al. 2014; Poland et al. 2019). We suggest three possible reasons why green prism traps generally performed better than green multi-funnel traps in our study. First, previous Agrilus trapping studies have primarily focused on A. planipennis, while our study assessed the responses of other Agrilus species which may display different behaviors and preferences. Secondly, compared to multi-funnel traps, the glue-coated prism traps may have retained a greater proportion of beetles that alighted on the trap surface. Although Fluon-coating increases the capture rate of beetles in multi-funnel and intercept panel traps (Allison et al. 2011; Graham and Poland 2012), studies suggest that a proportion of beetles that contact the surface of multi-funnel traps do not fall into the collecting cup (Allison et al. 2014). Thirdly, adult Agrilus individuals landing on prism traps remain attached to the panel and could act as positive visual cues for other *Agrilus* species (Domingue et al. 2014, 2015) whereas this does not occur in multi-funnel traps.

Besides overall efficacy, other factors to consider when deciding to use prism traps or multi-funnel traps for Agrilus surveys include the need to reuse traps for multiple years, ease of deployment, and the overall goal of the trapping program. Prism traps are discarded after one field season while multi-funnel traps can be reusable for many years if properly maintained (Francese et al. 2011). Additionally, at each trap check prism traps must be thoroughly examined in the field, which is time consuming particularly in bad weather, while multi-funnel traps are simply emptied by pouring the content of the collector cup in a plastic container (Francese et al. 2011). Prism traps may also be at a disadvantage in areas with high dust and pollen counts. This debris can coat the surface of the trap and render the glue inefficient. Gluecoated surfaces in hot, sunny locations can also slough off of the trap surface taking samples with it (Francese et al 2011). Furthermore, removal of beetles from prism traps and subsequent treatments to remove the glue from their body can damage them, negatively affecting morphological identification. Several studies showed that multi-funnel traps also efficiently catch longhorn beetles (Rassati et al. 2019), bark and ambrosia beetles (Marchioro et al. 2020; Thurston et al. 2022), and leaf-dwelling beetles (Sallé et al. 2020), while whether this is true also for sticky prism traps is still unclear (e.g., Skvarla and Holland 2011). Thus, despite our results suggest that for generic surveillance programs targeting Agrilus species green prism traps might be preferred over green multi-funnel traps, the latter trap design might be preferred when targeting Agrilus species that do not show preferences for a specific trap design as found for more than half of the species caught in this study.

We also found that the addition of the green leaf volatile (Z)-3-hexenol did not affect species richness, total abundance, or abundance of any *Agrilus* species in any of the countries where the trapping trials were carried out. This result is in contrast to the results of previous studies showing that (*Z*)-3-hexenol significantly increased trap catches of *A. planipennis* (De Groot et al. 2008; Grant et al. 2010, 2011; Silk et al. 2011), *A. auroguttatus* (Coleman et al. 2014), and *A. sulcicollis* (Domingue et al. 2014). However, lack of positive response to (*Z*)-3-hexenol has previously been observed for *A. anxius* (Silk et al. 2019), *A. angustulus*, *A. graminis*, *A. laticornis*, and *A. obscuricollis* (Domingue et al. 2013). Because so many of the same foliar and cortical volatile compounds are shared among different genera of trees, it follows that *Agrilus* species and other beetles that use olfactory

cues during host selection, likely respond most positively to particular blends and relative ratios of volatiles emitted from suitable hosts, more so than any individual compound. Indeed, van Wijk et al. (2011) suggested that the blend of compounds emitted from a suitable host is perceived as a distinct odor, different from its individual components.

Our field trials also indicated that the inclusion of adult beetle decoys on trap panels did not affect species richness and total abundance of most Agrilus species; however there did appear to be an effect for three individual species. Two species, A. laticornis and A. sulcicollis, were seemingly repelled by the presence of adult beetles of a different or the same species, respectively, while A. geminatus seemed to be attracted by the presence of adult beetles of A. bilineatus. The general lack of an effect might be due to the small number of Agrilus individuals (i.e., three) that we glued on each trap panel. It is possible that any attractive effects of the decoys were obviated by stronger combined effects of the green color and the large size of the multi-panel traps, contrary to what was observed when smaller traps (i.e., branchtraps) were used (Lelito et al. 2008; Domingue et al. 2014). The few significant repellent or attractive effects observed at the species level might be due to greater sensitivity of certain species to light scattering effects produced by adult beetles. In a previous study, only individuals of A. sulci*collis* were significantly more attracted to traps baited with decoys than unbaited traps, while no effect was observed for A. angustulus and A. laticornis (Domingue et al. 2013). In addition, different species might display different mating behavior (Lelito et al. 2011), leading to heterogeneous responses to decoy-baited traps.

Trapping programs are commonly carried out at entry points or other high-risk sites (e.g., Rassati et al. 2015a,b; Rabaglia et al. 2019; Mas et al. 2023), but their efficacy strongly depends on the availability of efficient trapping protocols for the target group of species. Our study highlighted that both green prism traps and green multi-funnel traps can be considered reliable trap models to monitor Agrilus species, but also that the commonly used (Z)-3-hexenol is not universally attractive to all Agrilus species. Given that host volatiles and pheromones, especially when combined, can be used to increase trap attractiveness (Parker et al. 2020), more efforts should be done to discover new species-specific and generic lures to be used in surveillance programs for Agrilus species. A direct comparison of the three trap designs tested in this study would also be useful to understand whether green multi-panel traps can be eventually more efficient than green prism-traps and/or green multi-funnel traps. Despite the lack of an effect of adult beetle decoys glued on traps, future studies should further investigate whether it is possible to reproduce the light scattering effect on trap panels, for example using more adult beetles as decoys or exploiting technological advances to reproduce the microstructures present on beetle elytra on surfaces that can be then attached to trap panels. Traps of other colour wavelengths (and designs) should be also further evaluated (Imrei et al. 2020a). Finally, additional multi-country experiments involving more continents should be conducted. As shown in this and other studies (e.g., Roques et al. 2023), sharing information from trapping experiments conducted on different continents provides us with direct information on the efficacy of traps, lures, and other factors for detecting target species potentially at risk of introduction to our respective continents.

Author's contributions

DW, JAF, JS, and DR conceived the study; DR and GS wrote the first draft of the manuscript; BH, GS, GCa, EB, SD, EKLF, EGB, SMD, DLP, EF, CH, JMG, RP, KS, EG, TH, MdG, AS, DW, AE, GH, WH, JC conducted field experiments; GCu, EF, MG, CK, JMG, KVR, EG, AS, DW, AE, JC, WH identified beetle specimens; GS, DR and MdG analyzed the data; BH, DW, DR, MdG, JS, JAF, AS, GH, AMR acquired funds. All authors contributed to and approved the manuscript.

Supplementary Information The online version contains supplementary material available at https://doi.org/10.1007/s10340-023-01728-z.

Acknowledgements This study was carried out as part of the Euphresco project 2020-A-337 "Developing and assessing surveillance methodologies for Agrilus beetles". We thank Matthias Becker, Madeline Bidinger, Olivia Bigham, Andreas Daxer, Hannah Doerger, Stephie Feltgen, Martin Križaj, Julia Lankisch, Maximilian Lorbeer, Alice Martinelli, Paolo Paolucci, Olivia Ruhlman, Dahlia Seibert, Duncan Self, Cailie Sitawi, Tom Staton, Silke Steinmöller, Melanie Studera, Tobias Wille and Alisha Yerovi for field and laboratory assistance. We also thank Andreas Baderschneider (Lower Saxony State Forest), Richard Boyce, Dick Durtsche, New Brunswick Department of Natural Resources and Energy Development, Urbarialgemeinde Neckenmarkt, Bob Thurston, Nicole Kelleher (Massachusetts Department of Conservation and Recreation), Northern Kentucky University Research and Education Field Station and Ohio Department of Natural Resources for permission to carry out the experiments at the selected sites. Finally, we thank Wolfgang Barries, Joshua Basham (USDA-APHIS MRP), and Lawrence Barringer (Pennsylvania Department of Agriculture) for help in determination of Agrilus species.

Funding Open access funding provided by Università degli Studi di Padova. BH received funding from the German Federal Ministry of Food and Agriculture (BMEL); JS received funding from the Canadian Food Inspection Agency (project #02316/N-000338.001.01) and Natural Resources Canada, Canadian Forest Service under the Pest Risk Management Program; GH received funding from the Austrian Federal Ministry for Agriculture, Forestry, Regions and Water Management (Project no. 101607); DR was funded by the DOR program of the University of Padua and by the Agritech National Research Center that received funding from the European Union Next-GenerationEU (Piano Nazionale di Ripresa e Resilienza (PNRR)-Missione 4 Componente 2, Investimento 1.4-D.D. 1032 17 June 2022, CN00000022); GS was funded by The Foundation Blanceflor Boncompagni Ludovisi, née Bildt; AS was funded by the Région Centre-Val de Loire (Project CANOPEE no. 2018-00124136); MdG was funded by the Administration of the Republic of Slovenia for Food Safety, Veterinary Sector and Plant Protection (Contract No. C2337-23-000026) and Slovenian Research Agency (Research Programme P4-0107); DW was funded by the Department of Environment, Food & Rural Affairs (Defra); AMR was partially funded by USDA cooperative agreements AP20PPQS&T00C173, AP21PPQS&T00C163, and AP22PPQS&T00C145 to Xavier University, and AP21PPQS&T00C152, and AP22PPQS&T00C187 to Pennsylvania Department of Agriculture; JAF sample identification was funded through cooperative agreements AP21PPQS&T00C152, and AP22PPQS&T00C187 to Pennsylvania Department of Agriculture; JAF was funded by the USDA APHIS PPQ Pest Detection Program as well as USDA PPA 7721 projects 3.0712.01 (2021) and 3.0047.01 (2022).

Data availability The datasets generated and/or analysed during the current study are available from the corresponding authors on reasonable request.

Code availability Not applicable.

Declarations

Conflict of interest The authors declare no competing interests.

Consent to participate Not applicable.

Consent to publish Not applicable.

Ethical approval This article does not contain any studies with human participants or vertebrates performed by any of the authors.

Open Access This article is licensed under a Creative Commons Attribution 4.0 International License, which permits use, sharing, adaptation, distribution and reproduction in any medium or format, as long as you give appropriate credit to the original author(s) and the source, provide a link to the Creative Commons licence, and indicate if changes were made. The images or other third party material in this article are included in the article's Creative Commons licence, unless indicated otherwise in a credit line to the material. If material is not included in the article's Creative Commons licence and your intended use is not permitted by statutory regulation or exceeds the permitted use, you will need to obtain permission directly from the copyright holder. To view a copy of this licence, visit http://creativecommons.org/licenses/by/4.0/.

References

- Allison JD, Wood Johnson C, Meeker JR, Strom BL, Butler SM (2011) Effect of aerosol surface lubricants on the abundance and richness of selected forest insects captured in multiple-funnel and panel traps. J Econ Entomol 104:1258–1264
- Allison JD, Bhandari BD, McKenney JL, Millar JG (2014) Design factors that influence the performance of flight intercept traps for the capture of longhorned beetles (Coleoptera: Cerambycidae) from the subfamilies Lamiinae and Cerambycinae. PLoS ONE 9:e93203
- Allison JD, Graham EE, Poland TM, Strom BL (2016) Dilution of fluon before trap surface treatment has no effect on longhorned beetle (Coleoptera: Cerambycidae) captures. J Econ Entomol 109:1215–1219
- Brockerhoff EG, Liebhold AM (2017) Ecology of forest insect invasions. Biol Invasions 19:3141–3159
- Brooks M, Bolker B, Kristensen K, Maechler M, Magnusson A, McGillycuddy M, Skaug H, Nielsen A, Berg C, Van Bentham K, Sadat N, Lüdecke D, Lenth R, O'Brien J, Geyer CJ, Jagan M, Wiernik B, Stouffer DB (2022) Generalized linear mixed models using template model builder. R package 'glmmTMB', version 1.1.5
- Brown N, Inward DJG, Jeger M, Denman S (2015) A review of *Agrilus biguttatus* in UK forests and its relationship with acute oak decline. Forestry 88:53–63
- Brown N, Jeger M, Kirk S, Williams D, Xu X, Pautasso M, Denman S (2017) Acute oak decline and *Agrilus biguttatus*: the co-occurrence of stem bleeding and D-shaped emergence holes in Great Britain. Forests 8:87
- Brück-Dyckhoff C, Petercord R, Schopf R (2019) Vitality loss of European beech (*Fagus sylvatica* L.) and infestation by the European beech splendour beetle (*Agrilus viridis* L., Buprestidae, Coleoptera). For Ecol Manag 432:150–156
- Cavaletto G, Faccoli M, Marini L, Spaethe J, Magnani G, Rassati D (2020) Effect of trap color on captures of bark-and wood-boring beetles (Coleoptera; Buprestidae and Scolytinae) and associated predators. Insects 11:749
- Coleman TW, Chen Y, Graves AD, Hishinuma SM, Grulke NE, Flint ML, Seybold SJ (2014) Developing monitoring techniques for the invasive goldspotted oak borer (Coleoptera: Buprestidae) in California. Environ Entomol 43:729–743
- Crook DJ, Khrimian A, Francese JA, Fraser I, Poland TM, Mastro VC (2008) Development of a host-based semiochemical lure for trapping emerald ash borer *Agrilus planipennis* (Coleoptera: Buprestidae). Environ Entomol 37:356–365
- Crook DJ, Francese JA, Zylstra KE, Fraser I, Sawyer AJ, Bartels DW, Lance DR, Mastro VC (2009) Laboratory and field response of the emerald ash borer (Coleoptera: Buprestidae), to selected regions of the electromagnetic spectrum. J Econ Entomol 102:2160–2169
- Crook DJ, Francese JA, Rietz ML, Lance DR, Hull-Sanders HM, Mastro VC, Silk PJ, Ryall KL (2014) Improving detection tools for emerald ash borer (Coleoptera: Buprestidae): comparison of multifunnel traps, prism traps, and lure types at varying population densities. J Econ Entomol 107:1496–1501
- De Groot P, Grant GG, Poland TM, Scharbach R, Buchan L, Nott RW, Macdonald L, Pitt D (2008) Electrophysiological response and attraction of emerald ash borer to green leaf volatiles (GLVs) emitted by host foliage. J Chem Ecol 34:1170–1179
- Domingue MJ, Csóka G, Tóth M, Vétek G, Pénzes B, Mastro V, Baker TC (2011) Field observations of visual attraction of three

European oak buprestid beetles toward conspecific and heterospecific models. Entomol Exp Appl 140:112–121

- Domingue MJ, Lelito JP, Fraser I, Mastro VC, Tumlinson JH, Baker TC (2012) Visual and chemical cues affecting the detection rate of the emerald ash borer in sticky traps. J Appl Entomol 137:77–87
- Domingue MJ, Imrei Z, Lelito JP, Muskovits J, Janik G, Csóka G, Mastro VC, Baker TC (2013) Trapping of European buprestid beetles in oak forests using visual and olfactory cues. Entomol Exp Appl 148:116–129
- Domingue MJ, Lakhtakia A, Pulsifer DP, Hall LP, Badding JV, Bischof JL, Martín-Palma RJ, Imrei Z, Janik G, Mastro VC, Hazen M, Baker T (2014) Bioreplicated visual features of nanofabricated buprestid beetle decoys evoke stereotypical male mating flights. Proc Natl Acad Sci USA 111:14106–14111
- Domingue MJ, Pulsifer DP, Lakhtakia A, Berkebile J, Steiner KC, Lelito JP, Hall LP, Baker TC (2015) Detecting emerald ash borers (*Agrilus planipennis*) using branch traps baited with 3D-printed beetle decoys. J Pest Sci 88:267–279
- Dunn JP, Kimmerer TW, Nordin GL (1986) The role of host tree condition in attack of white oaks by the twolined chestnut borer, *Agrilus bilineatus* (Weber) (Coleoptera: Buprestidae). Oecologia 70:596–600
- European Food Safety Authority (EFSA), Schans J, Schrader G, Delbianco A, Graziosi I, Vos S (2020) Pest survey card on *Agrilus planipennis*. EFSA Support Publ 17:1945E
- Evans HF, Williams D, Hoch G, Loomans A, Marzano M (2020) Developing a European Toolbox to manage potential invasion by emerald ash borer (*Agrilus planipennis*) and bronze birch borer (*Agrilus anxius*), important pests of ash and birch. Forestry 93:187–196
- Francese JA, Mastro VC, Oliver JB, Lance DR, Youssef N, Lavallee SG (2005) Evaluation of colors for trapping *Agrilus planipennis* (Coleoptera: Buprestidae). J Entomol Sci 40:93–95
- Francese JA, Oliver JB, Fraser I, Lance DR, Youssef N, Sawyer AJ, Mastro VC (2008) Influence of trap placement and design on capture of the emerald ash borer (Coleoptera: Buprestidae). J Econ Entomol 101:1831–1837
- Francese JA, Fraser I, Rietz ML, Crook DJ, Lance DR, Mastro VC (2010a) Relation of color, size, and canopy placement of prism traps in determining capture of emerald ash borer (Coleoptera: Buprestidae). Can Entomol 142:596–600
- Francese JA, Crook DJ, Fraser I, Lance DR, Sawyer AJ, Mastro VC (2010b) Optimization of trap color for emerald ash borer (Coleoptera: Buprestidae). J Econ Entomol 103:1235–1241
- Francese JA, Fraser I, Lance DR, Mastro VC (2011) Efficacy of multifunnel traps for capturing emerald ash borer (Coleoptera: Buprestidae): effect of color, glue, and other trap coatings. J Econ Entomol 104:901–908
- Francese JA, Rietz ML, Mastro VC (2013) Optimization of multifunnel traps for emerald ash borer (Coleoptera: Buprestidae): influence of size, trap coating, and color. J Econ Entomol 106:2415–2423
- Francese JA, Sorensen B, Booth EG, Hilszczański J, Schwartzberg E, Youssef N, Lopez VM, Furtado M, Spichiger SE, Barringer L, Hansen J, Oliver, Lance DR (2016) Using purple and green multi-funnel traps as general survey tools for wood-boring beetles. Otis Laboratory Accomplishments 2016 https://www. aphis.usda.gov/plant_health/science-technology/otis-lab-accom ps-2016.pdf, pp 68–69. Accessed 21 July 2023
- Fürstenau B, Rosell G, Guerrero A, Quero C (2012) Electrophysiological and behavioral responses of the black-banded oak borer,

Coroebus florentinus, to conspecific and host-plant volatiles. J Chem Ecol 36:378–388

- Fürstenau B, Quero C, Riba JM, Rosell G, Guerrero A (2015) Field trapping of the flathead oak borer *Coroebus undatus* (Coleoptera: Buprestidae) with different traps and volatile lures. Insect Sci 22:139–149
- Graham EE, Poland TM (2012) Efficacy of fluon conditioning for capturing cerambycid beetles in different trap designs and persistence on panel traps over time. J Econ Entomol 105:395–401
- Grant GG, Ryall KL, Lyons DB, Abou-Zaid MM (2010) Differential response of male and female emerald ash borers (Col., Buprestidae) to (Z)-3-hexenol and manuka oil. J Appl Entomol 134:26–33
- Grant GG, Poland TM, Ciaramitaro T, Barry Lyons D, Jones GC (2011) Comparison of male and female emerald ash borer (Coleoptera: Buprestidae) responses to phoebe oil and (*Z*)-3-hexenol lures in light green prism traps. J Econ Entomol 104:173–179
- Grégoire JC, Caiti E, Hasbroucq S, Molenberg JM, Willenz S (2022) When the beetles hit the fan: the fan-trap, an inexpensive, light and scalable insect trap under a creative commons license, for monitoring and experimental use. Insects 13:1122
- Hartig F (2022) Residual diagnostics for hierarchical (multi-level/ mixed) regression models. R package 'DHARMa', version 0.4.6.
- Hızal E, Arslangündoğdu Z (2018) The first record of two-lined chestnut borer *Agrilus bilineatus* (Weber, 1801) (Coleoptera: Buprestidae) from Europe. Entomol News 127:333–335
- Hughes CC, Johns RC, Sweeney JD (2014) A technical guide to installing beetle traps in the upper crown of trees. J Acad Entomol Soc 10:12–18
- Imrei Z, Lohonyai Z, Csóka G, Muskovits J, Szanyi S, Vétek G, Fail J, Tóth M, Domingue MJ (2020a) Improving trapping methods for buprestid beetles to enhance monitoring of native and invasive species. Forestry 93:254–264
- Imrei Z, Lohonyai Z, Muskovits J, Matula E, Vuts J, Fail J, Gould PJL, Birkett MA, Tóth M, Domingue MJ (2020b) Developing a nonsticky trap design for monitoring jewel beetles. J Appl Entomol 144:224–231
- Jendek E (2016) Taxonomic, nomenclatural, distributional and biological study of the genus *Agrilus* (Coleoptera: Buprestidae). J Insect Biodivers 4:1–57
- Jendek E, Grebennikov VV (2023) Summary of native geographic distribution of all 3341 species of the most speciose animal genus *Agrilus* (Coleoptera: Buprestidae). J Insect Biodivers 39:32–78
- Kelnarova I, Jendek E, Grebennikov VV, Bocak L (2019) First molecular phylogeny of *Agrilus* (Coleoptera: Buprestidae), the largest genus on Earth, with DNA barcode database for forestry pest diagnostics. Bull Entomol Res 109:200–211
- Kim SHS, Trammel CE, Lewis BA, Johnson DT (2016) Comparison of color attractiveness for *Agrilus ruficollis* (Coleoptera: Buprestidae): potential for a simple trap. J Econ Entomol 109:1799–1806
- Klooster WS, Gandhi KJ, Long LC, Perry KI, Rice KB, Herms DA (2018) Ecological impacts of emerald ash borer in forests at the epicenter of the invasion in North America. Forests 9:250
- Kovacs KF, Haight RG, McCullough DG, Mercader RJ, Siegert NW, Liebhold AM (2010) Cost of potential emerald ash borer damage in US communities, 2009–2019. Ecol Econ 69:569–578
- Lelito JP, Fraser I, Mastro VC, Tumlinson JH, Böröczky K, Baker TC (2007) Visually mediated 'paratrooper copulations' in the mating behavior of *Agrilus planipennis* (Coleoptera: Buprestidae), a highly destructive invasive pest of North American ash trees. J Insect Behav 20:537–552

- Lelito JP, Fraser I, Mastro VC, Tumlinson JH, Baker TC (2008) Novel visual-cue-based sticky traps for monitoring of emerald ash borers, *Agrilus planipennis* (Col., Buprestidae). J Appl Entomol 132:668–674
- Lelito JP, Domingue MJ, Fraser I, Mastro VC, Tumlinson JH, Baker TC (2011) Field investigation of mating behaviour of *Agrilus cyanescens* and *Agrilus subcinctus*. Can Entomol 143:370–379
- Lenth RV, Buerkner P, Herve M, Love J, Miguez F, Riebl H, Singmann H (2022) Estimated marginal means, aka least-squares means. R package 'emmeans', version 1.8.2.
- Lyons DB, de Groot P, Jones GC, Scharbach R (2009) Host selection by *Agrilus planipennis* (Coleoptera: Buprestidae): inferences from sticky-band trapping. Can Entomol 141:40–52
- Lyons DB, Lavallee R, Kyei-Poku G, van Frankenhuyzen K, Johny S, Guertin C, Francese JA, Jones GC, Blais M (2012) Towards the development of an autocontamination trap to manage populations of emerald ash borer (Coleoptera: Buprestidae) with native entomopathogenic fungus *Beauveria bassiana*. J Econ Entomol 105:1929–1939
- Marchioro M, Rassati D, Faccoli M, Van Rooyen K, Kostanowicz C, Webster V, Mayo P, Sweeney J (2020) Maximizing bark and ambrosia beetle (Coleoptera: Curculionidae) catches in trapping surveys for longhorn and jewel beetles. J Econ Entomol 113:2745–2757
- Marshall JM, Storer AJ, Fraser I, Mastro VC (2010) Efficacy of trap and lure types for detection of *Agrilus planipennis* (Col., Buprestidae) at low density. J Appl Entomol 134:296–302
- Mas H, Santoiemma G, Lencina JL, Gallego D, Pérez-Laorga E, Ruzzier E, Rassati D (2023) Investigating beetle communities in and around entry points can improve surveillance at national and international scale. NeoBiota 85:145–165
- McCullough DG, Poland TM (2017) Building double-decker traps for early detection of emerald ash borer. J Vis Exp 128:e55252
- McCullough DG, Poland TM, Anulewicz AC, Cappaert D (2009a) Emerald ash borer (Coleoptera: Buprestidae) attraction to stressed or baited ash trees. Environ Entomol 38:1668–1679
- McCullough DG, Poland TM, Cappaert D (2009b) Attraction of the emerald ash borer to ash trees stressed by girdling, herbicide treatment, or wounding. Can J For Res 39:1331–1345
- Mercader RJ, McCullough DG, Bedford JM (2013) A comparison of girdled ash detection trees and baited artificial traps for *Agrilus planipennis* (Coleoptera: Buprestidae) detection. Environ Entomol 42:1027–1039
- Meurisse N, Rassati D, Hurley BP, Brockerhoff EG, Haack RA (2019) Common pathways by which non-native forest insects move internationally and domestically. J Pest Sci 92:13–27
- Muzika RM, Liebhold AM, Twery MJ (2000) Dynamics of twolined chestnut borer *Agrilus bilineatus* as influenced by defoliation and selection thinning. Agric For Entomol 2:283–289
- Nahrung HF, Liebhold AM, Brockerhoff EG, Rassati D (2023) Forest insect biosecurity: processes, patterns, predictions, pitfalls. Annu Rev Entomol 68:211–229
- Parker K, Ryall K, Aukema BH, Silk P (2020) Early detection of *Agrilus planipennis*: investigations into the attractive range of the sex pheromone (3Z)-lactone. Entomol Exp Appl 168:166–173
- Perish PK, Shanovich HN, Koch AN, Lindsey AR, Aukema BH (2023) The hazel stem borer, *Agrilus pseudocoryli* (Coleoptera: Buprestidae), as a pest of hybrid hazelnuts. J Econ Entomol 116:496–504
- Petrice TR, Haack RA, Poland TM (2013) Attraction of *Agrilus planipennis* (Coleoptera: Buprestidae) and other buprestids to sticky traps of various colors and shapes. Great Lakes Entomol 46:13–30
- Poland TM, McCullough DG (2014) Comparison of trap types and colors for capturing emerald ash borer adults at different population densities. Environ Entomol 43:157–170

- Poland TM, Rassati D (2019) Improved biosecurity surveillance of non-native forest insects: a review of current methods. J Pest Sci 92:37–49
- Poland TM, Petrice TR, Ciaramitaro TM (2019) Trap designs, colors, and lures for emerald ash borer detection. Front For Glob Change 2:80
- Pureswaran DS, Poland TM (2009) Host selection and feeding preference of Agrilus planipennis (Coleoptera: Buprestidae) on ash (*Fraxinus* species). Environ Entomol 38:757–765
- Pureswaran D, Meurisse N, Rassati D, Liebhold AM, Faccoli M (2022) Climate change and invasion by non-native bark and ambrosia beetles. In: Hostetter RW, Gandhi K (eds) Bark beetle management, ecology and climate change. Academic Press, New York, pp 3–30
- R Core Team (2021). R: a language and environment for statistical computing. https://www.r-project.org/
- Rabaglia RJ, Cognato AI, Hoebeke ER, Johnson CW, LaBonte JR, Carter ME, Vlach JJ (2019) Early detection and rapid response: a 10-year summary of the USDA Forest Service program of surveillance for non-native bark and ambrosia beetles. Am Entomol 65:29–42
- Rassati D, Faccoli M, Petrucco Toffolo E, Battisti A, Marini L (2015a) Improving the early detection of alien wood-boring beetles in ports and surrounding forests. J Appl Ecol 52:50–58
- Rassati D, Faccoli M, Marini L, Haack RA, Battisti A, Petrucco Toffolo E (2015b) Exploring the role of wood waste landfills in early detection of non-native wood-boring beetles. J Pest Sci 88:563–572
- Rassati D, Marini L, Marchioro M, Rapuzzi P, Magnani G, Poloni R, Di Giovanni F, Mayo P, Sweeney J (2019) Developing trapping protocols for wood-boring beetles associated with broadleaf trees. J Pest Sci 92:267–279
- Rhainds M, Kimoto T, Galko J, Nikolov C, Ryall K, Brodersen G, Webster V (2017) Survey tools and demographic parameters of Slovakian *Agrilus* associated with beech and poplar. Entomol Exp Appl 162:328–335
- Rodriguez-Soana CR, Miller JR, Poland TM, Kuhn TM, Otis GW, Turk T, Ward DL (2007) Behaviors of adult Agrilus planipennis (Coleoptera: Buprestidae). Gt Lakes Entomol 40:1–15
- Roques A, Ren L, Rassati D, Shi J, Akulov E, Audsley N, Auger Rozenberg MA, Avtzis D, Battisti A, Bellanger R, Bernard A, Bernadinelli I, Branco M, Cavaletto G, Cocquempot C, Contarini M, Courtial B, Courtin C, Denux O et al (2023) Worldwide tests of generic attractants, a promising tool for early detection of nonnative cerambycid species. NeoBiota 84:169–209
- Ruzzier E, Haack RA, Curletti G, Roques A, Volkovitsh MG, Battisti A (2023) Jewels on the go: exotic buprestid around the world (Coleoptera: Buprestidae). NeoBiota 84:107–135
- Ryall K, Silk PJ, Mayo P, Crook D, Khrimian A, Cossé AA, Sweeney J, Scarr T (2012) Attraction of *Agrilus planipennis* Fairmaire (Coleoptera: Buprestidae) to a volatile pheromone: effects of release rate, host volatile and trap placement. Environ Entomol 41:648–656
- Sallé A, Parmain G, Nusillard B, Pineau X, Brousse R, Fontaine-Guenel T, Ledet R, Vincent-Barbaroux C, Bouget C (2020) Forest decline differentially affects trophic guilds of canopy-dwelling beetles. Ann For Sci 77:1–21
- Silk PJ, Ryall K, Mayo P, Lemay MA, Grant G, Crook D, Cossè A, Fraser I, Sweeney JD, Barry Lyons D, Pitt D, Scarr T, Magee D (2011) Evidence for a volatile pheromone in *Agrilus planipennis* Fairmaire (Coleoptera: Buprestidae) that increases attraction to a host foliar volatile. Environ Entomol 40:904–916
- Silk PJ, Mayo P, Ryall K, Roscoe L (2019) Semiochemical and communication ecology of the emerald ash borer, *Agrilus planipennis* (Coleoptera: Buprestidae). InSects 10:323

- Silk PJ, Ryall K, Roscoe L (2020a) Emerald ash borer, *Agrilus planipennis* (Coleoptera: Buprestidae), detection and monitoring in Canada. Forestry 93:273–279
- Silk PJ, Ryall KL, Grant G, Roscoe LE, Mayo P, Williams M, LeClair G, Kimoto T, Williams D, Rutledge C (2020b) Tree girdling and host tree volatiles provides a useful trap for bronze birch borer *Agrilus anxius* Gory (Coleoptera: Buprestidae). For Int J For Res 93:265–272
- Skvarla MJ, Holland JD (2011) Nontarget insects caught on emerald ash borer purple monitoring traps in western Pennsylvania. Northern J Appl For 28:219–221
- Thurston GS, Slater A, Nei I, Roberts J, McLachlan Hamilton K, Sweeney JD, Kimoto T (2022) New Canadian and provincial records of Coleoptera resulting from annual Canadian Food Inspection Agency surveillance for detection of non-native, potentially invasive forest insects. Insects 13:708
- van Wijk M, de Bruijn PJA, Sabelis MW (2011) Complex odor from plants under attack: herbivore's enemies react to the whole, not its parts. PLoS ONE 6:e21742

Authors and Affiliations

- Vuts J, Woodcock CM, Sumner ME, Caulfield JC, Reed K, Inward DJ, Leather SR, Pickett JA, Birkett MA, Denman S (2016) Responses of the two-spotted oak buprestid, *Agrilus biguttatus* (Coleoptera: Buprestidae), to host tree volatiles. Pest Manag Sci 72:845–851
- Wittman JT, Silk P, Parker K, Aukema BH (2021) Optimizing early detection strategies: defining the effective attraction radius of attractants for emerald ash borer Agrilus planipennis Fairmaire. Agric For Entomol 23:527–535
- Zhang X, Zhang YL, Zhang P, Cui ZJ, Han P, Gao GZ, Poland TM, Zalucki MP, Lu ZZ (2021) Agrilus mali Matsumura (Coleoptera: Buprestidae) density and damage in wild apple Malus sieversii (Rosales: Rosaceae) forests in Central Eurasia under four different management strategies. Entomol Gener 41:257–266

Publisher's Note Springer Nature remains neutral with regard to jurisdictional claims in published maps and institutional affiliations.

```
Giacomo Santoiemma<sup>1</sup> · David Williams<sup>2</sup> · Everett G. Booth<sup>3</sup> · Giacomo Cavaletto<sup>1</sup> · James Connell<sup>4</sup> ·
Gianfranco Curletti<sup>5</sup> · Maarten de Groot<sup>6</sup> · Sarah M. Devine<sup>3,14</sup> · Abigail Enston<sup>2</sup> · Joseph A. Francese<sup>3</sup> ·
Emily K. L. Franzen<sup>7,14</sup> · Mischa Giasson<sup>8</sup> · Eva Groznik<sup>6,9</sup> · Jerzy M. Gutowski<sup>10</sup> · Tine Hauptman<sup>6,9</sup> ·
Werner Hinterstoisser<sup>4</sup> · Gernot Hoch<sup>4</sup> · Björn Hoppe<sup>11</sup> · Cory Hughes<sup>8</sup> · Chantelle Kostaniwicz<sup>8</sup> ·
Donnie L. Peterson<sup>12</sup> · Radosław Plewa<sup>13</sup> · Ann M. Ray<sup>14</sup> · Aurélien Sallé<sup>15</sup> · Krzysztof Sućko<sup>10</sup> · Jon Sweeney<sup>8</sup> ·
Kate Van Rooyen<sup>8</sup> · Davide Rassati<sup>1</sup>
```

- Giacomo Santoiemma giacomo.santoiemma@unipd.it
- Davide Rassati davide.rassati@unipd.it
- ¹ Department of Agronomy, Food, Natural Resources, Animals and Environment (DAFNAE), University of Padova, Viale dell'Università, 16, 35020 Legnaro, PD, Italy
- ² Forest Research, Centre of Forest Protection, Alice Holt Lodge, Farnham, UK
- ³ USDA APHIS PPQ S&T Forest Pest Methods Laboratory, 1398 W. Truck Road, Buzzards Bay, MA 02542, USA
- ⁴ BFW Austrian Research Centre for Forests, Seckendorff-Gudent-Weg 8, 1131 Vienna, Austria
- ⁵ Museo Civico di Storia Naturale, Parco Cascina Vigna, 10022 Carmagnola, Italy
- ⁶ Slovenian Forestry Institute, Večna pot 2, 1000 Ljubljana, Slovenia
- ⁷ USDA APHIS PPQ S&T Bethel Field Station, Bethel, OH 45106, USA

- ⁸ Natural Resources Canada, Canadian Forest Service, Atlantic Forestry Center, 1350 Regent St., Fredericton, NB E3C 2G6, Canada
- ⁹ Department of Forestry and Renewable Forest Resources, Biotechnical faculty, University of Ljubljana, Večna pot 83, 1000 Ljubljana, Slovenia
- ¹⁰ Department of Natural Forests, Forest Research Institute, 6 Park Dyrekcyjny St., 17-230 Białowieża, Poland
- ¹¹ Julius Kühn Institute (JKI) Federal Research Centre for Cultivated Plants, Institute for National and International Plant Health, Messeweg 11/12, 38104 Brunswick, Germany
- ¹² Southern Swedish Forest Research Centre, Swedish University of Agricultural Sciences, 230 53 Alnarp, Sweden
- ¹³ Department of Forest Protection, Forest Research Institute, Sękocin Stary, 3 Braci Leśnej St., 05-090 Raszyn, Poland
- ¹⁴ Department of Biology, Xavier University, 104 Albers Hall, 3800 Victory Pkwy., Cincinnati, OH 45207, USA
- ¹⁵ Université d'Orléans, INRAE, P2e EA, 1207 Orléans, France