### **ORIGINAL CONTRIBUTION**



# What treatment outcomes matter in adolescent depression? A Q-study of priority profiles among mental health practitioners in the UK and Chile

Karolin Rose Krause<sup>1,2</sup> • Ana Calderón<sup>3</sup> • Victor Gomez Pino<sup>4</sup> • Julian Edbrooke-Childs<sup>1,5</sup> • Bettina Moltrecht<sup>5,6</sup> • Miranda Wolpert<sup>1,7</sup> •

Received: 23 May 2022 / Accepted: 5 January 2023 / Published online: 31 January 2023 © The Author(s) 2023

#### **Abstract**

Evidence-based and person-centred care requires the measurement of treatment outcomes that matter to youth and mental health practitioners. Priorities, however, may vary not just between but also within stakeholder groups. This study used Q-methodology to explore differences in outcome priorities among mental health practitioners from two countries in relation to youth depression. Practitioners from the United Kingdom (UK) (n = 27) and Chile (n = 15) sorted 35 outcome descriptions by importance and completed brief semi-structured interviews about their sorting rationale. By-person principal component analysis (PCA) served to identify distinct priority profiles within each country sample; second-order PCA examined whether these profiles could be further reduced into cross-cultural "super profiles". We identified three UK outcome priority profiles (Reduced symptoms and enhanced well-being; improved individual coping and self-management; improved family coping and support), and two Chilean profiles (Strengthened identity and enhanced insight; symptom reduction and self-management). These could be further reduced into two cross-cultural super profiles: one prioritized outcomes related to reduced depressive symptoms and enhanced well-being; the other prioritized outcomes related to improved resilience resources within youth and families. A practitioner focus on symptom reduction aligns with a long-standing focus on symptomatic change in youth depression treatment studies, and with recent measurement recommendations. Less data and guidance are available to those practitioners who prioritize resilience outcomes. To raise the chances that such practitioners will engage in evidence-based practice and measurement-based care, measurement guidance for a broader set of outcomes may be needed.

 $\textbf{Keywords} \ \ A dolescents \cdot Depression \cdot Psychotherapy \ outcome \ research \cdot Q\text{-methodology} \cdot Q\text{-study} \cdot Clinician \ perceptions \cdot Outcome \ priorities \cdot Cross-cultural \ research$ 

### Introduction

Depression is a common, serious mental health condition in adolescents that is associated with increased rates of recurrence, suicide, other mental and physical health conditions, and adverse socio-economic outcomes across the life span [1–5]. Early and effective intervention is critical. Yet, in clinical trials and routine specialist care, around 40% of youth leave treatment without showing meaningful improvement [6, 7].

Mechanisms that may improve care effectiveness include evidence-based practice [8], measurement-based care [9-11] and person-centred care [12, 13]. Evidencebased practice involves the integration of the best available research evidence with clinical expertise and service user values to inform clinical and policy decision-making [14]. Measurement-based care involves collecting outcome data from individual service users and using these data to inform treatment planning [11, 15]. Randomized control trials show significant positive effects of measurement-based care on treatment outcomes of adults receiving psychotherapy [e.g., 11, 16–19], and antidepressants [20], though the evidence base is less developed for youth [21]. Person-centred care encourages the active engagement of service users in care management, for example through shared decision-making about treatment options [13].

⊠ Karolin Rose Krause karolin.krause.16@ucl.ac.uk

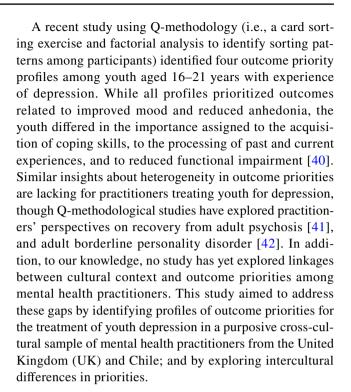
Extended author information available on the last page of the article



The three approaches go hand-in-hand where mental health practitioners and service users jointly consider data from research studies or measurement-based care, and use shared decision-making to agree next steps for treatment in line with service user preferences [22, 23]. In this context, it is critical that the outcomes measured in research and measurement-based care are meaningful to service users and practitioners. Uptake of measurement-based care in youth mental health care has been modest, with one barrier being practitioner skepticism about the ability of commonly used outcome measures to adequately capture subtle change, complex trajectories, or individual treatment goals [24–27].

In recent years, interest in what constitutes a meaningful outcome for youth depression has grown. Two systematic reviews of outcomes reporting in clinical trials have shown that these trials predominantly report on depressive symptoms, and rarely cover domains such as coping skills, quality of life, relationships, parental support, or personal growth [28, 29]. Qualitative studies that examined outcomes discussed by youth and clinicians following treatment for depression suggest that while both groups consider symptom severity an important outcome, they also value some of the above-mentioned, rarely measured outcomes [30, 31]. An expert working group of researchers, clinicians, youth and family representatives convened by the International Consortium for Health Outcomes Measurement (ICHOM) recently reached the consensus recommendation that symptom severity, functioning, and suicidality should be assessed as a minimum for all youth who receive depression care [32]. A similar initiative focused on recommendations for youth depression clinical trials is underway [33].

Less attention has been given to how outcome priorities vary within and between stakeholder groups. Heterogeneity must, however, be considered if outcome measurement is to be truly person-centred, by catering to service users with potentially different priorities, as well as practitioners with different types of training and outlook. It has been suggested that judgments of what constitutes a "good outcome" are the product of values and norms that may vary across cultural contexts, or as a function of the theoretical orientation of clinical training [34–38]. Depending on their preferred "theory of therapeutic action" [39], practitioners may target different outcomes based on different assumptions about the ideal sequencing of change during therapy [37]. For example, in qualitative interviews following treatment for adolescent depression, psychoanalytic psychotherapists more commonly discussed change related to young people's sense of self, while cognitive-behavioural therapists more frequently discussed changes in cognition and behaviour [31].



### Method

# **Overall design considerations**

We chose Q-methodology to examine outcome priority profiles because this method combines quantitative and qualitative research aspects in the study of subjective viewpoints and preference profiles [43-45]. In a Q-methodological study, an item set (e.g., statements printed on cards) representing the discourse on a topic of interest is sorted by participants according to a ranking scheme (e.g., by perceived importance or by the participant's level of agreement with each statement). Patterns of similarity and difference in how participants sorted the items are then analyzed using inverted or "by-person" factor analysis, where factors are based on the correlations between the participants' sorts (called *Q-sorts*), rather than the correlation between individual items or variables from the item set. Through this process, the variance across all participant Q-sorts is reduced into a smaller number of factors that represent distinctive viewpoints [43–45].

We selected the UK and Chile for this cross-cultural comparison, because youth depression is common in both contexts [46, 47], and both are high-income countries with comparatively well-developed mental health systems. The two countries have nonetheless been described as adhering to different cultural spheres [48]. A brief comparison of the two contexts is provided in Panel 1.



# Panel 1. Brief comparison of the UK and Chilean contexts

In the UK, prevalence rates for depressive disorders are 2.7% among 11-16 year-olds and 4.7% among 17–19-year-olds [46]. In Chile, the 12-month prevalence rate for unipolar depression among 12-18-year-olds has been estimated at 7% [47]. In the UK, mental health care is part of the universal healthcare system funded through general taxation [49]. Chile employs a two-tiered model with a larger private sector, and a public health system that covers around 72% of the population [50, 51]. In the UK, individual cognitive behavioral therapy (CBT) is recommended as the first-choice treatment for moderate to severe depression in youth by the UK's National Institute for Health and Care Excellence's (NICE) clinical practice guidelines [52]. Alternative options are Interpersonal Psychotherapy, systemic or attachment-based family therapy, brief psychosocial intervention, or psychodynamic psychotherapy.

Chilean clinical practice guidelines recommend CBT, interpersonal therapy, systemic therapy and behavioural activation for the treatment of adult depression, without specifying specific suitable approaches for youth [53]. Eclectic, psychodynamic, cognitive-behavioural and systemic perspectives have been described as the common approaches in Chile [54]. Culturally, the UK is considered part of the Anglo-Saxon cultural sphere with an emphasis on secular and post-materialist values (e.g., importance of tolerance, ecology, freedom of choice, life satisfaction); Chile is considered part of the Latin-American cultural cluster with greater emphasis on traditional, Roman Catholic values (e.g., importance of family, faith, and respect for authority) [48].

### **Participants**

Q-methodological studies seek to identify viewpoints and to describe them in some depth; they do not typically aim to assert the prevalence or representativeness of these viewpoints [41]. Hence, Q-methodological studies often employ a qualitative sampling approach with between 20 and 50 purposively sampled participants. Based on inverting sample size guidelines for traditional factor analysis, the number of Q-study participants should not exceed the number of items to sort [55, 56]. As our study used a 35-item Q-set (see below), we aimed to recruit a maximum sample of 30 participants per country.

We anticipated that outcome priorities might vary by profession, theoretical training, and work setting, and aimed for diversity in these regards [31, 34, 36]. Any practitioner providing mental health support to adolescents with

depression was eligible. In the UK, we advertised recruitment calls through flyers and posters that were shared with and by youth mental health charities and via social media. In Chile, practitioners were recruited from private university mental health services. In both countries, we used a combination of convenience and snowball sampling [58].

### **Procedure**

The Q-set used in the present study was developed through a multi-stage process involving stakeholder workshops, a systematic review of youth depression treatment studies [28]; and a qualitative analysis of youth and clinicians' outcome narratives following treatment for depression [31]. A detailed description of this process has been published elsewhere [40]. The final Q-set consisted of 35 cards, each of which carried an outcome description. The outcomes covered the domains of symptoms, self-management, functioning, personal growth, relationships, therapeutic space, youth well-being, and parental support and well-being, with four to five outcomes included per domain. The Q-set was translated from English into Spanish, and back-translated into English by an independent translator fluent in both languages to ensure that the original meaning had been preserved [59]. The final O-set is reported in Table 3 (English) and in Supplement 1 (Spanish).

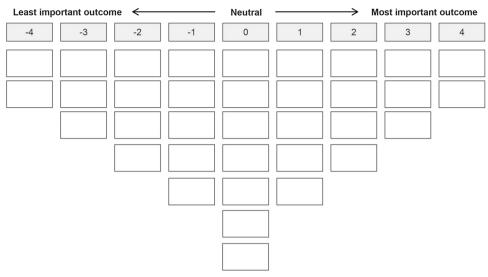
Participants were asked to rank order the 35 outcomes according to an inverted bell shape using a sorting grid with a 9-point scale of importance (from + 4 most important, to - 4 least important, see Fig. 1). After the sorting, participants completed a brief demographic questionnaire, and in a brief semi-structured interview (recorded and transcribed verbatim) were asked to explain their sorting rationale and suggest any missing outcomes [60]. The research tasks were completed in English or Spanish. Practitioners completed the card sorting task at individual appointments or as part of professional workshops. Post-sort interviews were conducted privately in person or over the telephone.

### **Data analysis**

Q-sort data from the UK and Chilean samples were analyzed separately in the first instance. We used by-person principal component analysis (PCA) via the PQMethod analysis software [61] to identify highly correlated practitioner Q-sorts within each sample. The most suitable principal component solution was determined by examining the scree plot of Eigenvalues, the shared variance explained, the number of Q-sorts loading significantly (i.e. at p < 0.01) on a single component, and the correlation between components. Varimax rotation and adjustments via hand rotation aimed to maximize the number of significantly loading Q-sorts [55]. An *ideal-typical Q-sort* was generated for each extracted



**Fig. 1** Sorting grid used by participants



Note. The sorting grid provides 35 empty spaces—one for each item card.

component (i.e., outcome priority profile) by averaging the outcome rankings across all significantly loading Q-sorts, using the correlation coefficients as weights [62]. The ideal—typical Q-sort shows the importance that would be assigned to each outcome by an exemplary representative with a maximal loading on the relevant component/priority profile [55]. The brief semi-structured interviews were analyzed in their original language using qualitative content analysis [63].

The results section presents narrative interpretations of each priority profile with cross-references to the exemplary Q-sort (item numbers and ranks are provided in parentheses, e.g., #3, +3), and to the interview data. Spanish quotes were translated into English by one author and reviewed by a second author for inclusion in this report.

To examine whether the country-specific priority profiles aggregated into a smaller number of cross-cultural "super profiles", we performed a second-order principal component analysis [64]. This followed the same statistical procedure detailed above, but with the ideal—typical Q-sorts rather than the actual Q-sorts produced by participants as raw data [55]. Exploratory descriptive analysis examined whether there appeared to be any association between practitioner characteristics and super profiles.

### **Ethical approval**

This study was approved by the ethics review board (REB) of University College London in March 2018 (UCL REC REF: 10,567/002), and by the REBs of the participating Chilean institutions between June and July 2018. All participants provided informed written consent. To ensure confidentiality, all interview data have been deidentified. This

research has thus been performed in accordance with the ethical standards laid down in the 1964 Declaration of Helsinki and its later amendments.

### Results

### **UK practitioner sample**

#### **Participant characteristics**

In the UK, 30 practitioners completed the Q-sort. Three were excluded from the analysis due to having their residence outside of the UK, yielding a final sample of 27. The majority were female (n=17; 63%); the mean age was 42 years (see Table 1). Participants had an average of 15 years of experience working in child and adolescent mental health (CAMH), and identified as clinical psychologists (n=9), psychotherapists (n=5), psychiatrists (n=5), or other practitioners (e.g., mental health nurses, support workers). Most practitioners stated working in specialist outpatient services (n=11; 41%) or mental health charities (n=8; 30%). Commonly used treatment approaches included cognitive-behavioural therapy (CBT, n=14; 52%), systemic therapy (n=12; 44%), and psychoanalytic/psychodynamic approaches (n=7; 26%).

### Principal component solution

We extracted three principal components ( $A_{UK}$ ,  $B_{UK}$  and  $C_{UK}$ ) that explained 49.6% of the common variance in UK Q-sorts. Varimax rotation and adjustments via hand rotation (i.e., rotating component axes 1 and 2 by +2 degrees; axes 2 and 3 by +2 degrees; and axes 1 and 3 by 9+degrees) were



Table 1 Q-sort participants' demographic characteristics by study location

Variable	UK	Chile		
	N (%)	N (%)		
N	27 (100%)	15 (100%)		
Gender				
Male	10 (37%)	≤3 (20%) <sup>a</sup>		
Female	17 (63%)	$\geq$ 12 (80%) <sup>a</sup>		
Age (in years)				
Mean (SD)	42.4 (11.5)	41.5 (10.2)		
Range	22-65	23-62		
Profession				
Clinical psychologist	9 (33%)	9 (60%)		
Psychotherapist	5 (19%)	4 (27%)		
Psychiatrist	5 (19%)	≤3 (20%) <sup>a</sup>		
Other <sup>b</sup>	8 (30%)	-		
Professional experience in CAMH (in ye	ears)			
Mean (SD)	15.4 (9.7)	15.5 (8.0)		
Range	1–37	1–28		
Professional setting				
Specialist CAMH outpatient service	11 (41%)	_		
Mental health charity	8 (30%)	-		
Specialist CAMH inpatient service	$\leq 3 (11\%)^a$	_		
School or university	$\leq 3 (11\%)^{a}$	15 (100%)		
Other setting <sup>c</sup>	$\leq 3 (11\%)^a$	_		
Psychotherapeutic approach				
Cognitive behavioural <sup>d</sup>	14 (52%)	$\leq$ 3 (20%) <sup>a</sup>		
Systemic	12 (44%)	9 (60%)		
Psychoanalytic/dynamic <sup>e</sup>	7 (26%)	6 (40%)		
Pharmacological	6 (22%)	≤3 (20%) <sup>a</sup>		
Interpersonal <sup>f</sup>	5 (17%)	_		
Other <sup>g</sup>	9 (33%)	4 (15%)		

 $<sup>^{\</sup>mathrm{a}}$ Cell sample sizes below n=3 are suppressed due to confidentiality considerations

used to enhance the clarity of the component solution, which accounted for 24 of the 27 Q-sorts. Two Q-sorts did not load significantly on any extracted component, and one loaded on more than one component (i.e., was confounded). These Q-sorts were excluded from the generation of the ideal–typical Q-sorts [55]. Inter-component correlations ranged from 0.11 to 0.32 but did not reach statistical significance, suggesting the components represent distinct profiles. Table 2 shows the component loadings for each UK Q-sort. Table 3 shows the ideal–typical Q-sorts. In the remainder of this report, we will refer to the extracted components as "priority profiles".

#### **Consensus outcomes**

Several outcomes were ranked similarly by all three UK-based profiles, with no significant difference at the p > 0.1 level. All profiles prioritized reductions in risky behaviour and self-harm (#5, +3), with practitioners emphasizing the importance of keeping youth safe. Being able to make plans for the future and have goals was consistently ranked as somewhat important (#31, +1 or +2); and youth getting on better with their family was ranked as neutral to important (#21, 0 or +1). Practitioners consistently ranked improved parental well-being (#32, -3 or -4) among the least important outcomes, often suggesting that achieving this outcome was beyond their remit.

# Outcome priority profile $A_{UK}$ : reduced symptoms and enhanced well-being

Profile  $A_{UK}$  explains 20.4% of the common variance in UK Q-sorts, representing 12 UK-based practitioners. Ten of these practitioners loaded positively on this component and two loaded negatively. A component that consists of Q-sorts with significant positive and negative loadings conveys two opposed viewpoints, associated with ideal–typical Q-sorts that are the mirror image of one another [65]. We will focus on describing the major profile  $A_{UK+}$ , and provide a brief account of the outcomes prioritized by Profile  $A_{UK-}$ .

The most important outcomes for Profile  $A_{UK+}$  were reductions in core depressive symptoms like low mood (#2, +3) and anhedonia (#3, +4), as well as self-harm (#5, +3). Practitioners also emphasized the importance of restoring a sense of optimism (# 29, +4) and the ability to make plans and goals for the future (#31, +2):

"The ability to taste and enjoy pleasure—that seems, to me, fantastic and important and [...] with the sort of future facing optimism, there's hope, there's agency." (P3, psychiatrist, UK)

"Feeling less depressed and feeling happier, to me, are the opposite to depression and if I'm helping someone



<sup>&</sup>lt;sup>b</sup>Other professions included mental health nurses, service commissioners, social workers, and mental health support workers

<sup>&</sup>lt;sup>c</sup>Other settings include outreach teams and clinical commissioning groups

<sup>&</sup>lt;sup>d</sup>Cognitive behavioural includes behavioural activation, problem solving, dialectical behaviour therapy (DBT), trauma-focused CBT

<sup>&</sup>lt;sup>e</sup>Includes psychoanalytic and psychodynamic psychotherapy, as well as mentalization-based therapy

fInterpersonal approaches include interpersonal psychotherapy and social skills training

gIn the UK, other psychotherapeutic approaches included supportive counselling, psychoeducation, advice & signposting, guided self-help, crisis support, direct inpatient care, parent and group work; in Chile, other approaches included existential/experiential approaches and strategic therapy

 Table 2
 Rotated component loadings following country-specific PCA

Component loadings						
Outcome priority profile	Practitioner Q-sort	UK			Chile	
UK sample		A <sub>UK + /UK -</sub>	$B_{UK}$	$C_{UK}$		
Reduced symptoms and enhanced well-being	P1—Clinical psychologist	0.75	0.15	0.36		
	P2—Psychiatrist	0.73	-0.21	0.27		
	P3—Psychiatrist	0.71	0.07	0.28		
	P4—Psychiatrist	0.67	0.29	0.32		
	P5—Clinical psychologist	0.66	0.35	-0.13		
	P6—Clinical psychologist	0.62	-0.04	0.09		
	P7—Clinical psychologist	0.57	0.24	0.03		
	P8—Clinical psychologist	0.52	-0.02	0.14		
	P9—Clinical psychologist	0.48	0.03	-0.16		
	P10—Psychiatrist	0.44	0.25	-0.09		
	P11—Psychiatrist	-0.52	-0.27	0.33		
	P12—Other practitioner	-0.66	0.32	0.38		
Improved individual coping and self-management	P13—Psychotherapist	0.08	0.89	0.06		
	P14—Clinical psychologist	0.13	0.83	-0.04		
	P15—Nurse	0.18	0.78	0.04		
	P16—Nurse	0.06	0.62	0.02		
	P17—Other practitioner	0.12	0.61	0.42		
	P18—Nurse	0.12	0.57	0.42		
	P19—Psychotherapist	0.20	0.53	0.25		
Improved family coping and support		-0.40				
improved family coping and support	P20—Psychotherapist P21—Other practitioner		-0.08		).67 ).65	
improved laminy coping and support		0.29	0.31			
	P22—Other practitioner	0.04	0.23	0.61		
	P23—Psychotherapist	0.31	0.02	0.61		
	P24—Clinical Psychologist	0.13	0.23	0.51		
Not assigned	P25—Psychotherapist <sup>a</sup>	0.38	0.29	0.20		
	P26—Other practitioner <sup>a</sup>	-0.03	0.21	-0.24	<b>1</b> 0 4	
	P27—Clinical Psychologist <sup>b</sup>	0.49	0.09	0.67		
% of the variance explained		20.4	16.2	13.0		
Composite reliability coefficient		0.98	0.97	0.95		
Chilean sample					$A_{CL}$	$B_{C}$
Strengthened identity and enhanced insight	P28—Clinical psychologist				0.88	-0.02
	P29—Clinical psychologist				0.74	-0.09
	P30—Clinical psychologist				0.70	-0.01
	P31—Clinical psychologist				0.69	-0.26
	P32—Clinical psychologist				0.59	0.43
	P33—Psychotherapist				0.57	0.14
	P34—Clinical psychologist				0.57	0.12
	P35—Psychiatrist				0.56	0.1
	P36—Psychotherapist				0.50	0.33
Reduced symptoms and enhanced well-being	P37—Clinical psychologist				0.08	0.82
	P38—Psychiatrist				-0.27	0.72
	P39—Clinical psychologist				0.33	0.68
	P40—Psychotherapist				0.43	0.65
Not assigned	P41—Psychotherapist <sup>a</sup>				0.12	0.38
	P42—Clinical psychologist <sup>b</sup>				0.57	0.68
% of the variance explained	<u>-</u>				30.0	21.0
Composite reliability coefficient					0.97	0.94

Component loadings printed in bold were significant at the p < 0.01 level (i.e., loadings equal to or above 0.44). The corresponding Q-sort contributed to computing the ideal–typical Q-sort for this component

<sup>&</sup>lt;sup>b</sup>This Q-sort had significant loadings on two components and was therefore excluded from the computation of the ideal-typical Q-sorts



<sup>&</sup>lt;sup>a</sup>These Q-sorts did not load significantly on any of the four components and were excluded from the computation of the ideal-typical Q-sorts

with depression then almost by definition, that's what we're going to be heading for." (P1, clinical psychologist, UK)

Improved coping skills (#7, +3) were considered important, but changes in youth's ability to understand, manage, and convey emotions (#8, 0; #9, -1; #20, 0), and personal growth (e.g., gaining a stronger sense of self, #19, -1) were ranked lower than by other profiles. Profile  $A_{UK+}$  practitioners tended to deprioritize process outcomes related to youth having a space where they could express and reflect on their feelings and thoughts (#25, -4; #27, 3), as well as outcomes related to improved parental well-being and support (#32–35; ranks -1 to -4).

The two practitioners associated with the opposite profile  $A_{UK-}$  deprioritized reductions in core depressive symptoms, which they described as only an initial step in a longer journey towards recovery and enhanced independence. Profile  $A_{UK-}$  practitioners considered it important to empower youth and parents to be active agents of this journey, by enhancing youth assertiveness, reducing parental guilt, and improving parental support.

On average, practitioners in profile  $A_{UK+}$  had 19.0 years (SD=11.2) of professional experience in CAMH. Six identified as clinical psychologists and four as psychiatrists. Commonly used treatments included CBT (n=7), systemic therapy (n=6), and psychopharmacological treatment (n=3). Characteristics of the two practitioners in profile  $A_{UK-}$  are suppressed to protect their anonymity.

# Outcome priority profile B<sub>UK</sub>: improved individual coping and self-management

Profile  $B_{UK}$  explained 16.2% of the common variance, representing seven UK-based practitioners who focused specifically on improving youth's individual coping and self-management skills. These practitioners considered difficult emotions an inherent part of life, and suggested that living a life free of any depressive symptoms might be unrealistic for some youth. Instead of reductions in depressive symptoms (#2 and #3, +2), they prioritized outcomes related to youth learning coping skills (#7, +4), gaining a better understanding of their feelings and thoughts (#8, +4), and learning to challenge negative thoughts (#9, +3).

"Emotions are normal and some people have more extreme emotions than others, dependent on what your experience in life has been. [...] With adolescents who have got high levels of need, it's not necessarily always about ... my approach has never always been about making those feelings or emotions go away, it's about

knowing better ways how to manage them day-to-day." (P18, nurse, UK)

Contrary to other UK profiles, practitioners in Profile  $B_{UK}$  prioritized youth having a space to reflect and think about things differently (#27, +3). Some explained that they aimed to eventually help youth internalize the reflective space offered by therapy, and to build self-help skills, in order to become more resilient in the longer term:

"I think it's around creating skills in young people, rather than treating them." (P16, nurse, UK)
"If they're able to have a space to reflect, to have a better understanding of their feelings and thoughts, then gradually, even without the treatment, they would hopefully continue to improve and grow and develop as people." (P13, psychotherapist, UK)

Improved peer and school functioning (#10 to #14, -1 to -3) was deprioritized, with practitioners explaining that this was likely to occur naturally through more successful coping.

Three practitioners in profile  $B_{UK}$  identified as nurses, three as clinical psychologists or psychotherapists, and one as another professional. Practitioners were mostly based at outpatient services, with 10 years of professional experience in CAMH on average (SD=2.4). All treatment approaches listed in Table 1 were represented.

# Outcome priority profile C<sub>UK</sub>: improved family coping and support

Profile  $C_{UK}$  explained 13.0% of the common variance and represented five UK-based practitioners. These practitioners converged with Profile  $B_{UK}$  on the notion that ups and downs are a feature of life, especially during adolescence, and that becoming symptom-free (#2 and #3, -1 or -2) and having greater peace of mind (#28, -2) might be unrealistic for some youth. But rather than focusing on individual skills and resilience, this profile prioritized parental support (#33 and #34, +3 or +4), and clarifying the youth's role within the family (#19, +3).

"If the relationship with the parent, the family improves, that often has more impact than anything that's going on in the room. This is the critical thing for me, how the family can construct a young person's depression in a way that's non-critical and supportive and caring." (P27, clinical psychologist, UK)

Contrary to profile  $B_{UK}$ , these practitioners deprioritized procedural outcomes related to the therapeutic space (#24 to 27, -2 or -3), suggesting that therapy should help create a safe and non-judgmental space *within the family*.



 Table 3
 Ideal-typical Q-sorts by priority profile

# Q-sort item		Ideal-typical item ranks					
		UK		Chile			
		$\overline{A +_{UK}}$	B <sub>UK</sub>	C <sub>UK</sub>	$\overline{A_{CL}}$	$B_{CL}$	
Sympt	oms						
1	Being less angry and not losing their temper as much	1	-2	0	-2	2	
2	Feeling less down and depressed	3	2	-2	1	4	
3	Feeling happier and enjoying things more	4	2	<b>-</b> 1	2	4	
4	Feeling more loved	1	-3	1	0	2	
5	Engaging less in behaviour that can be harmful	3	3	3	2	3	
Self-n	nanagement						
6	Being more active and engaged in things	1	<b>-</b> 1	2	<b>-</b> 1	-1	
7	Knowing ways to cope with their emotions	3	4	2	0	2	
8	Having a better understanding of their feelings and thoughts	0	4	4	3	0	
9	Being able to challenge negative thoughts and approach situations differently	-1	3	1	1	2	
Functi	oning						
10	Being better able to get things done (e.g., concentrate, be organized)	2	-3	0	-2	-3	
11	Being able to do the same things other adolescents do	0	-2	-4	-4	0	
12	Working more effectively in school (e.g., being more motivated and focused)	-1	-2	<b>-</b> 1	-3	-2	
13	Attending school more regularly	-2	<b>-</b> 1	2	-3	1	
14	Being more sociable and better able to be around other people	2	-2	0	-1	0	
Person	nal growth						
15	Feeling more confident	2	0	0	4	1	
16	Being better able to stand up for their needs and opinions	<b>-1</b>	-1	1	0	-1	
17	Being more independent and able to take responsibility for their life	0	0	0	1	-4	
18	Being able to make sense of things that have happened in the past, or are still happening	0	1	<b>-</b> 1	3	-2	
19	Having a better sense of who they are and how to be themselves around others	<b>-1</b>	0	3	4	-3	
	onships						
20	Feeling more able to talk about their feelings and thoughts	0	2	0	3	0	
21	Getting on better with their family	1	0	1	0	0	
22	Getting on better with their friends or having made new friends	1	- 1	0	-2	1	
23	Getting on better with their peers in school (e.g., not feeling bullied)	0	- 1	1	-1	-1	
	peutic space						
24	Having a space where someone listens and cares about them	-2	1	-3	2	1	
25	Having a space where they can let out my feelings	-4	0	-2	1	0	
26	Having a space where they can talk about anything without being judged	-2	1	-3	1	-2	
27	Having a space to reflect and think about things differently	-3	3	-3	2	-1	
	Well-being						
28	Having greater peace of mind (e.g., feeling calmer, more balanced)	0	0	-2	-1	3	
29	Feeling more optimistic and positive about life and the future	4	2	- 1	0	3	
30	Feeling physically healthier	-3	-4	-1	-2	-2	
31	Being able to make plans for the future and have goals	2	1	2	0	1	
	al support and well-being						
32	Parents feeling happier and less stressed and worried	-3	-3	-4	-3	-4	
33	Parents having a better understanding of them and their difficulties	-2	1	3	-1	- 1	
34	Parents feeling more able to support them	-1	0	4	0	0	
35	Parents feeling less guilty	-1 -4	-4	-2	-4	-3	

Reading Table 3 by columns conveys the rankings assigned to all 35 items for a given exemplary Q-sort (from rank + 4 through rank -4); Reading the table by row allows for comparing rankings for one specific item across components



On average, practitioners in profile  $C_{UK}$  had 8.5 years (SD=5.8) of experience working in CAMH. They included clinical psychologists, psychotherapists, and other professionals. Treatment approaches included CBT, systemic therapy, psychoanalytic or psychodynamic approaches, and psychoeducation or guidance.

### Chilean practitioner sample

### **Participant characteristics**

Due to administrative delays in the ethical approval process, only 15 Chilean practitioners could be recruited into the study. The majority were female. Ages ranged from 23 to 62 years (mean = 42 years). As shown in Table 1, most practitioners (n = 9; 60%) identified as clinical psychologists, some as psychotherapists (n = 4; 27%), and a minority as psychiatrists ( $\le n = 3; \le 20\%$ ) Professional experience in CAMH ranged from 1 to 28 years, with a mean of 16 years (SD = 8.0 years). The most commonly used treatment approach was systemic therapy (n = 9; 60%), followed by psychodynamic or psychoanalytic psychotherapy (n = 6; 40%).

### **Principal component solution**

By-person PCA with Varimax rotation and hand adjustment (i.e., rotation of axes 1 and 2 by 8 degrees) identified two Chilean outcome priority profiles that explained 51% of the common variance in Q-sorts. Inter-component correlation was low (r=0.19). Two Q-sorts were excluded from further analysis, because one did not load significantly on any of the two components, and one was confounded. The rotated component matrix is shown in Table 2. The ideal–typical Q-sorts for each priority profile are shown in Table 3.

### **Consensus outcomes**

Both Chilean priority profiles considered it important that youth engage less in self-harm or risk-taking behaviour (#5, +2 or +3). Similarly, feeling happier and enjoying things more (#3) was considered important by both profiles, though more by Profile  $B_{CL}$  (+4) than by profile  $A_{CL}$  (+2). Both profiles deprioritized reduced parental guilt and enhanced parental well-being (#32, #35: -3 or -4). Practitioners considered parental guilt a complex issue: for parents who had disengaged from their children's lives, developing feelings of guilt could form a catalyst for change, while other parents might feel excessively guilty. In general, practitioners suggested that therapy outcomes should centre around the youth's well-being and ability to negotiate support within their families.

# Outcome priority profile $A_{CL}$ : strengthened identity and enhanced insight

Profile A<sub>CI</sub> explained 30.0% of the common variance in Chilean Q-sorts, representing nine practitioners. This profile considered that change had to unfold from the inside out, with the most important outcomes centred within the self. Highly ranked outcomes included a stronger sense of self and ability for youth to be genuinely themselves around other people (#19, +4), increased confidence (#15, +4), youth having an improved understanding of their feelings and thoughts (#8, +3), youth being able to make sense of past or current experiences (#18, +3), and youth feeling able to talk more openly about feelings and thoughts (#20, +3). Practitioners described adolescence as a period of identity searching, marked by multiple pressures at home, school, and within the peer group. They considered that developing a balanced and confident self-image and learning to tune into one's feelings would help youth become more resilient.

"For me change always occurs from the inside out [...] the most important thing is that there tends to be a relationship between internal change which then leads to this external change, such as getting along better with others, doing well in school, getting the parents involved and not feeling guilty, stressed, or anything, but first, the idea is that the patient can get to know themselves and from there, work on all these emotions." (P31, clinical psychologist, Chile)

These practitioners deprioritized the functioning-focused outcome statement "being able to do the same things other adolescents do" (#11, -4), suggesting that it pathologized difference and overvalued conformity. Some practitioners expressed concern about parents and educators overemphasizing performance, and suggested that academic (#12 and 13, -3), executive (#11, -2) and social functioning (#14, -1) would improve naturally as a result of intrapsychic change, if youth were allowed to recover at their own pace.

"Among the least important priorities for me is that this teenager who is having a hard time can do the same thing that all adolescents do [...] I can't assume that in and of itself ... since there's not one teenager that's the same as another ... to standardize them or ask them not to be angry at the world." (P30, clinical psychologist, Chile)

"At least here [in Chile] everything is always linked to education, going to school, performance, performance. For me, I know it tends to be a concern for parents, it tends to be a concern for teachers, or school psychologists, but for me it is one of the least important things, as long as they feel good about



themselves, we can work more slowly." (P31, clinical psychologist, Chile)

Practitioners in profile  $A_{CL}$  had, on average, 13.6 years (SD = 9.7) of professional experience in CAMH and included primarily clinical psychologists with a minority identifying as psychotherapists or psychiatrists. The most common therapeutic approaches were psychodynamic/psychoanalytic, systemic, and existential approaches.

# Outcome priority profile B<sub>CL</sub>: symptom reduction and self-management

Profile B<sub>CL</sub> explained 21.0% of the common variance, representing four Chilean practitioners. This profile prioritized outcomes related to reduced depressive symptoms and enhanced well-being, closely reflecting Profile A<sub>IIK+</sub>. The highest ranked outcomes related to feeling less depressed (#2, +4) and better able to experience joy (#3, +4), reductions in risky behaviour or self-harm (#5, +3), improved optimism (#29, +3), and greater peace of mind (#28, +3). Practitioners considered that depressive symptoms were usually the primary reason for helpseeking or referral, with many clients defining treatment goals around wishing to feel happier. Contrary to Chilean profile A<sub>CL</sub>, these practitioners deprioritized outcomes related to gaining independence (#17, -4), developing a stronger sense of self (#19, -3), and making sense of past experiences (#18, -2), which they described as possible but not necessary avenues for change.

Practitioners in profile  $B_{CL}$  had 17.8 years of professional experience, on average, in CAMH (SD = 6.9). They included clinical psychologists, psychotherapists, and psychiatrists. The treatment approaches most frequently used were systemic therapy, psychopharmacological treatment, CBT, and strategic therapy.

# Second-order principal component analysis practitioners in the UK and Chile

After entering the ideal-typical O-sorts for the countryspecific profiles into a second-order principal component analysis, a two-component solution provided the best fit, accounting for 72.0% of the common variance in ideal-typical Q-sorts (Table 4). The second-order components were moderately correlated (r=0.31). The first "super profile" represented UK profile A<sub>UK+</sub> and Chilean profile B<sub>CL</sub>, with their common focus on reduced symptoms and enhanced well-being. The second represented the Chilean profile A<sub>CL</sub> (strengthened identity and enhanced insight), the UK profiles B<sub>UK</sub> (improved individual coping and self-management), and C<sub>UK</sub> (improved family coping and support), though the latter with only a marginally significant loading. The second super profile conveyed a common focus on strengthening resilience by developing skills and insight within the individual or their family.

Descriptive exploratory analyses showed practitioners associated with super profile A<sub>super</sub> (reducing symptoms and enhancing well-being) tended to be older (mean age = 46.6 years) than practitioners associated with super profile B<sub>super</sub> (fostering resilience through the strengthening of skills and insights; mean age = 37.4 years), and had an average of seven additional years of professional experience in CAMH. With regards to professional roles, psychiatrists made up 36% of practitioners (n=5) associated with profile  $A_{\text{super}}$  but only 5% of practitioners (n=1) associated with super profile  $B_{\text{super}}$ ; in turn, psychotherapists accounted for only 7% (n=1) in super profile A<sub>super</sub>, but 29% (n=6) of practitioners in super profile B<sub>super</sub>. Practitioners associated with super profile  $\mathbf{A}_{\text{super}}$  were more likely to use CBT approaches (62%) or pharmacotherapy (31%) than practitioners associated with super profile B<sub>super</sub> (20% CBT; 5% pharmacotherapy), but less likely to use psychoanalytic or psychodynamic approaches (8% in A<sub>super</sub> vs. 38% in B<sub>super</sub>).

Table 4 Rotated component loadings for second-order PCA

Outcome priority profile	Practitioner Q-sort		Super profile	
		A <sub>super</sub>	$B_{\text{super}}$	
Super profile A: Reducing symptoms and enhancing well-being	A <sub>UK+</sub> Reduced symptoms and enhanced well-being		0.15	
	B <sub>CL</sub> Reduced symptoms and enhanced well-being		0.26	
	$A_{UK}$ - Reduced symptoms and enhanced well-being (polar opposite)	-0.96	-0.15	
Super Profile B: Fostering resilience through the strengthening of skills, insights, or support	A <sub>CL</sub> Strengthened identity and enhanced insight	0.90	0.03	
	B <sub>UK</sub> Improved individual coping and self-management		0.23	
	C <sub>UK</sub> Improved family coping and support		0.15	
	% Variance explained	41.0	31.0	
	Composite reliability coefficient	0.89	0.92	



# **Discussion**

This Q-study investigated differences in outcome priorities for treating youth depression among a qualitative sample of 27 mental health practitioners in the UK and 15 practitioners in Chile. In this sample, priorities were heterogenous with three major priority profiles emerging in the UK (i.e. Reduced symptoms and enhanced well-being; improved individual coping and self-management; improved family coping and support), and two profiles emerging in Chile (i.e. strengthened identity and enhanced insight; symptom reduction and self-management). In both contexts, practitioners divided into those focused on reducing symptoms and enhancing well-being, and those focused on building resilience by developing skills and resources within individuals or families. In line with this, second-order PCA identified two cross-cultural super profiles across the country-specific profiles: A<sub>super</sub> (reducing symptoms and enhancing well-being) and  $\boldsymbol{B}_{\text{super}}$  (fostering resilience through the strengthening of skills, insights, or support).

A similar divide between practitioners has previously been identified by two UK-based Q-studies that focused on clinicians working with adults recovering from psychosis [41], and with adults recovering from borderline personality disorder [42]. The divide also aligns with two perspectives on recovery that are typically distinguished in the mental health recovery literature: a "clinical recovery concept" is thought to emphasize symptom remission and the restoration of functioning; a "personal recovery concept" is thought to be concerned with self-discovery and a search for meaning [66–69]. This literature considers that the "clinical recovery concept" is often adopted by clinicians, while the "personal recovery concept" is more closely associated with service user experiences. Our findings suggest that a relevant divide in perspectives also exists *among* practitioners.

Reducing risk of harm was a consensus outcome among practitioners in this study. This is in line with ICHOM recommendations whereby suicidal ideation and behaviour should be measured in all treatment-seeking youth with depression aged 10 years and older [32]. In addition, the first super profile's focus on reduced depressive symptoms aligns with ICHOM's recommendation to measure symptom severity in all youth presenting with depression. It also aligns with a strong focus on the measurement of symptom severity in published youth depression clinical trials [28, 32]. In contrast, the outcomes prioritized by the second practitioner super profile (i.e., improved coping skills, family functioning, parental support, personal growth) did not reach consensus as ICHOM-recommended core outcomes, and were rarely measured in youth depression treatment studies published between 2007 and 2017 [28]. Consequently, data

and measurement recommendations for these outcomes are scarce.

Practitioners who prioritize these outcomes may find the existing evidence base less informative. They may also find commonly used measurement instruments less helpful in informing their clinical decision-making. The measurement recommendations made by core outcome sets such as those developed by ICHOM do not intend to be exhaustive. They present a minimum standard that can be complemented with additional outcomes that are considered important locally or in specific treatment contexts [70]. For example, add-on modules could be devised by associations or special interest groups for specific treatment approaches, or for use in specific cultural contexts. Developing measurement guidance for practitioners who prioritize outcomes beyond the symptom domain is important to ensure that measurement-based care can cater to their information needs. This will also require intensifying psychometric research into the validity, reliability and sensitivity to change of measures available in the domains of coping skills, family functioning, or personal growth to ensure that similar standards of rigour are applied as in the symptoms domain.

In a previous Q-study involving a sample of youth with lived experience of depression, we identified four outcome priority profiles. Youth, respectively, focused on "relieving distress and experiencing a happier emotional state"; "learning to cope with cyclical distressing emotional states"; "understanding and processing distressing emotional states"; and "reduced interference of ongoing distressing emotional states with daily life" [40]. The first youth profile conveyed a similar focus on symptom reduction and enhanced well-being as the practitioner super profile A<sub>super</sub>. The second youth profile conveyed a focus on acquiring practical coping skills and self-reliance, resembling that of UK practitioner profile B<sub>UK</sub>. The third youth profile focused on enhancing youth's understanding of their difficulties and ability to process experiences internally—which bears some resemblance with Chilean profile A<sub>CI</sub>. In contrast, the fourth youth profile emphasized the reduction of functional impairment, with no direct equivalent among practitioner profiles. Similarly, the UK clinician profile C<sub>UK</sub> that focused on improved family support had no equivalent among youth.

In clinical practice, mental health practitioners and youth may not adhere to the same outcome priority profiles. It may be helpful for pairs of practitioners and youth to establish and negotiate outcome priorities before engaging in shared decision-making about the best treatment options, and before agreeing on an outcome measurement strategy [71]. Where youth present with comorbidities, more complex conversations are likely needed to establish priority outcomes under consideration of transdiagnostic and condition-specific goals. A decision aid that presents different outcome domains might help with articulating and defining outcome

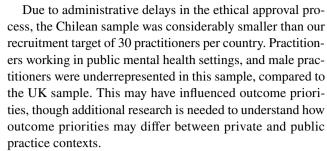


priorities, as might idiographic patient reported outcome measures (I-PROMs) that enable youth to define change indicators around personal treatment goals [72].

In our descriptive, exploratory analysis of associations between practitioner characteristics and the two outcome priority super profiles, symptom-focused practitioners were more likely to use CBT than practitioners in the resiliencefocused super profile, and tended to have more years of professional experience. Psychiatrists were overrepresented in this super profile, while psychotherapists were overrepresented in the resilience-focused profile. Being from Chile or the UK did not appear associated with priority profiles, although Chilean practitioners focused more strongly on outcomes related to personal growth (e.g., gaining a stronger sense of self), while UK practitioners focused more on CBTtype coping skills. This may reflect a stronger representation of CBT practitioners in the UK sample, and of psychoanalytic practitioners in the Chilean sample. This, in turn, might suggest that theoretical training is a more important determinant of outcome priorities than cultural background between the two contexts considered in this study, in line with suggestions whereby theoretical training influences judgments of what constitutes a "good outcome" [34-36]. Given the small sample size, these observations are tentative. Future research should explore cross-cultural nuances in outcome priorities in more depth, and also examine how specific terms and constructs are understood and defined locally [73]. Our findings underscore the importance of ensuring diversity in professional roles, treatment approaches, and cultural backgrounds in expert committees that aim to make globally applicable measurement recommendations [74].

#### Strengths and limitations

To our knowledge, this is the first Q-study to investigate outcome priorities among mental health practitioners in relation to the treatment of youth depression. Q-methodology uniquely combines the mathematical principles of statistical analysis with the in-depth examination of subjectivity through the qualitative analysis of participant rationales [45]. This approach also brings limitations: our study used a qualitative convenience sample that may not be representative of the general population of mental health practitioners treating youth with depression in the UK and in Chile. Our study aimed to map the latent viewpoints regarding outcome priorities in this sample, but was not designed to inform generalizations about the distribution of these viewpoints in the wider population [45, 75]. We have made tentative observations about associations between practitioner characteristics and outcome priorities. These require further examination in larger, representative practitioner samples, for example using quantitative survey designs [76].



It is critical to the content validity of a Q-study that the Q-set adequately represents the topic under study [77]. We used a rigorous multi-stage process for Q-set creation, but cannot rule out the possibility that an important outcome has been missed. During the post-sort interviews, two practitioners each suggested the Q-set could have covered romantic relationships, sleep, and the therapeutic alliance in addition to the 35 outcome descriptions that we did include. Other additional outcomes suggested by individual practitioners included resilience towards academic pressure, physical appearance, improvements in extended family relationships, and fostering support in young people's wider social environment. However, no single outcome was consistently identified as missing from the Q-set.

This Q-study asked participants to sort their outcomes into a fixed quasi-normal distribution, with a limited number of slots provided under each rank. This facilitates sorting for participants, and analysis for the researcher. However, principal component analysis considers each item rank as equally valid and informative. If participants considered that several items were duplicative, and chose to assign one of these to a high rank of importance, while deprioritizing the other, the latter's low position would be interpreted as facevalid, and possibly create a spurious association with participants who considered this outcome to be truly unimportant. Nevertheless, the components identified by this Q-study were theoretically plausible, and their interpretation drew closely on the post-sort interviews.

### **Conclusion**

Use of Q-methodology enabled the identification of three major outcome priority profiles among UK mental health practitioners, and two outcome priority profiles among Chilean mental health practitioners in relation to the treatment of youth depression. The context-specific profiles aggregated into two cross-cultural "super profiles" focused on enabling symptom reduction, and strengthening resilience resources, respectively. A practitioner focus on symptom reduction aligns with a long-standing focus on symptom measurement in youth depression treatment studies [28, 78, 79], and with recent outcome measurement recommendations for clinical practice [32]. In contrast, less outcome data



and measurement guidance is available to practitioners who prioritize resilience-related outcomes as indicators of treatment success [31]. In the absence of measurement guidance that matches their outcome priorities, and in light of scarce reporting on these outcomes in the literature, practitioners prioritizing resilience outcomes may have less opportunity to engage in evidence-based practice, and may be more skeptical of engaging in measurement-based care. Future efforts to advance harmonized, person-centred, and high-quality outcome measurement in youth mental health should consider developing guidance around the measurement of a broader range of outcomes, beyond symptom reduction for both clinical practice and clinical trials.

**Supplementary Information** The online version contains supplementary material available at https://doi.org/10.1007/s00787-023-02140-9.

Acknowledgements We thank the mental health practitioners and services that participated in this research for their time and thoughtful contributions. We are indebted to Iván Armijo Rodríguez for facilitating this research collaboration. We would like to thank Jeni Page, Michelle Diemer, Ana María Salinas, Rocío Chirinos, Susana Alvarado, and Paula Dagnino for their logistical support, and Verónica Ramirez Montenegro for the back translation of the Q-sort from Spanish to English. We thank Peter Schmolck for ad-hoc advice on Q-methodological questions, and Dr Ida Brunheim Jensen for ad-hoc advice on crosscultural Q-methodological investigations. We thank the Cundill Centre for Child and Youth Depression at the Centre for Addiction and Mental Health (Toronto) for funding the first author (KRK) during the finalization of this manuscript.

**Author contributions** KRK: conceived and designed this study with support from AC, JEC and MW. Data was collected by KRK and VGP. Data analysis was led by KRK: with input from AC, JEC and MW. All authors contributed to the interpretation of study findings. KRK drafted the manuscript, which was reviewed and edited by all co-authors.

Funding This research was funded through a grant awarded to AC by the Chilean National Council for Science and Technology (CONICYT) in support of international networking between research centres (REDI170453). The grant was awarded for a wider research programme entitled "Exploring the process and result of psychotherapy with adolescents".

**Data availability** The datasets generated during the current study are not publicly available due to data privacy considerations.

#### **Declarations**

Conflict of interest KRK and MW participated in the development of the ICHOM core outcome set for child and youth anxiety and depression, as research fellow and working group chair. The outcome set is available at no cost and there is no financial conflict of interest.

**Open Access** This article is licensed under a Creative Commons Attribution 4.0 International License, which permits use, sharing, adaptation, distribution and reproduction in any medium or format, as long as you give appropriate credit to the original author(s) and the source, provide a link to the Creative Commons licence, and indicate if changes were made. The images or other third party material in this article are included in the article's Creative Commons licence, unless indicated otherwise in a credit line to the material. If material is not included in

the article's Creative Commons licence and your intended use is not permitted by statutory regulation or exceeds the permitted use, you will need to obtain permission directly from the copyright holder. To view a copy of this licence, visit http://creativecommons.org/licenses/by/4.0/.

#### References

- Avenevoli S, Swendsen J, He J-P et al (2015) Major depression in the national comorbidity survey-adolescent supplement: prevalence, correlates, and treatment. J Am Acad Child Adolesc Psychiatry 54:37-44.e2. https://doi.org/10.1016/j.jaac.2014.10.010
- Jonsson U, Bohman H, von Knorring L et al (2011) Mental health outcome of long-term and episodic adolescent depression: 15 year follow-up of a community sample. J Affect Disord 130:395–404. https://doi.org/10.1016/j.jad.2010.10.046
- 3. Patton GC, Coffey C, Romaniuk H et al (2014) The prognosis of common mental disorders in adolescents: a 14 year prospective cohort study. Lancet 383:1404–1411. https://doi.org/10.1016/S0140-6736(13)62116-9
- Kovacs M, Obrosky S, George C (2016) The course of major depressive disorder from childhood to young adulthood: recovery and recurrence in a longitudinal observational study. J Affect Disord 203:374–381
- Clayborne ZM, Varin M, Colman I (2019) Systematic review and meta-analysis: adolescent depression and long-term psychosocial outcomes. J Am Acad Child Adolesc Psychiatry 58:72–79. https:// doi.org/10.1016/j.jaac.2018.07.896
- Bear HA, Edbrooke-Childs J, Norton S et al (2020) Systematic review and meta-analysis: outcomes of routine specialist mental health care for young people with depression and/or anxiety. J Am Acad Child Adolesc Psychiatry 59:810–841. https://doi.org/ 10.1016/j.jaac.2019.12.002
- Cuijpers P, Karyotaki E, Ciharova M et al (2021) The effects of psychological treatments of depression in children and adolescents on response, reliable change, and deterioration: a systematic review and meta-analysis. Eur Child Adolesc Psychiatry. https:// doi.org/10.1007/s00787-021-01884-6
- Sackett DL, Rosenberg WMC, Gray JAM et al (1996) Evidence based medicine: what it is and what it isn't. BMJ 312:71–72. https://doi.org/10.1136/bmj.312.7023.71
- Lambert MJ, Whipple JL, Kleinstäuber M (2018) Collecting and delivering progress feedback: a meta-analysis of routine outcome monitoring. Psychotherapy 55:520–537. https://doi.org/10.1037/ pst0000167
- Delgadillo J, de Jong K, Lucock M et al (2018) Feedback-informed treatment versus usual psychological treatment for depression and anxiety: a multisite, open-label, cluster randomised controlled trial. Lancet Psychiatry 5:564–572. https://doi.org/10.1016/ S2215-0366(18)30162-7
- Fortney JC, Unützer J, Wrenn G et al (2017) A tipping point for measurement-based care. Psychiatr Serv 68:179–188. https://doi. org/10.1176/appi.ps.201500439
- Kitson A, Marshall A, Bassett K, Zeitz K (2013) What are the core elements of patient-centred care? A narrative review and synthesis of the literature from health policy, medicine and nursing. J Adv Nurs 69:4–15. https://doi.org/10.1111/j.1365-2648.2012.06064.x
- 13. Santana MJ, Manalili K, Jolley RJ et al (2018) How to practice person-centred care: a conceptual framework. Heal Expect 21:429–440. https://doi.org/10.1111/hex.12640
- Haynes RB, Devereaux PJ, Guyatt GH (2002) Clinical expertise in the era of evidence-based medicine and patient choice. Evid Based Med 7:36–38. https://doi.org/10.1136/ebm.7.2.36



- Lewis CC, Boyd M, Puspitasari A et al (2019) Implementing measurement-based care in behavioral health. JAMA Psychiat 76:324. https://doi.org/10.1001/jamapsychiatry.2018.3329
- Harmon SC, Lambert MJ, Smart DM et al (2007) Enhancing outcome for potential treatment failures: therapist-client feedback and clinical support tools. Psychother Res 17:379–392. https://doi.org/ 10.1080/10503300600702331
- Reese RJ, Norsworthy LA, Rowlands SR (2009) Does a continuous feedback system improve psychotherapy outcome? Psychotherapy 46:418

  –431. https://doi.org/10.1037/a0017901
- Simon W, Lambert MJ, Harris MW et al (2012) Providing patient progress information and clinical support tools to therapists: Effects on patients at risk of treatment failure. Psychother Res 22:638–647. https://doi.org/10.1080/10503307.2012.698918
- Knaup C, Koesters M, Schoefer D et al (2009) Effect of feedback of treatment outcome in specialist mental healthcare: meta-analysis. Br J Psychiatry 195:15–22. https://doi.org/10.1192/bjp.bp. 108.053967
- Zhu M, Hong RH, Yang T et al (2021) The efficacy of measurement-based care for depressive disorders. J Clin Psychiatry 82:138–175. https://doi.org/10.4088/JCP.21r14034
- Hanna B, Hege K, Adriani N et al (2018) Client feedback in psychological therapy for children and adolescents with mental health problems. Cochrane Database Syst Rev 8:CD011729. https://doi.org/10.1002/14651858.CD011729.pub2
- Metz MJ, Veerbeek MA, Twisk JWR et al (2019) Shared decision-making in mental health care using routine outcome monitoring: results of a cluster randomised-controlled trial. Soc Psychiatry Psychiatr Epidemiol 54:209–219. https://doi.org/10.1007/s00127-018-1589-8
- Simmons MB, Elmes A, McKenzie JE et al (2017) Right choice, right time: evaluation of an online decision aid for youth depression. Heal Expect 20:714–723
- Batty MJ, Moldavsky M, Foroushani PS et al (2013) Implementing routine outcome measures in child and adolescent mental health services: from present to future practice. Child Adolesc Ment Health 18:82–87. https://doi.org/10.1111/j.1475-3588. 2012.00658.x
- Norman S, Dean S, Hansford L, Ford T (2014) Clinical practitioner's attitudes towards the use of routine outcome monitoring within child and adolescent mental health services: a qualitative study of two child and adolescent mental health services. Clin Child Psychol Psychiatry 19:576–595. https://doi.org/10.1177/1359104513492348
- Wolpert M, Curtis-Tyler K, Edbrooke-Childs J (2016) A Qualitative exploration of patient and clinician views on patient reported outcome measures in child mental health and diabetes services. Adm Policy Ment Heal Ment Heal Serv Res 43:309–315. https://doi.org/10.1007/s10488-014-0586-9
- Sharples E, Qin C, Goveas V et al (2017) A qualitative exploration of attitudes towards the use of outcome measures in child and adolescent mental health services. Clin Child Psychol Psychiatry 22:219–228. https://doi.org/10.1177/1359104516652929
- Krause KR, Bear HA, Edbrooke-Childs J, Wolpert M (2019) Review: what outcomes count? A review of outcomes measured for adolescent depression between 2007 and 2017. J Am Acad Child Adolesc Psychiatry 58:61–71. https://doi.org/10.1016/j.jaac. 2018.07.893
- Mew EJ, Monsour A, Saeed L et al (2020) Systematic scoping review identifies heterogeneity in outcomes measured in adolescent depression clinical trials. J Clin Epidemiol 126:71–79. https://doi.org/10.1016/j.jclinepi.2020.06.013
- 30. Cortés AM, Fernández OM, Capella CM et al (2018) What changes in psychotherapy? The perspective of adolescents with

- depressive symptoms, their therapists, and external observers. Psykhe 27:1–15. https://doi.org/10.7764/psykhe.27.1.1134
- Krause KR, Midgley N, Edbrooke-Childs J, Wolpert M (2021) A comprehensive mapping of outcomes following psychotherapy for adolescent depression: the perspectives of young people, their parents and therapists. Eur Child Adolesc Psychiatry 30:1779–1791. https://doi.org/10.1007/s00787-020-01648-8
- Krause KR, Chung S, Adewuya AO et al (2021) International consensus on a standard set of outcome measures for child and youth anxiety, depression, obsessive-compulsive disorder, and post-traumatic stress disorder. Lancet Psychiatry 8:76–86. https:// doi.org/10.1016/S2215-0366(20)30356-4
- Monga S, Monsour A, Stallwood E et al (2020) Core outcome set development for adolescent major depressive disorder clinical trials: a registered report. J Am Acad Child Adolesc Psychiatry 59:1297–1298. https://doi.org/10.1016/j.jaac.2020.07.905
- Fonagy P (2010) Psychotherapy research: do we know what works for whom? Br J Psychiatry 197:83–85. https://doi.org/10.1192/ bjp.bp.110.079657
- Strupp HH, Hadley SW (1977) A tripartite model of mental health and therapeutic outcomes. With special reference to negative effects in psychotherapy. Am Psychol 32:187–196
- Odhammar F, Carlberg G (2015) Parents' and psychotherapists' goals prior to psychodynamic child psychotherapy. Eur J Psychother Couns 17:277–295. https://doi.org/10.1080/13642537. 2015.1059865
- 37. Fonagy P (1997) Evaluating the effectiveness of interventions in child psychiatry. Can J Psychiatry 42:584–594. https://doi.org/10.1177/070674379704200604
- Binder PE, Holgersen H, Nielsen GH (2010) What is a "good outcome" in psychotherapy? A qualitative exploration of former patients' point of view. Psychother Res 20:285–294. https://doi. org/10.1080/10503300903376338
- Cohen DJ (1995) Psychosocial therapies for children and adolescents: overview and future directions. J Abnorm Child Psychol 23:141–156. https://doi.org/10.1007/BF01447049
- Krause KR, Edbrooke-Childs J, Bear HA et al (2021) What treatment outcomes matter most? A Q-study of outcome priority profiles among youth with lived experience of depression. Eur Child Adolesc Psychiatry. https://doi.org/10.1007/ s00787-021-01839-x
- Jackson-Blott DK, Hare DD, Morgan DS, Davies DB (2019) Recovery from psychosis in a forensic service: assessing staff and service users' perspectives using Q methodology. J Forensic Psychol Res Pract 19:147–169. https://doi.org/10.1080/24732 850.2018.1556516
- 42. Dean R, Siddiqui S, Beesley F et al (2018) Staff perceptions of borderline personality disorder and recovery: a Q-sort method approach. Br J Clin Psychol 57:473–490. https://doi.org/10.1111/bjc.12180
- 43. Brown SR (2006) A match made in heaven: a marginalized methodology for studying the marginalized. Qual Quant 40:361–382. https://doi.org/10.1007/s11135-005-8828-2
- 44. Stephenson W (1935) Correlating persons in stead of tests. Character Pers 4:17–24
- Baker R, Thompson C, Mannion R (2006) Q methodology in health economics. J Heal Serv Res Policy 11:38–45. https://doi. org/10.1258/135581906775094217
- Sadler K, Vizard T, Ford T, et al (2018) Mental Health of Children and Young People in England, 2017: Emotional Disorders—Tables. London
- Vicente B, Saldivia S, De La Barra F et al (2012) Prevalence of child and adolescent mental disorders in Chile: a community epidemiological study. J Child Psychol Psychiatry Allied Discip 53:1026–1035. https://doi.org/10.1111/j.1469-7610.2012. 02566.x



- Inglehart R, Carballo M (1997) Does latin america exist? (and is there a confucian culture?): a global analysis of cross-cultural differences. Polit Sci Polit 30:34–47
- Gorsky M (2008) The British national health service 1948–2008: a review of the historiography. Soc Hist Med 21:437–460. https://doi.org/10.1093/shm/hkn064
- Bossert TJ, Leisewitz T (2016) Innovation and change in the chilean health system. N Engl J Med 374:1–5. https://doi.org/10.1056/ NEJMp1514202
- Caneo C, Calderón J (2018) Evidence-based practice in Chile. BJPsych International. https://doi.org/10.1192/bji.2017.20
- The National Institute for Health and Care Excellence [NICE]
   (2019) Depression in children and young people: identification and management (NICE Guideline No. 134)
- Ministerio de Salud de Chile (2013) Guías Clínicas AUGE:
   Depresión en personas de 15 años y más. MINSAL, Santiago
- Opazo R, Bagladi V (2008) Integrative psychotherapy: from chile with love. J Psychother Integr 18:126–135. https://doi.org/10. 1037/1053-0479.18.1.126
- Watts S, Stenner P (2012) Doing Q methodological research: theory. SAGE Publications Ltd, London, Method and Interpretation
- 56. van Exel JA, de Graaf G (2005) Q methodology: A sneak preview
- 57. Morse JM (1995) The significance of saturation. Qual Health Res 5:147–149
- 58. Biernacki P, Waldorf D (1981) Snowball sampling: problems and techniques of chain referral sampling. Sociol Methods Res 10:141–163. https://doi.org/10.1177/004912418101000205
- Brislin RW (1970) Back-translation for cross-cultural research. J Cross Cult Psychol 1:185–216
- Gallagher K, Porock D (2010) The use of interviews in Q methodology: card content analysis. Nurs Res 59:295–300. https://doi.org/10.1097/NNR.0b013e3181e4ffff
- Schmolck P (2014) PQMethod (Version 2.35) [Computer Software]
- 62. van Exel JA, de Graaf G, Brouwer WBFF (2006) "Everyone dies, so you might as well have fun!" attitudes of dutch youths about their health lifestyle. Soc Sci Med 63:2628–2639. https://doi.org/10.1016/j.socscimed.2006.06.028
- Elo S, Kyngäs H (2008) The qualitative content analysis process. J Adv Nurs 62:107–115. https://doi.org/10.1111/j.1365-2648.2007. 04569.x
- Kline P (1994) An easy guide to factor analysis. Routledge, London, England
- Watts S, Stenner P (2005) The subjective experience of partnership love: a Q Methodological study. Br J Soc Psychol 44:85–107. https://doi.org/10.1348/014466604X23473
- Davidson L, Roe D (2007) Recovery from versus recovery in serious mental illness: one strategy for lessening confusion plaguing

- recovery. J Ment Heal 16:459–470. https://doi.org/10.1080/09638 230701482394
- Leamy M, Bird V, Le Boutillier C et al (2011) Conceptual framework for personal recovery in mental health: Systematic review and narrative synthesis. Br J Psychiatry 199:445–452. https://doi.org/10.1192/bjp.bp.110.083733
- Pilgrim D, McCranie A (2013) Recovery and mental health: a critical sociological account. Palgrave Macmillan, New York, NY
- Slade M, Amering M, Oades L (2008) Recovery: an international perspective. Epidemiol Psichiatr Soc 17:128–137. https://doi.org/ 10.1017/S1121189X00002827
- Clarke M, Williamson P (2015) Core outcome sets and trial registries. Trials 16:15–17. https://doi.org/10.1186/s13063-015-0738-6
- Slade M (2017) Implementing shared decision making in routine mental health care. World Psychiatry 16:146–153
- Sales CMD, Ashworth M, Ayis S et al (2022) Idiographic patient reported outcome measures (I-PROMs) for routine outcome monitoring in psychological therapies: position paper. J Clin Psychol. https://doi.org/10.1002/jclp.23319
- Osborn TL, Kleinman A, Weisz JR (2020) Complementing standard western measures of depression with locally co-developed instruments: A cross-cultural study on the experience of depression among the Luo in Kenya. Transcult Psychiatry 58(4):499–515. https://doi.org/10.1177/1363461521100055
- Chevance A, Tran VT, Ravaud P (2020) Improving the generalizability and credibility of core outcome sets (COSs) by a large and international participation of diverse stakeholders. J Clin Epidemiol. https://doi.org/10.1016/j.jclinepi.2020.01.004
- Brown SR (2005) Applying Q Methodology to Empowerment.
   In: Narayan D (ed) Measuring empowerment: cross-disciplinary perspectives. The World Bank, Washington, DC, pp 197–215
- Danielson S (2009) Q Method and surveys: three ways to combine Q and R. Field Methods 21:219–237. https://doi.org/10.1177/1525822X09332082
- Akhtar-Danesh N, Baumann A, Cordingley L (2008) Q-methodology in nursing research: a promising method for the study of subjectivity. West J Nurs Res 30:759–773. https://doi.org/10.1177/ 0193945907312979
- Jensen PS, Hoagwood K, Petti T (1996) Outcomes of mental health care for children and adolescents: II. Literature review and application of a comprehensive model. J Am Acad Child Adolesc Psychiatry 35:1064–1077. https://doi.org/10.1097/00004 583-199608000-00018
- Hoagwood KE, Jensen PS, Acri MC et al (2012) Outcome domains in child mental health research since 1996: Have they changed and why does it matter? J Am Acad Child Adolesc Psychiatry 51:1241–1260. https://doi.org/10.1016/j.jaac.2012.09.004

### **Authors and Affiliations**

Karolin Rose Krause<sup>1,2</sup> • Ana Calderón<sup>3</sup> • Victor Gomez Pino<sup>4</sup> • Julian Edbrooke-Childs<sup>1,5</sup> • Bettina Moltrecht<sup>5,6</sup> • Miranda Wolpert<sup>1,7</sup> •

Ana Calderón anacalderonk@gmail.com

Victor Gomez Pino vigomez@uchile.cl

Julian Edbrooke-Childs julian.childs@ucl.ac.uk

Bettina Moltrecht bettina.moltrecht.16@ucl.ac.uk Miranda Wolpert miranda.wolpert@ucl.ac.uk

- Research Department for Clinical, Educational and Health Psychology, University College London, Gower Street, Bloomsbury, London WC1E 6BT, UK
- <sup>2</sup> Cundill Centre for Child and Youth Depression, Centre for Addiction and Mental Health (CAMH), Toronto, Canada



- Facultad de Psicología y Humanidades, Universidad San Sebastián, Sede Santiago, Chile
- Facultad de Medicina, Departamento de Psiquiatría Norte, Hospital Clínico, Clínica Psiquiátrica Universitaria, Universidad de Chile, Avenida La Paz 1003, Recoleta, Chile
- <sup>5</sup> Evidence-Based Practice Unit, Anna Freud National Centre for Children and Families, 4–8 Rodney Street, London N1 9JH, UK
- <sup>6</sup> Centre for Longitudinal Studies, University College London, 55-59 Gordon Square, London WC1H 0NU, UK
- Wellcome Trust, 215 Euston Rd, Bloomsbury, London NW1 2BE, UK

