Wien Klin Wochenschr (2021) 133:336–343 https://doi.org/10.1007/s00508-021-01824-z Wiener klinische Wochenschrift The Central European Journal of Medicine



Impact of lockdown during the COVID-19 pandemic on number of patients and patterns of injuries at a level I trauma center

Arastoo Nia · Domenik Popp · Cornelia Diendorfer · Sebastian Apprich · Alexandru Munteanu · Stefan Hajdu · Harald K. Widhalm

Received: 13 October 2020 / Accepted: 29 January 2021 / Published online: 3 March 2021 © The Author(s) 2021

Summary

Objective The outbreak of severe acute respiratory syndrome coronavirus 2 (SARS-Cov-2) and its associated illness, coronavirus disease 2019 (COVID-19), has led to a global health crisis burdening frontline emergency departments, including orthopedic and trauma units. The aim of this study was to provide an overview of the impact of the lockdown secondary to the pandemic on patient numbers and pattern of injuries at the department of traumatology of the Medical University of Vienna.

Methods This retrospective, descriptive study identified all patients admitted and enrolled onto the trauma registry at a level I trauma center, between

A. Nia, MD · D. Popp, MD · C. Diendorfer · S. Hajdu, MD · H. K. Widhalm, MD, PhD (⊠) Clinical Division of Traumatology, Department of Orthopedics and Traumatology, Medical University of Vienna, Vienna, Austria harald.widhalm@meduniwien.ac.at

A. Nia, MD arastoo.nia@meduniwien.ac.at

D. Popp, MD domenik.popp@meduniwien.ac.at

C. Diendorfer mail@cornelia-diendorfer.at

S. Hajdu, MD stefan.hajdu@meduniwien.ac.at

S. Apprich, MD Clinical Division of Orthopedics, Department of Orthopedics and Traumatology, Medical University of Vienna, Vienna, Austria sebastian.apprich@meduniwien.ac.at

A. Munteanu, MBBS Intensive Care Unit, Whittington Hospital, London, UK alexandru.munteanu.14@ucl.ac.uk 15 March 2020 and 30 April 2020 (lockdown) and compared them to those between 15 March 2019 and 30 April 2019 (baseline). Variables collected included patient age, sex, reason for hospital admission, place of injury, death, injury severity score (ISS), as well as American Society of Anaesthesiologists (ASA) score. Results A total of 10,938 patient visits to the trauma emergency department were analyzed, 8353 presentations during the baseline period and 2585 during lockdown. Only 1869 acutely injured and 716 follow-up patients presented during lockdown, compared to 6178 and 2175, respectively, during baseline. Throughout the COVID-19 lockdown there were significant reductions in both workplace and traffic accidents, sports injuries, number of hospitalized patients, and overall visits to the trauma emergency department; however, the number of major traumas and hip fractures remained similar. Furthermore, there was a significant increase in the frequency of injuries at home as well as hospital admissions due to attempted suicide.

Conclusion Despite the reduction in total number of patients, trauma departments should continue to provide adequate service during lockdown considering that severe injuries showed no change. Conditions such as breakdown of social networks and limited access to mental health care and support might account for the significant rise in hospital admissions due to suicides. We recommend that more attention and effort should be made to prevent this excess of suicide deaths.

Keywords Coronavirus \cdot Hip fracture \cdot Suicide \cdot Traumatology

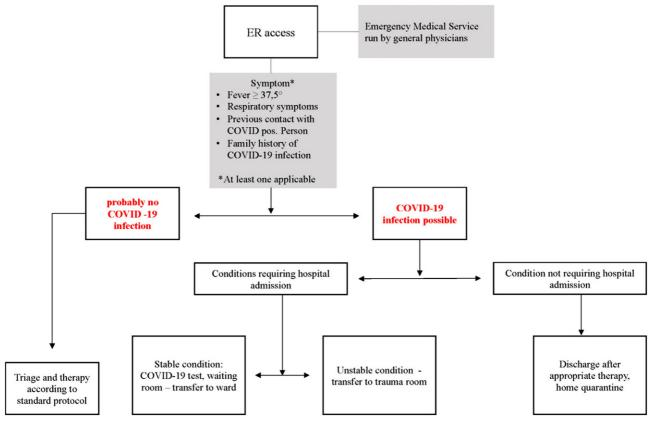


Fig. 1 Algorithm of triaging patients at the department of traumatology

Introduction

Coronavirus disease 2019 (COVID-19) has been declared a pandemic by the World Health Organization (WHO) with confirmed cases surpassing 4,179,479 and more than 287,034 estimated deaths across over 160 countries [1]. On 31 December 2019, 27 cases of pneumonia of unknown etiology were reported in the city of Wuhan [2], Hubei province, China. The causative agent was identified from throat swab samples performed at Chinese Centre for Disease Control and Prevention (CDC) on 7 January 2020 [2]. The virus was subsequently named severe acute respiratory syndrome coronavirus 2 (SARS-CoV-2), while the associated disease was called COVID-19 by the WHO.

The first PCR-positive case in Austria, as well as Switzerland, was reported on 05/02/2020 [3]; however, in the preceding weeks several suspected cases tested negative, giving the local authorities a false sense of control over the spread of the virus. Soon after, it was reported that popular skiing resorts throughout the Austrian Alps were already serving as transmission hubs for SARS-CoV-2 [4]. It took several more days before the authorities recognized the impending threat to public health and reacted accordingly. As the rise in infections accelerated, a lockdown was declared on 14/03/2020 with full restrictions enforced from 16/03/2020 [5]. We hypothesize that the COVID-19 related lockdown due to the so-called first wave of the pandemic lead to reduced patient numbers and admissions, but a proportionally higher incidence of major trauma. The aim of the study was to provide an overview of the workflow at a level I trauma department during the 2020 lockdown and to assess its impact on patient numbers and injury pattern as compared to the corresponding period in 2019. This will identify areas for improvement and help establish guidelines in case of future waves/lockdowns [6].

Patients and methods

Patient selection

This retrospective, descriptive study identified all inpatient and outpatient visits to the trauma emergency department of a level 1 trauma center, during COVID-19 lockdown (15/03/2020–30/04/2020) and the corresponding baseline period (15/03/2019–30/04/2019). Patients had to fulfil both inclusion criteria: 1) presenting to any trauma emergency service, 2) presenting during either the lockdown or baseline timeframe. No exclusion criteria were defined. Separate visits by the same patient were considered distinct episodes. Data were collected from the clinical data registry with patients grouped based on demographics and predetermined subgroups.

In-house procedures related to the pandemic

The Medical University of Vienna includes one of the biggest hospitals in Europe serving more than 2,000,000 inhabitants.

The hospital implemented several restrictions to access including body temperature screening and assessing for flu-like symptoms [7, 8]. Only patients with an appointment within a specific time slot were granted access to the hospital [9]. The trauma department imposed social distancing rules, ensuring seats were at least 1 m away from each other, and both staff and patients had to wear masks, when social distancing could not be adhered to (Fig. 1).

The availability of beds in the trauma department was significantly reduced, with areas being reassigned as designated COVID-19 beds. All nonemergency procedures, such as elective surgeries and noncritical clinical office activities were postponed or cancelled [10, 11]. If a surgery had to be performed before the laboratory and radiographic results were obtained, the patient was considered SARS-CoV-2 positive, until the PCR test results were confirmed. Patients were screened with a nasopharyngeal swab PCR test at admission and then isolated in the rooms [12]. If a patient tested positive, the entire trauma team was then tested too. All trauma patients requiring urgent hospitalization were admitted into double rooms, with dedicated healthcare personnel and no external visitors thus limiting unnecessary exposure and risk.

All medical staff were instructed to wear full personal protective equipment (PPE), including FFP 2 medical masks, gowns, gloves, and eye protection (goggles or face shield) [13], during any clinical en-

Table 1 Overall	numbers of	patients
-----------------	------------	----------

counter. Instructional videos and teaching sessions were used to ensure correct donning and doffing of PPE and educating staff to minimize wasting limited resources.

Administrative personnel activity was reduced to a minimum and, where possible, remote working was implemented. By dividing the trauma department staff into 2 teams, alternating every 2 weeks, the time spent in the hospital was minimized while optimizing clinical efficiency.

Implementing these guidelines in the trauma department, as per the recommendation of the Medical University hospital, helped identify a total of 6 SARS-CoV-2 positive patients, who were transferred to the COVID-19 dedicated clinic or ward. Furthermore, only one member of staff had to self-quarantine due to exposure at the hospital.

Ethics statement

The study protocol was approved by the ethical committee (ethics commission Nr. 1517/2020).

Statistical analysis

The numbers of patients presenting to the trauma department of the Medical University of Vienna during the lockdown period (15/03/2020–30/04/2020) were compared to the baseline period (15/03/2019–30/04/2019). Considering the events in each timeframe are independent of each other, the Poisson distribution is the most appropriate model.

Given the exact method is the most common way of calculating confidence intervals for small sample

Table 1 Overall humbers of patients			
Subgroups	Baseline	Lockdown	p
Total Patients (n)	9254	2939	0.001
Presentations to the trauma emergency department (n, %)	6178 (66.8%)	1869 (63.6%)	0.001
Male (<i>n</i> ,%)	3299 (53.4%)	968 (51.8%)	0.01
Female (<i>n</i> ,%)	2879 (46.6%)	901 (48.2%)	0.03
Age (mean, years)	38.0 ± 25.2	43.6 ± 23.6	0.3
Male (mean \pm SD, years)	33.5 ± 36.6	39.7 ± 34.5	0.4
Female (mean \pm SD, years)	43.1 ± 23.4	47.7 ± 20.1	0.3
Follow-up patients (n,%)	2175 (23.5%)	716 (24.4%)	0.001
Male (%)	1174 (54%)	398 (55.6%)	0.03
Female (%)	1001 (46%)	318 (44.4%)	0.02
Age (mean \pm SD, years)	39.2 ± 23.5	42.7 ± 21.5	0.1
Male (mean \pm SD, years)	31.2 ± 33.4	34.7 ± 31.9	0.2
Female (mean \pm SD, years)	40.3 ± 22.4	40.1 ± 27.8	0.1
Hospitalized patients (n,%)	901 (9.7%)	347 (11.8%)	0.001
Male (%)	442 (49.1%)	175 (50.4%)	0.1
Female (%)	458 (50.9%)	172 (49.6%)	0.2
Age (mean \pm SD, years)	62.1 ± 10.4	63.9 ± 12.3	0.1
Male (mean \pm SD, years)	54 ± 23.4	57.8 ± 20.5	0.2
Female (mean \pm SD, years)	70 ± 15.4	70.1 ± 13.2	0.3

sizes, the following equation was used to determine the 95% confidence interval for each event 'x': χ^2 (x²)

$$(x^{2}(\alpha/2, 2 * x)/2, x^{2}(1 - \alpha/2, 2 * (x + 1))/2)$$

The *P*-value from the χ^2 -test for independence determined whether there was a statistically significant correlation between the different variables. Statistics were performed with the open-source software Python (version 3.4, Python Software Foundation, Wilmington, Delaware, USA).

Results

Overall patient numbers

Compared to baseline, there was a 69.75% reduction in both patients presenting to the trauma department and 61.49% reduction in admissions. No significant differences were identified in age and sex between the two timeframes (Table 1).

Major trauma and polytrauma patients

Although major traumas, defined as an injury severity score (ISS) greater than 15, reduced from 50 to 43 during lockdown, this was not statistically significant (p=0.2). Of the 43 major trauma cases admitted during lockdown, 22 (51.2%) were mainly do it yourself (DIY)-related falls, 6 (14.0%) traffic-related, 10 (23.3%) suicide attempts, 4 (9.3%) outdoor injuries, and only 1 (2.3%) was crime-related. Although DIYrelated injuries remained the most common major trauma presentation, there was a significant reduction during lockdown (22 vs. 17 respectively, p=0.003). Admissions to the trauma room due to suicide increased 10-fold during lockdown (10 vs. 1, p=0.003) while traffic and outdoor-related injuries were more than halved (6 vs. 13, p=0.01 and 4 vs. 15, p=0.04, respectively).

The severity of injuries among all major trauma patients significantly increased during lockdown

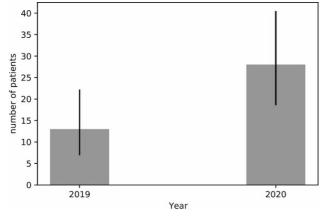
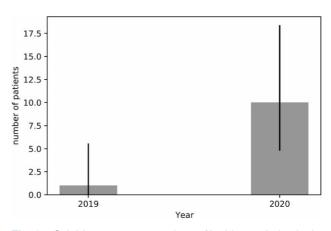


Fig. 2 Accidents at home

Table 2 Characteristics of major trauma admissions				
Patients	Baseline	Lockdown	p	
Trauma Room Patients				
Total (n)	50	43	0.2	
Male (<i>n</i> ,%)	37 (74%)	30 (69.8%)	0.1	
Female (<i>n</i> ,%)	13 (26%)	13 (30.2%)	0.1	
Age (mean, years)	42.88 ± 27.31	45.19 ± 26.87	0.2	
Male (mean \pm SD, years)	40.27 ± 24.2	46.17 ± 24.91	0.2	
Female (mean \pm SD, years)	52.33 ± 35.48	42.92 ± 31.94	0.2	
Injury severity score (ISS)	11.98 ± 7.29	16.05 ± 17.09	0.004	
Location of trauma				
Home (<i>n</i> ,%)	13 (26%)	28 (65.1%)	0.004	
Street (n,%)	32 (64%)	14 (32.6%)	0.003	
Work (<i>n</i> ,%)	5 (10%)	1 (2.3%)	0.003	
Reason of trauma (n, %)				
Fall (<i>n</i> ,%)	17 (34%)	22 (51.2%)	0.003	
Traffic (n,%)	13 (26%)	6 (14%)	0.01	
Suicide (n,%)	1 (2%)	10 (23.3%)	0.003	
Crime (<i>n</i> ,%)	4 (8%)	1 (2.2%)	0.002	
Outdoor (<i>n</i> ,%)	15 (30%)	4 (9.3%)	0.04	
Time until surgery (min)	157 + 62.3* (maximum time until surgery: 219.3 min)	221 + 258.5* (maximum time until surgery: 479.5 min)	0.001	
Death (n,%)	2 (4%)	6 (14%)	0.001	
Intensive care (n,%)	13 (26%)	10 (23.3%)	0.1	

(16.05±17.09 vs. 11.98±729, p=0.004). Furthermore, mortality increased to 14% (n=6), with the average ISS among these patients being 45±23.24. Most major traumas occurred at home during lockdown (n=28, 65.1%) (Fig. 2), almost double from baseline (n=13, 26%) when most major traumas occurred on the street (n=32, 64%). There was a trend towards an increase in the age of major trauma patients during lockdown (45.2 years SD 26.9 vs. 42.9 years SD 27.3, p=0.2); however, neither age nor the male:female ratio were statistically significant. Notably, time to surgery was significantly prolonged by 45% (median±interquartile



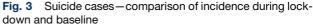


Table 3 Overview of suicide and domestic violent cases				
Subgroup	Baseline	Lockdown	р	
Suicide				
Total (<i>n</i>)	5	10	0.003	
Age (mean \pm SD, years)	34 ± 7.6	39 ± 5.4	0.02	
Male (<i>n</i> ,%)	2 (40%)	8 (80%)	0.001	
Female (n,%)	3 (60%)	2 (20%)	0.02	
Domestic violence				
Total (<i>n</i>)	38	18	0.003	
Age (mean \pm SD, years)	31 ± 10.5	32 ± 15.4	0.01	
Male (<i>n</i> ,%)	5 (13.2%)	2 (11.1)	0.2	
Female (<i>n</i> ,%)	33 (86.8%)	16 (89.9)	0.005	

 Table 3
 Overview of suicide and domestic violent cases

range, IQR; 144 min + 258.5 vs. 157 min + 62.3 p=0.001) during lockdown (Table 2).

Suicide and domestic violence

During lockdown, patients presenting due to suicide attempts significantly increased (10 vs. 5; 0.003), especially within the male subgroup (8 vs. 2, p=0.001) (Fig. 3). Domestic violence, however, decreased significantly in terms of total cases (18 vs. 38; p=0.003) as well as among the female cohort (16 vs. 33, p=0.005) but the male-to-female ratio remained similar (Table 3).

Surgery

There was a 69.4% reduction in surgeries (497 vs. 152, p=0.001) carried out during lockdown, mostly due to the lack of elective surgeries such as arthroscopy (76 vs. 4, p=0.001) and revision surgery (56 vs. 7, p=0.001). (Table 4).

Hospitalization

Although there was a significant reduction in the absolute number of concussions (23 vs. 114, p=0.03) and hip fractures (37 vs. 64, p=0.001), they remained the two most common injuries requiring admission during lockdown. (Table 5).

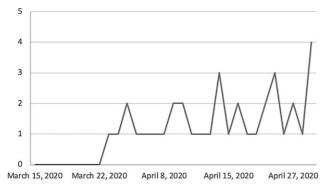


Fig. 4 Numbers of hip fractures per day admitted to the trauma department

Table 4Overview of all surgeries

Surgeries	Baseline	Lockdown	p	
Surgeries performed				
Total (<i>n</i>)	497	152	0.001	
Acute surgical cases				
Wounds (<i>n</i> , %)	85 (17.1%)	18 (11.8%)	0.003	
Tendons, nerves, vessels (n, %)	39 (7.8%)	16 (10.5%)	0.02	
Osteosynthesis (n, %)	177 (35.6%)	70 (46.1%)	0.03	
Hip fractures (<i>n</i> , %)	64 (12.9%)	37 (24.3%)	0.03	
Elective surgical cases				
Arthroscopy (n, %)	76 (15.3%)	4 (2.6%)	0.001	
Revision surgeries (n, %)	56 (11.3%)	7 (4.6%)	0.001	

 Table 5
 The two most common diagnosis requiring admission in the trauma department

Diagnosis at admission	Baseline	Lockdown	p	
Total admissions (n)	901	347	0.002	
Concussion				
Total (<i>n</i> ,%)	114 (12.7%)	23 (6.6%)	0.03	
Male (<i>n</i> ,%)	57 (50%)	17 (73.9%)	0.01	
Age (mean \pm SD, years)	64.7 ± 24.5	66.9 ± 6.9	0.4	
Female (<i>n</i> ,%)	57 (50%)	6 (26.2%)	0.01	
Age (mean \pm SD years)	63.4 ± 8.4	65.9 ± 9.4	0.4	
Hip fractures				
Total (<i>n</i> ,%)	64 (7.1%)	37 (10.7%)	0.001	
Male (<i>n</i> ,%)	8 (13.2%)	4 (11.1%)	0.2	
Age (mean \pm SD, years)	79.8 ± 11.5	80.51 ± 12.3	0.3	
Female (<i>n</i> ,%)	56 (86.8%)	33 (88.9%)	0.001	
Age (mean \pm SD years)	81.33 ± 11.03	81.68 ± 9.72	0.2	

Table 6	Sports-related	injuries	requiring	admission

Sports-related Injury	Baseline	Lockdown	p		
Ankle sprains					
Total (<i>n</i>)	420	81	0.005		
Age (mean \pm SD, years)	30.8 ± 16.7	36.3 ± 18.7	0.2		
Male (<i>n</i> ,%)	220 (52.4%)	41 (50.6%)	0.2		
Female (<i>n</i> ,%)	200 (47.6%)	40 (49.4%)	0.4		
Meniscus lesions					
Total (<i>n</i>)	92	14	0.001		
Age (mean \pm SD, years)	38 ± 17.2	47 ± 20.1	0.004		
Male (<i>n</i> ,%)	54 (58.7%)	5 (35.7%)	0.002		
Female (<i>n</i> ,%)	38 (41.3%)	9 (64.3%)	0.01		
Knee contusion					
Total (<i>n</i>)	459	163	0.005		
Age (mean \pm SD, years)	50 ± 28	53.7 ± 26.9	0.1		
Male (<i>n</i> ,%)	225 (49.0%)	87 (53.4%)	0.1		
Female (<i>n</i> ,%)	234 (51.0%)	76 (46.6%)	0.2		

Hip fractures during lockdown trended towards a higher proportion of total injuries requiring admission (10.7% vs. 7.1%). Furthermore, following the first 7 days of lockdown with no new hip fracture admissions, there was an upward daily trend (Fig. 4).

Except for a statistically significant reduction in meniscus lesions (92 vs. 14, p=0.001) and ankle

sprains (420 vs. 81, p=0.003) there were no other prominent changes within sports-related injuries. (Table 6).

Of the patients 6 (1.7%) were tested positive for COVID-19 during lockdown and were transferred to a COVID-19 dedicated hospital.

Discussion

During the national lockdown there was a significant reduction in the overall patient volume inward and outward but, unlike Christey et al. [14] there was no significant reduction in major trauma; however, the higher ISS among these trauma cases, along with further delays to surgery caused by SARS-CoV-2 PCR testing, may explain the increase in death rate from 4% to 14% during lockdown. Although there was no decrease in major injuries, the place of injury significantly shifted, as expected, from outdoors to at home.

Of particular note, this study identified a significant increase in admissions due to attempted suicide. This highlights that the impact of COVID-19 on mental health may be more profound than anticipated, in line with suggestions that suicide rates will rise as the pandemic continues [15]. Given the long-term effects on the general population, the economy, as well as the vulnerable groups, suicide prevention will need urgent consideration [16]. Data from previous pandemics suggest increasing rates of suicide, as seen in the USA during the 1918–1919 [16] influenza pandemic and among the older population of Hong Kong during the 2003 SARS epidemic [17, 18]. Therefore, we hypothesize that mental health consequences are likely to be present for longer and will peak later than the pandemic.

The number of hospital admissions due to domestic violence during lockdown significantly reduced by 40% by the end of April. This is not supported by the literature, with China reporting a tripling of domestic violence during lockdown [19]. Furthermore, in Europe, France showed a 30% increase in domestic violence [20] and Spain reported rising rates of domestic violence-related homicide [21]. Considering the social breakdown occurring during both lockdown and natural disasters, there is evidence suggesting that domestic violence rates increase, and remain higher than usual, for several months after the catastrophic event [22]. Furthermore, the number of unreported cases of domestic violence remains debated with the literature suggesting only between 2.5-15% of cases being reported [23]. Thus, it is critical that governments across the world enable services, including therapists and helpline practitioners working in the field of domestic and sexual violence, to stay open [19].

Although there was a 42% reduction in hip fractures admitted to hospital (n=64 vs. n=37; p=0.001), they represented a higher proportion of the total admissions during lockdown (0.6% vs. 2%; p=0.001). In the first 7 days of the lockdown there were no new

hip fracture cases presented to the trauma emergency department (Fig. 4). This suggests that the reduction in cases was most likely influenced by the beginning of lockdown. Kenanidis et al. reported low numbers of hip fractures during the early phase of the Greek lockdown with a significantly upward trend towards end of lockdown. The authors speculated that the impact on lifestyle and psychology of the older citizens during the early phase of the lockdown was critical. Initially the limited mobility around the house reduced the number of falls and osteoporotic hip fractures; however, by the end of lockdown, the increase in the incidence of hip fractures probably relates to acclimatizing to the restrictive measures and realizing the controlled spread of the virus across the country coaxed reduced adherence to the lockdown [24]. Our results support this theory, with the number of patients with hip fractures dropping to zero during the early phase and rising by the end of lockdown.

Delays in the treatment of hip fractures due to secondary effects of the COVID-19 pandemic, such as hospital reorganization need to be analyzed in further studies. These delays could affect hip fracture patients, as delays in operative treatment are well known to increase mortality [25].

It is clear from the literature and our results that even during lockdown, a certain number of trauma cases will continue to present to hospital. Although the reduction in cases is unsurprising, considering the emptier streets and self-isolating initiatives led by government policy, the question remains: where are all the minor injuries? Are they being self-treated at home? One theory suggests that the sudden surge in COVID-19 cases, along with the mediatization of the global emergency, led to a widespread sense of overstretched healthcare systems [26]. Furthermore, patients may well have avoided hospitals as they feared they would catch the virus and fall ill. Considering these circumstances it is possible that a reduction in triggers resulting from isolation will be followed by a surge as we emerge from isolation and return to work and other activities. Thus, trauma may not have been prevented as much as deferred [27].

Physical activity plays a crucial role in public health-even with a global pandemic and lockdown in place, physical activity was not only permitted, but encouraged. Medical universities recommended moderate types of exercise, from jogging and Nordic walking to brisk walks in the park and forest trails [28] and 80% of jogging injuries are due to overstraining and cannot be associated with acute accidents [29]. During lockdown there was a significant reduction in both group-related and individual-related injuries. One explanation is that the public was mindful of the consequences of moderate to severe injuries and thus reduced their daily activities to avoid injuries. Another possibility is that most injuries associated with solo activities do not require medical intervention but rather need to be rested, something people could try

at home. Only the injuries which persisted through the rest period ended up presenting to the trauma department, generating a self-selection bias during lockdown.

Limitations of the study

This study does have limitations. There may have been other confounding factors, such as weather conditions, that may have affected trauma numbers between years that we have not accounted for, and data collection was only from one center, which could differ from all other Austrian trauma center data.

Conclusion

Although trauma of all age groups and severities will continue to occur, the tendency during a lockdown will be a greatly reduced case load. Nevertheless, with no significant drop in major injuries, resources need to remain readily available for any future waves. We propose that trauma departments should continue to review and update safety plans and guidelines in order to provide full services until any significant resource restriction occurs. Furthermore, this crisis has provided important lessons for staff organization and leadership, including efficient management of surgeries and trauma with a reduced but dedicated staff. The importance of versatility in managing limited resources has been highlighted, always adapting to an ever-changing situation. This will ensure the highest levels of service are maintained, reducing complications and ultimately improving patient outcomes.

Funding This research did not receive any specific grant from funding agencies in the public, commercial, or not-for-profit sectors.

Funding Open access funding provided by Medical University of Vienna.

Conflict of interest A. Nia, D. Popp, C. Diendorfer, S. Apprich, A. Munteanu, S. Hajdu, and H.K. Widhalm declare that they have no competing interests.

Open Access This article is licensed under a Creative Commons Attribution 4.0 International License, which permits use, sharing, adaptation, distribution and reproduction in any medium or format, as long as you give appropriate credit to the original author(s) and the source, provide a link to the Creative Commons licence, and indicate if changes were made. The images or other third party material in this article are included in the article's Creative Commons licence, unless indicated otherwise in a credit line to the material. If material is not included in the article's Creative Commons licence and your intended use is not permitted by statutory regulation or exceeds the permitted use, you will need to obtain permission directly from the copyright holder. To view a copy of this licence, visit http://creativecommons.org/licenses/by/4.0/.

References

- Organização Mundial de Saúde. WHO COVID-19 dashboard. 2020. https://covid19.who.int/. Accessed 5 May 2020.
- Sohrabi C, Alsafi Z, O'Neill N, et al. World Health Organization declares global emergency: a review of the 2019 novel coronavirus (COVID-19). Int J Surg. 2020;76:71–6. https:// doi.org/10.1016/j.ijsu.2020.02.034.
- 3. Bundesministerium Soziales, Gesundheit, Pflege und Konsumentenschutz. Amtliches Dashboard COVID19. 2020. https://info.gesundheitsministerium.at/dashboard.html? l=en. Accessed 7 June 2020.
- 4. BBC News. Coronavirus: Austria investigates Ischgl ski resort business for "hiding case".. https://www.bbc.com/ news/world-europe-52007104. Accessed 7 June 2020.
- 5. Moshammer H, Poteser M, Lemmerer K, Wallner P, Hutter HP. Time course of COVID-19 cases in Austria. Int J Environ Res Public Health. 2020;17(9):3270. https://doi. org/10.3390/ijerph17093270.
- Xu S, Li Y. Beware of the second wave of COVID-19. Lancet. 2020;395(10233):1321–2. https://doi.org/10.1016/S0140-6736(20)30845-X.
- 7. European Society of cardiology. ESC guidance for the diagnosis and management of CV disease during the COVID-19 pandemic. 2020. https://www.escardio.org/ Education/COVID-19-and-Cardiology/ESC-COVID-19-Guidance. Accessed 7 June 2020.
- Arentz M, Yim E, Klaff L, et al. Characteristics and outcomes of 21 critically ill patients with COVID-19 in Washington State. J Am Med Assoc. 2020;323(16):1612–4. https://doi. org/10.1001/jama.2020.4326.
- 9. Flemming S, Hankir M, Ernestus RI, et al. Surgery in times of COVID-19—recommendations for hospital and patient management. LangenbecksArchSurg. 2020;405(3):359–64. https://doi.org/10.1007/s00423-020-01888-x.
- Brindle M, Gawande A. Managing COVID-19 in surgical systems. Ann Surg. 2020; https://doi.org/10.1097/SLA. 000000000003923.
- Spinelli A, Pellino G. COVID-19 pandemic: perspectives on an unfolding crisis. Br J Surg. 2020; https://doi.org/10. 1002/bjs.11627.
- Al-Muharraqi MA. Testing recommendation for COVID-19 (SARS-CoV-2) in patients planned for surgery—continuing the service and 'suppressing' the pandemic. Br J Oral Maxillofac Surg. 2020; https://doi.org/10.1016/j.bjoms. 2020.04.014.
- 13. Herron JBT, Hay-David AGC, Gilliam AD, Brennan PA. Personal protective equipment and Covid 19—a risk to healthcare staff? Br J Oral Maxillofac Surg. 2020;58(5):500. https://doi.org/10.1016/j.bjoms.2020.04.015.
- 14. Christey G, Amey J, Campbell A, Smith A. Variation in volumes and characteristics of trauma patients admitted to a level one trauma centre during national level 4 lockdown for COVID-19 in New Zealand. N Z Med J. 2020;133(1513):81–8.
- 15. Holmes E, O'Connor R, Perry V, et al. Multidisciplinary research priorities for the COVID-19 pandemic: a call for action for mental health science. Lancet Psychiatry. 2020; https://doi.org/10.1016/S2215-0366(20)30168-1.
- 16. Wasserman I. The impact of epidemic, war, prohibition and media on suicide: United States, 1910–1920. Suicide Life Threat Behav. 1992;22:240–54.
- 17. Cheung Y, Chau P, Yip P. A revisit on older adults suicides and severe acute respiratory syndrome (SARS) epidemic in Hong Kong. Int J Geriatr Psychiatry. 2008;23:1231–8.

- Chan SMS, Chiu FKH, Lam CWL, Leung PYV, Conwell Y. Elderly suicide and the 2003 SARS epidemic in Hong Kong. Int J Geriatr Psychiatry. 2006;21(2):113–8. https://doi.org/ 10.1002/gps.1432.
- 19. Campbell AM. An increasing risk of family violence during the Covid-19 pandemic: strengthening community collaborations to save lives. Forensic Sci Int Rep. 2020;2:100089. https://doi.org/10.1016/j.fsir.2020.100089.
- 20. Euronews. Domestic violence cases jump 30% during lockdown in France. 2020. https://www.euronews.com/ 2020/03/28/domestic-violence-cases-jump-30-duringlockdown-in-france. Accessed 22 June 2020.
- García Á. Cronología de víctimas mortales de violencia de género de 2018. 2019. https://elpais.com/sociedad/2020-03-27/cronologia-de-victimas-mortales-de-violenciade-genero-de-2020.html. Accessed 7 June 2020, Diario El País.
- 22. Enarson E. Violence against women in disasters. Violence Against Women. 1999;5(7):742–68. https://doi.org/10. 1177/10778019922181464.
- 23. Gracia E. Domestic violence unreported cases of domestic violence against women: towards an epidemiology of social silence, tolerance, and inhibition the "'iceberg'" of domestic violence. J Epidemiol Community Health. 2004; https:// doi.org/10.1136/jech.2003.019604.
- 24. Kenanidis E, Tsiridis E. "Flattening the curve" of COVID-19 pandemic in orthopaedics and trauma: the Greek perspective. Injury. 2020; https://doi.org/10.1016/j.injury.2020.05.015.

- 25. Klestil T, Röder C, Stotter C, et al. Impact of timing of surgery in elderly hip fracture patients: a systematic review and meta-analysis. Sci Rep. 2018; https://doi.org/10.1038/ s41598-018-32098-7.
- 26. US News. Empty emergency rooms worry doctors as heart attack, stroke patients delay care | healthiest communities. 2020. https://www.usnews.com/news/healthiestcommunities/articles/2020-05-08/empty-emergencyrooms-worry-doctors-as-heart-attack-stroke-patientsdelay-care. Accessed 12 June 2020.
- 27. Why Are Hospitals Seeing Fewer Heart Attacks During COVID-19? | Healthiest Communities | US News.. https:// www.usnews.com/news/healthiest-communities/articles/ 2020-05-11/why-are-hospitals-seeing-fewer-heartattacks-during-covid-19. Accessed 12 June 2020.
- 28. FrühaufA, SchnitzerM, SchobersbergerW, WeissG, KoppM. Jogging, nordic walking and going for a walk—inter-disciplinary recommendations to keep people physically active in times of the covid-19 lockdown in Tyrol, Austria. Curr Issues Sports Sci. 2020; https://doi.org/10.15203/ciss_2020. 100.
- 29. Van Der Worp MP, Ten Haaf DSM, Van Cingel R, De Wijer A, Nijhuis-Van Der Sanden MWG, Bart Staal J. Injuries in runners; a systematic review on risk factors and sex differences. Plos One. 2015; https://doi.org/10.1371/journal. pone.0114937.

Publisher's Note Springer Nature remains neutral with regard to jurisdictional claims in published maps and institutional affiliations.