REVIEW



The history of phytolith research in Australasian archaeology and palaeoecology

Molly Turnbull^{1,2} · Adrian G. Parker^{3,4} · Nathan R. Jankowski^{1,4}

Received: 13 September 2022 / Accepted: 3 April 2023 / Published online: 11 May 2023 © The Author(s) 2023

Abstract

Although phytolith research has come of age in archaeology and palaeoecology internationally, it has remained relatively marginalised from mainstream practice in Australasia. The region's initial isolation from international scientific communities and uniqueness of its vegetation communities, has led to an exclusive set of challenges and interruptions in phytolith research. Examining a history of Australasian phytolith research presents the opportunity to recognise developments that have made phytoliths a powerful tool in reconstructing past environments and human uses of plants. Phytolith research arrived early in Australia (1903), after a convoluted journey from Germany (1835–1895) and Europe (1895–1943), but phytoliths were initially misidentified as sponge spicules (1931–1959). Formal understanding of phytoliths and their applications began in Australasia during the late 1950s, continuing throughout the 1960s and 1970s (1959–1980). After a brief hiatus, the modern period of phytolith analyses in Australasian archaeological and palaeoenvironmental research began in the 1980s (1984–1992), focusing on investigating the deep past. Advancements continued into the 1990s and early 2000s. Wallis and Hart declared in 2003 that Australian phytolith research had finally come of age, but more a fitting description would be that it had peaked. Since then phytolith research in Australasia slowed down considerably (2005-present). Local phytolith reference collections for Australasian flora, critical for identifying ancient phytoliths, are essentially no longer produced.

Keywords Plant silica · Archaeobotany · Palaeoethnobotany · Palaeoenvironment · Vegetation · Prehistory

Introduction

The importance of plants to humans throughout time cannot be overestimated (Mooney and Martín-Seijo 2021). Evidence for dynamic human-environmental legacies

Communicated by K. Neumann.

Molly Turnbull mjt284@uowmail.edu.au

- ¹ Centre for Archaeological Sciences, School of Earth, Atmospheric and Life Sciences, University of Wollongong, Northfields Ave, Wollongong, NSW 2522, Australia
- ² School of Social Science, The University of Queensland, Michie Building #9, Level 2, St Lucia, QLD 4072, Australia
- ³ Human Origins and Palaeoenvironments Research Group, School of Social Sciences, Oxford Brookes University, Oxford OX3 0BP, UK
- ⁴ Australian Research Council (ARC), Centre of Excellence for Australian Biodiversity and Heritage, University of Wollongong, Northfields Ave, Wollongong, NSW 2522, Australia

are preserved in archaeological and palaeoenvironmental records in the form of macro-botanical and micro-botanical remains, such as wood charcoal, non-woody charred plant remains, starches, residues, pollen grains and phytoliths (biogenic plant silica). Investigating past human-environment interactions is the shared interest of archaeobotantists and palaeoecologists, who use macro-botanical and microbotanical traces as proxies for cultural plant-use and vegetation dynamics. Phytoliths are among the most robust and abundant microfossils recovered from sedimentary deposits, often preserved when other proxies are absent (Piperno 2006; Hodson 2016). Despite a large increase in phytolith studies over the past three decades, phytolith analyses are still an underutilised method, especially when compared to other proxy methods such as pollen analysis (Parker et al. 2004).

Phytoliths are of great significance for archaeology and palaeoecology. Living plants absorb monosilicic acid $(Si(OH_4))$ from the soil, a by-product of the weathering of rocks and the dissolution of biologically deposited silica in the environment. Monosilicic acid is transported via the vascular system to different plant organs, where it polymerises to form solid opaline silica (SiO_2) deposits called phytoliths that often reflect the size and shape of the specific intracellular and extracellular locations where they are formed (Baker 1959a; Jones et al. 1963; Piperno 1988; Sangster et al. 2001). Many plants produce phytoliths with characteristic, repeated three-dimensional shapes and sizes (morphotypes) that are often genetically and physiologically controlled, making them, taxonomically significant (Fig. 1). Even though phytolith morphotypes can be highly variable in size (usually ~ 1–100 µm), depending on the source plant and plant part producing the phytoliths (Piperno 2006; Carter 2007), phytolith morphotypes that are diagnostic of plant taxa are a powerful tool in charting past vegetation change and human-plant interactions.

Globally, phytolith analysis has come of age in archaeology and palaeoecology. Over its nearly two-hundredyear history, four main stages of international phytolith research have been recognised by Dolores Piperno (2006), a leading phytolith analyst: 1) The discovery and exploratory stage (1835–1895); 2) The botanical phase of research (1895–1936); 3) The period of ecological research (1955–1975), and; 4) the modern period of archaeological and palaeoenvironmental research (1975-present). Australasian phytolith research has followed its own distinct trajectory, experiencing an exclusive set of challenges due to its initial isolation from international scientific communities and the uniqueness of its vegetation communities. By presenting the history of Australasian phytolith research we will explain why Australasia's trajectory differs from international phytolith research efforts.

Phytolith studies, and broadly the study of past plant remains, has remained relatively marginalised within mainstream archaeological practice in Australasia (defined as the region comprising Australia, New Zealand, New Guinea and neighbouring Indo-Pacific Islands), largely because early researchers were unconvinced of the longevity and antiquity of plant preservation in sediments. This belief was largely due to the aridity and humidity of the region with its own unique climates, soils, and vegetation (Bowdery 1984, 1989, 1996; Hart 1992; Wallis and Hart 2003; Denham et al. 2009, 2022). Phytoliths and other plant fossils were deemed unworthy of collection or further study, a view that only began to be challenged in the last 40 years. Investigating plant remains within archaeological contexts still often remains an afterthought, not typically included in the planning of fieldwork, and only considered post-facto or post-excavation (Denham et al. 2009, 2022; Dilkes-Hall et al. 2019). Undoubtedly, the lack of evidence for past plant use and vegetation shaped the now archaic attitudes held by early 20th century investigators regarding the apparent paucity of complex human-plant interactions occurring in Australasia's deep past (Lourandos and Ross 1994; Jones 1999; Ulm 2013). With knowledge of phytoliths dating back to the 1800s, their application to archaeological and palaeoenvironmental investigations should not have been considered radical. Recent advancements (Figs. 2-3) have demonstrated the great potential of phytoliths for providing high-resolution natural and cultural landscape reconstructions. While two reviews have already been published outlining the

Fig. 1 Scanning Electron Micrographs (SEM) of articulated epidermal ELON-GATE DENDRITIC phytolith cells diagnostic of Poaceae (grass) inflorescence. Sample obtained from the lemma (part of the husk enclosing the grain) of modern *Hordeum vulgare* plant tissue (image not to scale)

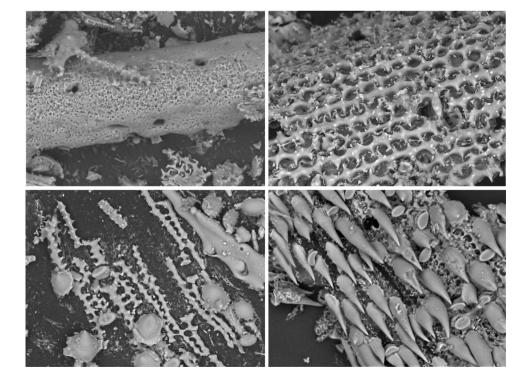
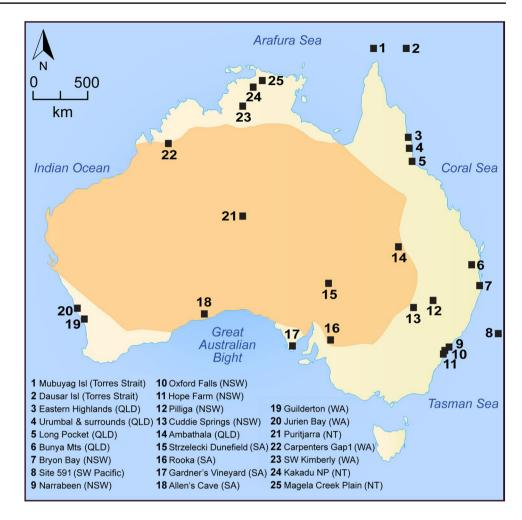


Fig. 2 Overview of significant Australian sites and localities where major contemporary phytolith studies have been conducted (since 1984 to present). Orange zone = Australia's arid/ semi-arid zone



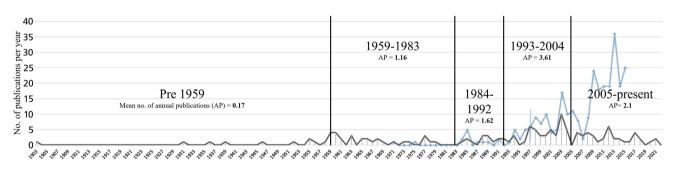


Fig. 3 Overview of major Australasian phytolith research publications. Note the rise 1992–2004, decline in 2005 and sporadic nature of publications in recent years. Blue line = Comparative international study by Hart (2016) of major phytolith studies in journal publications (1971–2015)

development of phytolith research in Australia (Bowdery 1989; Wallis and Hart 2003), the most recent review was published nearly 20 years ago. This paper traces the history of Australasian phytolith research, with particular attention given to investigations of the Australian continent from its origins in Europe, detailing how we have reached our current understanding of phytolith production in Australasian plants and sediments. Significant Australian-based phytolith research of New Zealand, New Guinea and neighbouring Indo-Pacific

Islands, with shared floral taxa and ecological similarities, relevant to this shared history are also integrated into this discussion.

Discovery: Germany (1835–1895)

Germany established itself as the early centre of phytolith research, where phytoliths were first formally observed and explored in plants and soils. The first report on phytoliths in modern plants was published by German botanist, Gustavus Adolphus Struve, in 1835. Interestingly, this was only a year before pollen grains were first recorded in pre-Quaternary sediments. German microbiologist and one of the early leaders of phytolith research, Christian Gottfried Ehrenberg, coined the term 'Phytolitharia' after 'plant stones' in Greek. Ehrenberg observed phytoliths in soil samples worldwide, developing the first classification systems for phytoliths (Piperno 2006; Madella and Zurro 2007).

Ehrenberg became well-known and sought after for interpreting phytolith assemblages, collaborating with some of the great scientists of the time. Charles Darwin was an early collector of phytoliths, sampling the fine powder deposited on the sails of his ship, HMS Beagle, off the coast of the Cape Verde Islands. The samples were given to Ehrenberg for analysis and found to contain phytoliths (Ehrenberg 1841, 1854). Largely due to Ehrenberg, phytolith research began gaining recognition throughout Europe for its applications (Piperno 2006; Madella and Zurro 2007).

Botanical exploration: Europe (1895–1943)

Following its start in Germany, phytolith research dispersed throughout Europe, entering a botanical exploration phase when phytoliths became widely recognised as being derived from plant tissues. There was an eruption of botanical research on Kieselkörper ('silica bodies'; another term for phytoliths) which examined silica production, taxonomy and morphology in Poaceae, Urticaceae, and various dicotyledons (Piperno 2006). There was also keen interest in the phytoliths of 'exotic' plants from outside Europe in this period, such as Arecaceae (palms), Musaceae (bananas), Zingiberaceae (gingers), Orchidaceae (orchids), and Polypodiopsida/Polypodiophyta (ferns) (Fig. 4) (Wiesner 1914). This investigative work enabled researchers to identify which plant families do and do not produce silica structures, and provide detailed notes and illustrations of findings. Importantly, some phytolith morphologies were found to be sufficiently characteristic to differentiate between plant families (Piperno 2006).


During this time, leading European botanical institutions actively promoted the widespread collection of 'exotic' plants worldwide, continuing well into the 20th century. Many Australasian plants (and animals) were transported from their natural habitats, especially in tropical regions, back to Old-World institutes to be studied, a practice that was innately tied to violence and imperialism (Blais and Markovits 2019).

The first archaeological phytolith applications were impressively realised during this early period in Europe. Netolitzky (1900, 1914, 1929) and Schellenberg (1908) identified phytoliths of key economic Poaceae species such wheat, barley and millet in ceramics and ash piles in Europe and Turkey. The onset of World War II unfortunately halted most botanical research on phytoliths just as they were becoming increasingly utilised throughout Germany and Europe. Few German publications are found after 1936 and many important older publications were exclusively written in German. Hence, foundational German and European publications were not widely available to the English-speaking world until their rediscovery and translations in the 1950s (Piperno 2006).

Mistaken identity: the early arrival of phytoliths in Australia (1903–1959)

Researchers working in Australia have a long history of studying the silica properties of plants, however, research made a convoluted journey to recognise these as phytoliths and realise their potential for archaeology and

Fig. 4 'Kieselkörper' illustrations from Julis Wiesner's (1838–1916) Die Rohstoffe des Pflanzenreichs: Versuch einer technischen Rohstofflehre des Pflanzenreiches (1914, pp 60, 285, 332). A Arecaceae from Africa (1) and Brazil (2); B *Musa* (Musaceae); C Stipa (Poaceae)



palaeoecology. Knowledge of plant-derived silica arrived in the early 20th century, with Chapman and Grayson (1903) reporting silica elements in Australian windborne dust from Victoria. However, plant silica research remained relatively dormant for several decades before developing into two distinctive research schools, one in forestry and agronomy, and the other in earth science. Forestry and agronomy researchers such as Hely and Hallsworth (1947) and Amos (1952) investigated silica content in Australian and New Zealand Poaceae and woody plants in terms of livestock nutrition and economic exploitation. Earth science researchers began noting the presence of phytoliths in various Australian soil contexts but mistakenly identified these as 'sponge spicules' (structural elements of sponges). This incorrect identification was initially made by Carroll (1933) and would be repeated for at least 25 years in various publications (Leeper et al. 1936; Nicholls 1939; Brewer 1955, 1956; Leeper 1955). The presence of sponge spicules was interpreted to confirm the past existence of many freshwater lakes in southern Australia, or alternatively the result of extremely high wind activity (Baker and Leeper 1958; Baker 1959a).

The re-emergence of European phytolith research began with English scientist Frank Smithson (1956, 1958), who observed plant silica particles in Australian soils. Smithson (1956, 1958) initially often conflated phytoliths with other microfossils, such as 'diatoms' (microalgae), similar to early research in Australia. Phytolith misidentification was likely caused by English speakers' limited access to earlier foundational German and European phytolith research. Smithson was fortunately heavily inspired by Russian soil scientists such as Oosov (1943) who researched the role of phytoliths in soils (Piperno 2006). The English-speaking world became reacquainted with phytoliths through research by Smithson and collaborators (Smithson 1956, 1958; Parry and Smithson 1958a, b). However, confusion surrounding plant silica remained uncorrected in Australia.

The research of Australian geologist George Baker (1908–1975) corrected the misidentification of phytoliths as sponge spicules in Australia. Baker, a scientist at the Commonwealth Scientific and Industrial Research Organisation (CSIRO), was introduced to Smithson during a visit to University College of Wales and learned about phytolith from him (Wallis and Hart 2003). Baker subsequently reinterpreted Australian sponge spicule assemblages as phytoliths, finally explaining their widespread occurrence in the Australian landscape (Baker and Leeper 1958; Baker 1959a). This meeting between Baker and Smithson bridged much of the initial isolation between Australia and international phytolith researchers. Australian researchers then began applying this knowledge of phytoliths to the unique geology, botany and pedology, and eventually the archaeology and palaeoecology, of Australia and nearby regions.

Formal phytolith research: fundamental studies in Australia and globally (1959–1980)

Fundamental phytolith research was undertaken in Australia in the late 1950s, with broad, global research relevance (Rovner 1983). Researchers from a wide range of earth science disciplines produced a suite of ecological, agricultural, botanical and pedological studies investigating silica development in Australian plants and soils during this period (Table 1). Most of these environmental studies do not directly apply phytolith analyses to ancient assemblages but explore methods and produce results often allied with archaeology and palaeoecology (Wallis and Hart 2003). This research typically focused on understanding silica production and distribution in modern plants and soils, an essential foundation for later phytolith applications.

Baker became the leading phytolith analyst in Australia during this period, a true pioneer in phytolith science in demonstrating the longevity of phytolith preservation to Australian and international peers (Wallis and Hart 2003; Piperno 2006). Baker began classifying the silicification process in plant cell linings and walls and developing nomenclature for the variety of shapes and sizes of phytoliths, particularly for Eurasian species introduced to Australia (Baker and Leeper 1958; Baker 1959a, b, c, 1960a, b, c, 1961). One of Baker's (1959b) most significant contributions was being the first internationally to analyse the phytoliths present in modern surface sediments samples to understand the correlation between vegetation dynamics and the phytoliths deposited into sediments. This formed the foundation of the comparative method (Piperno 2006; Wen et al. 2018), where phytolith assemblages from modern surface sediments are analysed and compared to phytolith assemblages from archaeological and palaeoenvironmental contexts. Baker (1959a, 1960a) identified the potential of using phytoliths in sediments from the Holocene, Pleistocene, Pliocene and earlier for archaeological and palaeoecological applications. Baker's influence can be seen in various publications also implementing similar earth science phytolith applications.

Many studies during this period focused on researching how sheep ingest silica, embed phytoliths into their teeth and excreted phytoliths into soils (Baker et al. 1959, 1961; Jones and Handreck 1965b), and the specific silica uptake patterns of *Avena sterilis* (oat) and its unique silicified morphologies (Baker 1960c; Jones and Milne 1963; Jones et al. 1963; Jones and Handreck 1965a; Handreck and Jones 1967, 1968). Kamminga (1971, 1977, 1978, 1979), Costin and Polach (1973) and Bowler (1978) began considering and advocating for phytoliths by suggesting

Researchers, references	Research field	Specific region contributions	Specific taxon contributions
Baker (1959a, b, c, 1960a, b)	Soil science	VIC Australia	
Baker (1959c)	Phytolith nomenclature	Australia	
Baker (1960c)	Agronomy, botany, chemistry	Australia	Avena sterilis (oat) ^I
Baker (1961)	Agronomy, botany, chemistry	San Fernando, Philippines	Saccharum sp. (sugarcane) ^N
Baker et al. (1959, 1961)	Agronomy, botany, chemistry	Australia	Sheep (teeth) ^I
Bamber and Lanyon (1960)	Agronomy, forestry	NSW Australia	Woody plants ^{I,N}
Jones and Handreck (1963)	Agronomy, soil science	Australia	
Jones and Handreck (1965b)	Agronomy, soil science	Australia	Sheep (excrement) ^I
Jones et al. (1966)	Botany, chemistry	Southwest Asia	Bambusoideae (bamboo) ^N
Handreck and Jones (1967); Jones and Handreck (1969)	Agronomy, soil science	Australia	<i>Trifolium incarnatum</i> (Crimson clover) ^I
Jones and Milne (1963); Jones et al. (1963); Jones and Handreck (1965a); Handreck and Jones (1968)	Agronomy, soil science	Australia	Avena sterilis (oat) ^I
Norton (1966)	Botany	Wakefield, NSW Australia	Cyperaceae (sedge) incl. <i>Lepi-</i> <i>dosperma</i> sp. ^N
Stace et al. (1968)	Soil science	Australia	
Kamminga (1971, 1977, 1978, 1979)	Archaeology (incl. use-wear and residue analyses)	Australia	
Costin and Polach (1973)	Geomorphology, palaeoecology	Black Mountain, ACT Australia	
Bowler (1978)	Geomorphology	Murray Basin, NSW Australia	
Scurfield et al. (1974)	Botany, chemistry	Australia, Melanesia, Southeast Asia	Woody plants incl. <i>Gynotroches</i> axillaris ^{I,N}
Clifford and Watson (1977)	Botany	Eastern Australia	Poaceae ^{I,N}

Table 1 Synthesis of significant Australasian phytolith research 1959–1980

^I Introduced, ^N Native

This table and all succeeding tables are not comprehensive lists of Australasian phytolith research. Studies from regions surrounding Australia are included based on relevant intersecting native taxa and/or if research was led by Australian phytolith analysts

their presence in anthropogenic and geogenic contexts. Geomorphologists speculated on the characteristics of phytoliths and their role in Australia soil contexts (Costin and Polach 1973; Bowler 1978), suggesting the need for more modern studies. Majority of modern phytoliths studies during this time focused on the phytoliths produced by Eurasian economic crops, which have only been present for a brief moment in long history of vegetation and land use on the Australian continent and nearby regions.

Many key Eurasian crop plants and associated weeds were introduced to Australia during the colonial period. Phytoliths of introduced Eurasian plants serve as chronological markers of European settlement and associated environmental change in Australia and surrounding localities (Lentfer et al. 1997; Denham et al. 2009). The phytoliths in introduced Eurasian species are markedly different from those in native taxa. Native taxa form key vegetation communities which dominated Australasian landscapes throughout prehistory and continue to do so. Phytolith research had yet to be applied to Australasia's deep past, despite progress along these lines made by the international phytolith community during this time.

International phytolith researchers, particularly in the Americas, began seriously examining phytolith production and morphologies in a wide range of modern plant taxa, allowing analysts to answer important palaeobotanical and palaeoecological questions. Rovner's (1971) formative study, increased global awareness of phytolith analyses, cementing its place in Quaternary literature and advocating for its potential in archaeology and palaeoecology. Classification systems for differentiating plant families were produced by investigating and comparing phytolith patterns in modern plants and ancient sediments, particularly prehistoric deposits of the Pleistocene and Holocene (Piperno 2006). Twiss et al. (1969) and Pearsall (1978) created phytolith discrimination systems that are still extensively used today as an independent means of studying prehistoric plant use, domestication and the environment (Piperno 2006).

In direct contrast, at this time Australasian research had not yet applied phytoliths to deep time records. Wallis and Hart (2003) analysed Australian phytolith research publications from 1971 to 1980 and categorised this as a period of decline with a nearly five year pause in publications, but asserted 1981–1990 was a period of revitalisation, when phytolith research began to be seriously applied to prehistoric landscapes in Australasia. This decline period coincides with the passing of George Baker in 1975 (Gill and Segnit 1976).

Entering the deep past: the modern period of Australasian archaeological and palaeoenvironmental research (1984– 1992)

The lack of interest in the plant-use and vegetation of Australasia's deep past was in part a relic of colonial theories that Australasian landscapes and inhabitants are unchanging; theories with clear associations with shameful terra nullius and living fossil tropes (Ulm 2013). After World War II, Australasian archaeology began to recognise complexities occurring in its prehistoric past. The development and methodological advancement of radiocarbon dating techniques throughout the 1940s-1960s, had huge impacts on Australasian prehistoric research. Researchers moved away from beliefs that Australia had a short chronology of human occupation and was relatively unchanging, to actively seek Pleistocene human occupation dates (Jones 1999). Australian archaeology in the 1980s largely encouraged studying the complexities of Australasian's deep past, as evident in 'intensification' debates of this era, and new processualist archaeological theory that argued for increased ceremonial gatherings, intergroup competition, greater food production, new technologies, new resource management/cultivation,

broad-spectrum diet, population growth, the rise of elites, and regional networks in Australia's Holocene (Bender 1978; Lourandos and Ross 1994). Knowledge of ancient plant use and vegetation histories became increasing important for this narrative, which is evident with the expanding array of new archaeobotanical, ethnobotanical and palaeoenvironmental studies during this period (Golson and Hughes 1980; Gott 1983; Beck et al. 1989; Harris and Hillman 1989; Golson 1991). Australian archaeobotantists and allied researchers were frequently at the forefront of investigations into plant cultivation in the tropics and subtropics.

Phytolith research provided a reliable, independent proxy for reconstructing Australasian's deep time record during this period and was used to investigate ancient humanlandscape interactions such as plant use and responses to environmental change (Table 2). Researchers at this time had to seriously consider the differences and unique challenges of native Australasian vegetation. Phytoliths were increasingly recognised as a modern tool for archaeological and palaeoenvironmental research in Australasia and known for their robust preservation at sites with difficult conditions (Bowdery 1989). Sophisticated Australasian phytolith publications were produced throughout the 1980s and early 1990s (Wallis and Hart 2003). Groundbreaking phytolith studies identified an important Holocene crop, Musa spp., at Kuk Swamp in Papua New Guinea (Wilson 1985) and wild rice (Oryza spp.) in archaeological and environmental assemblages from Kakadu National Park (Fujiwara et al. 1985). The former played a historic role in identifying the highlands of New Guinea as an early centre of the development of

 Table 2
 Synthesis of significant Australasian phytolith research 1984–1992

Researchers, references	Phytolith application	Specific region contribu- tions	Specific native taxon con- tributions	Period
Bowdery (1984, 1989)	Archaeological; reference collection	Arid Australia		Modern; Holocene; Pleistocene
Fujiwara et al. (1985)	Archaeological; palaeoenvi- ronmental	Kakadu National Park, NT Australia	Oryza spp. (wild rice cf. O. australiensis)	Holocene; Pleistocene
Wilson (1985)	Archaeological (interdisci- plinary efforts); reference collection	Kuk Swamp, Papua New Guinea	Musa spp.	Modern; Holocene; Pleistocene
Fullagar (1986, 1991)	Archaeological (incl. use- wear and residue analy- ses); experimental			
Clark and Guppy (1988), Clark et al. (1992)	Palaeoenvironmental	Magela Creek Plain, NT Australia		Holocene
Hart (1988a, b, 1990)	Methods; pedological; reference collection	Oxford Falls, NSW Aus- tralia	Cyperaceae; Mimosaceae; Proteaceae; Casuari- naceae	Modern
Locker and Martini (1986)	Palaeoenvironmental	Australia; New Zealand; southwest Pacific		Pleistocene; Pliocene; Miocene
Boyd and Pretty (1989; 1991)	Archaeological; palaeoenvi- ronmental	Roonka, SA Australia	Phragmites australis (Poaceae)	Holocene; Pleistocene

plant cultivation and domestication outside Eurasia, with mixed agricultural and horticultural practices (see Denham et al. 2003; Fuller et al. 2014; Golson et al. 2017). Significant prehistoric plant processing activities (Fullagar 1986, 1991) and funerary practices (Boyd and Pretty 1989; Boyd et al. 1991) on the Australian continent were identified using phytolith analyses during this era. Researchers also investigated deep-sea sites between Australia and New Zealand (Locker and Martini 1986). However, little reference collection work accompanied these studies.

Modern phytolith reference collections are a crucial precursor for positive identifications of past indicator phytoliths (Madella and Zurro 2007). Phytolith production patterns and the taxonomic relevance of phytolith morphotypes in modern plants must be understood prior to attempting to interpret ancient assemblages, or they cannot be assigned meaningful interpretive value. Phytolith reference collections must be highly specific to plant families and geographical localities, a laborious task (Cummings 1992; Ball et al. 1999; Wallis 2003a; Gallego and Distel 2004; Blinnikov 2005). Existing international studies on phytolith morphologies have limited relevance to Australasia, given the uniqueness of native Australasian taxa. Limited reference collections, in turn, limit our interpretations of phytolith assemblages (Bowdery 1989) leading to a substantial lag in the development of phytolith discrimination keys within Australasia, compared to advances made internationally in the decade earlier.

Phytolith analysts in America studied phytolith assemblages to trace prehistoric plant use and domestication (Pearsall 1982, 1989; Piperno 1984, 1985a, b, c, 1988, 1989, 2006; Piperno et al. 1985). For the first time, phytolith assemblages found in New World ceramics were used to trace the history of clay procurement and pottery manufacture (Bishop et al. 1982). New American research highlighted the robust preservation of taxonomically significant phytoliths in South American Tropical and Neotropical environments that were previously considered unfavourable for long-term plant fossil preservation due to heat, humidity and even aridity (Pearsall 1982, 1989; Piperno 1984, 1985a, b, c, 1988, 1989, 2006; Piperno et al. 1985). This shares parallels with Australasian environments also once considered unfavourable for preservation by the Australian archaeology community. Like American research, Australasian phytolith researchers started challenging these outdated notions regarding the lack of prehistoric plant preservation at this time (Bowdery 1989). However, Bowdery (1989) noted that phytolith research was not yet vigorously pursued in Australia in the late 1980s, with only two researchers actively involved in phytolith research. The two key figures of this period were Diane Hart and Doreen Bowdery (with collaborators), who promoted modern phytolith studies and advanced phytolith research in Australia, aligning their research with the international phytolith community's research directions by starting detailed reference collection work.

Hart (1988a, b, 1990) made vital contributions to pedological phytolith applications and Australian phytolith species classification criteria, investigating the role of phytoliths in the environment in terms of phytolith preservation, distribution and taphonomy. Phytolith research led by Hart also questioned species classification criteria when recording phytolith morphotypes found in native dicotyledons, documenting a phytolith morphotype established by the international phytolith community to be specific to Cyperaceae taxa in the leaves of modern Australian dicotyledon taxa (Hart 1990). Hart's most important phytolith research contribution was demonstrating how much is (and remains) unknown about the role of phytoliths in Australia's unique environments, through research that continued with collaborators into the 1990s.

Bowdery remains one of the leading experts in Australian phytolith research, who published the first comprehensive modern phytolith collection for Australian native taxa. Bowdery began publishing during the 1980s (Bowdery 1984, 1989), advocating to the wider Australian archaeological community that plant remains are preserved at Australian sites (Wallis and Hart 2003), and demonstrating the merits of the phytolith approach for reconstructing past plant use and vegetation histories. Bowdery's most important work was produced in the 1990s, the period when Australian phytolith research officially came of age.

Coming of age: advances in Australasian phytolith research (1992–2004)

Phytolith studies in Australasia were enthusiastically pursued in the 1990s and early 2000s, with researchers producing high quality research with an extensive display of applications from across arid and tropical Australasia (Table 3). Wallis and Hart (2003) cite the first local meeting of Australian phytolith researchers; the high quality of research; and the increased number of universities adding phytolith research to undergraduate student studies, as evidence for the sub-field coming of age during this period. Processing methods improved and pedological applications continued, and significantly the improvement of local phytolith reference collections on native specimens enabled research to shift from presence/absence-based counts to more detailed quantitative analyses (Bowdery 1989, 1999). Much larger and more diverse modern reference collections were compiled, including plant species previously unknown to produce highly useful phytoliths (Wallis and Hart 2003), allowing phytolith research to be extensively applied to Australia's arid and semi-arid zones (Bowdery 1996, 1998; Wallis 2000, 2001, 2002, 2003a, b) and tropical regions (Lentfer 2003; Lentfer and Green 2004) for the first time. Due to this,

Table 3 Synthesis of significant Australasian phytolith research 1992–2004

Researchers, references	Phytolith application	Specific region contributions	Specific taxon contributions	Period
Hart (1992, 1997, 2001, 2003); Hart and Humphreys (1997); Humphreys et al. (2003); Simons (1998); Simons et al. (2000)	Chemical; pedological (interdisciplinary efforts incl. thin-section analyses); refer- ence collection	Oxford Falls, Pilliga and Nar- rabeen NSW Australia		Modern
Bowdery (1996, 1998)	Archaeological (interdisciplinary efforts incl. dental calculus analyses); pal- aeoenvironmental; reference collection	Allen's Cave and Strzelecki Dunefield, SA; Puritijarra, NT Australia	120 modern specimens ^N	Modern; Holocene; Pleistocene
Bowdery (1999)	Reference collection	Papua New Guinea; Malaysia	Musa spp.; Metroxylon spp. (Arecaceae); Plectrachne spp. (Poaceae); Tetracera spp. (Dilleniaceae); Fimbri- stylis spp. (Cyperaceae) ^N	Modern
Bowdery et al. (2001)	Nomenclature			
Lentfer et al. (1997)	Archaeological; ethnographical; histori- cal; reference collection	Hope Farm NSW Australia	Zea mays (Panicoid corn); Triticum sp. (wheat); Avena sp. (oat); Hordeum sp. (barley) ¹ ; Themeda australis (Kangaroo grass) ^N (Poaceae)	Modern; Historical
Lentfer (1997, 2003); Lentfer et al. (1997, 2003); Lentfer and Boyd (1998, 1999, 2000); Lentfer and Green (2004)	Archaeological (interdisciplinary efforts incl. starch, use-wear and residue analy- ses); methods; palaeoenvironmental; reference collection	Papua New Guinea incl. Kuk Swamp; Garua and Watom Island	2,275 modern specimens ^N , esp. <i>Musa</i> spp.	Modern; Holocene
Thorn (2004a)	Palaeoenvironmental; reference collection	Long Pocket, QLD Australia	Arundinoideae Panicoideae and Chloridoideae ^N (Poaceae)	Modern; Holocene
Thorn (2004b, c)	Reference collection; soil surface	Subantarctic New Zealand incl. Campbell Island & Tongariro National Park		Modern
Wallis (2000, 2001, 2002, 2003a, b); Clarkson and Wallis (2003a, b)	Archaeological; palaeoenvironmental (interdisciplinary efforts incl. thin- section analyses); palaeoclimatic; refer- ence collection; soil surface	Kimberly, WA Australia incl. Carpetner's Gap 1; Northern Australia	338 modern specimens ^N	Modern; Holocene; Pleistocene
Parr (2002, 2004); Parr et al. (2001a, b); Parr and Farrugia (2003)	Methods; reference collection			
Parr and Carter (2003)	Reference collection	Dauar Island, Torres Strait NE Australia	Musa spp. ^N	Modern
Fullagar (1993); Fullagar and Field (1997); Field and Fullagar (1997); Field et al. (2002)	Archaeological (interdisciplinary efforts incl. pollen, starch, use-wear and resi- due analyses)	Cuddie Springs, NSW Aus- tralia; Jinmium WA Australia	Poaceae ^N	Holocene; Pleistocene
Boettinger (1994)	Pedological	Northern QLD, Australia		Modern
Kondo et al. (1994)	Archaeological; reference collection; soil surface	New Zealand; Ross Sea (Ant- arctica)	76 modern specimens ^N	Modern; Pleistocene
Kealhofer and Piperno (1994, 1998)	Archaeological; reference collection	Southeast Asia	377 modern specimens ^N	Modern; Holocene
Boyd et al. (1998)	Archaeological; methods	Papua New Guinea		Modern; Holocene
Kealhofer et al. (1999)	Archaeological (interdisciplinary efforts incl. thin-section, use-wear and residue analyses)	Papua New Guinea		Modern; Holocene
Horrocks et al. (2000)	Archaeological/Palaeoenvironmental (interdisciplinary efforts incl. pollen)	Great Barrier Island, Northern New Zealand		Holocene
Denham et al. (2003)	Archaeological (interdisciplinary efforts incl. charcoal, diatom, pollen, starch and micromorphology analyses); refer- ence collection	Papua New Guinea	Musa spp. ^N	Modern; Holocene

^I Introduced, ^N Native

Australasian phytolith research was recognised for its ability to identify complex plant cultivation and plant-processing activities and was becoming a crucial component of multiproxy archaeobotanical studies.

Determining best practices in phytolith processing methods has been a long-standing issue within the phytolith community, particularly how to effectively and consistently isolate phytoliths from plant materials and 'difficult' sediments and soils with high clay, peat or quartz components. Driven by Carol Lentfer and Jeffrey Parr, a series of processing and pre-treatment techniques were developed and tested to enhance the visibility of phytoliths under the microscope and remove potential contamination (Lentfer 1997; Lentfer and Boyd 1998, 1999, 2000; Parr et al. 2001a, b; Parr 2002, 2004; Lentfer et al. 2003; Parr and Farrugia 2003). In particular, the chemical and equipment recommendations offered by Parr (2001a, b, 2002, 2004) and colleagues (Parr et al. 2001a, b, 2003) during this time were methodological innovations for the international phytolith community. Lentfer and Parr established strong research clusters at the University of Queensland and Southern Cross University.

Hart (1992, 1997, 2001, 2003), Humphreys et al. (2003), Simons (1998; et al. 2000), Boettinger (1994) and colleagues continued research into how phytoliths are deposited into soils and preserve in Australia, studying the effect of taphonomy, bioturbation, soil mobility, elements and fire in phytolith deposition. Hart's research was primarily based in the Pilliga region (NSW) in non-archaeological contexts (Hart 1992, 1997, 2001, 2003) and argued for movement of phytoliths in Australian contexts. However, the Pilliga assemblages are likely an exceptional example of phytolith taphonomy in sediments (Bowdery 1999). Thin section sampling was implemented in these pedological studies (Hart and Humphreys 1997; Simons 1998; Simons et al. 2000; Hart 2003; Humphreys et al. 2003), to strengthen inferences about phytolith deposition processes. Aside from Hart and colleagues (Hart and Humphreys 1997; Simons 1998; Simons et al. 2000; Hart 2003; Humphreys et al. 2003), Wallis (2000) and Kealhofer et al. (1999) are the only other Australasian phytolith researchers during this period exploring phytolith analyses with micromorphological techniques, by using thin sections to provide in situ details about phytoliths within sediments from different geogenic and anthropogenic features. Hart focuses on pedological applications and does not continue any modern reference work during this period, meanwhile, three major modern phytolith reference collections are constructed by Bowdery, Wallis and Lentfer.

Bowdery was the first to successfully apply phytolith analysis to Australia's arid zone during this period with her PhD thesis (Bowdery 1996) which later became a monograph (Bowdery 1998) examining sites in the Puritjarra, the Strzelecki Dunefields and the Nullabor Plain. A large modern reference collection consisting of phytoliths extracted primarily from the leaves of 120 modern native plant specimens from central and southern Australia's arid zone was a critical component of Bowdery's research. Bowdery assessed each plant specimen for phytolith content and developed a classification key to identify phytolith morphotypes. These phytoliths were then compared to phytoliths found in sediments from archaeological sites such as Allen's Cave and Puritjarra, with human occupation extending back at least 20,000 years and 37,000 years respectively. Phytolith analysis was also applied to samples obtained from the dental calculus of burials at Roonka (Bowdery 1996, 1998). Bowdery demonstrated for the first time that phytoliths in Australia's arid zone can effectively provide information regarding vegetation change when no other palaeoenvironmental information is available.

Lynley Wallis continued the research directions of Bowdery, extending Australasian modern reference collection work into tropical and semi-arid northwest Australia as part of her PhD, allowing for new archaeological and palaeoenvironmetal applications. Wallis also focused primarily on the leaves of specimens (due to sample availability), extracting phytoliths from 229 species of tropical/arid Australia plants, mostly from the Kimberly region (Wallis 2000). The reference collection was tested by analysing phytolith assemblages recovered from modern surface sediments from different ecological and vegetational settings, similar to Baker's (1959b) original approach. Correspondence was observed, but many soil phytolith assemblages did not match phytolith assemblages found in surface vegetation (Wallis 2000; also republished in 2013). Co-concurrently, significant progress is made in phytolith applications in Queensland, Australia (Thorn 2004a), and continental (Kondo et al. 1994) and sub-Antarctic New Zealand (Thorn 2004b, c), using modern reference collections and the same modern surface sediments testing method used by Baker (1959a, b, c) and Wallis (2013, 2000).

Unlike Hart (1990), in her reference collection Wallis did not observe the phytolith morphotype considered diagnostic for Cyperaceae in Australian dicotyledon taxa, but Wallis does argue for a diagnostic phytolith for the *Triodia* genus in the Poaceae family. Wallis then applied phytolith analyses to sediments from Carpenter's Gap 1, an archaeological site with an occupation sequence spanning ~43,000 years (Wallis 2000, 2001, 2002, 2003a, b). Wallis' phytolith investigations created a long-term history for this region, documenting water availability changes and shifts in vegetation.

Lentfer undertook extensive comparative reference collection research examining the phytoliths produced by modern economic and wild flora of Papua New Guinea to assess potential for archaeological and palaeoenvironmental reconstruction as part of her PhD (Lentfer 2003). This remains the largest Australasian reference collection ever assembled with 2,275 samples from 731 plant species. Lentfer's reference collection was compared to phytolith assemblages from sediments excavated from key Holocene archaeological sites, including Kuk Swamp and other sites on Garua Island and Watom Island, to investigate the origins of agriculture, horticulture, and other subsistence patterns (Lentfer 2003). Outside of the Pacific, Lentfer also used phytoliths to investigate agricultural practices at an archaeological site in Australia from the historical period (Lentfer et al. 1997).

One of Lentfer's (2003; with Green 2004) lasting contributions is recommencing Australasian phytolith research of Musa spp. cultivation and domestication, as part of the 'New Guinea Banana Project' (see Lentfer 2009), which built upon Wilson's (1985) foundational research nearly two decades earlier at Kuk Swamp. This included the development of new detailed phytolith discrimination keys for Musa spp. (Lentfer 2003; Lentfer and Green 2004), which enabled new interpretations beyond just presence-absence observations. During this period, Parr (with Carter 2003) and Bowdery (1999) are simultaneously working on *Musa* spp. phytolith research in other Australasian regions. Lentfer's phytolith research formed part of revitalising new interdisciplinary research at Kuk Swamp, which in collaboration with Denham et al. (2003) integrated phytolith analyses with charcoal, diatom, pollen, and starch analyses. These collaborative efforts continued into the 2000s. Cuddie Springs in semiarid Australia, is another key archaeological site where an interdisciplinary approach was adopted during this period, by integrating phytolith analyses with pollen, starch, usewear and residue analyses (Fullagar 1993; Field and Fullagar 1997; Fullagar and Field 1997; Field et al. 2002).

Advances in international phytolith research during the 1990s enabled high-resolution identification of phytoliths found in archaeological and palaeoenvironmental sediments. Phytolith studies globally developed stringent diagnostic criteria with detailed descriptions and comparison of morphological attributes from closely related taxa including major economic crops and their wild ancestors (Kaplan et al. 1992; Rosen 1992; Ball et al. 1993, 1996, 1999; Rosen and Weiner 1994; Pearsall 1995; Zhao et al. 1998; Iriarte 2003). Phytolith research in Australasia followed this trend and actively influenced global research directions and debates, as particularly evident in Australasian phytolith discrimination studies of Musa spp. (Bowdery 1999; Denham et al. 2003; Lentfer 2003; Parr and Carter 2003; Lentfer and Green 2004; Piperno 2006; Lentfer 2009; Vrydaghs et al. 2009; see Ball et al. 2016) previously discussed.

Phytolith nomenclature and processing methods are other areas of Australasian phytolith research that actively influenced international phytolith directions and debates during this period. Historically, phytolith researchers used different terminologies for phytolith morphotypes, creating confusion and great difficulty comparing phytolith results from different studies. Many studies frequently borrowed terms indiscriminately from botanical and palynological literature (Bowdery 1999; Piperno 2006). Australian phytolith analysts developed universal phytolith keys during this period, clarifying and standardising phytolith naming protocols (Bowdery et al. 2001), and providing a basis for later development of an international phytolith nomenclature outlined in the first edition (2015) of the International Code for Phytolith Nomenclature (ICPN) by the International Committee for Phytolith Taxonomy (ICPT).

Consolidation of Australasian phytolith research (2005-present)

Despite Wallis and Hart describing Australasian phytolith research as finally coming of age in 2003, phytolith research in Australasia has slowed down considerably, indicating that 1992-2004 was a peak period of research. Phytolith analyses have sporadically continued to be applied to archaeological and palaeoenvironmental research in recent years (2005-present) (Table 4) with an increasing amount of interdisciplinary studies, but modern reference work has diminished substantially. Modern reference work was undertaken on the flora of eastern Australia (Parr and Watson 2007), and morphometric discrimination keys have been developed for other tropical flora such as Arecaceae (Fenwick et al. 2011) and Musa spp. (Horrocks et al. 2008), signalling a shift in Australian phytolith research around 2007, from arid and tropical Australasian studies to more tropical and coastal environments. Moreover, phytolith reference collections for new localities, large enough for comprehensive archaeological and environmental reconstructions, have not been developed in the last decade. Since 2005, 2.1 Australasian phytolith publications have come out per year (mean) (Fig. 3), in contrast to the 3.61 of the previous period (1992-2004). Leading researchers of the previous period of Australasian phytolith research have continued to publish modern (Thorn 2006, 2008; Wallis 2013), historic (Bowdery 2007; Denham et al. 2012), ancient (Lentfer et al. 2013, 2021; Bowdery 2015) and chemical-based (Parr 2006; Parr et al. 2009, 2010; Parr and Sullivan 2011, 2014) studies with important interpretations for archaeology and palaeoecology.

Where other applications decreased in the mid-2000s and 2010s, understanding the chemistry and isotopic signatures of phytoliths was a thriving area of Australasian phytolith research. International phytolith research has demonstrated that isotopic signatures of phytoliths can potentially be used as proxies in archaeology and palaeoecology, but some procedural issues have emerged (Sangster et al. 2001; Piperno 2016; Hodson 2016). Phytolith chemistry was globally explored in studies from the 1960s to the 1980s (see Jones and Beavers 1963; McKeague and Cline 1963; Siever and Scott 1963; Hopps et al. 1977; Hodson et al. 1985; Perry

1989) including some work from Australian researchers (Jones and Handreck 1963, 1965b, 1967), which then expanded internationally in the 2000s with more comprehensive botanical and physiological research (see Hodson and Sangster 2002; Hodson et al. 2008; Leng et al. 2009; Hodson 2016; Piperno 2016). Australian researcher Jeffrey Parr studied the uptake of carbon in phytoliths (PhytOC) from native Indo-Pacific and introduced Eurasian economic species, the findings of which had global importance for isotope studies, dating of sediments and understanding how plants capture and store carbon (Parr 2006; Parr et al. 2009, 2010; Parr and Sullivan 2011, 2014).

Parr was one of the first phytolith researchers to assert that PhytOC contributes substantially to the global carbon cycle, which holds great relevance regarding discussions surrounding climate change, and the management of economic and wild plants. This research had an exponential impact on the international phytolith community, igniting intense debate about the validity and limitations of phytoliths for radiocarbon dating and isotopic reconstructions in archaeology and palaeoecology (Piperno 2006). Parr's research influenced further international research, particularly in China where research was revitalised in 2010 after earlier efforts in the 1990s (Zuo and Lu 2019; Yang et al. 2020). Other Australian chemical-isotope phytolith applications from this time come from Alexandre et al. (2012), who studied the oxygen isotopic composition of woody phytoliths from tropic rainforest soils along altitudinal gradients in northern Queensland. Findings from this research suggests that the δ^{18} O signature of woody phytoliths are a potential proxy for annual soil water and temperatures. After Alexandre et al. (2012) and the efforts led by Parr (Parr 2006; Parr et al. 2009, 2010; Parr and Sullivan 2011, 2014), Australian phytolith chemical and isotopic applications have not continued. However, despite a decline in important areas of Australasian phytolith research during the last decade, phytoliths are more frequently included in interdisciplinary archaeobotanical and micromorphological research efforts.

Interdisciplinary research efforts using multi-proxy approaches including phytolith analyses have continued at Cuddie Springs (Fullagar et al. 2008) and Kuk Swamp (Fullagar et al. 2006; Lentfer 2009; Haberle et al. 2012; Denham and Grono 2017; Golson et al. 2017; Lentfer and Denham 2017). New archaeological and palaeoecological studies using multi-proxy analyses emerge during this period, investigating sites from coastal and arid Australia (Fullagar and Wallis 2012; Taffs et al. 2010; Lentfer et al. 2013), island Melanesia and Polynesia (Horrocks et al. 2008, 2014, 2017; Horrocks and Nunn 2007; Horrocks and Rechtman 2009; Kahn et al. 2014; Lentfer et al. 2021), and the Torres Strait (Williams et al. 2020). The latter used phytoliths analyses (coupled with other proxies), to identify *Musa* spp. crops, providing evidence for extensive low-intensity plant management in the Torres Strait over 2,000 years ago. The new array of interdisciplinary research signifies that studies of phytoliths alongside other plant remains have begun to find its place in Australasian archaeology and palaeoecology. In particular, the integrated multi-proxy archaeobotanical (Fullagar et al. 2006; Haberle et al. 2012; Golson et al. 2017) and micromorphological (Denham and Grono 2017) approach at Kuk Swamp serves as a benchmark for Australasian archaeological and palaeoecological research, exemplifying the strength and complementary nature of investigating all available plant remains. This research is globally significant to understanding the spread of agricultural and horticultural practices in the Indo-Pacific, the geodomestication pathways of banana cultivars and vegetative domestication processes in tropics and subtropics (Lentfer 2009; Perrier et al. 2011; Fuller et al. 2014; Golson et al. 2017; Lentfer and Denham 2017; Denham et al. 2020).

During the last decade integrated phytolith-micromorphological research has also garnered interest, not only in Papua New Guinea (Denham and Grono 2017), but on the Australian continent at Carpenters Gap (Vannieuwenhuyse et al. 2017), Riwi Cave (Whitau et al. 2018), and Glendswood Shelter 1 (Lowe et al. 2018). Integrated phytolith-micromorphological analyses developed globally around the 2010s as an important technique to understand stratigraphic control, in situ decay, and depositional and post-depositional processes, which strengthen phytolith interpretations (Goldberg et al. 2009; Albert et al. 2012; Weiner 2010; Shillito 2011; see Shillito 2013). Australasian studies over the last decade, however, have been interdisciplinary efforts limited to providing phytolith concentrations or noting the inclusion of phytoliths (presence/absence information) (Denham and Grono 2017; Vannieuwenhuyse et al. 2017; Whitau et al. 2018; Lowe et al. 2018). While these formative phytolithmicromorphological analyses represent an important starting point, no detailed interpretations have been produced, making integrated phytolith-micromorphological applications underutilised in Australasia.

Adjacent to international advancements in integratedphytolith research, international phytolith researchers have also continued addressing global questions surrounding the origins, development and spread of agriculture (Piperno 2006; Ball et al. 2016), often using phytolith discrimination keys to do so (Ball et al. 2006, 2009, 2016; Portillo et al. 2006; Lu et al. 2009; Zhang et al. 2011; Shakoor and Bhat 2014; Out and Madella 2016). Australasian interest in phytolith discrimination key applications (Horrocks et al. 2008; Fenwick et al. 2011) is relatively brief from 2005-present, when compared to ongoing international efforts, and like chemical and isotopic applications, have ceased in the last decade. Recent international efforts have resulted in large modern reference collections that have enabled the identification of more genus or species-specific phytoliths (Piperno

Table 4 Synthesis of significant Australasian phytolith research 2004–2022

Researchers, references	Phytolith application	Specific region contributions	Specific taxon contributions	Period
Thorn (2006, 2008)	Reference collection; soil surface	Subantarctic New Zealand incl. Campbell Island and Tongariro National Park		Modern
Parr and Watson (2007)	Reference collection	Eastern Australia	Gymnosperms (7 species) ^N	Modern
Parr et al. (2009, 2010); Parr and Sullivan (2011)	Chemical		Saccharum (sugarcane); Bambu- soideae (bamboo) ^N ; Triticum spp. (wheat cultivars) ¹ (Poaceae)	Modern
Parr 2006; Parr and Sullivan (2005; 2014)	Chemical; methods			Modern
Lentfer (2009); Lentfer et al. (2013, 2021); Lentfer and Denham (2017)	Archaeological (interdisciplinary efforts incl. starch/use-wear and residue analyses)	Lizard Island, NE QLD Australia; SE Solomon Islands incl. Reef and Santa Cruz Islands	Australimusa; Eumusa; Metroxy- lon sp. (sago palm) ^N	Modern; Holocene
Bowdery (2007)	Archaeological; historical	Ambathala, QLD Australia		Historical
Bowdery (2015)	Palaeoenvironmental; reference collection	Rapa Nui (Easter Island)	Arecaceae ^N	Modern; Historical; Holocene
Denham et al. (2012)	Archaeological	Willunga Plains, SA Australia		Historical
Fullagar et al. (2008); Fullagar and Wallis (2012)	Archaeological (interdisciplinary efforts incl. starch/use-wear and residue analyses); reference collection	Cuddie Springs, NSW Australia; Pilbara WA Australia		Pleistocene; Holocene; Modern
Fullagar et al. (2006); Haberle et al. (2012); Denham and Grono (2017); Golson et al. (2017)	Archaeological (interdisciplinary efforts incl. charcoal, diatom, pollen, starch and micromorphol- ogy analyses); geoarchaeologi- cal; reference collection	Kuk Swamp, Papua New Guinea		Modern; Holocene
Krull et al. (2006)	Soil chemistry	Gartners Vineyard, SA Australia		Modern; Holocene
Horrocks and Nunn (2007); Hor- rocks and Rechtman (2009); Hor- rocks et al. (2008, 2017); Kahn et al. (2014)	Archaeological (interdisciplinary efforts incl. dental calculus, pollen and starch analyses); reference collection	Fiji; Hawaii; New Zealand; Papua New Guinea; Rapa Nui; Society Islands; Vanuatu	Musa spp. ^N	Modern; Holocene
Fenwick et al. (2011)	Archaeological; reference col- lection	SE Asia/Oceania; Papua New Guinea incl. Watom Island	Areca catechu; Calamus aruensis; Cocos nucifera; Metroxylon sagu (Arecaceae) ^N	Modern; Holocene
Alexandre et al. (2012)	Palaeoenvironmental; elemental/ isotopic	Northern QLD Australia	Woody plants ^N	Modern
Moravek et al. (2012)	Palaeoenvironmental; reference collection	Bunya Mountains QLD Australia	Phragmites australis; Poa spp. ^N (Poaceae)	Modern; Holocene
Taffs et al. (2010)	Palaeoenvironmental (interdisci- plinary efforts incl. pollen and diatom analyses)	Bryon Bay, NSW Australia		Holocene; Pleistocene
Wallis (2013) (republished data from 2000)	Soil surface	SW Kimberly, WA Australia		Modern
Field et al. (2016)	Archaeological (interdisciplinary efforts incl. use-wear and residue analyses); ethnographical	NE QLD Australia		Historical; Holocene
Vannieuwenhuyse et al. (2017); Whitau et al. (2018)	Archaeological (interdisciplinary efforts incl. micromorphology analyses); geoarchaeological	Riwi Cave; Carpenters Gap 1 shelter; Carpenters Gap 3 cave, WA Australia		Holocene; Pleistocene
Lowe et al. (2018)	Archaeological (interdisciplinary efforts incl. micromorphology and FTIR analyses); geoarchaeo- logical	North QLD Australia		Holocene; Pleistocene
Williams et al. (2020)	Archaeological (interdisciplinary efforts)	Mubuyag Island, Torres Strait NE Australia	Musa spp. ^N	Holocene
De Tombeur et al. (2021)	Soil chemistry	Jurien Bay; Guilderton, WA Australia		Holocene; Pleistocene

^IIntroduced, ^NNative

2006), reinforcing the value of establishing large modern sample collections for systematic baseline reference work. Between 2005 and 2011, five major Australasian phytolith reference collections investigating native taxa were published (Parr and Watson 2007; Horrocks et al. 2008; Fenwick et al. 2011) and none have been published since. Furthermore, there has been no re-evaluation of existing reference collections using modern techniques to glean further insights into their morphometric variability. As a direct result, Australasian phytolith research now lags behind the rest of the world in our ability to differentiate between and within Australasian endemic plant families. Until further Australasian reference collections are established and baseline morphometric analyses are completed, our ability to move beyond broad interpretation of Australasian phytolith assemblages towards higher quality, family or even species-specific resolution will be limited.

Phytoliths are dispersed in most organs of phytolith-producing plants, including leaves, inflorescence bracts, bark, stems, roots/rhizomes and other parts, and reference collections should reflect this (Shakoor and Bhat 2014). Not all plants are prolific producers of phytoliths, but this varies within and between families (Piperno 2006). Hence, phytolith reference collections should endeavour to sample all respective parts for an optimal evaluation of phytolith production patterns and morphologies, when parts are available and logistically possible. Only leaf specimens are typically investigated for phytolith production in most Australasian reference collection research (Hart 1990; Bowdery 1996, 1998; Wallis 2000; Parr and Watson 2007), often due to sample availability, thus limiting our knowledge of phytolith production in Australian flora. International phytolith studies do not only investigate leaves, and in recent decades have particularly focused on examining inflorescence phytoliths in Poaceae, where phytolith production tends to be greatest. The phytoliths produced in different components of the inflorescence, such as the glumes, lemma and palea, were found to have morphological characteristics that can distinguish specific wild species from domesticated species (Ball et al. 2006, 2009, 2016; Lu et al. 2009; Le Moyne et al. 2023a, b).

The ability to differentiate phytoliths at finer taxonomic levels has benefited from standardised phytolith nomenclature culminating in the second edition of the ICPT which provided further clarity on confusion surrounding phytolith morphotypes (ICPT 2019). Early Australasian phytolith research, conducted prior to standardised phytolith nomenclature, contained some uncertainty, speculation and subjectivity due to the plethora of terms that existed to describe phytolith categories (Bowdery 1999; Piperno 2006) Modern phytolith nomenclature employs universal, non-subjective and geometric terms, to better understand and clarify which phytolith categories belong to which plant taxa (ICPT 2019).

Pollen tends to be favoured over other plant remains for palaeovegetation reconstructions in Australasia (Thomas et al. 2001; Field et al. 2002; McKenzie 1997; Cupper 2005; Darrénougué et al. 2009; Mackenzie et al. 2020; De Deckker et al. 2021). Pollen degradation has been widely documented in inland Australia, likely contributing to the lack of information regarding arid Australasian vegetation dynamics and plant-use (Cupper 2005). The study of other past plant remains (i.e. wood charcoal, macrofossils, starches and residues) in Australasian archaeology and palaeoecology has broadly followed a similar trajectory to phytoliths, from historically being marginalised from mainstream practice, to making significant international contributions in the 1990s and 2000s (Loy 1990; Loy et al. 1992; Hather 1991, 1994, 2000; Fullagar and David 1997; McConnell and O'Connor 1997; McConnell 1998). However, while Australasian phytolith studies have lost momentum in recent years (2005-present), studies of other past plant remains have flourished. There have been noteworthy advancements in studies of wood charcoal (anthracology) (Byrne et al. 2013, 2021; Dotte-Sarout et al. 2015; Wood et al. 2016; Whitau et al. 2017), starches, residues, use-wear (Wallis et al. 2020; Haves et al. 2021, 2022) and macro-botanical remains (Dilkes-Hall et al. 2019; Fairbairn et al. 2006; Florin et al. 2020, 2021, 2022), in particular fruits, nuts (Fairbairn and Florin 2022) and underground storage organs (Lewis et al. 2016; Pritchard et al. 2019; Barron et al. 2022) (see Denham et al. 2022).

Summary and future directions

This paper is a testament to the progress that Australasian phytolith research has made from confused and intermittent beginnings in the early twentieth century. Australasian phytolith research went on to make significant global contributions to archaeology and palaeoecology in the 1980s, 1990s and 2000s. In our historiographical review we have defined five periods of Australasian phytolith research, which is summarised below:

1. Mistaken identity—the early arrival of phytoliths in Australia (1903–1959)

Phytolith research starts in Australasia with infrequent references to plant silica in early forestry/agronomy and earth science-based literature. Earth science studies most frequently misidentify phytoliths as 'sponge spicules' throughout the 1930s–1950s.

2. Formal phytolith research—fundamental studies in Australia and globally (1959–1980)

This period, led by George Baker, is characterised by foundational earth science-based phytolith research. While this research is often allied with archaeology and palaeoecology, there is a strong interest in modern agricultural applications, with researchers yet to explicitly consider the deep past.

3. Entering the deep past—the modern period of Australasian archaeological and palaeoenvironmental research (1984–1992)

Australasian phytolith research directions shift to explicitly considering the deep past, with studies using phytoliths to reconstruct Pleistocene and Holocene plant-use and vegetation histories. There are some early modern reference efforts during this period were led by Hart and Bowdery.

4. Coming of age—advances in Australasian phytolith research (1992–2004)

Phytolith research cements its place in Australasian archaeology and palaeoecology. This period is characterised by improvements in processing methods and nomenclature, and a shift from presence/absence-based counts to more detailed quantitative analysis, which was empowered by the development of detailed reference collections on native specimens. Large collections for tropical and arid Australasia are developed by leading researchers such as Doreen Bowdery, Carol Lentfer and Lynley Wallis.

5. Consolidation of Australasian phytolith research (2005–present)

Recent years have had more sporadic phytolith studies with some continuation of the strong efforts of the previous period. Influential chemical/isotope phytolith research emerges in the 2000s, led by Australian researcher Jeffrey Parr, but does not continue after 2014. Large, localised reference collections for comprehensive archaeological and palaeoecological reconstructions are no longer being produced. Despite this, phytoliths are increasingly used in interdisciplinary studies, perhaps not yet to their full potential.

Collectively, the historic efforts of Australasian phytolith research achieved global significance by providing direct evidence for early Australasian plant cultivation and processing activities in the Pleistocene and Holocene (Wilson 1985; Fullagar 1986, 1991; Boyd and Pretty 1989; Boyd et al. 1991; Bowdery 1999; Denham et al. 2003; Lentfer 2003; Parr and Carter 2003; Lentfer and Green 2004; Williams et al. 2020), both challenging and overturning long-held attitudes relating to Indigenous People and their environment and Country. Particularly, the collective importance of Australiasia's long-history of Musa spp. phytolith research from the 1980s to present (Wilson 1985; Bowdery 1999; Denham et al. 2003; Lentfer 2003; Parr and Carter 2003; Lentfer and Green 2004; Horrocks et al. 2008; Williams et al. 2020) cannot be overstated in terms of its global influence on phytolith, archaeobotanical and archaeological research (see Lentfer 2009; Vrydaghs et al. 2009; Fuller et al. 2014; Ball et al. 2016; Golson et al. 2017; Denham et al. 2020). Much foundational scientific research was led by women such as Doreen Bowdery, Diane Hart, Lynley Wallis, Vanessa Bowman (nee Thorn), Carol Lentfer and Lisa Kealhofer, who in addition to conducting ground-breaking research, also published reviews (Bowdery 1989; Wallis and Hart 2003) and contributed to early international phytolith nomenclature efforts (Bowdery et al. 2001). This formed the basis of modern phytolith research in Australasia. Jeffrey Parr also made internationally important contributions to our understanding of phytolith chemical and isotopic applications, and offered extraction methods still widely used today (Piperno 2006).

Quality phytolith research is still being carried out at major Australian research centres. The Australian National University and The University of New South Wales continue to produce applied phytolith studies from archaeological sites in Australia and the Pacific. The legacy of the University of Queensland and Southern Cross University phytolith researchers endures today with the University of Queensland's School of Social Sciences Archaeobotany Reference Collection, which houses Australasian phytolith reference material with a focus on tropical flora. The school also has a specialised starch and phytolith chemical extraction laboratory, which currently pursues new methodologies and techniques (Le Moyne and Crowther 2021) and applications to archaeological sites in Australasia (Lentfer et al. 2021) and outside Australasia (Le Moyne et al. 2023a, b). This reflects the long-tradition of Australasian-based researchers at various institutions making significant global contributions to regions outside Australasia, further discussion of which being outside the scope of this review.

Much remains unknown about phytoliths in Australasia's unique environments. Revitalising Australian phytolith research will require highly localised modern reference collections to enhance analyses of phytoliths from sediments, artefacts and other contexts. New Australasian reference collections that include all plant parts (not only leaves), will likely uncover more diagnostic morphotypes (ICPT 2019), that will enable higher quality taxonomic resolution. Phytolith analyses need to be incorporated at the beginning stages of planning fieldwork and projects and not merely considered post-excavation (Denham et al. 2009). There are enormous opportunities for phytolith applications in Australasia to investigate the complexities of past human–environment interactions. Phytolith analyses can reconstruct how people settled early and more recent landscapes of Australasia using specialised floristic resources and the vegetation communities they adapted to, in some of the oldest localities continuously occupied by people in the world (Clarkson et al. 2017). Without considering phytolith applications, especially in the absence of other plant remains, archaeobotanical and palaeoecological interpretations in Australasia will be limited.

Acknowledgements This review research is part of the 'Landscape change and the archaeological record in the Willandra Lakes, NSW' project, undertaken with the permission of the Aboriginal Advisory Group (AAG) of the Willandra Lakes Region World Heritage Area (WLRWHA) and supported by a Discovery Early Career Researcher Award (DECRA) grant (DE210100157) (awarded to NJ). We especially thank the Barkindji/Paakantji, Ngyiampaa and Mutthi Mutthi Elders for their support. MT offers many thanks to Alison Crowther for first introducing them to the world of phytoliths and offering early feedback on this paper. Thanks is also extended to the two reviewers, Michelle Richards for offering advice on an early draft, and Linda Northdurft for facilitating the use of the Hitachi TM 3030Plus SEM at the School of Earth Science Laboratory at UQ, Brisbane, Australia. German language advice was provided by the editor and Sandra Koenigseder.

Author contributions MT: Conceptualisation, research, formal investigation, analysis, and writing (original draft). AP & NJ: Conceptualisation and supervision. All authors reviewed and edited the text.

Funding Open Access funding enabled and organized by CAUL and its Member Institutions. No funding was received by the authors to assist with the preparation of this manuscript.

Declarations

Conflict of interest The authors have no competing interests to declare that are relevant to the content of this article.

Open Access This article is licensed under a Creative Commons Attribution 4.0 International License, which permits use, sharing, adaptation, distribution and reproduction in any medium or format, as long as you give appropriate credit to the original author(s) and the source, provide a link to the Creative Commons licence, and indicate if changes were made. The images or other third party material in this article are included in the article's Creative Commons licence, unless indicated otherwise in a credit line to the material. If material is not included in the article's Creative Commons licence and your intended use is not permitted by statutory regulation or exceeds the permitted use, you will need to obtain permission directly from the copyright holder. To view a copy of this licence, visit http://creativecommons.org/licenses/by/4.0/.

References

- Albert RM, Berna F, Goldberg P (2012) Insights on Neanderthal fire use at Kebara cave (Israel) through high resolution study of prehistoric combustion features: evidence from phytoliths and thin sections. Quat Int 247:278–293. https://doi.org/10.1016/j.quaint. 2010.10.016
- Alexandre A, Crespin J, Sylvestre F, Sonzogni C, Hilbert DW (2012) The oxygen isotopic composition of phytolith assemblages from tropical rainforest soil tops (Queensland, Australia): validation of a new paleoenvironmental tool. Clim past 8:307–324. https:// doi.org/10.5194/cp-8-307-2012

- Amos GL (1952) Silica in Timbers. CSIRO Bulletin 267. Commonwealth Scientific and Industrial Research Organization (CSIRO), Melbourne
- Baker G (1959a) Opal phytoliths in some Victorian soils and "red rain" residues. Aust J Bot 7:64–87. https://doi.org/10.1071/BT9590064
- Baker G (1959b) A contrast in the opal phytolith assemblages of two Victorian soils. Aust J Bot 7:88–96. https://doi.org/10.1071/ BT9590088
- Baker G (1959c) Fossil opal phytoliths and phytolith nomenclature. Aust J Sci 21:305–306
- Baker G (1960a) Fossil Opal Phytoliths Micropalaeontology 6:79-85
- Baker G (1960b) Phytoliths in some Australian dusts. Proc R Soc Vic 72:21–40
- Baker G (1960c) Hook-shaped opal phytoliths in the epidermal cells of oats. Aust J Bot 8:69–74. https://doi.org/10.1071/BT9600069
- Baker G (1961) Opal phytoliths from sugar cane, San Fernando, Philippine islands. Mem Queensl Mus 14:1–12
- Baker G, Jones LHP, Wardrop ID (1959) Cause of wear in sheep's teeth. Nature 184:1583–1584
- Baker G, Jones LHP, Wardrop ID (1961) Opal phytoliths and mineral particles in the rumen of sheep. Aust J Agric Res 12:462–472. https://doi.org/10.1071/AR9610462
- Baker G, Leeper GW (1958) Phytoliths in Victorian soils. Aust J Sci 21:84
- Ball TB, Brotherson JD, Gardner JS (1993) A typologic and morphometric study of variation in phytoliths from einkhorn wheat (*Triticum monococcum*). Can J Bot 71:1182–1192. https://doi. org/10.1139/b93-139
- Ball TB, Gardner JS, Brotherson JD (1996) Identifying phytoliths produced by the inflorescence bracts of three species of wheat (*Triticum monoccocum* L., *T. dicoccon* Schrank., and *T. aestivum* L.) using computer-assisted image and statistical analysis. J Archaeol Sci 23:619–632. https://doi.org/10.1006/jasc.1996.0058
- Ball TB, Vrydaghs L, Van den Hauwe I, Manwaring J, De Langhe E (2006) Differentiating banana phytoliths: wild and edible *Musa acuminata* and *Musa balbisiana*. J Archaeol Sci 33:1228–1236. https://doi.org/10.1016/j.jas.2005.12.010
- Ball TB, Ehlers R, Standing MD (2009) Review of typologic and morphometric analysis of phytoliths produced by wheat and barley. Breed Sci 59:505–512. https://doi.org/10.1270/jsbbs.59.505
- Ball TB, Chandler-Ezell K, Dickau R et al (2016) Phytoliths as a tool for investigations of agricultural origins and dispersals around the world. J Archaeol Sci 68:32–45. https://doi.org/10.1016/j. jas.2015.08.010
- Ball TB, Gardner JS, Anderson N (1999) Identifying inflorescence phytoliths from selected species of wheat (*Triticum monococcum, T. dicoccon, T. dicoccoides*, and *T. aestivum*) and barley (*Hordeum vulgare* and *H. spontaneum*) (Gramineae). Am J Bot 86:1615–1623. https://doi.org/10.2307/2656798
- Bamber RK, Lanyon JW (1960) Silica deposition in several woods of New South Wales. Tropical Woods 113:48–53
- Barron A, Pritchard J, Denham T (2022) Identifying archaeological parenchyma in three dimensions: Diagnostic assessment of five important food plant species in the Indo-Pacific region. Archaeol Oceania 57:189–213
- Beck W, Clarke A, Head L (eds) (1989) Plants in Australian Archaeology. Archaeology and Material Culture Studies in Anthropology, Tempus 1. Anthropology Museum, University of Queensland, St. Lucia
- Bender B (1978) Gatherer-hunter to farmer: a social perspective. World Archaeol 10:204–222
- Bishop RL, Rands RL, Holley GR (1982) Ceramic Composition Analysis in Archaeological Perspective. In: Schiffer MB (ed) Advances in Archaeological Method and Theory, vol 5. Academic Press, New York, pp 275–330

- Blais H, Markovits R (2019) Introduction: The plant trade from the sixteenth to the twentieth century. Rev D'hist Mod Contemp 66–3:7–23
- Blinnikov MS (2005) Phytoliths in plants and soils of the interior Pacific Northwest, USA. Rev Palaeobot Palynol 135:71–98. https://doi.org/10.1016/j.revpalbo.2005.02.006
- Boettinger JL (1994) Biogenic opal as an indicator of mixing in an Alfisol/Vertisol landscape. In: Ringrose-Voase J, Humphreys GS (eds) Soil Micromorphology: Studies in Management and Genesis. Proceedings of the 9th International Working-Meeting on Soil Micromorphology, Townsville, Australia, July 1992. Developments in Soil Science 22. Elsevier, Amsterdam, pp 17–26
- Bowdery D (1984) Phytoliths: A multitude of shapes. Honours thesis, The Australian National University, Canberra
- Bowdery D (1989) Phytolith analysis: Introduction and applications. In: Beck W, Clarke A, Head L (eds) Plants in Australian. Archaeology Archaeology and Material Culture Studies in Anthropology, Tempus 1. Anthropology Museum, University of Queensland, St. Lucia, pp 161–196
- Bowdery D (1996) Phytolith analysis applied to archaeological sites in the Australian arid zone, PhD thesis, The Australian National University, Canberra
- Bowdery D (1998) Phytolith Analysis Applied to Pleistocene-Holocene Archaeological Sites in the Australian Arid Zone. BAR International Series 695, Hadrian Books, Oxford
- Bowdery D (1999) Phytoliths from tropical sediments: Reports from Southeast Asia and Papua New Guinea. Bulletin of the Indo-Pacific Prehistory Association 18:159–168
- Bowdery D (2007) Phytolith analysis, sheep, diet and fecal material at Ambathala pastoral station (Queensland, Australia). In:
 Madella M, Zurro D (eds) Plants, People and Places: Recent Studies in Phytolith Analysis. Oxbow Books, Oakville, pp 134–150
- Bowdery D (2015) An enigma revisited: identification of palm phytoliths extracted from the 1983 Rapa Nui, Rano Kao2 core. Veget Hist Archaeobot 24:455–466. https://doi.org/10.1007/ s00334-014-0503-x
- Bowdery D, Hart DM, Lentfer C, Wallis LA (2001) A universal phytolith key. In: Meunier JD, Colin F (eds) Phytoliths: Applications in Earth Sciences and Human History. AA Balkema, Lisse, pp 267–278
- Bowler JM (1978) Quaternary climate and tectonics in the evolution of the Riverine Plain, Southeastern Australia. In: Davies JL, Williams MAJ (eds) Landform Evolution in Australasia. Australian National University Press, Canberra, In honour of J. N. Jennings, pp 70–112
- Boyd WE, Pretty GL (1989) Some prospects for archaeological palaeobotany in Australia: An example from South Australia. Aust Archaeol 28:40–52. https://doi.org/10.1080/03122417.1989. 12093190
- Boyd WE, Lynch H, Pretty GL (1991) Phytoliths from Roonka, South Australia: An introductory report. Quaternary Australasia 9:33
- Boyd WE, Lentfer CJ, Torrence R (1998) Phytolith analysis for a wet tropics environment: Methodological issues and implications for the archaeology of Garua island, West New Britain, Papua New Guinea. Palynology 22:213–228. https://doi.org/10.1080/01916 122.1998.9989510
- Brewer R (1955) The occurrence of diatom skeletons and sponge spicules in the soil of New South Wales. Aust J Sci 17:117–119
- Brewer R (1956) Diatom skeletons and sponge spicules in soils. Aust J Sci 18:197–198
- Byrne C, Dotte-Sarout E, Winton V (2013) Charcoals as indicators of ancient tree and fuel strategies: An application of anthracology in the Australian Midwest. Aust Archaeol 77:94–106
- Byrne C, Dotte-Sarout E, van Leeuwen S, McDonald J, Veth P (2021) The dependable deep time *Acacia*: Anthracological analysis from

Australia's oldest Western Desert site. J Archaeol Sci: Rep 40, Part A:103187. https://doi.org/10.1016/j.jasrep.2021.103187

- Carroll DC (1933) Mineralogy of the fine sand fractions of some Australian soils. J R Soc West Aust 18:125–144
- Carter JA (2007) Phytoliths. In: Elias SA (ed) Encyclopedia of Quaternary Science. Elsevier, Amsterdam, pp 2257–2265
- Chapman F, Grayson HJ (1903) On "red rain", with special reference to its occurrence in Victoria, with a note on Melbourne dust. The Victorian Naturalist 20:17–32
- Clark RL, Guppy JC (1988) A transition from mangrove forest to freshwater wetland in the monsoon tropics of Australia. J Biogeogr 15:665–684. https://doi.org/10.2307/2845444
- Clark RL, East TJ, Guppy J, Johnston A, Leaney F, McBride P, Wasson RJ (1992) Late Quaternary stratigraphy of the Magela Plain. In: Wasson RJ (ed) Modern Sedimentation and Late Quaternary Evolution of the Magela Creek Plain. Australian Government Publishing Service, Canberra, pp 28–80
- Clarkson C, Jacobs Z, Marwick B et al (2017) Human occupation of northern Australia by 65,000 years ago. Nature 547:306–310. https://doi.org/10.1038/nature22968
- Clarkson C, Wallis L (2003) The search for El Nino/Southern Oscillation in archaeological sites: recent phytolith analysis at Jugali-Ya rock shelter, Wardaman Country, Australia. In: Hart DM, Wallis LA (eds) Phytoliths and starch research in the Australian-Pacific-Asian regions: the state of the art. Terra Australis 19. Pandanus Books, Canberra, pp 137–152
- Clifford HT, Watson L (1977) Identifying Grasses: Data. University of Queensland Press, St. Lucia, Methods and Illustrations
- Costin AB, Polach HA (1973) Age and significance of slope deposits, Black Mountain, Canberra. Aust J Soil Res 11:13–25
- Cummings LS (1992) Illustrated Phytoliths from Assorted Food Plants. In: Rapp G, Mulholland SC (eds) Phytolith Systematics: Emerging Issues. Springer, New York, pp 175–192
- Cupper ML (2005) Last glacial to Holocene evolution of semi-arid rangelands in southeastern Australia. Holocene 15:541–553
- Darrénougué N, De Deckker P, Fitzsimmons KE, Norman MD, Reed L, van der Kaars S, Fallon S (2009) A Late Pleistocene record of aeolian sedimentation in Blanche Cave, Naracoorte, South Australia. Quat Sci Rev 28:2600–2615
- De Deckker P, van der Kaars S, Haberle S, Hua Q, Stuut J-BW (2021) The pollen record from marine core MD03-2607 from offshore Kangaroo Island spanning the last 125 ka; implications for vegetation changes across the Murray-Darling Basin. Aust J Earth Sci 68:928–951
- De Tombeur F, Cornelis J-T, Laliberté E, Lambers H, Mahy G, Faucon M-P, Turner BL (2021) Impact of ecosystem water balance and soil parent material on silicon dynamics: insights from three long-term chronosequences. Biogeochemistry 156:335–350. https://doi.org/10.1007/s10533-021-00849-w
- Denham T, Grono E (2017) Sediments or soils? Multi-scale geoarchaeological investigations of stratigraphy and early cultivation practices at Kuk Swamp, highlands of Papua New Guinea. J Archaeol Sci 77:160–171. https://doi.org/10.1016/j.jas.2016.07.007
- Denham TP, Haberle SG, Lentfer C et al (2003) Origins of agriculture at Kuk Swamp in the Highlands of New Guinea. Science 301:189–193. https://doi.org/10.1126/science.1085255
- Denham T, Atchison J, Austin J et al (2009) Archaeobotany in Australia and New Guinea: Practice, Potential and Prospects. Aust Archaeol 68:1–10. https://doi.org/10.1080/03122417.2009.11681 884
- Denham T, Barton H, Castillo C et al (2020) The domestication syndrome in vegetatively propagated field crops. Ann Bot 125:581–597
- Denham T, Crowther A, Barron A (2022) Archaeobotanical futures in the Indo-Pacific. Archaeol Oceania 57:155–159. https://doi.org/ 10.1002/arco.5278

- Denham T, Lentfer C, Stuart E, Bickford S, Barr C (2012) Multidisciplinary investigation of 19th century European settlement of the Willunga Plains, South Australia. In: Haberle SG, David B (eds) Peopled landscapes: Archaeological and biogeographic approaches to landscapes. Terra Australis 34, ANU E Press, Canberra, pp 393–412
- Dilkes-Hall IE, O'Connor S, Balme J (2019) People-plant interaction and economic botany over 47,000 years of occupation at Carpenter's Gap 1, south central Kimberley. Aust Archaeol 85:30–47
- Dotte-Sarout E, Carah X, Byrne C (2015) Not just carbon: assessment and prospects for the application of anthracology in Oceania. Archaeol Oceania 50:1–22

Ehrenberg CG (1854) Mikrogeologie. Leopold Voss, Leipzig

- Ehrenberg CG (1841) Über Verbreitung und Einfluß des mikroskopischen Lebens in Süd- und Nordamerika. Monatsber Königl Preuss Akad Wiss Berlin, 139–144
- Fairbairn AS, Florin SA (2022) Archaeological identification of fragmented nuts and fruits from key Asia-Pacific economic tree species using anatomical criteria: Comparative analysis of *Canarium*, *Pandanus* and *Terminalia*. Archaeol Oceania 57:160–188. https://doi.org/10.1002/arco.5273
- Fairbairn AS, Hope GS, Summerhayes GR (2006) Pleistocene occupation of New Guinea's highland and subalpine environments. World Archaeol 38:371–386. https://doi.org/10.1080/00438 240600813293
- Fenwick RSH, Lentfer CJ, Weisler MI (2011) Palm reading: a pilot study to discriminate phytoliths of four Arecaceae (Palmae) taxa. J Archaeol Sci 38:2190–2199. https://doi.org/10.1016/j. jas.2011.03.016
- Field JH, Kealhofer L, Cosgrove R, Coster ACF (2016) Humanenvironment dynamics during the Holocene in the Australian Wet Tropics of NE Queensland: A starch and phytolith study. J Anthropol Archaeol 44:216–234. https://doi.org/10.1016/j. jaa.2016.07.007
- Field J, Fullagar R (1997) Grinding and pounding stones from Cuddie Springs and Jinmium. In: Fullagar R (ed) A Closer Look: Recent Australian Studies of Stone Tools. Sydney University Archaeological Methods Series 6. University of Sydney, Camperdown, pp 95–108
- Field JH, Dodson JR, Prosser IP (2002) A Late Pleistocene vegetation history from the Australian semi-arid zone. Quat Sci Rev 21:1023–1037
- Florin SA, Fairbairn AS, Nango M et al (2020) The first Australian plant foods at Madjedbebe, 65000–53000 years ago. Nat Commun 11:924. https://doi.org/10.1038/s41467-020-14723-0
- Florin SA, Roberts P, Marwick B et al (2021) Pandanus nutshell generates a palaeoprecipitation record for human occupation at Madjedbebe, northern Australia. Nat Ecol Evol 5:295–303
- Florin SA, Fairbairn AS, Nango M et al (2022) 65,000 years of changing plant food and landscape use at Madjedbebe, Mirarr country, northern Australia. Quat Sci Rev 284:1–16. https:// doi.org/10.1016/j.quascirev.2022.107498
- Fujiwara H, Jones R, Brockwell S (1985) Plant opals (phytoliths) in Kakadu archaeological sites: a preliminary report. In: Jones R (ed) Archaeological Research in Kakadu National Park. Australian National Parks and Wildlife Service, Special Publication 13. Australian National Parks and Wildlife Service, Canberra, pp 155–164
- Fullagar RLK (1991) The role of silica in polish formation. J Archaeol Sci 18:1–24. https://doi.org/10.1016/0305-4403(91) 90076-2
- Fullagar R, David B (1997) Investigating changing attitudes towards an Australian Aboriginal Dreaming mountain: over >37,000 years of occupation via residue and use wear analyses of stone artefacts. Cambridge Archaeol J 7:139–144

- Fullagar R, Field J (1997) Pleistocene seed grinding implements from the Australian arid zone. Antiquity 71:300–307
- Fullagar R, Wallis LA (2012) Usewear and phytoliths on bedrock grinding patches, Pilbara, north-western Australia. The Artefact 35:75–87
- Fullagar R, Field J, Denham T, Lentfer C (2006) Early and mid Holocene tool-use and processing of taro (*Colocasia esculenta*), yam (*Dioscorea* sp.) and other plants at Kuk Swamp in the highlands of Papua New Guinea. J Archaeol Sci 33:595–614. https://doi. org/10.1016/j.jas.2005.07.020
- Fullagar R, Field J, Kealhofer L (2008) Grinding stones and seeds of change: starch and phytoliths as evidence of plant food processing. In: Rowan YM, Ebling JR (eds) New Approaches to Old Stones: recent studies to ground stone artifacts. Equinox Press, London, pp 159–172
- Fullagar R (1986) Use-wear and residues on stone tools: functional analysis and its application to two southeastern Australian archaeological assemblages. PhD thesis, LaTrobe University, Melbourne
- Fullagar R (1993) Taphonomy and tool use: A role for phytoliths in use-wear and residue analysis. In: Fankhauser BL, Bird JR (eds) Archaeometry: Current Australasian Research. Occasional Papers in Prehistory 22. The Australian National University, Canberra, pp 21–27
- Fuller DQ, Denham T, Arroyo-Kalin M et al (2014) Convergent evolution and parallelism in plant domestication revealed by an expanding archaeological record. Proc Natl Acad Sci USA 111:6147–6152
- Gallego L, Distel RA (2004) Phytolith assemblages in grasses native to central Argentina. Ann Bot 94(6):865–874. https://doi.org/10. 1093/aob/mch214
- Gill ED, Segnit ER (1976) Memorial of George Baker; October 10, 1908-August 29, 1975. Am Min 61:519–522
- Goldberg P, Miller CE, Schiegl S, Ligouis B, Berna F, Conard NJ, Wadley L (2009) Bedding, hearths, and site maintenance in the Middle Stone Age of Sibudu Cave, KwaZulu-Natal, South Africa. Archaeol Anthropol Sci 1:95–122
- Golson J (1991) Bulmer Phase II: early agriculture in the New Guinea Highlands. In: Pawley A (ed) Man and a Half: Essays in Pacific Anthropology and Ethnobiology in Honour of Ralph Bulmer. The Polynesian Society, Auckland, pp 484–491
- Golson J, Hughes PJ (1980) The appearance of plant and animal domestication in New Guinea. J Soc Océanistes 36:294–303
- Golson J, Denham T, Hughes P, Swadling P, Muke J (eds) (2017) Ten thousand years of cultivation at Kuk Swamp in the Highlands of Papua New Guinea. Terra Australis 46. ANU E Press, Canberra
- Gott B (1983) Murnong Microseris scapigera: A study of a staple food of Victorian Aborigines. Aust Aborig Stud 2:2–18
- Haberle SG, Lentfer C, O'Donnell S, Denham T (2012) The palaeoenvironments of Kuk Swamp from the beginnings of agriculture in the highlands of Papua New Guinea. Quat Int 249:129–139. https://doi.org/10.1016/j.quaint.2011.07.048
- Handreck KA, Jones LHP (1967) Uptake of monosilicic acid by *Trifolium incaratum* (L). Aust J Biol Sci 20:483–485. https://doi.org/ 10.1071/BI9670483
- Handreck KA, Jones LHP (1968) Studies of silica in the oat plant, IV: Silica content of plant parts in relation to stage of growth, supply of silica and transpiration. Plant Soil 29:449–459. https://doi.org/ 10.1007/BF01348976
- Harris DR, Hillman GC (eds) (1989). Routledge, Abingdon, Oxfordshire
- Hart DM (1988a) A safe method for the extraction of plant opal from sediments. Search 19:293–294
- Hart DM (1988b) The plant opal content in the vegetation and sediment of a swamp at Oxford Falls, New South Wales, Australia. Aust J Bot 36:159–170. https://doi.org/10.1071/BT9880159

Hart DM (1990) Occurrence of the 'Cyperaceae-type' phytolith in dicotyledons. Aust Syst Bot 3:745–750. https://doi.org/10.1071/ SB9900745

- Hart TC (2016) Issues and direction in phytolith analysis. J Archaeol Sci 68:24–31
- Hart DM, Humphreys GS (1997) The mobility of phytoliths in soils: Pedological considerations. In: Pinilla A, Juan-Tresserras J, Machado MJ (eds) The State-Of-The-Art of Phytoliths in Soils and Plants. First European Meeting on Phytolith Research. Centro De Ciencias Medioambientales (CSIC) Monografias 4. CSIC, Madrid, pp 93–100
- Hart DM (1992) A field appraisal of the role of plant opal in the Australian environment. PhD thesis, Macquarie University, Sydney
- Hart DM (1997) Phytoliths and fire in the Sydney Basin, New South Wales, Australia. In: Pinilla A, Juan-Tresserras J, Machado MJ (eds) The State-Of-The-Art of Phytoliths in Soils and Plants. First European Meeting on Phytolith Research. Centro de Ciencias Medioambientales (CSIC) Monografias 4. CSIC, Madrid, pp 101–110
- Hart DM (2001) Elements occluded within phytoliths. In: Meunier JD, Colin F (eds) Phytoliths: Applications in Earth Sciences and Human History. AA Balkema, Lisse, pp 313–317
- Hart DM (2003) The influence of soil fauna on phytolith distribution in an Australian soil. In: Hart DM, Wallis LA (eds) Phytoliths and starch research in the Australian-Pacific-Asian regions: the state of the art. Terra Australis 19. Pandanus Books, Canberra, pp 83–92
- Hather JG (1991) The identification of charred archaeological remains of vegetative parenchymous tissue. J Archaeol Sci 18:661–675
- Hather JG (1994) Tropical archaeobotany: Applications and new developments. Routledge, London
- Hather JG (2000) Archaeological Parenchyma. Routledge, New York Hayes EH, Fullagar R, Field JH et al (2022) 65,000-years of continuous
- grinding stone use at Madjedbebe. Northern Australia Sci Rep 12:11747. https://doi.org/10.1038/s41598-022-15174-x
- Hayes EH, Field JH, Coster ACF et al (2021) Holocene grinding stones at Madjedbebe reveal the processing of starchy plant taxa and animal tissue. J Archaeol Sci Rep 35:102754. https://doi.org/10. 1016/j.jasrep.2020.102754
- Hely FC, Hallsworth EG (1947) The nutritive value of some north Australian grasses. J Aust Inst Agric Sci 13:71–74
- Hodson MJ (2016) The development of phytoliths in plants and its influence on their chemistry and isotopic composition. Implications for palaeoecology and archaeology. J Archaeol Sci 68:62– 69. https://doi.org/10.1016/j.jas.2015.09.002
- Hodson MJ, Sangster AG (2002) X-ray microanalytical studies of mineral localization in the needles of white pine (*Pinus strobus* L.). Ann Bot 89:367–374. https://doi.org/10.1093/aob/mcf052
- Hodson MJ, Sangster AG, Parry DW (1985) An ultrastructural Study on the Developmental Phases and Silicification of the Glumes of *Phalaris canariensis* L. Ann Bot 55:649–665
- Hodson MJ, Parker AG, Leng MJ, Sloane HJ (2008) Silicon, oxygen and carbon isotope composition of wheat (*Triticum aestivum* L.) phytoliths: implications for palaeoecology and archaeology. J Quat Sci 23:331–339. https://doi.org/10.1002/jqs.1176
- Hopps HC, Carlisle EM, McKeague JA, Siever R, van Soest PJ (1977) Silicon. In: US National Committee for Geochemistry (ed) Geochemistry and the Environment, Vol II: The relation of other selected trace elements to health and disease. National Academy of Sciences, Washington, DC, pp 54–72
- Horrocks M, Nunn PD (2007) Evidence for introduced taro (*Colocasia esculenta*) and lesser yam (*Dioscorea esculenta*) in Lapita-era (c. 3050–2500 cal. yr BP) deposits from Bourewa, southwest Viti Levu Island. Fiji J Archaeol Sci 34:739–748. https://doi.org/10. 1016/j.jas.2006.07.011

- Horrocks M, Bulmer S, Gardner RO (2008) Plant microfossils in prehistoric archaeological deposits from Yuku rock shelter, Western Highlands, Papua New Guinea. J Archaeol Sci 35:290–301. https://doi.org/10.1016/j.jas.2007.03.005
- Horrocks M, Nieuwoudt MK, Kinaston R, Buckley H, Bedford S (2014) Microfossil and Fourier Transform InfraRed analyses of Lapita and post-Lapita human dental calculus from Vanuatu, Southwest Pacific. J R Soc NZ 44:17–33. https://doi.org/10.1080/ 03036758.2013.842177
- Horrocks M, Baisden T, Flenley J et al (2017) Pollen, phytolith and starch analyses of dryland soils from Easter Island (Rapa Nui) show widespread vegetation clearance and Polynesian-introduced crops. Palynology 41:339–350. https://doi.org/10.1080/01916 122.2016.1204566
- Horrocks M, Rechtman RB (2009) Sweet potato (*Ipomoea batatas*) and banana (*Musa* sp.) microfossils in deposits from the Kona Field System, Island of Hawaii. J Archaeol Sci 36:1115–1126. https://doi.org/10.1016/j.jas.2008.12.014
- Horrocks M, Deng Y, Ogden J, Sutton DG (2000) A reconstruction of the history of a Holocene sand dune on Great Barrier Island, Northern New Zealand, using pollen and phytolith analyses. J Biogeogr 27:1269–1277. https://doi.org/10.1046/j.1365-2699. 2000.00508.x
- Humphreys GS, Hart DM, Simmons N, Field RJ (2003) Phytoliths as indicators of processes in soils. In: Hart DM, Wallis LA (eds) Phytoliths and starch research in the Australian-Pacific-Asian regions: the state of the art. Terra Australis 19. Pandanus Books, Canberra, pp 93–104
- ICPT (International Committee for Phytolith Taxonomy) (2005) International Code for Phytolith Nomenclature 1.0. Ann Bot 96:253–260. https://doi.org/10.1093/aob/mci172
- ICPT (International Committee for Phytolith Taxonomy) (2019) International Code for Phytolith Nomenclature (ICPN) 2.0. Ann Bot 124:189–199. https://doi.org/10.1093/aob/mcz064
- Iriarte J (2003) Assessing the feasibility of identifying maize through the analysis of cross-shaped size and three-dimensional morphology of phytoliths in the grasslands of southeastern South America. J Archaeol Sci 30:1085–1094. https://doi.org/10. 1016/S0305-4403(02)00164-4
- Jones R (1999) Dating the Human Colonization of Australia: Radiocarbon and Luminescence Revolutions. Proc Br Acad 99:37–65
- Jones RL, Beavers AH (1963) Some mineralogical and chemical properties of plant opal. Soil Sci 96:375–379
- Jones LHP, Handreck KA (1963) Effects of iron and aluminium oxides on silica in solution in soils. Nature 198:852–853. https://doi.org/10.1038/198852a0
- Jones LHP, Handreck KA (1965a) Studies of silica in the oat plant, Vol 3: Uptake of silica from soils by the plant. Plant Soil 13:79–96. https://doi.org/10.1007/BF01349120
- Jones LHP, Handreck KA (1965b) The relation between the silica content of the diet and the excretion of silica by sheep. J Agric Sci 65:129–134. https://doi.org/10.1017/S0021859600085439
- Jones LHP, Handreck KA (1967) Silica in soils, plants and animals. Adv Agron 19:107–149. https://doi.org/10.1016/S0065-2113(08)60734-8
- Jones LHP, Handreck KA (1969) Uptake of silica by *Trifolium incarnatum* in relation to the concentration in the external solution and to transpiration. Plant Soil 30:71–80. https://doi.org/10. 1007/BF01885262
- Jones LHP, Milne AA (1963) Studies of silica in the oat plant, Vol 1: Chemical and physical properties of the silica. Plant Soil 18:207–220. https://doi.org/10.1007/BF01347875
- Jones LHP, Milne AA, Wadham SM (1963) Studies of silica in the oat plant, Vol 2: Distribution of the silica in the plant. Plant Soil 18:358–371

- Jones LHP, Milne AA, Sanders JV (1966) Tabashir: An opal of plant origin. Science 151:464–466. https://doi.org/10.1126/science. 151.3709.464
- Kahn JG, Horrocks M, Nieuwoudt MK (2014) Agriculture, Domestic Production, and Site Function: Microfossil Analyses and Late Prehistoric Landscapes of the Society Islands. Econ Bot 68:246–263. https://doi.org/10.1007/s12231-014-9274-7
- Kamminga J (1977) A functional study of use-polished elouera. In: Wright RVS (ed) Stone Tools as Cultural Markers: change, evolution and complexity. Humanities, New Jersey, pp 205–212
- Kamminga J (1979) The nature of use polish and abrasive smoothing on stone tools. In: Hayden B (ed) Lithic Use-Wear Analysis. Academic Press, London, pp 143–157
- Kamminga J (1971) Microscopic and experimental studies of Australian Aboriginal stone tools. Honours thesis, University of Sydney, Camperdown
- Kamminga J (1978) Journey into the microcosms. PhD thesis, The Australian National University, Canberra
- Kaplan L, Smith MB, Sneddon LA (1992) Cereal Grain Phytoliths of Southwest Asia and Europe. In: Rapp G, Mulholland SC (eds) Phytolith Systematics: Emerging Issues. Springer, New York, pp 149–174
- Kealhofer L, Piperno DR (1994) Early Agriculture in Southeast Asia: Phytolith Evidence from the Bang Pakong Valley. Thailand Antiquity 68(260):564–572. https://doi.org/10.1017/S0003 598X00047050
- Kealhofer L, Torrence R, Fullagar R (1999) Integrating phytoliths within use-wear/residue studies of stone tools. J Archaeol Sci 26:527–546. https://doi.org/10.1006/jasc.1998.0332
- Kealhofer L, Piperno DR (1998) Opal Phytoliths in Southeast Asian Flora. Smithsonian Contributions to Botany 88. Smithsonian Institution Press, Washington, DC
- Kondo R, Childs CW, Atkinson IAE (1994) Opal Phytoliths of New Zealand. Manaaki Whenua Press, Lincoln
- Krull ES, Bestland EA, Skjemstad JO, Parr JF (2006) Geochemistry (δ¹³C, δ¹⁵N, ¹³C NMR) and residence times (¹⁴C and OSL) of soil organic matter from red-brown earths of South Australia: Implications for soil genesis. Geoderma 132:344–360. https:// doi.org/10.1016/j.geoderma.2005.06.001
- Le Moyne C, Fuller DQ, Crowther A (2023a) Microbotanical signatures of *kreb*: differentiating inflorescence phytoliths from northern African wild grasses. Veget Hist Archaeobot 32:49–63. https://doi.org/10.1007/s00334-022-00880-3
- Leeper GW (1955) Diatom skeletons and sponge spicules in soils. Aust J Sci 18:59–60
- Leeper GW, Nicholls A, Wadham SM (1936) Soil and pasture studies in the Mt Gellibrand area, western district of Victoria. Proc R Soc Vic 49:77–138
- Leng MJ, Swann GEA, Hodson MJ, Tyler JJ, Patwardhan SV, Sloane HJ (2009) The potential use of silicon isotope composition of biogenic silica as a proxy for environmental change. SILICON 1:65–77. https://doi.org/10.1007/s12633-009-9014-2
- Lentfer CJ (2009) Tracing Domestication and Cultivation of Bananas from Phytoliths: An update from Papua New Guinea. Ethnobot Res Appl 7:247–270
- Lentfer CJ, Boyd WE (1998) A Comparison of Three Methods for the Extraction of Phytoliths from Sediments. J Archaeol Sci 25:1159–1183. https://doi.org/10.1006/jasc.1998.0286
- Lentfer CJ, Boyd WE (1999) An Assessment of Techniques for the Deflocculation and Removal of Clays from Sediments Used in Phytolith Analysis. J Archaeol Sci 26:31–44. https://doi.org/10. 1006/jasc.1998.0304
- Lentfer CJ, Boyd WE (2000) Simultaneous extraction of phytoliths, pollen and spores from sediments. J Archaeol Sci 27:363–372. https://doi.org/10.1006/jasc.1998.0374

- Lentfer CJ, Boyd WE, Gojak D (1997) Hope farm windmill: phytolith analysis of cereals in early colonial Australia. J Archaeol Sci 24:841–856. https://doi.org/10.1006/jasc.1996.0164
- Lentfer CJ, Cotter MM, Boyd WE (2003) Particle settling times for gravity sedimentation and centrifugation: a practical guide for palynologists. J Archaeol Sci 30:149–168. https://doi.org/10. 1006/jasc.2001.0786
- Lentfer CJ, Felgate MW, Mills RA, Specht J (2013) Human History and Palaeoenvironmental Change at Site 17, Freshwater Beach, Lizard Island, Northeast Queensland, Australia. Qld Archaeol Res 16:141–164
- Lentfer CJ, Crowther A, Green RC (2021) The question of Early Lapita settlements in Remote Oceania and reliance on horticulture revisited: new evidence from plant microfossil studies at Reef/ Santa Cruz, south-east Solomon Islands. Tech Rep Australian Museum 34:87–106. https://doi.org/10.3853/j.1835-4211.34. 2021.1745
- Lentfer C, Denham T (2017) The Archaeobotany of Kuk. In: Golson J, Denham T, Hughes P, Swadling P, Muke J (eds) Ten Thousand Years of Cultivation at Kuk Swamp in the Highlands of Papua New Guinea. Terra Australis 46. ANU Press, Canberra, pp 163–184
- Lentfer CJ, Green RC (2004) Phytoliths and the evidence for banana cultivation at the Lapita Reber-Rakival site on Watom island, Papua New Guinea. In: Attenbrow V, Fullagar R (eds) A Pacific Odyssey: Archaeology and Anthropology in the Western Pacific: Papers in Honour of Jim Specht. Records of the Australian Museum, Supplement 29. The Australian Museum, Sydney, pp 75–88
- Lentfer CJ (1997) Extraction of phytoliths and other palynomorphs from sediments. Masters thesis, Southern Cross University, East Lismore
- Lentfer C (2003) Plants, People and Landscapes in Prehistoric Papua New Guinea: A Compendium of Phytolith (and Starch) Analyses. PhD thesis, Southern Cross University, Lismore
- Lewis T, Denham T, Golson J (2016) A renewed archaeological and archaeobotanical assessment of house sites at Kuk Swamp in the highlands of Papua New Guinea. Archaeol Oceania 51(Suppl 1):91–103
- Locker S, Martini E (1986) Phytoliths from the Southwest Pacific, Site 591. In: Kennett JP, van der Borch CC et al (eds) Initial Reports of the Deep Sea Drilling Project 90. U.S. Government Printing Office, Washington, DC, pp 1079–1083
- Lourandos H, Ross A (1994) The Great 'Intensification Debate': Its History and Place in Australian Archaeology. Aust Archaeol 39:54–63
- Lowe KM, Mentzer SM, Wallis LA, Shulmeister J (2018) A multiproxy study of anthropogenic sedimentation and human occupation of Gledswood Shelter 1: exploring an interior sandstone rockshelter in Northern Australia. Archaeol Anthropol Sci 10:279–304
- Loy TH (1990) Getting blood from a stone. Aust Nat Hist 23:470-476
- Loy TH, Spriggs M, Wickler S (1992) Direct evidence for human use of plants 28,000 years ago: starch residues on stone artifacts from the northern Solomon Islands. Antiquity 66(253):898–912
- Lu H, Zhang J, Wu N, Liu K-b, Xu D, Li Q (2009) Phytoliths Analysis for the Discrimination of Foxtail Millet (*Setaria italica*) and Common Millet (*Panicum miliaceum*). PLoS ONE. https://doi. org/10.1371/journal.pone.0004448
- Mackenzie L, Moss P, Ulm S (2020) A late-Holocene record of coastal wetland development and fire regimes in tropical northern Australia. Holocene 30:1379–1390. https://doi.org/10.1177/09596 83620932970
- Madella M, Zurro D (eds) (2007). Oxbow Books, Oakville

- McConnell K (1998) The prehistoric use of Chenopodiaceae in Australia: Evidence from Carpenter's Gap shelter 1 in the Kimberley, Australia. Veget Hist Archaeobot 7:179–188
- McConnell K, O'Connor S (1997) 40,000 year record of food plants in the Southern Kimberley Ranges, Western Australia. Aust Archaeol 45:20–31

McKeague JA, Cline MG (1963) Silica in Soils Adv Agron 15:339-396

- McKenzie GM (1997) The late Quaternary vegetation history of the southcentral highlands of Victoria, Australia. 1: Sites above 900 m. Aust J Ecol 22:19–36
- Mooney DE, Martín-Seijo M (2021) Editorial: Archaeobotany in the Wider Landscape. Environ Archaeol 26(Suppl):115–121
- Moravek S, Luly J, Grindrod J, Fairfax R (2012) The origin of grassy balds in the Bunya Mountains, southeastern Queensland, Australia. Holocene 23:305–315. https://doi.org/10.1177/09596 83612460792
- Le Moyne C, Crowther A (2021) Effects of chemical pre-treatments on modified starch granules: Recommendations for dental calculus decalcification for ancient starch research. J Archaeol Sci Rep 35:102762. https://doi.org/10.1016/j.jasrep.2020.102762
- Le Moyne C, Roberts P, Hua Q et al (2023b) Ecological flexibility and adaptation to past climate change in the Middle Nile Valley: A multiproxy investigation of dietary shifts between the Neolithic and Kerma periods at Kadruka 1 and Kadruka 21. PLoS ONE 18(2): e0280347. https://doi.org/10.1371/journal. pone.0280347
- Netolitzky F (1900) Mikroskopische Untersuchung gänzlich verkohlter vorgeschichtlicher Nahrungsmittel aus Tirol. Zeitschrift Für Untersuchung Der Nahrungs- Und Genußmittel Sowie Der Gebrauchsgegenstände 3:401–407
- Netolitzky F (1929) Die Kieselkörper. Linsbauer's Handbuch der Pflanzenanatomie 3/la. Lfg 25:1–19
- Netolitzky F (1914) Die Hirse aus Antiken Funden. Sitzungsberichte der Kaiserlichen Akadamie für Wissenschaften. Mathematisch-Naturwissenschaftliche Klasse 123:725–759
- Nicholls A (1939) Technical note: Some applications of mineralogy to soil studies. J Aust Inst Agric Sci 5:218–221
- Norton BE (1966) Occurrence of silica in *Lepidosperma limcola* Wakefield. Aust J Sci 29:371–372
- Oosov NI (1943) Pedology Acad Sci USSR 30:9-10
- Out WA, Madella M (2016) Morphometric distinction between bilobate phytoliths from *Panicum miliaceum* and *Setaria italica* leaves. Archaeol Anthropol Sci 8:505–521. https://doi.org/10. 1007/s12520-015-0235-6
- Parker AG, Eckersley L, Smith MM et al (2004) Holocene vegetation dynamics in the northeastern Rub' al-Khali desert, Arabian Peninsula: a phytolith, pollen and carbon isotope study. J Quat Sci 19:665–676
- Parr JF (2002) A comparison of heavy liquid floatation and microwave digestion techniques for the extraction of fossil phytoliths from sediments. Rev Palaeobot Palynol 120:315–336. https:// doi.org/10.1016/S0034-6667(01)00138-5
- Parr JF (2004) Morphometric and visual fossil phytolith identification using a regionally specific digital database. Phytolitharian Newsletter 16:2–10
- Parr JF (2006) Effect of fire on phytolith coloration. Geoarchaeology 21:171–185. https://doi.org/10.1002/gea.20102
- Parr JF, Carter M (2003) Phytolith and starch analysis of sediment samples from two archaeological sites on Dauar Island, Torres Strait, northeastern Australia. Veget Hist Archaeobot 12:131– 141. https://doi.org/10.1007/s00334-003-0014-7
- Parr JF, Sullivan LA (2005) Soil carbon sequestration in phytoliths. Soil Biol Biochem 37:117–124. https://doi.org/10.1016/j.soilb io.2004.06.013
- Parr JF, Sullivan LA (2011) Phytolith occluded carbon and silica variability in wheat cultivars. Plant Soil 342:165–171

- Parr JF, Sullivan LA (2014) Comparison of two methods for the isolation of phytolith occluded carbon from plant material. Plant Soil 374:45–53. https://doi.org/10.1007/s11104-013-1847-1
- Parr J, Watson L (2007) Morphological characteristics observed in the leaf phytoliths of selected Gymnosperms of eastern Australia. In: Madella M, Zurro D (eds) Plants, People and Places: Recent Studies in Phytolith Analysis. Oxbow Books, Oakville, pp 73–78
- Parr JF, Dolic V, Lancaster G, Boyd WE (2001a) A microwave digestion method for the extraction of phytoliths from herbarium specimens. Rev Palaeobot Palynol 116:203–212. https://doi.org/10. 1016/S0034-6667(01)00089-6
- Parr JF, Lentfer CJ, Boyd WE (2001b) A comparative analysis of wet and dry ashing techniques for the extraction of phytoliths from plant material. J Archaeol Sci 28:875–886. https://doi.org/10. 1006/jasc.2000.0623
- Parr J, Sullivan L, Quirk R (2009) Sugarcane phytoliths: Encapsulation and sequestration of a long-lived carbon fraction. Sugar Tech 11:17–21. https://doi.org/10.1007/s12355-009-0003-y
- Parr J, Sullivan L, Chen B, Ye G, Zheng W (2010) Carbon biosequestration within the phytoliths of economic bamboo species. Glob Chang Biol 16:2661–2667. https://doi.org/10. 1111/j.1365-2486.2009.02118.x
- Parr JF, Farrugia K (2003) Waste reduction and value adding during fossil phytolith extraction and palaeoenvironmental analysis of volcanic sediments and tephra using microwave digestion and ICP/MS. In: Hart DM, Wallis LA (eds) Phytoliths and starch research in the Australian-Pacific-Asian regions: the state of the art. Terra Australis 19. Pandanus Books, Canberra, pp 19–30
- Parry DW, Smithson F (1958a) Silicification of bulliform cells in grasses. Nature 181:1549–1550. https://doi.org/10.1038/18115 49b0
- Parry DW, Smithson F (1958b) Silicification of branched cells in the leaves of *Nordus stricta* L. Nature 182:1460–1461. https://doi. org/10.1038/1821460b0
- Pearsall DM (1978) Phytolith analysis of archaeological soils: evidence for maize cultivation formative ecuador. Science 199:177–178. https://doi.org/10.1126/science.199.4325.177
- Pearsall DM (1982) Phytolith analysis: applications of a new paleoethnobotanical technique in archaeology. Am Anthropol 84:862–871
- Pearsall DM (1989) Paleoethnobotany: A handbook of procedures. Academic Press, San Diego
- Pearsall DM (1995) "Doing" Paleoethnobotany in the Tropical Lowlands: Adaptations and Innovation in Methodology. In: Stahl PW (ed) Archaeology in the Lowland American Tropics: Current Analytical Methods and Applications. Cambridge University Press, Cambridge, pp 113–129
- Perrier X, De Langhe E, Donohue M et al (2011) Multidisplinary perspectives on banana (Musa spp.) domestication. Proc Natl Acad Sci USA 108:11,311-11,318. https://doi.org/10.1073/pnas.11020 01108
- Perry CC (1989) Chemical studies of biogenic silica. In: Mann S, Webb J, Williams RJP (eds) Biomineralization: Chemical and Biochemical Perspectives. VCH Publishers, New York, pp 223–256
- Piperno DR (1984) A comparison and differentiation of phytoliths from maize and wild grasses: use of morphological criteria. Am Antiqu 49:361–383. https://doi.org/10.2307/280024
- Piperno DR (1985a) Phytolith taphonomy and distributions in archaeological sediments from Panama. J Archaeol Sci 12:247–267. https://doi.org/10.1016/0305-4403(85)90032-9
- Piperno DR (1985b) Phytolith analysis and tropical paleo-ecology: production and taxonomic significance of siliceous forms in new world plant domesticates and wild species. Rev Palaeobot Palynol 45:185–228. https://doi.org/10.1016/0034-6667(85) 90002-8

- Piperno DR (1985c) Phytolithic analysis of geological sediments from Panama. Antiquity 59(225):13–19. https://doi.org/10.1017/ S0003598X00056520
- Piperno DR (1988) Phytolith Analysis: an Archaeological and Geological Perspective. Academic Press, San Diego
- Piperno DR (1989) The occurrence of phytoliths in the reproductive structures of selected tropical angiosperms and their significance in tropical paleoecology, paleoethnobotany and systematics. Rev Palaeobot Palynol 61:147–173. https://doi.org/10.1016/0034-6667(89)90067-5
- Piperno DR (2006) Phytoliths: A Comprehensive Guide for Archaeologists and Palaeoecologists. AltaMira Press, New York
- Piperno DR (2016) Phytolith radiocarbon dating in archaeological and paleoecological research: a case study of phytoliths from modern Neotropical plants and a review of the previous dating evidence. J Archaeol Sci 68:54–61. https://doi.org/10.1016/j.jas.2015.06.002
- Piperno DR, Clary KH, Cooke RG, Ranere AJ, Weiland D (1985) Preceramic maize in central panama: phytolith and pollen evidence. Am Anthropol 87:871–878. https://doi.org/10.1525/aa. 1985.87.4.02a00090
- Portillo M, Ball T, Manwaring J (2006) Morphometric Analysis of Inflorescence Phytoliths Produced by Avena Sativa L. and Avena Strigosa Schreb. Econ Bot 60:121–129
- Pritchard J, Lewis T, Beeching L, Denham T (2019) An assessment of microCT technology for the investigation of charred archaeological parenchyma from house sites at Kuk Swamp, Papua New Guinea. Archaeol Anthropol Sci 11:1927-1938. https://doi.org/ 10.1007/s12520-018-0648-0
- Rosen AM (1992) Preliminary identification of silica skeletons from Near Eastern archaeological sites: an anatomical approach. In: Rapp G, Mulholland SC (eds) Phytolith Systematics: Emerging Issues. Springer, New York, pp 129–147
- Rosen AM, Weiner S (1994) Identifying ancient irrigation: a new method using opaline phytoliths from emmer wheat. J Archaeol Sci 21:125–132. https://doi.org/10.1006/jasc.1994.1013
- Rovner I (1971) Potential of opal phytoliths for use in palaeoecological reconstruction. Quat Res 1:343–359. https://doi.org/10.1016/ 0033-5894(71)90070-6
- Rovner I (1983) Plant Opal Phytolith Analysis: Major Advances in Archaeobotanical Research. Adv Archaeol Method Theory 6:225–266
- Sangster AG, Hodson MJ, Tubb HJ (2001) Silicon deposition in higher plants. In: Datnoff LE, Snyder GH, Korndörfer GH (eds) Studies in Plant Science. Elsevier, Amsterdam, vol. 8, pp 85–113
- Schellenberg HC (1908) Wheat and barley from the North Kurgan, Anau. In: Pumpelly R (eds) Explorations in Turkestan expedition of 1904: prehistoric civilizations of Anau, origins, growth, and influence of environment. Carnegie Institution of Washington publication 73. Carnegie Institution of Washington, Washington, DC, pp 471–473
- Scurfield G, Anderson CA, Segnit ER (1974) Silica in woody stems. Aust J Bot 22:211–229
- Shakoor SA, Bhat MA (2014) Phytoliths as emerging taxonomic tools for identification of plants: an overview. J Bot 2014:318163. https://doi.org/10.1155/2014/318163
- Shillito L-M (2011) Simultaneous thin section and phytolith observations of finely stratified deposits from Neolithic Çatalhöyük, Turkey: implications for paleoeconomy and Early Holocene paleoenvironment. J Quat Sci 26:576–588
- Shillito L-M (2013) Grains of truth or transparent blindfolds? A review of current debates in archaeological phytolith analysis. Veget Hist Archaeobot 22:71–82
- Siever R, Scott RA (1963) Organic geochemistry of silica. In: Breger IA (ed) Organic Geochemistry. Pergamon Press, Oxford, pp 579–595

- Simons NA, Hart DM, Humphreys GS (2000) Phytolith Depth Functions in a Podzol and a Texture Contrast Soil, Sydney. In: Adams JA, Metherell AK (eds) Soil 2000: New Horizons for a New Century. Australian and New Zealand Second Joint Soils Conference. New Zealand Society of Soil Science, Lincoln, pp 193–194
- Simons NA (1998) Interpreting phytolith depth functions in relation to the processes of pervection and bioturbation. Honours thesis, Macquarie University, Sydney
- Smithson F (1956) Silica particles in some British soils. Eur J Soil Sci 7:122–129. https://doi.org/10.1111/j.1365-2389.1956.tb00868.x
- Smithson F (1958) Grass opal in British soils. Eur J Soil Sci 9:148– 154. https://doi.org/10.1111/j.1365-2389.1958.tb01907.x
- Stace HCT, Hubble GD, Brewer R, Northcote KH, Sleeman JR, Mulchahy MJ, Hallsworth EC (1968) A Handbook of Australian Soils. Rellim Technical Publications, Glenside
- Struve GA (1835) De silica in Plantis Nonnullis. Dissertation, University of Berlin, Berlin
- Taffs KH, Logan B, Parr JF, Jacobsen GE (2010) The evolution of a coastal peatland at Byron Bay, Australia: multi-proxy evidence from the microfossil record. In: Haberle S, Stevenson J, Prebble M (eds) Altered Ecologies: Fire, climate and human influence on terrestrial landscapes. Terra Australis 32. ANU E Press, Canberra, pp 429–442
- Thomas I, Enright NJ, Kenyon CE (2001) The Holocene history of mediterranean-type plant communities, Little Desert National Park, Victoria, Australia. Holocene 11:691–697
- Thorn VC (2004a) Phytolith evidence for C4-dominated grassland since the early Holocene at Long Pocket, northeast Queensland, Australia. Quat Res 61:168–180. https://doi.org/10. 1016/j.yqres.2003.12.002
- Thorn VC (2004c) Phytoliths from subantarctic Campbell Island: plant production and soil surface spectra. Rev Palaeobot Palynol 132:37–59. https://doi.org/10.1016/j.revpalbo.2004. 04.003
- Thorn VC (2006) Vegetation reconstruction from soil phytoliths, Tongariro National Park, New Zealand. New Zealand J Bot 44:397– 413. https://doi.org/10.1080/0028825X.2006.9513031
- Thorn VC (2008) New Zealand sub-Antarctic phytoliths and their potential for past vegetation reconstruction. Antarct Sci 20:21– 32. https://doi.org/10.1017/S0954102007000727
- Thorn VC (2004b) An Annotated Bibliography of Phytolith Analysis and Atlas of selected New Zealand Subantarctic and Subalpine Phytoliths. Antarctic Research Centre in association with the School of Earth and Environment, Victoria University of Wellington, Wellington
- Twiss PC, Suess E, Smith RM (1969) Morphological classification of grass phytoliths. Soil Sci Soc Am J 33:109–115
- Ulm S (2013) 'Complexity' and the Australian continental narrative: Themes in the archaeology of Holocene Australia. Quat Int 285:182–192
- Vannieuwenhuyse D, O'Connor S, Balme J (2017) Settling in Sahul: Investigating environmental and human history interactions through micromorphological analyses in tropical semi-arid north-west Australia. J Archaeol Sci 77:172–193
- Vrydaghs L, Ball T, Volkaert H, van den Houwe I, Manwaring J, De Langhe E (2009) Differentiating the Volcaniform Phytoliths of Bananas: Musa acuminata. Ethnobot Res Appl 7:239–246
- Wallis LA (2000) Phytoliths, late Quaternary environment and archaeology in tropical semi-arid northwest Australia. PhD thesis, The Australian National University, Canberra
- Wallis LA (2001) Environmental history of northwest Australia based on phytolith analysis at Carpenter's Gap 1. Quat Int 83–85:103–117
- Wallis LA (2002) AMS Dates and Phytolith Data from Mud Wasp and Bird Nests at Carpenter's Gap 1, Northern Australia. Aust Archaeol 55:35–39

- Wallis LA (2003a) An overview of leaf phytolith production patterns in selected northwest Australian flora. Rev Palaeobot Palynol 125:201–248. https://doi.org/10.1016/S0034-6667(03)00003-4
- Wallis LA (2003b) Phytoliths and other microfossils in tufa formations as a novel source of palaeoenvironmental data. In: Hart DM, Wallis LA (eds) Phytoliths and starch research in the Australian-Pacific-Asian regions: the state of the art. Terra Australis 19. Pandanus Books, Canberra, pp 31–42
- Wallis LA (2013) A comparative study of phytolith assemblages in modern sediments from the Kimberley, Western Australia. Quaternary Australasia 30:6–20
- Wallis LA, Stephenson B, Corporation YA (2020) A nardoo processing grinding stone from a rockshelter in the Pilbara, Western Australia. Aust Archaeol 86:112–117. https://doi.org/10.1080/ 03122417.2020.1768627
- Wallis LA, Hart DM (2003) The history of phytolith researchers in Australia. In: Hart DM, Wallis LA (eds) Phytoliths and starch research in the Australian-Pacific-Asian regions: the state of the art. Terra Australis 19. Pandanus Books, Canberra, pp 1–17
- Weiner S (2010) Microarchaeology: beyond the visible archaeological record. Cambridge University Press, Cambridge
- Wen C, Lu H, Zuo X, Ge Y (2018) Advance of research on modern soil phytolith. Sci China Earth Sci 61:1169–1182. https://doi.org/10. 1007/s11430-017-9220-8
- Whitau R, Balme J, O'Connor S, Wood R (2017) Wood charcoal analysis at Riwi cave, Gooniyandi country, Western Australia. Quat Int 457:140–154
- Whitau R, Vannieuwenhuyse D, Dotte-Sarout E et al (2018) Home is where the hearth is: anthracological and microstratigraphic analyses of pleistocene and holocene combustion features, Riwi Cave (Kimberley, Western Australia). Archaeol Method Theory 25:739–776. https://doi.org/10.1007/s10816-017-9354-y
- Wiesner J (1914) Die Rohstoffe des Pflanzenreichs: Versuch einer technischen Rohstofflehre des Pflanzenreiches. Engelmann, Leipzig

- Williams RN, Wright D, Crowther A, Denham T (2020) Multidisciplinary evidence for early banana (Musa cvs) cultivation on Mabuyag Island, Torres Strait. Nat Ecol Evol 4:1342–1350. https://doi.org/10.1038/s41559-020-1278-3
- Wilson SM (1985) Phytolith analysis at Kuk, an early agricultural site in Papua New Guinea. Archaeol Oceania 20:90–97
- Wood R, Jacobs Z, Vannieuwenhuyse D, Balme J, O'Connor S, Whitau R (2016) Towards an Accurate and Precise Chronology for the Colonization of Australia: The Example of Riwi, Kimberley, Western Australia. PLoS ONE 11:e0160123. https://doi.org/10. 1371/journal.pone.0160123
- Yang S, Hao Q, Wang H et al (2020) A review of carbon isotopes of phytoliths implications for phytolith-occluded carbon sources. J Soils Sediments 20:1811–1823
- Zhang J, Lu H, Wu N, Yang X, Diao X (2011) Phytolith analysis for differentiating between foxtail millet (*Setaria italica*) and Green foxtail (*Setaria viridis*). PLoS ONE. https://doi.org/10.1371/ journal.pone.0019726
- Zhao Z, Pearsall DM, Benfer RA Jr, Piperno DR (1998) Distinguishing rice (*Oryza sativa* Poaceae) from wild *Oryza* species through phytolith analysis, II: Finalized method. Econ Bot 52:134–145. https://doi.org/10.1007/BF02861201
- Zuo X, Lu H (2019) Phytolith radiocarbon dating: A review of previous studies in China and the current state of the debate. Front Plant Sci 10:1302

Publisher's Note Springer Nature remains neutral with regard to jurisdictional claims in published maps and institutional affiliations.