ORIGINAL INVESTIGATION



Clinical outcome data of anxiety patients treated with cannabis-based medicinal products in the United Kingdom: a cohort study from the UK Medical Cannabis Registry

Raphael Rifkin-Zybutz^{1,2,3} · Simon Erridge^{1,4} · Carl Holvey⁴ · Ross Coomber^{4,5} · Jessica Gaffney² · Will Lawn^{3,6} · Daniela Barros⁴ · Urmila Bhoskar⁴ · Gracia Mwimba⁴ · Kavita Praveen⁴ · Chris Symeon⁴ · Simmi Sachdeva-Mohan⁴ · James J Rucker^{2,4,7} · Mikael H Sodergren^{1,4}

Received: 28 December 2022 / Accepted: 1 June 2023 / Published online: 14 June 2023 © The Author(s) 2023

Abstract

Rationale Cannabis-based medicinal products (CBMPs) have been identified as novel therapeutics for generalised anxiety disorder (GAD) based on pre-clinical models; however, there is a paucity of high-quality evidence on their effectiveness and safety.

Objectives This study aimed to evaluate the clinical outcomes of patients with GAD treated with dried flower, oil-based preparations, or a combination of both CBMPs.

Methods A prospective cohort study of patients with GAD (n = 302) enrolled in the UK Medical Cannabis Registry prescribed oil or flower-based CBMPs was performed. Primary outcomes were changes in generalised anxiety disorder-7 (GAD-7) questionnaires at 1, 3, and 6 months compared to baseline. Secondary outcomes were single-item sleep quality scale (SQS) and health-related quality of life index (EQ-5D-5L) questionnaires at the same time points. These changes were assessed by paired t-tests. Adverse events were assessed in line with CTCAE (Common Terminology Criteria for Adverse Events) v4.0. **Results** Improvements in anxiety, sleep quality and quality of life were observed at each time point (p < 0.001). Patients receiving CBMPs had improvements in GAD-7 at all time points (1 month: difference -5.3 (95% CI -4.6 to -6.1), 3 months: difference -5.5 (95% CI -4.7 to -6.4), 6 months: difference -4.5 (95% CI -3.2 to -5.7)). Thirty-nine participants (12.9%) reported 269 adverse events in the follow-up period.

Conclusions Prescription of CBMPs in those with GAD is associated with clinically significant improvements in anxiety with an acceptable safety profile in a real-world setting. Randomised trials are required as a next step to investigate the efficacy of CBMPs.

Keywords Cannabis · Cannabidiol · Tetrahydrocannabinol · Anxiety · Generalised anxiety disorder

Introduction

Anxiety disorders are the most prevalent group of mental health conditions globally affecting 301 million individuals (Yang et al. 2021). Generalised anxiety disorder (GAD)

is characterised by persistent worry for at least 6 months accompanied by physical and mental symptoms of anxiety such as sleep disturbances, restlessness and muscle tension. GAD has a single-year incidence in the UK of 2.2% (Remes et al. 2018) and is an important target for treatment as it has

- Mikael H Sodergren
 m.sodergren@imperial.ac.uk
- Imperial College Medical Cannabis Research Group, Department of Surgery and Cancer, Imperial College London, Academic Surgical Unit, 10th Floor QEQM, St Mary's Hospital, South Wharf Road, London W2 1NY, UK
- Department of Psychological Medicine, King's College London, London, UK

- Department of Psychology, IoPPN, KCL, London, UK
- Sapphire Medical Clinics, London, UK
- 5 St. George's Hospital NHS Trust, London, UK
- ⁶ Clinical Psychopharmacology Unit, Department of Clinical, Educational and Health Psychology, UCL, London, UK
- South London & Maudsley NHS Foundation Trust, London, UK



pervasive, negative effects on quality of life (Comer et al. 2011) and is associated with increased suicidality and completed suicide (Cougle et al. 2009; Meier et al. 2016).

Current first-line pharmacological treatments for GAD in the UK are selective serotonin reuptake inhibitors (SSRIs) with other classes of medication, such as selective noradrenergic reuptake inhibitors, gabapentinoids, beta-blockers and benzodiazepines being second-line or adjunctive treatment options (Health and Excellence 2011; Taylor et al. 2021). Whilst these treatments are effective, around 50% of individuals will not respond to first-line therapy and up to 30% will fail to respond to multiple medications (Ansara 2020; Bystritsky 2006). Additionally, SSRIs can take up to 12 weeks to be effective in anxiety disorders, can cause an initial increase in anxiety and, although generally well tolerated, have a significant side effect profile which limits tolerability in some individuals (Ferguson 2001). There is therefore a need for new treatment options, especially for those who gain no benefit from current pharmaceutical options.

The endocannabinoid system has shown promise as a target for pharmacological intervention, with cannabinoid receptors, such as cannabinoid receptor type 1 (CB1R) and type 2 (CB2R) thought to be important in the anxiety response (Stampanoni Bassi et al. 2018). The phytocannabinoid cannabidiol (CBD), which is an allosteric modulator of the CB1R and enhances anandamide levels (Britch et al. 2021), has been shown in pre-clinical and clinical settings to have anxiolytic effects (Allsop et al. 2014; Bergamaschi et al. 2011; Garcia-Gutierrez et al. 2020), whereas the other prominent phytocannabinoid delta-9-tetrahydocannabinol (THC), a partial CB1R agonist, has sometimes been associated with acute increases in anxiety (Martin-Santos et al. 2012). The interaction of these two phytocannabinoids is complex, and whilst some research has shown that CBD can ameliorate the negative effects of THC, other studies have found potentiation or no effect (Englund et al. 2022; Karniol et al. 1974; Martin-Santos et al. 2012; Pennypacker et al. 2022; Sharpe et al. 2020). These studies contain heterogeneity in dose, route of administration, length of treatment and THC:CBD ratio, and the exact nature of their ratio remains to be elucidated (Freeman et al. 2019). Moreover, CBD and THC have additional off-target effects at serotonin receptors and transient receptor potential cation channel subfamily V member 1 channels, which have each been implicated in anxiety response and behaviour (Campos et al. 2012; Pertwee 2014; Rock et al. 2012). However, even these considerations simplify the complex pharmacology of cannabis, which contains over 100 phytocannabinoids whose complex interactions are not yet well understood (Sharpe et al. 2020).

Cannabis-based medicinal products (CBMPs) were made available for specialist medical prescription in the UK from 2018. The UK Medical Cannabis Registry, set up in December 2019, is the first prospective registry that records the

pseudonymised data of patients prescribed CBMPs, across the UK and Channel Islands, and is managed by Sapphire Medical Clinics (Erridge et al. 2021). This registry offers the opportunity to examine the effects of cannabis within patients prescribed products which meet Good Manufacturing Practice criteria.

An earlier paper that investigated 67 patients with GAD enrolled on the UK Medical Cannabis Registry showed improvements in anxiety and few safety concerns. Whilst results at 1 month showed an average reduction in 4.5 points on the GAD-7, there was a paucity in longer term outcome data with only 13 patients with data at 6 months follow-up (Ergisi et al. 2022). The UK Medical Cannabis Registry has now been running for longer and enrolled many more patients which allows for better analysis of longer term data, including the original cohort.

This updated analysis from the UK Medical Cannabis Registry aimed to study a larger cohort of patients treated with CBMPs for the principal indication of GAD. The primary aim was to assess changes in anxiety symptoms as measured by the GAD-7 and the incidence of adverse events as collected by self-report form. The effect of type of CBMP product or previous cannabis experience influenced GAD-7 scores or the reporting of an adverse event was also analysed. The secondary aim was to investigate sleep quality and health-related quality of life outcomes.

Methods

Study design and participants

The reporting of this observational study conformed to STROBE guidelines (von Elm et al. 2008). Formal ethical approval for the UK Medical Cannabis Registry has been provided by the Health Research Authority (South West—Central Bristol Research Ethics Committee reference 22/SW/0145). Written and informed consent was completed by all participants prior to enrolment.

Participants who gave consent and were prescribed CBMPs were enrolled consecutively into the UK Medical Cannabis Registry. Exclusion criteria for this study included incomplete baseline recording of the generalised anxiety disorder-7 (GAD-7) scale and enrolment for less than 1 month.

In this cohort study, data were extracted from the UK Medical Cannabis Registry for patients prescribed CBMPs for GAD as the primary indication for treatment. In the UK, CBMPs may only be prescribed for individuals with conditions that have not been satisfactorily relieved by licensed therapies (Case 2020). Consequently, prior to enrolment, all patients had already received a diagnosis of GAD and undertaken an adequate trial of pharmacological or psychological therapies, as appropriate. The CBMPs prescribed



were produced in line with Good Manufacturing Practice and were prescribed by a specialist in the condition, with the decision ratified by a multidisciplinary team, as per national guidance (Regulatory Advice Unit 2020). There was no requirement for a washout period prior to initiation of treatment in those individuals already consuming cannabis obtained without prescription. However, participants are counselled against continued use of illicit cannabis.

CBMP details

The formulations were either dry flower (flos or granulate) or oil (isolate phytocannabinoids or full-spectrum products containing cannabinoids, terpenes and flavonoids). The oils were administered orally or sublingually, whilst dry flower formulations were inhaled. Inhalation involves the use of a vaporisation device that heats the dry plant to release the active pharmaceutical ingredients, which can be inhaled by the patient (Chaiton et al. 2022). Furthermore, the strains were either *Cannabis sativa*, *Cannabis indica*, or a hybrid species. Details of individual CBMP prescriptions were recorded at baseline and throughout treatment including formulation and CBD and THC dose per day (mg).

Data collection

The following demographic data were collected at the initial assessment: age, gender, occupation and body mass index (kg/m²). The primary indication for treatment with CBMPs, other indications where applicable and comorbidities were recorded. The Charlson comorbidity index, a prognostic tool used to predict the mortality of patients for external benchmarking against other patient cohorts, was calculated for each participant (Quan et al. 2011).

Data were collected remotely whereby patients received patient-reported outcome measures (PROMs) and adverse event questionnaires electronically via an online web-based platform at baseline and 1 month, 3 month and 6 month follow-ups (Tait et al. 2023). Participants could complete PROMs even if they had not completed those in prior periods, except in instances where the baseline PROMs were incomplete. Patients join the clinic continuously and so some had not yet had the time elapse to some of the measured time points. Missing data was therefore worked out as the proportion of those without coded responses out of those who had their baseline assessment at least 1, 3 or 6 months prior. Missingness was defined as no data for a participant who had been in the cohort for long enough to expect a follow-up to have taken place.

Information on prior tobacco, alcohol and illicit cannabis use was collected and quantified using pack years, weekly alcohol consumption in units and current quantity of cannabis consumption in grams per day respectively. To quantify the individual history of using cannabis, a novel metric of 'cannabis gram years' was utilised, as previously described by our group (Erridge et al. 2021). Recording of cannabis consumption incorporated use of all illicit and legal products obtained either in the UK or when in another jurisdiction. Harmful alcohol use was coded as a binary variable, defined as greater than 14 units consumed a week in accordance with national UK guidelines (Health 2016).

Other medications under the following classes were also recorded: analgesics, anticoagulants, antidepressants, antidiabetic drugs, antimigraine drugs, antiplatelets, hypnotics and anxiolytics.

Patient-reported outcomes

As the cohort was being treated for GAD, change in severity of symptoms was considered the outcome of primary interest. GAD-7 is a validated self-reported questionnaire designed to screen and measure severity for GAD (Spitzer et al. 2006). Subjects are asked about the seven core symptoms of GAD over the last 2 weeks. The total score is from 0 to 21, with thresholds of ≥ 5 , ≥ 10 and ≥ 15 signifying mild, moderate and severe anxiety symptoms, respectively. Response was defined as a reduction in anxiety scores by at least 50% (Bandelow 2006). The minimally clinically importance difference was defined as an absolute change of 4 points on the GAD-7 scale, regardless of baseline anxiety score (Toussaint et al. 2020).

The sleep quality scale (SQS) is a validated single-item question to assess overall sleep quality in the last 7 days (Snyder et al. 2018). A self-reported scale of 0–10 is used, and the following sleep quality categories are formed: terrible (0), poor (1–3), fair (4–6), good (7–9) and excellent (10) (Snyder et al. 2018).

The EQ-5D-5L is a self-reported and validated questionnaire measuring health-related quality of life (Herdman et al. 2011). Subjects are asked to rate their quality of life on the day of completing the questionnaire across five domains: 'mobility', 'self-care', 'usual activities', 'pain/discomfort' and 'anxiety/depression'. The resulting health state is mapped to index values validated for a UK population (van Hout et al. 2012). Optimum health is given an index score of 1, whilst a negative index value represents a perceived health state worse than death.

Adverse events were collected at each follow-up interval through self-reporting, routine follow-up with a clinician or direct questioning by the research team. These events, their length in days and their severity were recorded in accordance with the Common Terminology Criteria for Adverse Events v4.0 (CTCAE) (Trotti et al. 2003). The CTCAE allows for coding of each adverse event and rates severity on a 5-point scale from mild to death due to adverse event.



Statistical analysis

Baseline information was analysed using descriptive statistics. Differential missingness across groups at months 1, 3 and 6 was assessed using a multivariate logistic regression. Baseline anxiety, type of CBMP prescribed at baseline, age, gender, cannabis use history, smoking use history, harmful alcohol use and Charlson comorbidity index were assessed for association with missingness.

Statistical significance in the change in PROMS from baseline was calculated for each time point separately using paired *t*-tests. Within each PROM, results were corrected for multiple comparisons using the Bonferroni-Holm correction for multiple comparisons (Holm 1979).

Clinical significance in the change in PROM score was evaluated by reference to previously described minimally clinically significant changes. GAD-7 has been shown to be sensitive to change with a minimally clinically significant difference of 4 (Toussaint et al. 2020). Likewise, although there are no direct studies in GAD, in other anxiety conditions such as PTSD (Le et al. 2013), the EQ5D minimally clinically significant difference was previously reported as 0.07. The initial validation of SQS suggested an improvement of 2.6 corresponded to 'somewhat improved sleep' which was taken as a measure of clinical significance (Snyder et al. 2018). Response rates for GAD-7 were identified as a 50% reduction in symptoms from baseline.

Factors affecting the change in anxiety, sleep and quality of life scores were assessed by a mixed linear model. Factors of interest were prior cannabis experience and type of product used. As above, the models also controlled for confounding factors, specifically baseline anxiety, age, gender, smoking use history, harmful alcohol use and Charlson comorbidity index.

Adverse events were summarised using descriptive statistics. In the summary tables, each individual's most severe report of any particular side effect was reported as their side effect severity. To assess if any baseline values were associated with an increased chance of reporting an adverse event, a logistic regression was conducted for report of any adverse events with baseline anxiety, type of CBMP prescribed at baseline (oil, flower or both), age, gender, cannabis use history, smoking use history, harmful alcohol use and Charlson comorbidity index as possible factors.

Data processing and statistical analysis were performed with Python V3 and Stata 17.0 (Foundation 2022; StataCorp 2022).

Sensitivity analyses

As some patients switched the form of CBMP they were using during the 6 months and the analysis used the

formulation prescribed at baseline, a sensitivity analysis was performed examining factors affecting anxiety response, excluding those who switched product use during the 6 months. An additional sensitivity analysis was performed to assess the effect of being prescribed antidepressant medication at baseline.

Results

Baseline demographics and missing data

Three hundred two patients had baseline anxiety assessments and were included in the analysis. There were moderate rates of missing data with 17.5% missing at 1 month (53/302), 31.6% at 3 months (83/263) and 37.3% at 6 months (56/150) (Fig. 1).

The cohort was majority male (n=207, 68.6%), with a varied age range (37.0 years, SD 11.5) with a majority having either prior or current experience of cannabis use (n=260, 86.1%). Approximately half the cohort (n=161, 53.3%) was on antidepressants when starting CBMPs. The median participant last had a change in their antidepressant prescription 339 days ago (IQR: 80–942 days). The median anxiety level at baseline was 14.0 (IQR: 9.0–18.0) which is in the upper range of moderate anxiety as measured by the GAD-7. The most commonly prescribed products were Adven® 0% CBD/20% THC (hybrid) flos (380 prescriptions), Adven® 50mg/ml CBD broad spectrum oil (159 prescriptions) and Adven® 20mg/ml THC full spectrum (Hybrid/indica) oil (152 prescriptions). Full baseline information is found in Table 1.

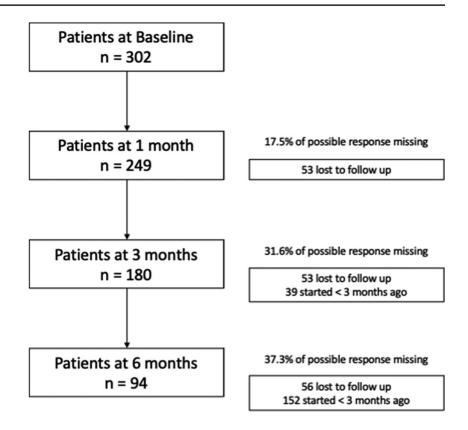
Cannabis-based medicinal products

Patients received a variety of formulations of CBMP at their first visit with 89 (29.5%) receiving an oil-based product, 139 (46.0%) receiving a flower-based product and 74 (24.5%) being prescribed both. The type of product prescribed differed according to prior cannabis consumption ($X^2 = 54.4$, p < 0.001) with cannabis-naïve patients more likely to be prescribed oil-based products, whilst prior users were evenly split between oil and flower products and current users favoured flower-based products (Table 2).

Logistic regressions were fitted to estimate if any baseline demographic factors influenced the probability of missingness. There were no factors associated with missingness at 1 month. Age was associated with missingness at 3 months (odds ratio per year older 0.96, CI 0.93 to 1.00, p = 0.033)



Fig. 1 Flow diagram of participant progress through follow-up. Participant number lost to follow-up and reporting of participants who had not yet been enrolled for long enough in the UK Medical Cannabis Registry to reach that follow-up period are reported in comparison to baseline, rather than previous follow-up



and harmful alcohol use at 6 months (odds ratio 2.98, 95% CI 1.08 to 8.24, p = 0.036). These results are statistically insignificant after Bonferroni-Holm adjustment for multiple comparisons (8 baseline factors).

Anxiety, sleep and health-related quality of life changes

Paired *t*-tests were used to compare patients scores at 1, 3 and 6 months compared to baseline. Patients receiving CBMPs had improvements in GAD-7 at all time points (1 month: difference -5.3 (95% CI -4.6 to -6.1), 3 months: difference -5.5 (95% CI -4.7 to -6.4), 6 months: difference -4.5 (95% CI -3.2 to -5.7), all p < 0.001) (Fig. 2).

GAD-7 response rates (50% or greater reduction in scores) were 38.2% (95/249) at 1 month, 40.1% (73/180) at 3 months and 38.3% (36/94) at 6 months. Minimally clinically significant improvements of a 4-point decrease in GAD-7 scores were seen in 58.2% (145/249) participants at 1 month, 55% (99/180) of participants at 3 months and 43.6% (41/94) participants at 6 months.

Improvements in sleep scores were seen at all time points (1 month: difference 1.8 (95% CI 1.5 to 2.2), 3 months: difference 1.9 (95% CI 1.6 to 2.3), 6 months: difference 1.5

(95% CI 0.9 to 2), all p < 0.001). Improvements in quality of life scores were seen at all time points (1 month: difference 0.15 (95% CI 0.12 to 0.18), 3 months: difference 0.15 (95% CI 0.11 to 0.18), 6 months: difference 0.11 (95% CI 0.06 to 0.16), all p < 0.001) (Fig. 2).

These results are significant after Bonferroni-Holm correction for multiple comparisons.

Predictive factors

To investigate possible factors that were predictive of the effects of CBMPs, a linear mixed model was fitted to assess the influence of CBMP used and prior cannabis experience on anxiety levels while taking CBMPs. Prior cannabis experience (group \times time, $X^2 = 8.27$, p = 0.22) and product prescribed at baseline (group \times time, $X^2 = 10.7$, p = 0.22) were not associated with differential changes in anxiety.

Sensitivity analysis

Analyses investigating factors influencing response were rerun excluding those who switched medications. These were substantively the same with neither product use at baseline (group # time, $X^2 = 12.1$, p = 0.15) nor prior cannabis



Table 1 Baseline characteristics of participants and prescribed cannabis-based medicinal products

			Missing	
Age in years	Mean (sd)	37.0 years (11.5)	N = 0	
BMI	Mean (sd)	$26.9 \text{ kg/m}^2 (7.4)$	N = 22	
Charlson comorbidity index	Median (IQR)	0 (0 to 0)	N = 0	
•		N (%)		
Gender	Male	207 (68.6%)	N = 0	
	Female	95 (31.5%)		
Tobacco use	Current	117 (38.7%)	N = 0	
	Previous	114 (37.8%)		
	Never	71 (23.5%)		
Cannabis use	Current	188 (62.3%)	N = 0	
	Previous	72 (23.8%)		
	Never	42 (13.9%)		
Alcohol use	Yes	164 (54.3%)	N = 0	
	No	138 (45.7%)		
Concurrent medication	Any antidepressant	161 (53.3%)	N = 0	
	SSRI	111 (36.7%)		
	Benzodiazepine or Z-drug	61 (20.2%)		
	Gabapentinoid	19 (6.3%)		
	Beta-blocker	33 (10.9%)		
Substance use frequency (in curren	t users only)			
Cannabis gram per day use	Median (IQR)	1.0 (0.5 to 2.0)	N = 0	
Alcohol intake in units weekly	Median (IQR)	0.0 (0.0 to 6.0)	N = 0	
Smoking pack years	Median (IQR)	10.0 (2.0 to 21.0)	N = 0	
Psychometric questionnaire baselin	e scores			
GAD-7	Median (IQR)	14.0 (9.0 to 18.0)	N = 0	
SQS	Median (IQR)	3.0 (2.0 to 6.0)	N = 1	
EQ5D-5L index value	Median (IQR)	0.58 (0.32 to 0.74)	N = 1	
Cannabis-based medicinal products	s used in cohort			
СВМР	Oil	89 (29.5%)	N = 0	
	Flower	139 (46.0%)		
	Both	74 (24.5%)		
Daily CBD dose at baseline	Median (IQR)	2.0 mg (0.1 to 20 mg)		
Daily THC dose at baseline	Median (IQR)	21.0 mg (19.0 to 40.0 mg)		

CBD, cannabidiol; CBMP, cannabis-based medicinal product; IQR, interquartile range; sd, standard deviation; THC, delta-9-tetrahydocannabinol

 $\begin{tabular}{ll} \textbf{Table 2} & Initial prescriptions of CBMPs according to prior cannabis use \\ \end{tabular}$

Type of product	Prior cannabis use				
	Current	Past	Never	Total	
Flower	102	27	9	138	
Oil	31	28	30	89	
Combined	54	17	3	74	
Total	187	72	42	301	

 $X^2 = 54.4, p < 0.001$



experience (group # time, $X^2 = 5.8$, p = 0.45) associated with changes in anxiety over time.

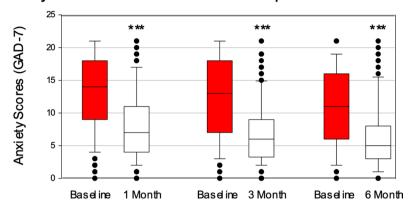
Anxiety levels were not significantly different at baseline for those on an antidepressant compared to those who were not (difference 0.34 (-1.14 to 2.42), p = 0.71). Antidepressant use (group × time, $X^2 = 2.02$, p = 0.57) was not associated with differential changes in anxiety.

Adverse events

Thirty-nine participants (12.9%) reported any adverse events, with 269 adverse events reported across these 39 participants. Eleven participants (3.6%) reported at least one adverse effect at a severe intensity. The most common

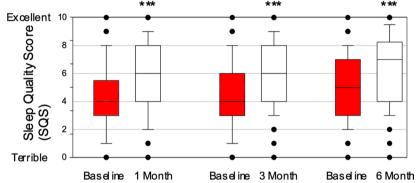
Fig. 2 Scores of the patient-reported outcome measures at all follow-up points. The boxes represent the median and interquartile range, whilst the whiskers represent the minimum and maximum values. Paired *t*-tests were performed to test for statistical significance between the follow-up and baseline scores. For each comparison, baseline scores are for those who completed follow-up to that time point, *** $p \le 0.001$

Anxiety scores over 6 month follow up



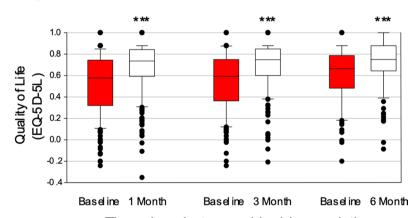
Time since last cannabinoid prescription

Sleep Quality scores over 6 month follow up



Time since last cannabinoid prescription

Quality of Life scores over 6 month follow up



Time since last cannabinoid prescription

adverse effects were dry mouth (n=25; 8.3%), fatigue (n=22; 7.3%), insomnia (n=19; 6.3%), somnolence (n=16; 5.3%), lethargy (n=16; 5.3%) and nausea (n=16; 5.3%). The most reported severe adverse effect was insomnia with 6 (1.99%) participants rating their insomnia as severe. No side effects

were reported as life-threatening/disabling. A full list of side effect severities for side effects reported by five or more individuals is found in Table 3.

A logistic regression investigating factors associated with reporting any adverse effects found no statistically



Table 3 Reported adverse events by patients

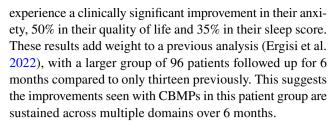
Side effect	Mild	Moderate	Severe	Total
Dry mouth	20	5	0	25 (8.3%)
Fatigue	9	10	3	22 (7.3%)
Insomnia	6	7	6	19 (6.3%)
Somnolence	0	14	2	16 (5.3%)
Lethargy	7	8	1	16 (5.3%)
Nausea	11	3	2	16 (5.3%)
Concentration impairment	10	4	1	15 (5.0%)
Headache	9	4	2	15 (5.0%)
Confusion	10	2	1	13 (4.3%)
Dizziness	3	4	3	10 (3.3%)
Cognitive disturbance	5	3	2	10 (3.3%)
Delirium	5	4	0	9 (3.0%)
Decreased weight	9	0	0	9 (3.0%)
Amnesia	5	2	2	9 (3.0%)
Vertigo	4	3	0	7 (2.3%)
Ataxia	4	3	0	7 (2.3%)
Upper abdominal pain	4	2	0	6 (2.0%)
Anorexia	2	2	2	6 (2.0%)
Constipation	4	1	0	5 (1.7%)
Dysgeusia	2	2	1	5 (1.7%)
Anxiety	1	1	3	5 (1.7%)
Tremor	3	2	0	5 (1.7%)
Pharyngitis	0	5	0	5 (1.7%)
Muscular weakness	2	2	1	5 (1.7%)
Vomiting	4	0	1	5 (1.7%)

significant results with respect to baseline demographics, although prior cannabis experience has a trend to significance ($X^2 = 5.9$, p = 0.054), with those who had never used cannabis being more likely to report adverse events than current users (odds ratio 3.42 (95% CI 1.24 to 9.43)).

Discussion

This prospective, observational study investigated outcome data from a clinical registry of patients prescribed CBMPs for the treatment of GAD in a large medical cannabis clinic based in the UK. Results suggest that the use of CBMPs was associated with significantly improved anxiety, sleep and quality of life measures at 1, 3 and 6 months after prescription.

The mean absolute reductions at 6 months of 4.5 points in GAD and increase of 0.11 in quality of life are above levels taken at minimal clinically significant differences (Toussaint et al. 2020) (Le et al. 2013), while the average increase in sleep score of 1.5 is slightly below the level of 2.6 corresponding to 'somewhat improved sleep' (Snyder et al. 2018). Individually at 6 months, 39% of individuals



The proportipon of patients experiencing adverse events reported here (12.9%) is in line with the wider literature where rates of around 10% are common and severe side effects were rare (Gulbransen et al. 2020). The finding that those with no prior cannabis experience are more likely to report side effects than those currently using cannabis is unsurprising and likely reflects a lower level of tolerance and experience with the drug. Cannabis-based products seem to have a different profile of side effects to SSRIs with more prominent lethargy but a notable absence of sexual side effects, with only a single person reporting mild loss of libido.

The cohort in this study is unlikely to be representative of the average population of patients with GAD, given the high use of non-medical cannabis prior to enrolment (62.3%) and a disproportionate number of males (68.6%). Additionally, at baseline, around a third of the cohort had a GAD-7 score below 10, the typical screening cut-off score, and more than 50% were already on antidepressants (Spitzer et al. 2006). This suggests that a large proportion of patients might be seeking treatment for remnant symptoms persistent on other treatments. This may reduce the number of patients experiencing clinically significant reductions in anxiety due to a floor effect.

This is a unique cohort of patients and its size and length of follow-up of patients treated with cannabis offer a unique chance to study the real-world impact of medicinal cannabis. As a cohort study, it does not contain randomisation or placebo comparators and is subject to several sources of bias including expectation, regression to the mean, unidentified confounders and moderate levels of missing data.

Beyond the limitations that affect all observational studies, this study is subject to specific confounders. Over 85% of patients had previously consumed or were consuming non-pharmaceutical grade cannabis products at the point of enrolment. This introduces a significant selection bias. Many of these individuals may have accessed illicit products for the purpose of self-medicating their health condition and then decided to pursue a prescription due to the known effects. The lack of a washout period, whilst making it difficult to standardise treatment protocols across all 302 participants, does provide interesting evidence to the supplementary associated benefits reported by individuals after accessing CBMPs. It is well-documented that habitual cannabis consumers develop tolerance to the acute effects of cannabis (Colizzi and Bhattacharyya 2018). Therefore,



these results suggest supplemental benefits of transitioning to pharmaceutical grade CBMPs, such as consistency of quality, medical oversight, lower exposure to illegal activities and absence of potentially harmful contaminants (Case 2020; Dryburgh et al. 2018). Whilst it is not possible to determine whether patients subsequently abstained from all other forms of cannabis after initiating therapy with CBMPs, data from UK patients does suggest that there is a reduction in illicit cannabis consumption for both recreational use and to self-treat health conditions (Troup et al. 2022). It could be argued that participants also have an expectancy bias due to positive coverage of the effects of CBMPs (Gedin 2022) #130). This could be further exacerbated due to unlicensed CBMPs being exclusively available on a private prescription which is unusual within the context of UK healthcare. Finally, CBMPs are believed to cause an exaggerated placebo response in patients due to the psychoactive and vasoactive effects of THC in particular (Gertsch 2018 #131).

These limitations clearly demonstrate the need for randomised controlled trials in the setting of GAD. However, this cohort demonstrates reported improvements in anxiety symptoms in an open real-world setting with significant benefits for patients on self-reported anxiety, quality of life and sleep and a favourable safety profile. This suggests that the next stage in determining efficacy should be a randomised placebo-controlled trial of CBMPs to investigate their effect on reducing anxiety in generalised anxiety disorder.

Conclusion

This cohort study demonstrates that prescription of CBMPs in those with GAD is associated with clinically significant improvements in anxiety with an acceptable safety profile. Placebo-controlled randomised controlled trials are needed as the next step to test the efficacy of CBMPs in treatment of GAD.

Author contribution All authors have contributed to and approved the final manuscript.

Data Availability Restrictions exist on distribution of data. For availability, please contact the corresponding author directly.

Declarations

Ethical approval Formal ethical approval for the UK Medical Cannabis Registry has been provided by the Health Research Authority (South West–Central Bristol Research Ethics Committee reference 22/SW/0145). All conditions as previously stated by the ICMJE have been met.

Informed consent All participants completed written and informed consent prior to enrolment in the registry.

Conflict of interest Dr Raphael Rifkin-Zybutz (Academic Clinical Fellow, ACF-2021-17-018) is funded by Health Education England (HEE)/NIHR for this research project. The views expressed in this publication are those of the author(s) and not necessarily those of the NIHR (Partner Name), NHS or the UK Department of Health and Social Care.

Simon Erridge is a junior doctor and is the head of research at Sapphire Medical Clinics. Simon Erridge is an honorary clinical research fellow at Imperial College London. The views expressed are those of the author(s) and not necessarily those of the NHS. Simon Erridge has no shareholdings in pharmaceutical companies.

Jess Kerr-Gaffney is a post-doctoral researcher at King's College London. Jess Kerr-Gaffney owns shares in GSK plc and AstraZeneca.

Dr Will Lawn has no conflict of interests and disclosures to make.

Carl Holvey is a chief clinical pharmacist at Sapphire Medical Clinics. Carl Holvey has no shareholdings in pharmaceutical companies.

Ross Coomber is a consultant orthopaedic surgeon, a former director at Sapphire Medical Clinics and a consultant at St George's Hospital, London. The views expressed are those of the author(s) and not necessarily those of the NHS. Ross Coomber has no shareholdings in pharmaceutical companies.

Daniela A Riano Barros is a consultant psychiatrist at Sapphire Medical Clinics and at The South London and Maudsley NHS Foundation Trust. The views expressed are those of the author(s) and not necessarily those of the NHS. Daniela A Riano Barros has no shareholdings in pharmaceutical companies.

Urmila Bhoskar is a consultant psychiatrist at Sapphire Medical Clinics. Urmila Bhoskar has no shareholdings in pharmaceutical companies. Gracia Mwimba is a consultant psychiatrist at Sapphire Medical Clinics and Lead Clinician at the National Inpatient Unit for Under 12s in Scotland. She is also consultant psychiatrist in the Paediatric Liaison team for Greater Glasgow and Clyde NHS Board. The views expressed are those of the author(s) and not necessarily those of the NHS. Gracia Mwimba has no shareholdings in pharmaceutical companies.

Kavita Praveen is a consultant psychiatrist at Sapphire Medical Clinics. The views expressed are those of the author(s). Kavita Praveen has no shareholdings in pharmaceutical companies.

Chris Symeon is a consultant psychiatrist at Sapphire Medical Clinics (London) and at St George's University Hospitals NHS Foundation Trust. The views expressed are those of the author(s) and not necessarily those of the NHS. Chris Symeon has no shareholdings in pharmaceutical companies.

Simmi Sachdeva-Mohan is a consultant psychiatrist at Sapphire Medical Clinics. The views expressed are those of the author(s). Simmi Sachdeva-Mohan has no shareholdings in pharmaceutical companies. Mikael Sodergren is a consultant hepatopancreatobiliary surgeon, a former director at Sapphire Medical Clinics and a consultant at Imperial College NHS Trust, London. He is senior clinical lecturer at Imperial College London and Chief Medical Officer at Curaleaf International. The views expressed are those of the author(s) and not necessarily those of the NHS.

James Rucker is a consultant psychiatrist, a former director at Sapphire Medical Clinics (London). James Rucker is an honorary consultant psychiatrist at The South London & Maudsley NHS Foundation Trust and an NIHR Clinician Scientist Fellow at the Centre for Affective Disorders at King's College London. James Rucker is funded by a fellowship (CS-2017-17-007) from the National Institute for Health Research (NIHR). The views expressed are those of the author(s) and not necessarily those of the NHS, the NIHR or the Department of Health. James Rucker has no shareholdings in pharmaceutical companies. James Rucker reviewed this article and made comments.

Open Access This article is licensed under a Creative Commons Attribution 4.0 International License, which permits use, sharing, adaptation, distribution and reproduction in any medium or format, as long



as you give appropriate credit to the original author(s) and the source, provide a link to the Creative Commons licence, and indicate if changes were made. The images or other third party material in this article are included in the article's Creative Commons licence, unless indicated otherwise in a credit line to the material. If material is not included in the article's Creative Commons licence and your intended use is not permitted by statutory regulation or exceeds the permitted use, you will need to obtain permission directly from the copyright holder. To view a copy of this licence, visit http://creativecommons.org/licenses/by/4.0/.

References

- Allsop DJ, Copeland J, Lintzeris N, Dunlop AJ, Montebello M, Sadler C, Rivas GR, Holland RM, Muhleisen P, Norberg MM, Booth J, McGregor IS (2014) Nabiximols as an agonist replacement therapy during cannabis withdrawal: a randomized clinical trial. JAMA Psychiatry 71:281–291
- Ansara ED (2020) Management of treatment-resistant generalized anxiety disorder. Ment Health Clin 10:326–334
- Bandelow B (2006) Defining response and remission in anxiety disorders: toward an integrated approach. CNS Spectr 11:21–28
- Bergamaschi MM, Queiroz RH, Chagas MH, de Oliveira DC, De Martinis BS, Kapczinski F, Quevedo J, Roesler R, Schroder N, Nardi AE, Martin-Santos R, Hallak JE, Zuardi AW, Crippa JA (2011) Cannabidiol reduces the anxiety induced by simulated public speaking in treatment-naive social phobia patients. Neuropsychopharmacology 36:1219–1226
- Britch SC, Babalonis S, Walsh SL (2021) Cannabidiol: pharmacology and therapeutic targets. Psychopharmacology (Berl) 238:9–28
- Bystritsky A (2006) Treatment-resistant anxiety disorders. Mol Psychiatry 11:805–814
- Campos AC, Moreira FA, Gomes FV, Del Bel EA, Guimaraes FS (2012) Multiple mechanisms involved in the large-spectrum therapeutic potential of cannabidiol in psychiatric disorders. Philos Trans R Soc Lond B Biol Sci 367:3364–3378
- Case P (2020) The NICE guideline on medicinal cannabis: keeping Pandora's box shut tight? Med Law Rev 28:401–411
- Chaiton M, Kundu A, Rueda S, Di Ciano P (2022) Are vaporizers a lower-risk alternative to smoking cannabis? Can J Public Health 113:293–296
- Colizzi M, Bhattacharyya S (2018) Cannabis use and the development of tolerance: a systematic review of human evidence. Neurosci Biobehav Rev 93:1–25
- Comer JS, Blanco C, Hasin DS, Liu SM, Grant BF, Turner JB, Olfson M (2011) Health-related quality of life across the anxiety disorders: results from the national epidemiologic survey on alcohol and related conditions (NESARC). J Clin Psychiatry 72:43–50
- Cougle JR, Keough ME, Riccardi CJ, Sachs-Ericsson N (2009) Anxiety disorders and suicidality in the National Comorbidity Survey-Replication. J Psychiatr Res 43:825–829
- Dryburgh LM, Bolan NS, Grof CPL, Galettis P, Schneider J, Lucas CJ, Martin JH (2018) Cannabis contaminants: sources, distribution, human toxicity and pharmacologic effects. Br J Clin Pharmacol 84:2468–2476
- Englund A, Oliver D, Chesney E, Chester L, Wilson J, Sovi S, De Micheli A, Hodsoll J, Fusar-Poli P, Strang J, Murray RM, Freeman TP, McGuire P (2022) Does cannabidiol make cannabis safer? A randomised, double-blind, cross-over trial of cannabis with four different CBD:THC ratios. Neuropsychopharmacology
- Ergisi M, Erridge S, Harris M, Kawka M, Nimalan D, Salazar O, Loupasaki K, Ali R, Holvey C, Coomber R, Platt M, Rucker JJ, Sodergren MH (2022) UK Medical Cannabis Registry: an analysis

- of clinical outcomes of medicinal cannabis therapy for generalized anxiety disorder. Expert Rev Clin Pharmacol 15:487–495
- Erridge S, Salazar O, Kawka M, Holvey C, Coomber R, Usmani A, Sajad M, Beri S, Hoare J, Khan S, Weatherall MW, Platt M, Rucker JJ, Sodergren MH (2021) An initial analysis of the UK Medical Cannabis Registry: outcomes analysis of first 129 patients. Neuropsychopharmacol Rep 41:362–370
- Ferguson JM (2001) SSRI antidepressant medications: adverse effects and tolerability. Prim Care Companion J Clin Psychiatry 3:22–27
- Foundation PS (2022) The Python Language Reference, version 3.10. Available at https://docs.python.org/3/reference/. Accessed 23 Dec 2022
- Freeman AM, Petrilli K, Lees R, Hindocha C, Mokrysz C, Curran HV, Saunders R, Freeman TP (2019) How does cannabidiol (CBD) influence the acute effects of delta-9-tetrahydrocannabinol (THC) in humans? A systematic review. Neurosci Biobehav Rev 107:696–712
- Garcia-Gutierrez MS, Navarrete F, Gasparyan A, Austrich-Olivares A, Sala F, Manzanares J (2020) Cannabidiol: a potential new alternative for the treatment of anxiety, depression, and psychotic disorders. Biomolecules 10
- Gedin F, Blomé S, Pontén M, Lalouni M, Fust J, Raquette A, Lundquist VV, Thompson WH, Jensen K (2022) Placebo response and media attention in randomized clinical trials assessing cannabis-based therapies for pain: a systematic review and meta-analysis. JAMA Netw Open 5(11):e2243848–e2243848
- Gertsch J (2018) The intricate influence of the placebo effect on medical cannabis and cannabinoids. Medical Cannabis and Cannabinoids 1(1):60–64
- Gulbransen G, Xu W, Arroll B (2020) Cannabidiol prescription in clinical practice: an audit on the first 400 patients in New Zealand. BJGP Open 4(1)
- Department of Health (2016) UK chief medical officers' low risk drinking guidelines. Department of Health London
- National Institute for Health and Care Excellence (2011) Generalised anxiety disorder and panic disorder in adults: management. Author, London, UK
- Herdman M, Gudex C, Lloyd A, Janssen M, Kind P, Parkin D, Bonsel G, Badia X (2011) Development and preliminary testing of the new five-level version of EQ-5D (EQ-5D-5L). Qual Life Res 20:1727–1736
- Holm S (1979) A simple sequentially rejective multiple test procedure. Scand J Stat 6:65–70
- Karniol IG, Shirakawa I, Kasinski N, Pfeferman A, Carlini EA (1974) Cannabidiol interferes with the effects of delta 9 - tetrahydrocannabinol in man. Eur J Pharmacol 28:172–177
- Le QA, Doctor JN, Zoellner LA, Feeny NC (2013) Minimal clinically important differences for the EQ-5D and QWB-SA in post-traumatic stress disorder (PTSD): results from a Doubly Randomized Preference Trial (DRPT). Health Qual Life Outcomes 11:59
- Martin-Santos R, Crippa JA, Batalla A, Bhattacharyya S, Atakan Z, Borgwardt S, Allen P, Seal M, Langohr K, Farre M, Zuardi AW, McGuire PK (2012) Acute effects of a single, oral dose of d9-tetrahydrocannabinol (THC) and cannabidiol (CBD) administration in healthy volunteers. Curr Pharm Des 18:4966–4979
- Meier SM, Mattheisen M, Mors O, Mortensen PB, Laursen TM, Penninx BW (2016) Increased mortality among people with anxiety disorders: total population study. Br J Psychiatry 209:216–221
- Pennypacker SD, Cunnane K, Cash MC, Romero-Sandoval EA (2022) Potency and therapeutic THC and CBD ratios: U.S. cannabis markets overshoot. Front Pharmacol 13:921493
- Pertwee RG (2014) Handbook of cannabis, 1st edn. Oxford University Press, Oxford, United Kingdom, New York, NY
- Quan H, Li B, Couris CM, Fushimi K, Graham P, Hider P, Januel JM, Sundararajan V (2011) Updating and validating the Charlson



- comorbidity index and score for risk adjustment in hospital discharge abstracts using data from 6 countries. Am J Epidemiol 173:676–682
- Regulatory Advice Unit (2020) The supply, manufacture, importation and distribution of unlicensed cannabis-based products for medicinal use in humans 'specials'
- Remes O, Wainwright N, Surtees P, Lafortune L, Khaw KT, Brayne C (2018) Generalised anxiety disorder and hospital admissions: findings from a large, population cohort study. BMJ Open 8:e018539
- Rock EM, Bolognini D, Limebeer CL, Cascio MG, Anavi-Goffer S, Fletcher PJ, Mechoulam R, Pertwee RG, Parker LA (2012) Cannabidiol, a non-psychotropic component of cannabis, attenuates vomiting and nausea-like behaviour via indirect agonism of 5-HT(1A) somatodendritic autoreceptors in the dorsal raphe nucleus. Br J Pharmacol 165:2620–2634
- Sharpe L, Sinclair J, Kramer A, de Manincor M, Sarris J (2020) Cannabis, a cause for anxiety? A critical appraisal of the anxiogenic and anxiolytic properties. J Transl Med 18:374
- Snyder E, Cai B, DeMuro C, Morrison MF, Ball W (2018) A new single-item sleep quality scale: results of psychometric evaluation in patients with chronic primary insomnia and depression. J Clin Sleep Med 14:1849–1857
- Spitzer RL, Kroenke K, Williams JB, Lowe B (2006) A brief measure for assessing generalized anxiety disorder: the GAD-7. Arch Intern Med 166:1092–1097
- Stampanoni Bassi M, Gilio L, Maffei P, Dolcetti E, Bruno A, Buttari F, Centonze D, Iezzi E (2018) Exploiting the multifaceted effects of cannabinoids on mood to boost their therapeutic use against anxiety and depression. Front Mol Neurosci 11:424
- StataCorp L (2022) STATA 17.0. College Station, Texas, USA
- Tait J, Erridge S, Sodergren MH (2023) UK medical cannabis registry: a patient evaluation. J Pain Palliat Care Pharmacother:1–8. https://doi.org/10.1080/15360288.2023.2174633
- Taylor DM, Barnes TR, Young AH (2021) The Maudsley prescribing guidelines in psychiatry. John Wiley & Sons

- Toussaint A, Husing P, Gumz A, Wingenfeld K, Harter M, Schramm E, Lowe B (2020) Sensitivity to change and minimal clinically important difference of the 7-item Generalized Anxiety Disorder Questionnaire (GAD-7). J Affect Disord 265:395–401
- Trotti A, Colevas AD, Setser A, Rusch V, Jaques D, Budach V, Langer C, Murphy B, Cumberlin R, Coleman CN, Rubin P (2003) CTCAE v3.0: development of a comprehensive grading system for the adverse effects of cancer treatment. Semin Radiat Oncol 13:176–181
- Troup LJ, Erridge S, Ciesluk B, Sodergren MH (2022) An assessment of current and previous exposure to illicitly obtained cannabis in UK medical cannabis patients. International Cannabinoid Research Society, Galway, Ireland, 25/06/22 30/06/22
- van Hout B, Janssen MF, Feng YS, Kohlmann T, Busschbach J, Golicki D, Lloyd A, Scalone L, Kind P, Pickard AS (2012) Interim scoring for the EQ-5D-5L: mapping the EQ-5D-5L to EQ-5D-3L value sets. Value Health 15:708–715
- von Elm E, Altman DG, Egger M, Pocock SJ, Gotzsche PC, Vandenbroucke JP, Initiative S (2008) The Strengthening the Reporting of Observational Studies in Epidemiology (STROBE) statement: guidelines for reporting observational studies. J Clin Epidemiol 61:344–349
- Yang X, Fang Y, Chen H, Zhang T, Yin X, Man J, Yang L, Lu M (2021) Global, regional and national burden of anxiety disorders from 1990 to 2019: results from the Global Burden of Disease Study 2019. Epidemiol Psychiatr Sci 30:e36

Previous publication This original paper has not been previously published or simultaneously submitted for publication elsewhere. The data has been presented as a poster at the International Cannabinoid Research Society Conference, 2022.

Publisher's note Springer Nature remains neutral with regard to jurisdictional claims in published maps and institutional affiliations.

