ORIGINAL ARTICLE

State of the art in production, properties and applications of the microcrystalline sintered corundum abrasive grains

Krzysztof Nadolny

Received: 11 February 2014 / Accepted: 23 June 2014 / Published online: 3 July 2014 © The Author(s) 2014. This article is published with open access at Springerlink.com

Abstract The following article presents the current state of knowledge about technologies connected with microcrystalline sintered corundum against the backdrop of present abrasive products and the contemporary grains market. The complementary presentation of issues related to the microcrystalline sintered corundum abrasive grains, which constitute an important group of abrasives used in modern grinding technology, was given. The most important stages in the development of sintered corundum grains production technology, from the 1960s to current developments (nanocrystalline sintered corundum) in this field, were presented in chronological order. The production technology, properties, working conditions, wear phenomena and most important areas of application of such abrasive grains were described. Particular attention was paid to the wear phenomena of microcrystalline sintered corundum abrasive grains occurring during the grinding process. The collection of phenomena affecting the extension of the life of these types of grain in comparison with the white fused alumina grains were described. Moreover, forecasts concerning the development of abrasive grains of micro- and nanocrystalline sintered corundum were presented.

Keywords Abrasive grains \cdot Sintered corundum \cdot Microcrystalline sintered corundum \cdot Nanocrystalline sintered corundum \cdot Sol-gel sintered alumina \cdot Microcrystalline Al₂O₃

K. Nadolny (🖂)

1 Introduction

Modern grinding processes guarantee highly machined surface quality, alongside increased machining efficiency. This is primarily achieved through the application of new abrasive materials, developing new kinematic variations and modifications of the grinding process parameters, or through the introduction of modifications in the grinding wheel structure (Fig. 1) [1-3]. These aspects are very often closely connected with each other, and for example, the effective realization of rough and finish grinding in a single working pass of the grinding wheel is connected with the proper modification of its structure [4, 5].

As the statistics concerning world production of abrasive grains show [6, 7], grains made from conventional materials, such as fused alumina (Al_2O_3) and silicon carbide (SiC), whose annual production amounts to 2,200,000 tonnes (Fig. 2a), are still the largest group of abrasives. The yearly production of so-called superhard abrasive grains, which includes natural and synthetic diamonds, as well as mono- and microcrystalline cubic boron nitride (cBN), is approximately 11,150 tonnes (Fig. 2b).

Super-hard machining using cBN abrasive grains has many advantages over conventional machining, especially in the grinding of difficult-to-cut steels and non-ferrous metals. The reduced wear of cBN grinding wheels makes it possible to reach high degrees of form and dimensional tolerance. In the case of steels which are difficult to cut, there is less influence on the workpiece surface layer because of the higher thermal conductivity of cubic boron nitride, resulting in a longer service life compared with grinding using conventional abrasives. Also, diamond has a very high heat conductivity in comparison with corundum or silicon carbide, but because of its chemical affinity, it cannot be used for grinding of ferrous materials [8-12].

Department of Production Engineering, Faculty of Mechanical Engineering, Koszalin University of Technology, Raclawicka 15-17, 75-620 Koszalin, Poland e-mail: krzysztof.nadolny@tu.koszalin.pl

Fig. 1 Main trends of development in grinding processes using grinding wheels

Development trends in grinding processes					
+		ŧ	ł		
New abrasive materials, coatings and shapes of abrasive grains	New kinematic variation in grinding processes	Modification of construction of grinding wheels	Other trends		
 Microcrystalline corundum grains sintered in Sol-Gel process 	 High-Speed Grinding (HSG) High-Efficiency 	 Grinding wheels with mixed abrasive grains Macrodiscontinuities 	 Ultrasonic Grinding Vibration Grinding 		
- Sintered corundum grains of atypical	Deep Grinding (HEDG)	of the grinding wheel - Grinding wheels	 Vacuum Grinding Dry Grinding 		
shape (TG, TGP, SGP, SGA, SGB, SGG, SGR)	- Speed Feed Grinding (SFG)	impregnated with anti-adhesion agents	- Cryogenic Grinding		
- Alumina bubble corundum grains	- Speed Stroke Grinding (SSG) - Continous	- Grinding wheels with zone-diversified structure	- Abrasive Electro-Discharge Grinding		
- Coated abrasive grains	Path-Controlled Grinding (CPCG)	 Microdiscontinuities of active surface of the grinding wheel 	- Abrasive Electro-Chemical		
- Aggregate abrasive grains etc.	- Traverse Grinding, Peel grinding etc.	- Grinding wheels with internal cooling system	Grinding - etc.		
- 0.0.	- 0.0.	etc.			

Comparing amounts from Fig. 2, it can be observed that despite the increased popularity of machining using tools made from super-hard abrasive grains, they are only approximately 0.05 % of the world production of abrasives.

Approximately 60 % of all produced corundum types are applied as abrasives [13]. The remaining part of production of fused aluminium oxide is applied mostly in the further production of high-class fire-resistant products for foundries, as well as the steel and glass industries [14].

The largest group among abrasive products produced from abrasive grains are bonded tools (such as grinding wheels and abrasive segments), whilst coated abrasives (such as abrasive papers and canvas, as well as the discs and flap discs made from them) are produced in smaller quantities. Abrasive grains destined for machining with loose abrasives are less frequently produced (Fig. 3).

The presented market analyses show that the dominant group are bonded tools made from conventional abrasive grains, mostly from synthetic corundum found in a variety of fused alumina forms or sintered corundums.

In view of the above, modern varieties of conventional abrasive grains, especially abrasives from Al₂O₃, should be expected to be used more and more often. The most important of these are microcrystalline sintered corundum grains whose trade names are as follows: SGTM, SGATM, SGBTM, SGGTM, SGRTM, SGRTM, TGTM, TGTM, TGTM, TGXTM, XGTM (Saint Gobain Abrasives—Norton), CubitronTM, Cubitron 321TM, Cubitron 324TM, Cubitron 421TM and Cubitron IITM (Minnesota Mining & Manufacturing—3M) and Sapphire BlueTM (Hermes Schleifmittel) [8-12, 16-22].

Microcrystalline sintered corundum belongs to the family of abrasive materials built from crystalline Al_2O_3 (corundum) and a low amount of dopes. The most popular abrasive in this group is fused alumina (also known as electrocorundum) which is obtained during the process of melting bauxite or aluminium oxide in resistance-arc furnaces [8, 9, 11, 12, 20].

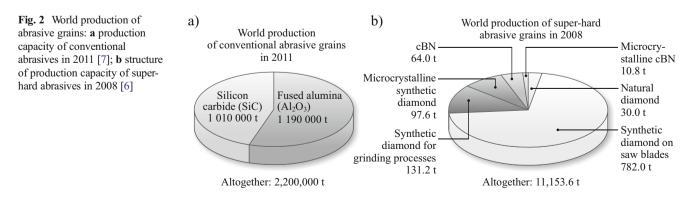
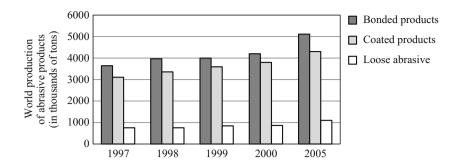


Fig. 3 Market structure of abrasive products between the years 1997 and 2005 [15]



There are two types of fused alumina depending upon oxide content (TiO₂, SiO₂, Fe₂O₃, CaO, MgO and Na₂O): brown fused alumina (BFA) and white fused alumina (WFA). Moreover, special fused alumina varieties are produced such as chromic, titanium and zirconic corundum, as well as monocorundum and sintered or spherical corundum (also known as bubble corundum) [8, 9, 11, 12, 20].

The main objective of the paper is the complementary presentation of issues related to the microcrystalline sintered corundum abrasive grains, which today constitute an important group of abrasives used in modern grinding technology. Moreover, it can be assumed that in the future, the applications for such abrasives formed from micro- and nanocrystalline alumina oxide will dynamically expand, because of their affordable price and their greater efficacy within the grinding process, particularly compared with white fused alumina.

2 Sintered corundum

The sintered corundum production technology was developed in 1963 by the Norton company [23]. It consists of a concentrated slurry of fine-grained bauxite, granulation to the desired grain size and sintering in 1,600 °C. This technology offers the possibility of forming cylindrical, prismatic or cannular sintered rods from crystallites sized 1 to 5 μ m. Figure 4 presents a view of zirconic sintered corundum. Sintered corundum abrasive grains were marked as 76A, whilst the grinding wheels made from them are used mainly in rough and high-efficiency grinding processes within the mining industry, at speeds of up to 80 m/s.

3 Microcrystalline sintered corundum

The 1980s witnessed intensive works on a new generation of sintered corundum characterized by microcrystalline, or even submicrocrystalline, structure. In 1981, the 3M company (Minnesota Mining & Manufacturing) developed an abrasive from microcrystalline sintered corundum under the trade name of CubitronTM, which was used in disc grinding wheels. It was a chemically precipitated and sintered material characterized by a multiphase composite structure [25-29]. The meaning of this material for abrasive grinding was, however, noticed a few years later when the Norton company patented the abrasive material called SG[™] in 1986. It was microcrystalline sintered corundum produced using the sol-gel technology, sintering sub-micron-powder Al₂O₃, known from processes used to produce special ceramics [30]. The grain shape and proportions could be controlled by extruding slurry. The microcrystalline sintered corundum abrasive grains are also produced by the Hermes Schleifmittel company, under the trade name Sapphire Blue[™] [8-12, 16-22].




Fig. 4 Zirconic sintered corundum abrasive grains: a overall view—magnification×4; b abrasive grain magnitude×40; c microstructure of the abrasive grain—magnification×2,000 [24]

3.1 Production of microcrystalline sintered corundum grains

Microcrystalline sintered corundum grains are produced in a chemical process in which microcrystalline alumina oxide, acquired using the expensive sol-gel technology, is sintered [8, 10-12, 20, 25-28]. Figure 5 presents the stages of production of microcrystalline sintered grains with the described method.

The initial material is boehmite (γ -ALOOH), previously synthesized during the process of hydrolysis of alumina aloxite. The boehmite, obtained in this way, is characterized by a high degree of cleanness, a large absolute surface (200–300 mm²/g) and small-sized particles (5 nm) [10, 29]. Next, water is added to powdered boehmite and it is mixed with it with the addition of a peptizing substance (usually nitric acid) to obtain a colloidal solution of boehmite particles dispersed in fluid and called sol (if water is the liquid, then it is called hydrosol). Next, nitric acid, or a nitrate solution, is added to sol in order to obtain gel through dehydration and polymerization. The nitric acid is, on the one hand, used as a peptizer in the creation of sol and, on the other, to form gel. This proves how important the relation of the added components volume (water, acid and boehmite) is in the sol-gel process [10].

As a result of gelation, boehmite is evenly dispersed in the obtained mass which is then dried and rolled at a temperature of approximately 80-100 °C. The fragile dough obtained in this way is fragmented so that it can be sieved and separated into grain factions of the desired size at later stages of the process. At this level, the grains still contain alumina hydroxide in the boehmite phase. Next, the grains undergo initial heat processing at a temperature of 450-550 °C, during which the alumina hydroxide is transformed into a temporary phase

 γ -Al₂O₃. Nitrogen is released, as residues of acid and water, in the reaction between the boehmite and z γ -Al₂O₃. This low-temperature roasting is marked in Fig. 5 as calcination.

The last stage of production of microcrystalline sintered grains is atmospheric sintering during which the temperature is systematically increased until it reaches 1,200–1,500 °C [10]. The obtained material is then sieved and sorted into particular grain sizes in accordance with the norms (ISO, FEPA) [31-33].

3.2 Properties of microcrystalline sintered corundum grains

Microcrystalline sintered corundum is characterized by similar hardness and greater ductility than fused alumina oxide grains, which translates into a greater resistance to brittle fracture [34]. Figure 6 presents a comparison of abrasive and cutting materials' resistance to brittle fracture, as well as their hardness.

The next images present microscopic views of SGTM, Cubitron 321TM and Sapphire BlueTM grains (Fig. 7), as well as SEM images of the SGTM grain microstructure produced by the Norton company (Fig. 8).

Compared to white fused alumina, microcrystalline sintered corundum grains are about 5 % harder (Table 1). Their shape is similar to the standard form of white fused alumina but is characterized by greater uniformity of shape and size. The grains are composed of a large number of minor crystallites, connected through a thin crystalline layer (Fig. 8b) [34].

As the grains of white fused alumina are characterized by a polycrystalline structure, with preferential crystallographic planes, they crack parallel to these planes (according to the

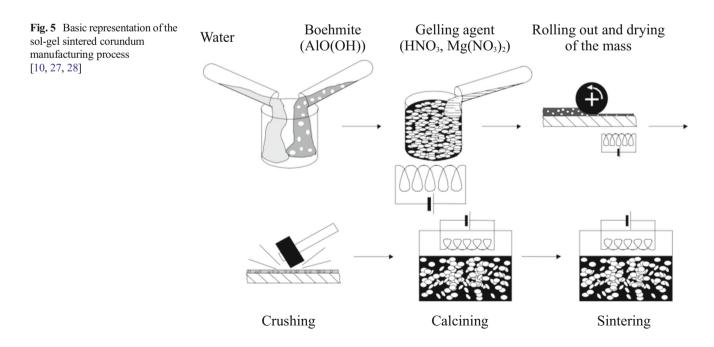
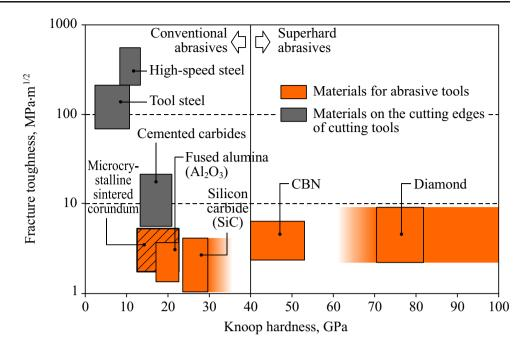


Fig. 6 Hardness and fracture

materials for cutting tools [34]

toughness of abrasives and



crystallographic layout) under the influence of strain. Such a process results in the loss of considerable grain mass, which is additionally enhanced by defects in the grain that cause microchipping. The dressing process also leads to dulling of the grinding wheel active surface through flattening of the grain corners. The reason for this is the fact that WFA grains are usually single crystallites [10, 20, 34].

A microcrystalline sintered corundum grain has a submicrocrystalline structure, with particles sized 0, 1– 5 µm (however, usually <1 µm). For reference, the size of sintered corundum crystallites is similar to the nominal grains size or slightly smaller. Such a structure results in the greater value of the critical stress intensity factor K_{Ic} of the grain. Proper selection of grinding and grinding wheel dressing parameters makes it possible for the phenomenon of abrasive grain self-sharpening to occur, which is caused by microparticles breaking out off of the grinding wheel, which causes the creation of sharp corners and cutting edges. As a result, it is possible to limit the grinding wheel wear through creation of a greater number of active apexes on its active surface [35].

Abrasive grains made from microcrystalline sintered corundum are more durable and maintain their shape longer than those made from white fused alumina. This is due to the fact that the working time between subsequent dresses can be prolonged by up to 80 %. Laboratory tests prove that the service life of such grinding wheels was 5 to 36 times greater [36] and, in some cases, even up to 70 times greater [37] than in the case of those with WFA. The machining efficiency obtained by grinding wheels with microcrystalline Al_2O_3 grains is far greater (even 10 times [37]).

In relation to cBN, microcrystalline Al₂O₃ is up to 30 times cheaper and does not have such high requirements concerning





Fig. 7 View of the microcrystalline sintered corundum grains: a SGTM grains—magnification×100; b Cubitron 321^{TM} —magnification×50 [16]; c Sapphire BlueTM grains—magnification approx. ×500 [21]

Fig. 8 Microscopic view of the SGTM grains microstructure: **a** magnification×1,000; **b** magnification×10,000



the grinding wheels. The conditioning (profiling, sharpening and cleaning) of grinding tools from microcrystalline sintered corundum resembles that of conventional grinding wheels. The cooling and lubrication systems face similar requirements. In order to make full use of abrasive tools from microcrystalline Al_2O_3 , greater attention should be paid to the dressing procedure. The best results are obtained when rotating dressing tools are used. Stationary dressing tools are not completely disregarded, though microcrystalline diamond grains are preferable (MKD) [38, 39].

3.3 Working conditions and the phenomena of microcrystalline sintered grain wear

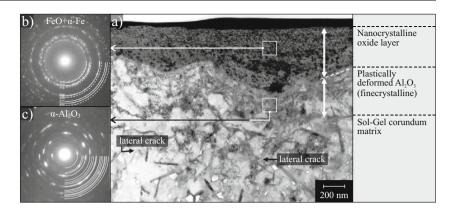
The efficiency of grinding with abrasive tools from various abrasive materials is highly dependent on the conditions in which the grains work and on the dominant wear processes, including the comprehensive system of phenomena that combine chipping, plastic deformations and chemical reactions [40, 41]. The microfractures present in the abrasive develop

into fracture systems when the strains reach their critical values, which leads to chipping of grain microfragments [42]. Microcrystalline alumina oxide grains can also be worn down as a result of plastic deformations, which result from the slippage and twinning of single crystallites [43, 44]. It was also proved that with a limited number of slippage systems, the grain wear intensity is highly dependent on the crystal orientation [45]. The process of plastic deformations of polycrystalline corundum is closely related to the crystal size and the level of strains [46, 47]. As the crystal size and load decreases, the grain deformation process changes from dominant slippage into diffusion creep and slippages along the crystal borders. However, the microcrystalline sintered corundum grain wear processes have not been examined sufficiently recently. The existent descriptions usually presented the advantages of grain crystal chipping and their selfsharpening through the uncovering of large numbers of new sharp corners. However, most works have skipped the interdependences between the chipping, plastic deformations, chemical reactions and diffusion that take place on the grain active apexes.

	White fused alumina 99A	Microcrystalline sintered corundum	cBN
Full name	Fused alumina Al ₂ O ₃	Microcrystalline sol-gel sintered alumina	Cubic boron nitride
Chemical composition	Al ₂ O ₃ 99.7 % SiO ₂ 0.01 % Fe ₂ O ₃ 0.02 % Na ₂ O 0.16 % CaO+MgO 0.02 %	Al ₂ O ₃ 95–99 % MgO/Fe ₂ O ₃ 0–5 %	~43.6 % B ~56.4 % N
Crystal size	~10 µm	<1 µm	from ~10 µm (monocrystalline) to <1 µm (microcrystalline)
Shape	Pointed, sharp	Pointed, very sharp	Block (hexagonal) or irregular, very sharp
Specific density	3.96 g/cm ³	3.87 g/cm ³	3.48 g/cm ³
Knoop hardness HK	20.3 GPa	21.5 GPa	42–54 GPa
Ductility	2.0 MPa \cdot m ^{1/2}	$3.7 \text{ MPa} \cdot \text{m}^{1/2}$	_
The critical stress intensity factor K_{Ic}	2.7 MPa \cdot m ^{1/2}	$3.5-4.3 \text{ MPa} \cdot \text{m}^{1/2}$	$3.7 \text{ MPa} \cdot \text{m}^{1/2}$
Coefficient of friction (hardened steel)	0.34	0.19	0.19
Thermal conductivity coefficient λ	27–35 W/m·K	27–35 W/m·K	240–1,300 W/m·K

Table 1 Composition and properties of white fused alumina, microcrystalline sintered corundum and cubic boron nitride (cBN) abrasives [10, 20]

Fig. 9 TEM cross-section of microcrystalline sintered corundum surface (a) with diffraction patterns obtained from the oxide layer (b) and plastically deformed layer (c) [40, 41]



Works [40, 41] were the first ones to present in detail the processes of grinding and wear of Al₂O₃ grains with microcrystalline structure. They prove that the excellent cutting capacity of these grains is closely connected with the tribological properties of the smoothed out surfaces of cutting apexes in the zone of contact with the machined material. Under the influence of strain and temperature, the abrasive microcrystalline sintered corundum grain apexes are plastically deformed, thus creating flat surfaces of contact with the machined material. The contact between the abrasive grain apex and the machined material causes the dispersion of a large amount of energy and a local temperature rise, which melts the thin surface layer. The alloy consists of a phase with a decreased melting temperature, which, in the case of steel 100Cr6, results in the creation of iron oxide FeO and a liquid phase with high cohesiveness (Figs. 9 and 10). This considerably decreases both wear and friction in the contact zone.

Catastrophic chipping of larger grain fragments stops at the microcrystalline borders, as a result of which the cracks remain close to the surface and do not propagate deep into the grain, as in the case of polycrystalline Al_2O_3 grains. The excellent cutting capacity of the microcrystalline grains can also be explained by the stable slippage conditions on the grain flat surfaces, created behind the cutting edges. As a result, microcrystalline sintered corundum makes it possible to increase the grinding efficiency with limited abrasive grain wear [40, 41].

The results of the author's own research confirm such a model of microcrystalline sintered corundum grain wear.

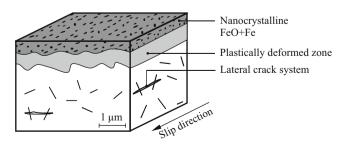


Fig. 10 Schematic illustration of the structure of the smoothed surface of microcrystalline sintered corundum [40]

The following results were obtained on the universal grinder RUP 28P made by Mechanical Works Tarnow SA (Poland) equipped with a spindle-type EV–70/70–2WB produced by Fisher, Switzerland (maximum rpm 60,000/min, power of machine cutting 5.2 kW) and shown in Fig. 11.

Selected results of the internal cylindrical plunge grinding with oscillations of 100Cr6 steel, using a grinding wheel with microcrystalline sintered corundum grains, were given in Fig. 12. Changes in the value of the analyzed parameters indicates the stable operation of the test wheel over a long period of time whilst obtaining the assumed quality of the workpiece surface ($Ra < 0.63 \mu m$).

Figure 13 shows SEM views of the grinding wheel active surface with microcrystalline sintered corundum grains after 100 min of internal cylindrical plunge grinding with oscillations of 100Cr6 steel.

The conducted analyses, performed during the research, on various types of cylindrical grinding (reciprocal, plunge and traverse internal cylindrical grinding) showed that the dominant microcrystalline active abrasive grain apex wear phenomenon is the creation of flat surfaces as a result of their


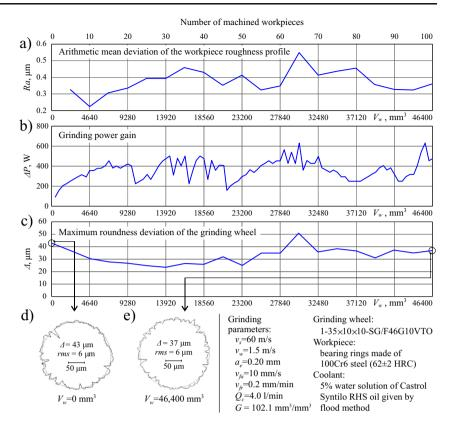


Fig. 11 General view of the experimental setup

Fig. 12 Selected results of the internal cylindrical plunge grinding with oscillations of 100Cr6 steel using a grinding wheel with microcrystalline sintered corundum grains: a arithmetic mean deviation of the workpiece roughness profile *Ra*; **b** grinding power gain ΔP ; c maximum roundness deviation of the grinding wheel Δ ; d circumference profile of the grinding wheel after dressing; e circumference profile of the grinding wheel after grinding tests (rms root-mean-square roundness deviation from mean circle, v_s grinding wheel peripheral speed, ae working engagement/ machining allowance, v_{fa} axial table feed speed, v_{fr} radial table feed speed, Q_c grinding fluid flow rate, V_w material removal, G grinding indicator)




plastic flow (Fig. 13a) [48]. This phenomenon was common on the grinding wheel active surfaces and did not exert a negative influence on the obtained removal rate or the quality of the machined surface.

It was also observed that the phenomenon of the oxide layer shedding and the plastically deformed grain layer occurs periodically on the smoothed out surfaces of the active apexes. This process is caused by fatigue and thermo-fatigue wear, as a result of which sharp edges of crystals located below the plastically deformed surface layer are uncovered (Fig. 13b).

To sum up, the processes of poly- and microcrystalline alumina oxide grains wear processes can be compared, as presented in Fig. 14. In the case of fused alumina with a polycrystalline structure (e.g. WFA 99A), depending on the grain load, whole or large parts of abrasive grains, may be chipped out as a result of easy propagation of fractures along the crystallographic borders of large-sized grains. Small surfaces of grain are also smoothed out, which is caused by plastic flow at high temperatures (Fig. 14a).

Whilst in the case of microcrystalline grains, the chippings usually occur only in microcrystals, with the large surfaces of grain apexes becoming smoothed out and the surface layer getting periodically peeled off, revealing the sharp edges of the crystals located further under the surface (Fig. 14b). The processes of microcrystalline sintered grains being worn down

Fig. 13 SEM views of the grinding wheel active surface with microcrystalline sintered corundum grains after internal cylindrical plunge grinding with oscillations of 100Cr6 steel: a smoothed grain vertexes; b exfoliation of plastically deformed top layer of the grain



Grinding parameters: v_s =60 m/s; v_w =1.5 m/s; a_e =0.20 mm; v_{ja} =10 mm/s; v_{jr} =0.2 mm/min; Q_c =4.0 l/min; Grinding wheel: 1-35×10×10-SG/F46G10VTO | Workpiece: bearing rings made of 100Cr6 steel (62±2 HRC) Coolant: 5% water solution of Castrol Syntilo RHS oil given by flood method Surface condition: after grinding of 100 workpieces (V_w =46,400 mm³)

are captured in a series of microscopic SEM images registered on the active surface of the grinding wheel with SGTM grains after internal cylindrical grinding in steel 100Cr6. These images are presented in Fig. 14c.

In macro-scale, using grinding wheels with microcrystalline sintered corundum does not create additional requirements in relation to other tools made from conventional abrasives. Both the selection of the process parameters as well as grinding conditions (forces, temperature, etc.) are similar to grinding processes conducted using other abrasives based on Al₂O₃. The main advantage of grains with microcrystalline structure is the possibility they offer of extending the period between dressing cuts (extending tool life), as well as increasing the material removal rate and reducing the risk of defects caused by grinding wheel wear [10, 20, 34].

4 Microcrystalline sintered corundum with an elongated shape

The next step in the development of grinding technology, related to microcrystalline sintered corundum grains, was the creation of varieties of extruded and sintered grains characterized by an elongated shape. An example of this is the TGTM abrasive presented by the Norton company in 1993, and

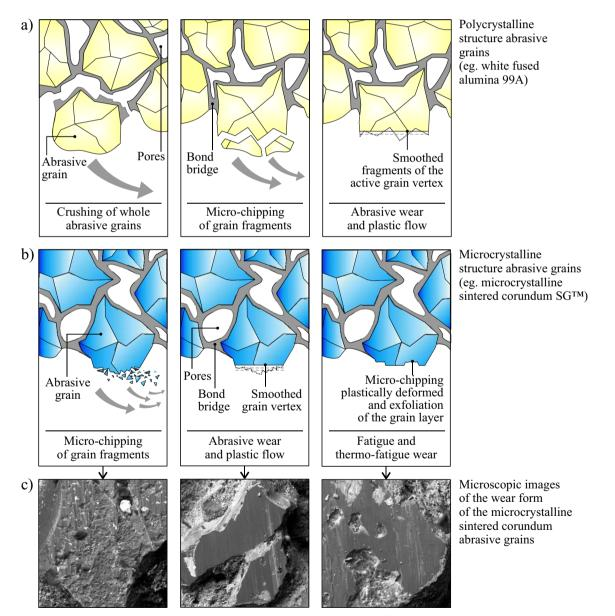


Fig. 14 Grain breakdown models in grinding wheels with polycrystalline (a) and microcrystalline (b, c) alumina abrasives (based upon drawings of the Rappold Winterthur Group and the author's own materials)

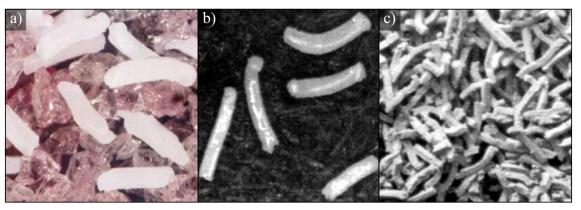


Fig. 15 View of the microcrystalline sintered corundum grains with elongate shape: a TGTM grains with dimension proportion 4:1 mixed with CrA grains; b TG2TM grains with shape proportion 8:1; c Norton's AltosTM wheel structure with TG2TM grains [49, 50]

characterized by the relation of length to the maximum lateral size 4:1 (Fig. 15a) or grains with proportion 8:1 (Fig. 15b) marked as $TG2^{TM}$ [49, 50].

In 1995, the same concern presented a hybrid abrasive, a mixture of chrome fused alumina (CrA) and sintered grains of TG[™] type under the trade name TGP[™]. The aim of creating such abrasive materials was to equip them with particular properties that would meet the abrasive machining conditions, i.e. greater precision and increased material removal efficiency resulting in the improved quality of the machined surface. In seeking to increase the efficiency of grinding with grains of elongated shape, there is a tendency towards the regular layout and optimum grain orientation of such grains within the grinding wheel volume. Microcrystalline sintered corundum grains with elongated shape make it possible to create tools with a very open structure (Fig. 15c), which facilitates the liquid coolant reaching the grinding zone. In particular, applications, e.g. in grinding hard-to-cut materials such as Inconel® or Rene®, the hardness, size and coolant capacity make it possible to obtain a cutting capacity that exceeds the CBN grains by an order of magnitude [8].

5 Nanocrystalline sintered corundum

The development of microcrystalline sintered corundum grains obtained using the sol-gel technology is heading towards obtaining structure with smaller crystals. In 2008, the

Fig. 16 Comparison of the microstructure of the sintered corundum grains type SG^{TM} (a) and type NQ^{TM} (b) which are used in the QuantumTM grinding wheels by Norton [51]

🖄 Springer

Norton company introduced QuantumTM grinding wheels with new generation microcrystalline sintered corundum grains, marked NQTM [51]. This abrasive is characterized by far smaller crystallites in comparison with SGTM grains (Fig. 16). However, this is still not enough for the crystals to be labelled nano.

It was only in 2008 when the first reports appeared about abrasive grains from nanocrystalline sintered corundum whose average grain size was below 100 nm [52-54] (60 nm [55]), which is produced with the sol-gel technology using the two-level sintering method in 1,150–1,300 °C [52-54]. The grain growth is considerably limited through sintering temperature control and the application of compounds supporting sintering such as MgO–CaO–SiO₂, during the last of the two-level sintering stages. Material of high-density (over 99 % of the theoretic density), characterized by grain sizes approximately 10 times smaller than is the case during traditional sintering processes, is obtained as a result of such processes [54]. The microstructure of nanocrystalline sintered corundum grains obtained with this method is uniform and devoid of excessively developed crystals, as presented in Fig. 17.

The technology of obtaining such grains is still developing and aims at obtaining ever greater crystal density, limiting their size and decreasing the sintering temperature [56].

The application of abrasive grains that possess a nanocrystalline structure in grinding aims to enable a change in the wear mechanism of the grain from the micro- to the nanoscale.





Fig. 17 Microscopic view of the nanocrystalline sintered corundum microstructure:
a magnification×40,000 [53];
b magnification×125,000 [54]



Nanocrystalline structure would allow for nano-crushing of the dulled abrasive grains surface, as well as their regeneration (sharpening). It can therefore be expected to significantly extend the life of tools made from this type of abrasive grain within the grinding processes. An important factor is also the possibility of increasing the grains toughness as a result of its fine crystalline structure.

6 Applications of microcrystalline sintered corundum abrasive grains

Abrasive tools made from microcrystalline sintered corundum are used during processes for grinding tool steels, bearing ring steels and nickel superalloys (e.g. Inconel[®], Incoloy[®], etc.). These grinding wheels are used in grinding processes in which precise machining should be accompanied by optimization of productivity and machining costs. These processes include, among others, surface grinding and cylindrical grinding, as well as grinding flutes on cutting tools [57]. These abrasive grains are widely used in almost all grinding options (either dry or using coolants), using iron and non-iron materials with a hardness 30–67 HRC [10].

The most important application areas of microcrystalline sintered corundum abrasive grains are given in Table 2.

7 Summary

This paper presented the current state of knowledge regarding production technology, properties, working conditions, wear phenomena and applications of microcrystalline corundum grains. This enabled the following conclusions to be drawn:

- The main group of abrasives currently produced and utilised are now conventional abrasive grains based on Al₂O₃ and SiC,
- Among the abrasives based on Al₂O₃, microcrystalline sintered corundum grains have become ever more important. This is due to the unique advantages resulting from their microstructure, such as the following: relatively higher toughness and ductility as well as higher critical stress intensity factor K_{Ic} ,
- The ability to extend the life of tools made with microcrystalline sintered corundum abrasive grains are strongly influenced by the specific phenomena occurring in microareas on the active grain vertexes,
- The current range of applications of these grains, within the field of grinding technology, is very broad and includes, among others, the following: grinding of steel, non-ferrous metals, wood and plastics.

It is estimated that in the future, abrasives formed from micro- and nanocrystalline alumina oxide, and new ones

Range of applications	Grinding process	Materials
 Grinding wheels (mostly with ceramic bond) Grinding belts 	 External grinding Internal grinding Centreless grinding Surface grinding Profile grinding Thread grinding Tool grinding Gear flank grinding High performance belt grinding 	 Unalloyed Alloyed Untempered Tempered steels up to 63 HRC Specially tempered steel more than 63 HRC Tool steel High speed steel Casting Non-ferrous metals Wood Plastics

 Table 2 Application areas of microcrystalline sintered corundum abrasive grains [10]

obtained in chemical precipitation or sintering processes, will dominate the market for conventional abrasive grains. This is also connected with a drop in the prices of these abrasives, which is as a result of their increased production in developing countries, such as China or Brazil [11]. At present, the price of microcrystalline sintered corundum is approximately 2–3 times higher than that of their fused alumina counterparts [38, 39]. Taking into consideration the considerably greater cutting capacity and resistance to wear of the microcrystalline sintered corundum, it is more than likely that it will be systematically popularized in relation to the processes of precise abrasive assisted machining.

Open Access This article is distributed under the terms of the Creative Commons Attribution License which permits any use, distribution, and reproduction in any medium, provided the original author(s) and the source are credited.

References

- Nadolny K (2012) The effect of integrating the structural modifications of the grinding wheel upon the internal cylindrical grinding process. Arch Civ Mech Eng 12:60–67
- Nadolny K (2013) A review on single-pass grinding processes. J Cent South Univ 20:1502–1509
- Nadolny K (2013) Microdiscontinuities of the grinding wheel and their effects on its durability during internal cylindrical grinding. Mach Sci Technol 17:74–92
- Herman D, Plichta J, Nadolny K (2006) New ceramic abrasive tools for rough and finishing grinding in one pass. Mater Sci Forum 526: 163–168
- Slowinski B, Nadolny K (2007) Effective manufacturing method for automated inside diameter grinding. J Adv Mech Des Syst Manuf 1: 472–480
- 6. Kane TM (2009) Global markets and applications of superabrasive materials. http://superabrasives.org/members/membersonly/marketstudies/2009GlobalMarketsandApplications ofSuperabrasiveMaterials.pdf. Accessed 26 January 2012
- U.S. Geological Survey (2012) Mineral commodity summaries, abrasives (manufactured)
- Jackson MJ, Davim JP (2010) Machining with abrasives. Springer, New York
- Klocke F (2000) Mikrokristallines Aluminiumoxid macht CBN Konkurenz, Wirtschaftlich mit hohem Zerspanungsvolumen. Ind Anz 122:49–50
- Klocke F (2009) Manufacturing processes 2: grinding, honing, lapping. Springler-Verlag, Berlin
- Marinescu ID, Hitchiner M, Uhlmann E, Rowe WB, Inasaki I (2007) Handbook of machining with grinding wheels. CRC Press, Boca Raton
- Marinescu ID, Rowe WB, Dimitrov B, Inasaki I (2004) Tribology of abrasive machining processes. William Andrew Inc., Norwich
- 13. Backus R (2007) Uphill struggle. Ind Min 12:32-38
- Doral Fused Materials Pty Ltd (2012) White fused alumina application. http://www.afm.com.au/view/products/#white. Accessed 14 January 2012
- 15. BBC Research (2001) Abrasive products: materials, applications and markets
- 16. 3M company (2006) 3M Cubitron[™] abrasive grain brochure

- 17. Bange DW (1998) Sol-gel abrasive makes headway. Tool Prod 63: 82–84
- Holland T (1994) Don't be scared off higher-tech grinding. Metalwork Prod 138:48
- 20. Rowe WB (2009) Principles of modern grinding technology. William Andrew, Burlington
- 21. Sapphire Blue® Ceramic Grain (2012) http://www.hermesabrasives. com/info/sapphireblue.html. Accessed 14 January 2012
- Tönshoff HK, Karpuschewski B, Mandrysch T, Inasaki I (1998) Grinding process achievements and consequences on machine tools challenges and opportunities. CIRPAnn-Manuf Technol 47:651–668
- 23. Ueltz HFG (1963) Abrasive grain. U.S. Patent No. 3079243
- Nizankowski C (2002) Manufacturing sintered corundum abradants. Arch Civ Mech Eng 2:53–64
- Baumann S, Maier HR, Engelhorn R, Klocke F (2003) Sol-Gel-Korunde f
 ür die Schleifbearbeitung, Teil 1. Keram Z 55:496–499
- Baumann S, Maier HR, Engelhorn R, Klocke F (2003) Sol-Gel-Korunde f
 ür die Schleifbearbeitung, Teil 2. Keram Z 55:606–609
- Stark C (1997) Leistungsvermögen und Potentiale verschleißfester Schleifmittel auf Unterlage. Schleiftechnik im Wettbewerb. VDI Verlag GmbH, Düsseldorf
- Uhlmann E (1996) Entwicklungsstand von Hochleistungswerkzeugen mit mikrokristalliner Aluminiumoxidkörnung. Vortrag zum 8. Int. Braun-schweiger Feinbearbeitungskolloquium
- Cottringer TE, Van de Merve RH, Bauer R (1986) Abrasive material and method for preparing the same. U.S. Patent No. 4623364
- FEPA-Standard 42-1:2006 Grains of fused aluminium oxide, silicon carbide and other abrasive materials for bonded abrasives and for general applications. Macrogrits F 4 to F 220
- ISO 8486-1:1996 Bonded abrasives—determination and designation of grain size distribution—part 1: macrogrits F4 to F220
- ISO 8486-2:2007 Bonded abrasives Determination and designation of grain size distribution – Part 2: Microgrits F230 to F2000
- Helletsberger H, Noichl J (1993) Einsatzbereiche von Schleifstoffen. Grenzwerte und Wirtschaftlichkeit von Korund, Sinterkorund und CBN. Tech Rundsch 85(13):24–28
- Matsuo T (1993) Recent researches on high efficiency and heavy duty grinding. Int J Jpn Soc Precis Eng 27:303–306
- 36. Jones R (1996) Getting to grips with grinding. Metalwork Prod 140(9):31-34
- Merkel P (1991) Zwischen Korund und CBN. Viel mehr Schneiden pro Schleifkorn. Ind Anz 113(7):10–12
- Grinding wheel and abrasives basics (2012) http://www. georgiagrindingwheel.com/grindingwheels_basics.htm. Accessed 20 January 2012
- Narbut N, Stafford T, Tartaglione J (2012) Grinding with segments. Cutting tool engineering. http://www.ctemag.com/dynamic.articles. php?id=101. Accessed 20 January 2012
- Klocke F, Engelhorn R, Mayer J, Weirich T (2002) Microanalysis of the contact zone of tribologically loaded secondphase reinforced sol-gel-abrasives. CIRP Ann-Manuf Technol 51:245–250
- Mayer J, Engelhom R, Bot R, Weirich T, Herwartz C, Klocke F (2006) Wear characteristics of second-phase-reinforced sol-gel corundum abrasives. Acta Mater 54:3605–3615
- 42. Evans AG (1979) Science of ceramic machining and surface finishing II. US Government Printing Office, Washington
- Kronberg ML (1957) Plastic deformation of single crystals of sapphire: basal slip and twinning. Acta Metall 5:507–524

- 44. Steijn RP (1961) On the wear of sapphire. J Appl Physiol 32:1951– 1959
- Duwell EJ (1962) Friction and wear of single–crystal sapphire sliding on steel. J Appl Physiol 33:2691–2699
- Cannon RM, Rhodes WH, Heuer AH (1980) Plastic deformation of fine-grained alumina (Al₂O₃): I, interface-controlled diffusional creep. J Am Ceram Soc 63:46–53
- Heuer AH, Tighe NJ, Cannon RM (1980) Plastic deformation of finegrained alumina (Al₂O₃): II, basal slip and nonaccommodated grainboundary sliding. J Am Ceram Soc 63:53–61
- Nadolny K, Slowinski B (2011) The effects of wear upon the axial profile of a grinding wheel in the construction of innovative grinding wheels for internal cylindrical grinding. Adv Tribol. doi:10.1155/ 2011/516202
- 49. Norton company (1999) Project Altos brochure
- 50. Norton company (1999) Project Optimos—Grind in the fast line brochure
- Korn D (2011) Reducing fastener grinding costs using advanced abrasives. Mod Mach Shop 11(11)

- Li Z-C, Li Z-H, Zhang A-J, Zhu Y-M (2008) Synthesis processes of nano alumina abrasive. Key Eng Mater 368–372:691–693
- Li Z-C, Li Z-H, Zhang A-J, Zhu Y-M (2009) Influence of thermal treatment conditions on two-dimensional crystal growth of nanocrystal corundum abrasives. Mater Res Bull 44:762–767
- Li Z-C, Li Z-H, Zhang A-J, Zhu Y-M (2009) Synthesis and two-step sintering behavior of sol-gel derived nanocrystalline corundum abrasives. J Eur Ceram Soc 29:1337–1345
- 55. Li Z-C, Li Z-H, Zhang A-J, Zhu Y-M (2009) Synergistic effect of α -Al₂O₃ and (NH₄)₃AlF₆ co-doped seed on phase transformation, microstructure, and mechanical properties of nanocrystalline alumina abrasive. J Alloys Compd 476:276–281
- 56. Li Z-C, Zhang A-J, Li Z-H, Zhu Y-M, Liu L-J, Xiang H (2011) A novel low temperature synthesis technique of sol-gel derived nanocrystalline alumina abrasive. J Sol-Gel Sci Technol 57:24–30
- Heuer W (1990) Gesintertes Aluminiumoxid—ein neuer Schleifstoff zum Innenrundschleifen. Wirtschaftliche Alternative. Ind Anz 112(69):44–46