

RECEIVED: February 28, 2022 REVISED: May 31, 2022 ACCEPTED: June 30, 2022 PUBLISHED: August 4, 2022

Higgs boson decay to charmonia via c-quark fragmentation

Tao Han,^a Adam K. Leibovich,^a Yang Ma^a and Xiao-Ze Tan^{a,b}

^a Pittsburgh Particle Physics, Astrophysics and Cosmology Center,
Department of Physics and Astronomy, University of Pittsburgh,
³⁹⁴¹ O'Hara St, Pittsburgh, PA 15260, U.S.A.
^b School of Physics, Harbin Institute of Technology,
⁹² Xidazhi St, Harbin, 150001, People's Republic of China
E-mail: than@pitt.edu, akl2@pitt.edu, mayangluon@pitt.edu,
xz.tan@pitt.edu

ABSTRACT: We calculate the decay branching fractions of the Higgs boson to J/ψ and η_c via the charm-quark fragmentation mechanism for the color-singlet and color-octet states in the framework of non-relativistic QCD. The decay rates are governed by the charm-quark Yukawa coupling, unlike the decay $H \to J/\psi + \gamma$, which is dominated by the γ^* - J/ψ mixing. We find that the decay branching fractions can be about 2×10^{-5} for $H \to c\bar{c} + J/\psi$, and 6×10^{-5} for $H \to c\bar{c} + \eta_c$. We comment on the perspective of searching for the Higgs boson to J/ψ transition at the High-Luminosity LHC for testing the charm-quark Yukawa coupling.

Keywords: Higgs Properties, Quarkonium

ARXIV EPRINT: 2202.08273

Co	onte	ents	
1	Inti	roduction	1
2	Cal	culational formalism	2
	2.1	Color-singlet states	3
	2.2	Color-octet states	5
	2.3	Electroweak contributions	7
3	Phe	enomenological results	8
	3.1	Standard Model results	8
	3.2	Probing the charm quark Yukawa	11
	3.3	Backgrounds	13
4	Sur	nmary	14
\mathbf{A}	Pol	arization sum	16

1 Introduction

The milestone discovery of Higgs boson (H) at the CERN Large Hadron Collider (LHC) in 2012 [1, 2] was a remarkable success of the Standard Model (SM) of elementary particle physics and the Electroweak Symmetry Breaking mechanism (EWSB). The outstanding results of the Higgs boson studies by the ATLAS and CMS collaborations at the LHC are consistent with the SM prediction within the current accuracy for the gauge boson final states of $\gamma\gamma$, ZZ and WW [3-5], the third generation of fermions for the top quark coupling [6, 7], and the decays to $\tau\bar{\tau}$ [8, 9] and $b\bar{b}$ [10–15]. The Higgs decays to the second generation fermions, however, are much more challenging to observe because of the much weaker Yukawa couplings. While it is promising to observe $H \to \mu^+\mu^-$ with enough integrated luminosity [16, 17] because of the clean signature [18, 19], the $H \to c\bar{c}$ channel would be extremely difficult to dig out of the data because of the daunting SM di-jet background at the hadron colliders. At present, ATLAS and CMS give the upper limit on Higgs direct decay to charm quark mode of $\sigma(pp \to ZH) \times BR(H \to c\bar{c}) < 2.7 \,\mathrm{pb}$ and $\sigma(VH) \times BR(H \to c\bar{c}) < 4.5 \,\mathrm{pb}$, which are about 100 and 70 times greater than the SM prediction, respectively [20, 21]. Many dedicated efforts have been made to tackle the problem from different directions [20–34], with limited successes.

A potentially promising method to separate the large QCD background is to consider the decay of the Higgs boson into charmonium associated with a photon, $H \to J/\psi + \gamma$, with effective triggers of $J/\psi \to \mu^+\mu^-$ plus a photon. The branching fraction for this decay mode has been calculated to be BR $(H \to J/\psi + \gamma) \simeq 2.8 \times 10^{-6}$, within the non-relativistic

quantum chromodynamics (NRQCD) framework [23, 24]. Even though the final state from this decay mode is quite distinctive with $J/\psi \to e^+e^-, \mu^+\mu^-$, the branching fraction is still rather small, far below the currently accessible limits 3.5×10^{-4} and 7.6×10^{-4} , given by ATLAS [35] and CMS [36], respectively. In addition, the dominant J/ψ production is from the "vector meson dominance" contribution $\gamma^* \to J/\psi$, rendering this process insensitive to the $Hc\bar{c}$ Yukawa coupling. Other similar processes have been proposed to study the nature Higgs boson [37–40].

To take advantage of the clear decay of J/ψ , we study another channel with a charmonium production in the Higgs decay

$$H \to c + \bar{c} + J/\psi \text{ (or } \eta_c).$$
 (1.1)

The dominant contribution to these decay processes is the fragmentation mechanism built upon the initial decay $H \to c\bar{c}$, where the enhancements from the fragmentations result in a relatively high rate. Within the NRQCD formalism, some diagrams for this process have been previously calculated in the literature [41, 42]. In this paper, we calculate the full leading-order contributions of the charmonium production in eq. (1.1) via the fragmentation mechanism, including both QCD and QED contributions. We consider J/ψ and η_c production through both the color-singlet and the color-octet Fock states. We find power/logarithmic enhancements to the total decay width due to the fragmentations of the c quark, the photon splitting and the gluon splitting. We also properly take into account the running mass effect for the charm quark and the electroweak (EW) correction to the Higgs decay width, which have been often neglected in the literature. We find that the decay branching fractions can be about 2×10^{-5} for $H \to c\bar{c} + J/\psi$, and 6×10^{-5} for $H \to c\bar{c} + \eta_c$.

In the light of the upcoming LHC Run 3 and the High-Luminosity LHC (HL-LHC) [43], we comment on the perspective on searching for the Higgs boson to J/ψ transition for testing the charm-quark Yukawa coupling, in terms of the signal statistics and the significant background contamination. The higher rate and a clean $J/\psi \to \mu\bar{\mu}$ signal could make this channel searchable by using the existing LHC data or in the future HL-LHC, and potentially improve the sensitivity on testing the Higgs-Charm Yukawa coupling.

The rest of the paper is organized as follows: in section 2, we give a description on the theoretical formalism and present the calculations for the color-singlet and color-octet states, as well as the EW corrections. In section 3, the phenomenological results and discussions on the perspective of probing the charm-Yukawa coupling are presented. We summarize our findings in section 4.

2 Calculational formalism

NRQCD is an effective theory derived from QCD in the non-relativistic approximation to describe the behavior of bound states made of heavy quark-antiquark pairs $(Q\bar{Q})$ [44]. It is valid when the velocity v of Q (\bar{Q}) in the $Q\bar{Q}$ center of mass frame is nonrelavistic ($v \ll 1$). In the NRQCD framework, the decay width of the Higgs boson can be factorized as

$$\Gamma = \sum_{\mathbb{N}} \hat{\Gamma}_{\mathbb{N}}(H \to (Q\bar{Q})[n] + X) \times \langle \mathcal{O}^h[\mathbb{N}] \rangle, \tag{2.1}$$

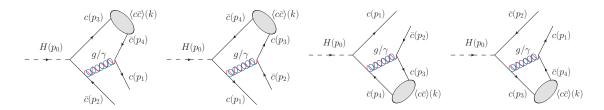


Figure 1. Feynman diagrams for a charmonium Fock state $\langle c\bar{c} \rangle$ production from Higgs decay via charm-quark fragmentation.

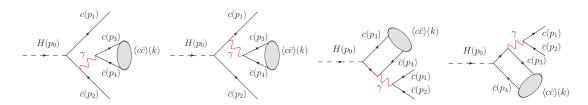


Figure 2. QED Feynman diagrams for color-singlet charmonium state production via $H \to c + \bar{c} + \langle c\bar{c} \rangle$.

where \mathbb{N} stands for the involved $Q\bar{Q}$ Fock state with quantum numbers $n(^{2S+1}L_J^{[\text{color}]})$. $\hat{\Gamma}_{\mathbb{N}}$ is the perturbatively calculable short-distance coefficient (SDC), which can be expressed in a differential form

$$d\hat{\Gamma}_{\mathbb{N}} = \frac{1}{2m_H} \frac{|\mathcal{M}|^2}{\langle \mathcal{O}^{Q\bar{Q}} \rangle} d\Phi_3, \tag{2.2}$$

where m_H is the Higgs boson mass, $\langle \mathcal{O}^{Q\bar{Q}} \rangle$ is the long-distance matrix element (LDME) for a free $Q\bar{Q}$ pair Fock state. \mathcal{M} is the perturbative matrix elements from the QCD dynamics and all the spin, color and polarizations are summed over. $d\Phi_3$ is the 3-body phase space. The last factor in eq. (2.1), $\mathcal{O}^h[\mathbb{N}]$ represents the long-distance matrix elements for an exclusive hadronic quarkonium state h, that contains all the non-perturbative hadronization information. The leading order color-singlet LDMEs can be related to the wave function at the origin and scale as v^3 : $\langle \mathcal{O}^{J/\psi}[^3S_1^{[1]}] \rangle$ and $\langle \mathcal{O}^{\eta_c}[^1S_0^{[1]}] \rangle$. Current phenomenological applications for J/ψ and η_c also include color-octet LDMEs up to order v^7 : $\langle \mathcal{O}^{J/\psi}[^3S_1^{[8]}] \rangle$, $\langle \mathcal{O}^{J/\psi}[^3S_1^{[8]}] \rangle$, $\langle \mathcal{O}^{\eta_c}[^1P_1^{[8]}] \rangle$. We next present the calculations according their color quantum numbers of singlet and octet.

2.1 Color-singlet states

There are two color-singlet Fock states, ${}^3S_1^{[1]}$ and ${}^1S_0^{[1]}$, that respectively contributes to J/ψ and η_c productions. For the Higgs boson decay to a charmonium bound state $\langle c\bar{c}\rangle$ via the color-singlet Fock states,

$$H(p_0) \to c(p_1) + \bar{c}(p_2) + \langle c\bar{c}\rangle(k),$$
 (2.3)

the Feynman diagrams are presented in figure 1 for the g and γ contributions, and figure 2 for additional QED only contributions.

The color-singlet long-distance matrix elements (LDMEs) can be related to the wave function at the origin R(0) by

$$\langle \mathcal{O}^{J/\psi}[^{3}S_{1}^{[1]}]\rangle = \frac{3N_{c}}{2\pi}|R(0)|^{2}, \quad \langle \mathcal{O}^{\eta_{c}}[^{1}S_{0}^{[1]}]\rangle = \frac{N_{c}}{2\pi}|R(0)|^{2}, \tag{2.4}$$

using the vacuum saturation approximation, valid up to corrections of order v^4 , where $N_c = 3$ is the number of colors. The value of the radial wave function $|R(0)|^2 = 1.0952 \,\text{GeV}^3$ can be calculated using the potential models [45]. In calculating the SDC as in eq. (2.2), we have the LDMEs for the free $Q\bar{Q}$ color-singlets

$$\langle \mathcal{O}^{Q\bar{Q}} \rangle = 6N_c, \text{ for } {}^{3}S_{1}^{[1]}, \quad \langle \mathcal{O}^{Q\bar{Q}} \rangle = 2N_c, \text{ for } {}^{1}S_{0}^{[1]}.$$
 (2.5)

The Feynman amplitudes have the form

$$\mathcal{M} = \frac{y_c}{\sqrt{2}} \frac{\delta_{ij}}{\sqrt{N_c}} \sum_{\ell=1}^4 \bar{u}(p_1) \epsilon_{\alpha} \left[\left(C_F g_s^2 + q_c^2 e^2 \right) \mathcal{A}_{\ell}^{\alpha} + C_A q_c^2 e^2 \mathcal{B}_{\ell}^{\alpha} \right) \right]_{q=0} v(p_2), \tag{2.6}$$

where y_c and q_c are the charm-quark Yukawa coupling and the electric charge, respectively. ϵ_{α} is the polarization vector of the $Q\bar{Q}$ Fock state, $q = p_3 - p_4$ is the relative momentum between the constitute quarks Q and \bar{Q} , i and j are the color indices of Q and \bar{Q} , $C_A = 3$, $C_F = 4/3$, g_s is the strong coupling, and q_c is the charm quark electric charge. The dominant contribution $\mathcal{A}_{\ell}^{\alpha}$ is from the "quark fragmentation mechanism", which can be read from the Feynman diagrams in figure 1,

$$\mathcal{A}_{1}^{\alpha} = -\frac{\gamma^{\nu} \Pi_{s}^{\alpha} (m_{c} - \not p_{1} - \not p_{2} - \not p_{4}) \gamma^{\nu}}{(p_{1} + p_{4})^{2} ((p_{1} + p_{2} + p_{4})^{2} - m_{c}^{2})}, \quad \mathcal{A}_{2}^{\alpha} = -\frac{\gamma^{\nu} (m_{c} + \not p_{1} + \not p_{2} + \not p_{3}) \Pi_{s}^{\alpha} \gamma^{\nu}}{(p_{2} + p_{3})^{2} ((p_{1} + p_{2} + p_{3})^{2} - m_{c}^{2})},$$

$$\mathcal{A}_{3}^{\alpha} = -\frac{(m_{c} - \not p_{2} - \not p_{3} - \not p_{4}) \gamma^{\nu} \Pi_{s}^{\alpha} \gamma^{\nu}}{(p_{2} + p_{3})^{2} ((p_{2} + p_{3} + p_{4})^{2} - m_{c}^{2})}, \quad \mathcal{A}_{4}^{\alpha} = -\frac{\gamma^{\nu} \Pi_{s}^{\alpha} \gamma^{\nu} (m_{c} + \not p_{1} + \not p_{3} + \not p_{4})}{(p_{1} + p_{4})^{2} ((p_{1} + p_{3} + p_{4})^{2} - m_{c}^{2})},$$

$$(2.7)$$

where Π_s^{α} is a spin projector for a spin-s state. The pure QED amplitudes $\mathcal{B}_{\ell}^{\alpha}$ can be read off from figure 2,

$$\mathcal{B}_{1}^{\alpha} = \frac{\text{Tr}[\gamma^{\nu}\Pi_{s}^{\alpha}](m_{c} - \not p_{2} - \not p_{3} - \not p_{4})\gamma^{\nu}}{(p_{3} + p_{4})^{2}((p_{2} + p_{3} + p_{4})^{2} - m_{c}^{2})}, \quad \mathcal{B}_{2}^{\alpha} = \frac{\text{Tr}[\gamma^{\nu}\Pi_{s}^{\alpha}]\gamma^{\nu}(m_{c} + \not p_{1} + \not p_{3} + \not p_{4})}{(p_{3} + p_{4})^{2}((p_{1} + p_{3} + p_{4})^{2} - m_{c}^{2})}, \\
\mathcal{B}_{3}^{\alpha} = \frac{\gamma^{\nu}\text{Tr}[(m_{c} - \not p_{1} - \not p_{2} - \not p_{4})\gamma^{\nu}\Pi_{s}^{\alpha}]}{(p_{1} + p_{2})^{2}((p_{1} + p_{2} + p_{4})^{2} - m_{c}^{2})}, \quad \mathcal{B}_{4}^{\alpha} = \frac{\gamma^{\nu}\text{Tr}[\gamma^{\nu}(m_{c} + \not p_{1} + \not p_{2} + \not p_{3})\Pi_{s}^{\alpha}]}{(p_{1} + p_{2})^{2}((p_{1} + p_{2} + p_{3})^{2} - m_{c}^{2})}. \quad (2.8)$$

Thanks to the "single photon fragmentation" mechanism in figure 2(a,b), the QED diagrams have a notable enhancement to ${}^3S_1^{[1]}$ production via their interference with the QCD diagrams. Meanwhile, for CP conservation, the single-photon-fragmentation diagrams are forbidden in ${}^1S_0^{[1]}$ production. The spin projectors Π_s^{α} for the outgoing heavy quark pair are given by

$$\Pi_0^{\alpha} \to \frac{1}{\sqrt{8m_c^3}} \left(\frac{\cancel{k}}{2} - \cancel{q} - m \right) \gamma^5 \left(\frac{\cancel{k}}{2} + \cancel{q} + m \right),$$

$$\Pi_1^{\alpha} = \frac{1}{\sqrt{8m_c^3}} \left(\frac{\cancel{k}}{2} - \cancel{q} - m \right) \gamma^{\alpha} \left(\frac{\cancel{k}}{2} + \cancel{q} + m \right),$$
(2.9)

¹For a spin-zero state such as ¹ $S_0^{[1]}$, $\epsilon_{\alpha} \to 1$ and \mathcal{A}^{α} , $\mathcal{B}_{\ell}^{\alpha}$ are scalar functions independent of α , as given explicitly below.

Reference	$\langle \mathcal{O}^{J/\psi}[^1S_0^{[8]}] angle$	$\langle \mathcal{O}^{J/\psi}[^3S_1^{[8]}] angle$	$\langle \mathcal{O}^{J/\psi}[^3P_0^{[8]}] \rangle/m_c^2$
G. Bodwin, et al. [46]	$(9.9 \pm 2.2) \times 10^{-2}$	$(1.1 \pm 1.0) \times 10^{-2}$	$(4.89 \pm 4.44) \times 10^{-3}$
K.T. Chao, et al. [47]	$(8.9 \pm 0.98) \times 10^{-2}$	$(3.0 \pm 1.2) \times 10^{-3}$	$(5.6 \pm 2.1) \times 10^{-3}$
Y. Feng, et al. [48]	$(5.66 \pm 4.7) \times 10^{-2}$	$(1.77 \pm 0.58) \times 10^{-3}$	$(3.42 \pm 1.02) \times 10^{-3}$

Table 1. Some fitted numerical values of color-octet long-distance matrix elements (LDMEs) for J/ψ production (in units of GeV³).

for spin-0 and spin-1 states respectively, where $k = p_3 + p_4$. By substituting eqs. (2.4)-(2.9) into eq. (2.1), one obtains the decay width of $\Gamma(H \to c\bar{c} + J/\psi(\eta_c))$ through the color-singlet states. The polarization sum formulae are listed in appendix A.

2.2 Color-octet states

A key property of NRQCD is that a quarkonium can also be produced through color-octet Fock states. The color-octet long-distance matrix elements (LDMEs) have to be extracted from fitting the experimental data with the NRQCD calculations. Different fitting strategies result in different values of LDMEs; some of the recent color-octet LDMEs fitting results for the J/ψ production are listed in table 1. In our computation, a combined fit of CDF and CMS J/ψ production data for the color-octet LDMEs [46] is employed. One reason for choosing this extraction is due to the fact that it relies on high p_T hadronic data. Since the possible factorization issues at small p_T are not present for the Higgs decay, we feel that the extraction in ref. [46] is closest to our current interest, and will thus use these as our canonical value for the LDMEs. We also note another merit that the color-octet LDMEs in ref. [46] is independent of the value of the wave function at origin.

Based on the heavy quark spin symmetry (HQSS), there exist the following relations

$$\langle \mathcal{O}^{\eta_c}[^1S_0^{[1,8]}] \rangle = \frac{1}{3} \langle \mathcal{O}^{J/\psi}[^3S_1^{[1,8]}] \rangle,
\langle \mathcal{O}^{\eta_c}[^3S_1^{[8]}] \rangle = \langle \mathcal{O}^{J/\psi}[^1S_0^{[8]}] \rangle, \quad \langle \mathcal{O}^{\eta_c}[^1P_1^{[8]}] \rangle = 3 \langle \mathcal{O}^{J/\psi}[^3P_0^{[8]}] \rangle,$$
(2.10)

that allow us to relate all the needed LDMEs to those in table 1.

The short-distance coefficient (SDC) calculation for the color-octet states is similar to those for the color-singlet ones, with the free $Q\bar{Q}$ pair state LDMEs

$$\begin{split} \langle \mathcal{O}^{Q\bar{Q}}(^{1}S_{0}^{[8]})\rangle &= (N_{c}^{2}-1), \qquad \langle \mathcal{O}^{Q\bar{Q}}(^{3}S_{1}^{[8]})\rangle = 3(N_{c}^{2}-1), \\ \langle \mathcal{O}^{Q\bar{Q}}(^{1}P_{1}^{[8]})\rangle &= 3(N_{c}^{2}-1), \qquad \langle \mathcal{O}^{Q\bar{Q}}(^{3}P_{J}^{[8]})\rangle = (2J+1)(N_{c}^{2}-1), \ J=0, 1, 2. \end{split}$$

In addition to the Feynman diagrams in figure 1, there are new QCD Feynman diagrams for the color-octet final states, as shown in figure 3. The "single gluon fragmentation" diagrams in figure 3(a,b) contribute only to ${}^3S_1^{[8]}$ and causes it to dominant over the other color-octet states. The figure 3(c,d) diagrams are non-zero only for the ${}^3S_1^{[8]}$ and the ${}^1P_1^{[8]}$ cases due to the CP symmetry. Again, following eq. (2.2), the color-octet Feynman amplitudes can be written as

$$\mathcal{M} = \frac{y_c}{\sqrt{2}}\bar{u}(p_1)\mathcal{M}'v(p_2), \qquad (2.12)$$

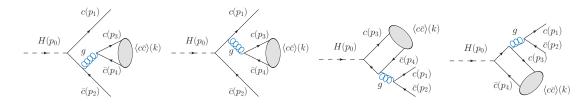


Figure 3. Feynman diagrams for color-octet charmonium state production. (a) and (b) are the single gluon fragmentation to ${}^3S_1^{[8]}$ state, while (c) and (d) contribute to both ${}^3S_1^{[8]}$ and ${}^1P_1^{[8]}$ states.

where

$$\mathcal{M}' = \sqrt{2}\epsilon_{\alpha} \left\{ \left[\left(T^a T^b T^a \right)_{ij} g_s^2 + T_{ij}^b q_c^2 e^2 \right] \sum_{\ell=1}^4 \mathcal{A}_{\ell}^{\alpha} + \frac{T_{ij}^b}{2} g_s^2 \sum_{\ell=1}^4 \mathcal{B}_{\ell}^{\alpha} \right) \right\} \bigg|_{q=0}, \qquad (2.13)$$

for s-wave states (note $\epsilon_{\alpha} \to 1$ and $\mathcal{B}_{\ell}^{\alpha} \to 0$ for ${}^{1}S_{0}^{[8]}$).

$$\mathcal{M}' = \sqrt{2}\epsilon_{\beta} \frac{\mathrm{d}}{\mathrm{d}q_{\beta}} \left\{ \left[\left(T^{a} T^{b} T^{a} \right)_{ij} g_{s}^{2} + T_{ij}^{b} q_{c}^{2} e^{2} \right] \sum_{\ell=1}^{4} \mathcal{A}_{\ell}^{\alpha} + \frac{T_{ij}^{b}}{2} g_{s}^{2} \sum_{\ell=3}^{4} \mathcal{B}_{\ell}^{\alpha} \right) \right\} \Big|_{a=0}$$
(2.14)

for ${}^{1}P_{1}^{[8]}$, and

$$\mathcal{M}' = \sqrt{2}\mathcal{E}_{\alpha\beta} \frac{\mathrm{d}}{\mathrm{d}q_{\beta}} \left[\left(T^a T^b T^a \right)_{ij} g_s^2 + T_{ij}^b q_c^2 e^2 \right] \sum_{\ell=1}^4 \mathcal{A}_{\ell}^{\alpha} \bigg|_{q=0}$$
 (2.15)

for ${}^3P_J^{[8]}$ $(J=0,\,1,\,2)$. The polarization vector and tensor are denoted by ϵ_{α} and $\mathcal{E}_{\alpha\beta}$, and b is for the color-octet $Q\bar{Q}$ Fock state.

A special remark is in order about the color-octet mechanism in the J/ψ and η_c production. As described in eq. (2.1), the decay width Γ can be factorized into the LDME $\langle \mathcal{O}^h[\mathbb{N}] \rangle$ and the SDC $\hat{\Gamma}_{\mathbb{N}}$, following the NRQCD framework. The color-octet LDMEs are in higher orders of v than the color-singlet ones as

$$\frac{\langle \mathcal{O}^{J/\psi}(^{1}S_{0}^{[8]})\rangle}{\langle \mathcal{O}^{J/\psi}(^{3}S_{1}^{[1]})\rangle} \sim \mathcal{O}(v^{3}), \quad \frac{\langle \mathcal{O}^{J/\psi}(^{3}S_{1}^{[8]})\rangle}{\langle \mathcal{O}^{J/\psi}(^{3}S_{1}^{[1]})\rangle} \sim \mathcal{O}(v^{4}), \quad \frac{\langle \mathcal{O}^{J/\psi}(^{3}P_{J}^{[8]})\rangle}{\langle \mathcal{O}^{J/\psi}(^{3}S_{1}^{[1]})\rangle} \sim \mathcal{O}(v^{4}),
\frac{\langle \mathcal{O}^{\eta_{c}}(^{3}S_{1}^{[8]})\rangle}{\langle \mathcal{O}^{\eta_{c}}(^{1}S_{0}^{[1]})\rangle} \sim \mathcal{O}(v^{3}), \quad \frac{\langle \mathcal{O}^{\eta_{c}}(^{1}P_{1}^{[8]})\rangle}{\langle \mathcal{O}^{\eta_{c}}(^{1}S_{0}^{[1]})\rangle} \sim \mathcal{O}(v^{4}), \tag{2.16}$$

which naively suppresses the rates to produce J/ψ and η_c via the color-octet states. The SDCs for different Fock states can be very different since they may include different contributing diagrams and therefore different color structures. We present the color factors of different Feynman diagrams for the color-singlet and color-octet SDCs in table 2. As shown in the table, the QCD quark fragmentation mechanism (the Feynman diagrams with a gluon propagator in figure 1) is suppressed in the color-octet productions by a factor of 8. Among all the color-octet states, ${}^3S_1^{[8]}$ has the largest SDC, due to both its relatively larger color factor of figure 3 and the large logarithmic single-gluon-fragmentation enhancement

		Figure 1	Figure 2	Figure 3	
	QCD	QED	$\mathrm{QCD} \times \mathrm{QED}$	QED	QCD
CS	16/9	1	4/3	9	_
CO	2/9	8	-4/3	_	2

Table 2. Color factors of different Feynman diagrams for the color-singlet (CS) and color-octet (CO) short-distance coefficients. The pure QCD contribution, pure QED contribution and the QCD/QED interference are represented as QCD, QED, and QCD×QED, respectively.

from figure 3(a,b). For the other color-octet states, i.e. ${}^{1}S_{0}^{[8]}$, ${}^{1}P_{1}^{[8]}$, and ${}^{3}P_{J}^{[8]}$, the main production process is via charm-quark fragmentation as shown in figure 1, where the QED diagrams make sizeable contributions via the QCD/QED interference terms because of a large color factor.

2.3 Electroweak contributions

Besides the Feynman diagrams in figures 1, 2 and 3, we also consider the electroweak (EW) production mechanism through the HZZ coupling, as shown in figure 4. The color factors of these two Feynman diagrams are listed in table 3. The Feynman diagram in figure 4(a) could give a sizable correction for the color-singlet states productions for both its relatively larger color factor (5 times of the charm quark QCD fragmentation) and the resonance enhancement of the on-shell Z splitting to a pair of free $c\bar{c}$. For figure 4(b), one of the two Z propagators could be very closed to Z mass shell with $p_Z^2 \leq m_H^2/2 - 4m_c^2 \simeq (88.34 \text{ GeV})^2$, so its contribution is also non-negligible. Particularly, for the color-octet state production, where only figure 4(b) exists, the EW correction can be quite large due to nearly on-shell Z enhancement and the relatively larger color factor (36 times of the charm quark QCD fragmentation). We note this EW contribution possesses contamination to the charm-Yukawa coupling measurement. The branching fractions for the HZZ contribution are estimated to be around 6×10^{-7} for J/ψ production and 3×10^{-6} for η_c production. More detailed numerical comparisons will be shown in the following section.

Before ending this section, one remark is in order. Owing to the large top-quark Yukawa coupling, the Higgs boson decay via the top-quark loop may be substantial. The best known example, as the Higgs boson discovery channel, is $gg \to H$ and $H \to \gamma\gamma$, which would also contribute to the final state of our current interest. We show the contributing Feynman diagrams for $H \to g^*g^*/\gamma^*\gamma^* \to J/\psi + c\bar{c}$ in figure 5. The branching fraction for the g^*g^* contribution is estimated to be around 2.5×10^{-6} in the heavy top limit, which is significantly smaller than that from the charm-Yukawa contributions. As already noted earlier, the decay $H \to J/\psi + \gamma$ is dominated by the vector meson dominance contribution via $H \to \gamma^*\gamma \to J/\psi + \gamma$. The photon splitting will contribute to the final state under our consideration $H \to \gamma^*\gamma^* \to J/\psi + c\bar{c}$. However, it is quite small, less than 2×10^{-7} . We will not discuss those contributions further.

$$- \begin{array}{c} c(p_1) \\ - \begin{array}{c} Z \\ \overline{c}(p_2) \\ Z \\ \overline{c}(p_3) \\ \overline{c}(p_4) \end{array} \\ \langle c\overline{c}\rangle(k) \end{array} \\ - \begin{array}{c} H(p_0) \\ Z \\ \overline{c}(p_3) \\ \overline{c}(p_2) \\ \overline{c}(p_2) \end{array} \\ \langle c\overline{c}\rangle(k) \\ \overline{c}(p_2) \end{array}$$

Figure 4. Feynman diagrams for charmonium state production through the HZZ coupling.

	Figure 4(a)	Figure 4(b)
CS	9	1
CO		8

Table 3. Color factors of the HZZ diagrams for the color-singlet (CS) and color-octet (CO) short-distance coefficients.

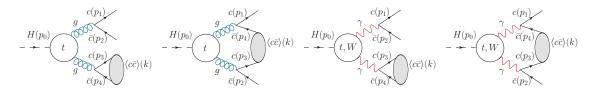


Figure 5. Feynman diagrams for charmonium state production with top-quark and W loop contributions. The gluonic diagram in (a) only contributes to ${}^3S_1^{[8]}$, while the photon one in (c) only contributes to ${}^3S_1^{[1]}$.

3 Phenomenological results

3.1 Standard Model results

In our numerical calculations, the SM parameters are taken as

$$1/\alpha = 132.5,$$
 $\alpha_s(2m_c) = 0.2353,$ $m_c^{\text{pole}} = 1.500 \text{ GeV},$ $m_c(m_H) = 0.6942 \text{ GeV},$ $m_H = 125.0 \text{ GeV},$ $m_W = 80.42 \text{ GeV},$ $m_Z = 91.19 \text{ GeV},$ $v = 246.2 \text{ GeV},$

where the QCD running coupling $\alpha_s(2m_c)$ and the charm quark running mass $m_c(m_H)$ are obtained by running from $\alpha_s(m_Z) = 0.1181$ [49] and $m_c(3 \text{ GeV}) = 1.012 \text{ GeV}$ [50] at one-loop level.² The SM Yukawa coupling at the scale of the Higgs boson mass is

$$y_c^{\rm SM} = \frac{\sqrt{2}m_c(m_H)}{v} \approx 3.986 \times 10^{-3},$$

which gives a branching fraction BR($H \to c\bar{c}$) = 2.9%, consistent with ref. [56].

The numerical short-distance coefficients (SDCs) can be obtained by substituting the Feynman amplitudes eq. (2.6) and eq. (2.12) into eq. (2.2). We decompose the SDCs

²The amplitude square can be analytically simplified using FeynCalc [51–53], the numerical parameters for the SM parameters, $\alpha_s(Q)$ running, and $m_c(Q)$ running are implemented using para [54, 55].

$\hat{\Gamma}_{\mathbb{N}}/\hat{\Gamma}_{\mathbb{N}}^{\mathrm{QCD}}$	${}^{1}S_{0}^{[1]}$	${}^3S_1^{[1]}$	$^{1}S_{0}^{[8]}$	${}^3S_1^{[8]}$	${}^{1}P_{1}^{[8]}$	${}^3P_0^{[8]}$	${}^3P_1^{[8]}$	${}^3P_2^{[8]}$
QCD	1.0	1.0	1.0	1.0	1.0	1.0	1.0	1.0
QED	1.1×10^{-4}	0.077	0.0073	1.1×10^{-5}	0.0068	0.0073	0.0073	0.0073
$QCD \times QED$	0.021	0.14	-0.17	0.0012	-0.15	-0.17	-0.17	-0.17
EW	0.24	0.051	0.28	2.6×10^{-4}	1.4	0.29	0.33	1.5

Table 4. The ratios of the SDCs to their pure QCD values $\hat{\Gamma}_{\mathbb{N}}/\hat{\Gamma}_{\mathbb{N}}^{\mathrm{QCD}}$. The pure QCD contribution, pure QED contribution, QCD/QED interference, and EW correction are marked as QCD, QED, QCD×QED, and EW, respectively.

into pure QCD contribution, pure QED contribution, QCD/QED interference, the EW correction, and present the ratios of the SDCs to the corresponding pure QCD values $\hat{\Gamma}_{\mathbb{N}}/\hat{\Gamma}_{\mathbb{N}}^{\mathrm{QCD}}$ in table 4. The QCD diagrams dominate for the SDCs of both the color-singlet states and most of the color-octet states, especially for ${}^3S_1^{[8]}$. The QED diagrams introduce sizable corrections mainly via the QCD/QED interference, which affects different Fock states differently:

- For ${}^3S_1^{[1]}$, the QED contribution is enhanced by both the logarithmic enhancement and the large color factor of the single-photon-fragmentation diagrams (figure 2 (a, b)). Together with the QCD/QED interference, the total QED correction is around 22% compared to the pure QCD contribution.
- For ${}^1S_0^{[1]}$, the figure 2 diagrams are forbidden by CP conservation, leading to the total QED correction of only 2%.
- For ${}^3S_1^{[8]}$, the QCD contribution is absolutely dominant for the single-gluon-fragmentation diagrams (figure 3 (a,b)), for which both the QED and EW corrections are orders of magnitude smaller.
- For ${}^1S_0^{[8]}$ and ${}^3P_J^{[8]}$, the charm-quark fragmentation (figure 1) is the only production channel. The QCD and QED Feynman diagrams have exactly the same topology and the corresponding amplitudes differ from each other only by the couplings and the color factors. The QCD/QED interference is negative becasue of its negative color factor, and the ratio could be estimated as $\hat{\Gamma}_N^{\text{QCD} \times \text{QED}}/\hat{\Gamma}_N^{\text{QCD}} = -12q_c^2\alpha/\alpha_s = -0.171$.
- The ${}^1P_1^{[8]}$ case is quite similar to the above one, where the charm-quark fragmentation is the most dominant production channel. The only difference is that there exist figure 3 (c, d) diagrams that result in a relatively smaller QCD/QED contribution.

Owing to the combination of the larger color factor and the on-shell Z enhancement, the EW corrections from the HZZ diagrams (figure 4) is also sizable. The relative size of the EW correction is process dependent. The correction for ${}^1S_0^{[1]}$ is larger than that of ${}^3S_1^{[1]}$ because the $Zf\bar{f}$ axial coupling is larger than its vector counterpart. For the color-octet states, the EW corrections are also significant, $\sim 30\%$ of the QCD contributions for ${}^1S_0^{[8]}$ and ${}^3P_{J=0,\ 1}^{[8]}$, and $\sim 140\%$ of the QCD contributions for ${}^1P_1^{[8]}$ and ${}^3P_2^{[8]}$.

	QCD [CS]	QCD+QED [CS]	Full [CS]	Full [CO]	Full [CS+CO]
$\Gamma(H \to c\bar{c} + J/\psi) \text{ (GeV)}$	4.8×10^{-8}	5.8×10^{-8}	6.1×10^{-8}	2.2×10^{-8}	8.3×10^{-8}
$BR(H \to c\bar{c} + J/\psi)$	1.2×10^{-5}	1.4×10^{-5}	1.5×10^{-5}	5.3×10^{-6}	2.0×10^{-5}
$\Gamma(H \to c\bar{c} + \eta_c) \text{ (GeV)}$	4.9×10^{-8}	5.1×10^{-8}	6.3×10^{-8}	1.8×10^{-7}	2.4×10^{-7}
$BR(H \to c\bar{c} + \eta_c)$	1.2×10^{-5}	1.2×10^{-5}	1.5×10^{-5}	4.5×10^{-5}	6.0×10^{-5}

Table 5. The decomposed numerical values of $\Gamma(H \to c\bar{c} + J/\psi(\eta_c))$ and the corresponding branching fractions. The color-singlet and color-octet contributions are denoted by CS and CO, respectively.

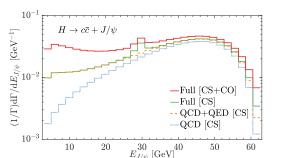
For numerical calculations, we employ the J/ψ color-octet long-distance matrix elements (LDMEs) from ref. [46], which is independent of the choice of the color-singlet LDMEs. Given the SDCs and the LDMEs, it is then straightforward to obtain the decay width $\Gamma(H \to c\bar{c} + J/\psi(\eta_c))$ and the corresponding branching fractions. We decompose the total decay width into color-singlet QCD only, color-singlet QCD+QED, full color-singlet, full color-octet, and full color-singlet plus color-octet and present the numerical results in table 5. The results for the charm-quark fragmentation into color-singlet states are rather robust. In addition, the QED diagrams introduce a 22% (2%) correction to J/ψ (η_c) production and the EW correction is 5% (24%) for J/ψ (η_c). It is interesting to compare the two mechanisms of the color-singlet and color-octet production. The production rate of J/ψ (η_c) through color-octet Fock states is around 36% (295%) of the color-singlet one, which is due mainly to the large ${}^{3}S_{1}^{[8]}$ SDC via the single-gluon fragmentation diagrams. We see that the color-octet contribution to J/ψ production is about 1/3 of the total; while it is about a factor of 3 larger than the color-singlet contribution for η_c production, because of the large value of $\langle \mathcal{O}^{\eta_c}[^3S_1^{[8]}] \rangle = \langle \mathcal{O}^{J/\psi}[^1\tilde{S}_0^{[8]}] \rangle$. We find it instructive to examine the contributions in some details from different color-octet states as shown in table 6, where the dominance of ${}^3S_1^{[8]}$ is shown ($\sim 95\%$ (100%) the total color-octet rate of J/ψ (η_c) production). We quote our final results as

BR(
$$H \to c\bar{c} + J/\psi$$
) = $(2.0 \pm 0.5) \times 10^{-5}$, (3.1)

$$BR(H \to c\bar{c} + \eta_c) = (6.0 \pm 1.0) \times 10^{-5}, \tag{3.2}$$

where the quoted errors are calculated by using the conservative estimate from the ${}^3S_1^{[8]}$ LDME fitting as in ref. [46]. More work in fitting the LDMEs needs to be done to reduce the uncertainty and improve the precision. In comparison with the well-studied decay mode ${\rm BR}(H\to J/\psi+\gamma)=2.8\times 10^{-6}$ [23, 24], we see an enhancement by an order of magnitude, which is a result of the fragmentation mechanisms.

The J/ψ and η_c energy distributions $\mathrm{d}\Gamma/\mathrm{d}E_{J/\psi(\eta_c)}$ are presented in figure 6. As shown in the plots, the single-photon-fragmentation and single-gluon-fragmentation diagrams have dramatic enhancement on ${}^3S_1^{[1]}$ and ${}^3S_1^{[8]}$ production in the low meson energy range, and the charm-quark fragmentation dominates the relative high energy region. As for the EW contribution, it is quite interesting to recognize the enhancements by the approximate two-body kinematics evidenced by the two contributing diagrams as shown in figure 4: the first diagram yields an on-shell Z process at $E_{J/\psi(\eta_c)} = \frac{1}{2} m_H (1 - m_Z^2/m_H^2 + 4m_c^2/m_H^2) \approx 30$ GeV;



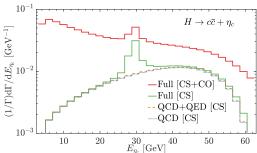


Figure 6. Charmonium energy distributions for (a) J/ψ and (b) η_c . The blue dotted and orange dashed curves are for color-singlet (CS) QCD only and QCD+QED contributions, the red (green) solid curve is for the sum of full leading order (full CS) result. All curves are normalized using the full leading order decay width in table 5.

	${}^3S_1^{[8]}$	${}^{1}S_{0}^{[8]}$	${}^{1}P_{1}^{[8]}$	${}^{3}P_{J}^{[8]}$	Total
$\Gamma(H \to c\bar{c} + J/\psi) \text{ (GeV)}$	2.0×10^{-8}	9.8×10^{-10}	_	2.2×10^{-10}	2.2×10^{-8}
$R(H \to c\bar{c} + J/\psi)$	5.0×10^{-6}	2.4×10^{-7}	_	5.3×10^{-8}	5.3×10^{-6}
$\Gamma(H \to c\bar{c} + \eta_c) \text{ (GeV)}$	1.8×10^{-7}	3.6×10^{-11}	1.0×10^{-10}	_	1.8×10^{-7}
$BR(H \to c\bar{c} + \eta_c)$	4.5×10^{-5}	8.9×10^{-9}	2.5×10^{-8}	_	4.5×10^{-5}

Table 6. The color-octet contributions to $\Gamma(H \to c\bar{c} + J/\psi(\eta_c))$ and the branching fractions.

and the second diagram results in a back-to-back kinematics at $E_{J/\psi(\eta_c)} \approx E_{c\bar{c}} \approx m_H/2$. These features will serve as an effective discriminator against the contamination from the non-Yukawa contributions.

From the observational point of view, it is important to predict the transverse momentum spectrum for the decay products. We show the transverse momentum distributions in the Higgs rest frame for $H \to c\bar{c} + J/\psi$ (η_c) in figure 7: (a) and (b) for J/ψ and η_c distributions, respectively; (c) and (d) for the charm quark distributions associated with J/ψ and η_c , respectively, where the solid curves are for the $p_T^{\rm max}$ and dashed curves are for the $p_T^{\rm min}$ distribution. We see that the contribution from the color-octet tends to be softer in $p_{T,J/\psi}$ due to the single-gluon-splitting mechanism, as seen in (a,b); while the $p_T^{\rm min}$ distribution of the charm quark from the color-singlet tends to be softer, as seen in (c,d), consistent with the fact that the color-signlet mesons are harder.

3.2 Probing the charm quark Yukawa

Given the clean decay channels $J/\psi \to \mu^+\mu^-$ and e^+e^- , we will focus on our discussion to the J/ψ mode. With the predicted decay branching fraction of 2×10^{-5} for $H\to c\bar c+J/\psi$ and the Higgs production cross section at the LHC as $\sigma_H\approx 50$ pb, we will expect a signal rate of 1000 event per ab⁻¹ integrated luminosity. It is thus promising to search for this channel at the HL-LHC [43]. We would like to reiterate that the leading contribution to this process directly involves the charm-quark Yukawa coupling, unlike the process $H\to J/\psi+\gamma$ where the leading contribution is from $\gamma^*\to J/\psi$.

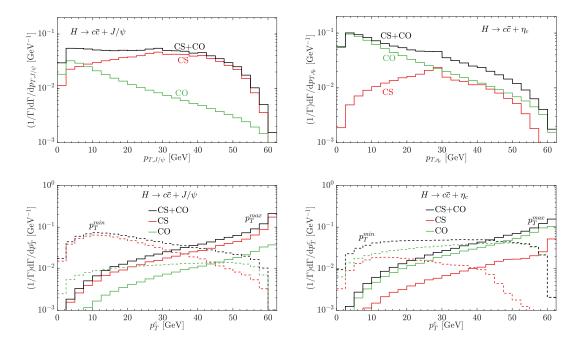


Figure 7. Transverse momentum distributions in the Higgs rest frame $H \to c\bar{c} + J/\psi$ (η_c): (a) and (b) for J/ψ and η_c distributions, respectively; (c) and (d) for the charm quark distributions associated with J/ψ and η_c , respectively, where the solid curves are for the $p_T^{\rm max}$ and dashed curves are for the $p_T^{\rm min}$ distribution. The red, green and black curves are for color-singlet (CS), color-octet (CO), and the full leading order result. All curves are normalized using the full leading order decay width in table 5.

For simplicity, we adopt the κ framework [22] and allow the charm quark Yukawa coupling y_c to deviate from the SM value $y_c^{\rm SM}$ by a factor of κ_c

$$y_c = \kappa_c y_c^{\text{SM}}. (3.3)$$

Neglecting the sub-leading contributions from the EW and top-loop diagrams, the branching fractions and thus the production rates for the processes under consideration scale with the charm-Yukawa coupling as

$$BR \approx \kappa_c^2 BR^{SM}$$
. (3.4)

Assuming a detection efficiency ϵ for the final state $c\bar{c} + \ell^+\ell^-$ ($\ell = \mu, e$) and an integrated luminosity L, we write the anticipated number of events as

$$N = L\sigma_H \ \epsilon \ \text{BR}(c\bar{c} + \ell^+\ell^-) \approx 12 \ \kappa_c^2 \times \frac{L}{\text{ab}^{-1}} \times \frac{\epsilon}{10\%}, \tag{3.5}$$

where the 12% branching fraction for $J/\psi \to \mu^+\mu^-, e^+e^-$ has been included.³ Considering the statistical error only $\delta N \sim \sqrt{N}$, one would get an accuracy for the coupling

³The 10% efficiency for ϵ is a rough estimate with a double charm tagging of $(40\%)^2$ [20], and a kinematic acceptance of 50% based on the distributions in figure 7.

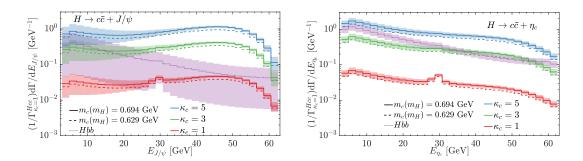


Figure 8. Charmonium energy distributions for (a) J/ψ and (b) η_c for $\kappa_c = 1$ (SM), 3, 5. The solid curves are for the one-loop running mass $m_c(m_H) = 0.694$ GeV; the dashed curves are for the four-loop running mass $m_c(m_H) = 0.629$ GeV. The dotted purple curve is for the background from Hbb decay mode. The colored bands are for the uncertainties from the color-octet long-distance matrix elements (LDMEs). All curves are normalized using the full SM leading order decay width in table 5.

determination

$$\Delta \kappa_c \approx 15\% \times \left(\frac{L}{\text{ab}^{-1}} \times \frac{\epsilon}{10\%}\right)^{-1/2}.$$
 (3.6)

In figure 8, we show the J/ψ and η_c energy distributions for a few illustrative couplings $\kappa_c = 1$ (SM), 3, 5, by the red, green and blue curves, respectively. We note that, the results confirm the simple, yet important, relation in eq. (3.4). The EW contribution is seen near $E_{J/\psi(\eta_c)} \approx 30\,\text{GeV}$, that does not follow this relation, and it becomes invisible for larger values of κ_c . To have a more complete comparison, we also employ the four-loop charm quark running mass $m_c(m_H) = 0.629\,\text{GeV}$ via the package RunDec [57, 58] in addition to the one-loop $m_c(m_H) = 0.694\,\text{GeV}$, as shown by the dashed curves correspondingly. The color-octet long-distance matrix element (LDME) uncertainties are indicated by the colored bands around the solid curves. We see that the uncertainty is more significant at the low energy region, due to the enhancement of the single-gluon-fragmentation diagrams to the ${}^3S_1^{[8]}$ contribution which has a large uncertainty.

3.3 Backgrounds

In the realistic experimental search for the signal $H \to c\bar{c} + J/\psi$ at the LHC, there are large backgrounds to the signal.

The quarkonium production mechanism could result in hadronic jets associated with the quarkonium state, which serve as the main background for the signal $H \to c\bar{c} + J/\psi$. The formidable background is the associated production of J/ψ and light g, q-jets. The cross section of the prompt J/ψ production has been measured to be BR $(J/\psi \to \mu^+\mu^-) \times \sigma(pp \to J/\psi) \simeq 860$ pb for $20 \le p_T \le 150$ GeV, with a data sample of 2.3 fb⁻¹ by CMS [59],⁴ where the J/ψ state is reconstructed in the dimuon decay channel for dimuon rapidity |y| < 1.2. Requiring to tag two additional charm-like jets from the inclusive J/ψ sample would likely reduce this background rate by several orders of magnitude. Detailed simulation would

⁴We obtained the cross section by summing over the data from their differential cross section.

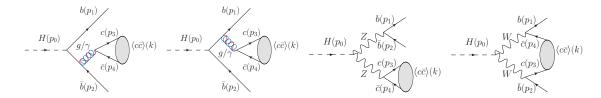


Figure 9. Feynman diagrams for $H \to b\bar{b} + J/\psi(\eta_c)$ production. The gluon diagrams in (a, b) only contribute to ${}^3S_1^{[8]}$, while the photon ones only contribute to ${}^3S_1^{[1]}$. (c) is nonzero only for the color-singlet states.

be needed for charm tagging and kinematic optimization in order to draw a quantitative conclusion for the signal observability.

The leading irreducible background comes from the QCD production of J/ψ plus heavy flavor jets, i.e. $gg, q\bar{q} \to c\bar{c} + J/\psi$. As presented in ref. [60], the cross section falls sharply versus the transverse momentum, dropping by 4 orders of magnitude at $p_T \simeq 20$ GeV. Experimental measurements of such processes at the LHC have not yet been performed, but the high performance of jet flavor tagging at ATLAS/CMS offers potential for the future measurements at the HL-LHC [61]. The event yield was estimated to be 75000 with an integrated luminosity of 3 ab⁻¹ [61], translating to a cross section of 25 fb. Although this background rate is large comparing with the expected signal about 1 fb, their kinematical distributions are quite different from the Higgs decay. We may expect to reduce the background by applying some suitable judicious kinematic cuts.

In addition, due to the larger $Hb\bar{b}$ coupling, the decay $H\to b\bar{b}+J/\psi(\eta_c)$, as shown in figure 9, may yield significant contamination to the test of the charm-Yukawa coupling. Following our calculational formalism, it is straightforward to obtain the corresponding branching fractions as

$$BR(H \to b\bar{b} + J/\psi) = (8.6 \pm 7.5) \times 10^{-5},$$

$$BR(H \to b\bar{b} + \eta_c) = (7.4 \pm 1.6) \times 10^{-4},$$
(3.7)

where the main contribution is through the ${}^3S_1^{[8]}$ state and the errors are estimated using the uncertainty of $\langle \mathcal{O}^{J/\psi}[{}^3S_1^{[8]}]\rangle$. We note the large uncertainty which is attributed to both the large Hbb coupling and the single-gluon-fragmentation enhancement. To appreciate the relative size, we present the charmonium energy distributions from $b\bar{b}+J/\psi$ (η_c) productions in figure 8, as shown by the purple curve. The band around it indicates the uncertainty. Its overall rate is about a factor of 4 larger than that of $c\bar{c}+J/\psi$. It is quite conceivable that an effective charm-tagging would be implemented to separate those two contributions in the experimental analysis.

4 Summary

It is of fundamental importance to study the Higgs boson couplings to light fermions. It is extremely challenging to test the charm-quark Yukawa coupling at hadron colliders due to

⁵The $H \to b\bar{b} + J/\psi$ was recently calculated to NLO in α_s [62]; our estimation is consistent with their LO results under the same parameter settings.

the large QCD background to the decay $H \to c\bar{c}$. Instead, other decay modes that may be sensitive to the coupling have been suggested. In this paper, we considered a new decay channel, the Higgs boson decay to J/ψ and η_c states via the charm-quark fragmentation. We calculated the branching fractions for the decays in eq. (1.1). The decay rates are governed by the charm-quark Yukawa coupling y_c , unlike the decay $H \to J/\psi + \gamma$, which is dominated by the γ^* - J/ψ mixing.

We performed the calculation in the framework of NRQCD, including the contributions of both the color-singlet and color-octet mechanisms, as well as the electroweak contributions from the HZZ coupling. For the color-singlet production, we adopted the long-distance matrix elements (LDMEs) from the most updated value of wave function at origin R(0) [45]. For the color-octet production mechanism, the LDMEs would have to be extracted from fitting the experimental data. There is a significant uncertainty from the fitting [46–48], and we adopt the results from ref. [46], which used the high p_T data as input, more relevant to the situation of our current consideration.

It is interesting to note the different relative sizes from contributions of color-singlet versus color-octet. Numerically, we found that the contribution from the color-singlet state is about three times larger for J/ψ (but three times smaller for η_c) than that from the color-octet states. We found the electroweak contributions to the decay via the HZZ coupling to be small for ${}^3S_1^{[1]}$ (the color-singlet contribution to J/ψ) and ${}^3S_1^{[8]}$ (the main color-octet contribution to both J/ψ and η_c), at the order of percentage. We finally commented on the sub-leading contributions from $H \to g^*g^*$ via the top-quark loop, and from $H \to \gamma^*\gamma^*$ via the top-quark and W loops. We conclude that the decay branching fractions are

$$BR(H \to c\bar{c} + J/\psi) \approx 2.0 \times 10^{-5}$$
 and $BR(H \to c\bar{c} + \eta_c) \approx 6.0 \times 10^{-5}$. (4.1)

We comment on the perspective on searching for the Higgs to J/ψ transition at the HL-LHC for testing the charm-quark Yukawa coupling. If only based on the statistics, with the large Higgs boson production rate anticipated at the HL-LHC of 50 million per ab⁻¹, we would expect to reach a sensitivity of about 15% on the coupling y_c , which is in the same ballpark as the $\sim 25\%$ theoretical uncertainty in eq. (3.1) and the $\sim 16\%$ EW contamination from the HZZ (3%) and the $H \rightarrow g^*g^*/\gamma^*\gamma^*$ (13%) channels. There are, however, formidable SM QCD backgrounds for this channel. Assuming 10,000 background events after the selection cuts at the HL-LHC, one could reach a 2σ sensitivity for the coupling $\kappa_c \approx 2.4$. Detail analyses including the detector and the systematic effects would be called for to reach a quantitative conclusion.

Our formalism and results are also applicable to the Higgs decays to other fragmentation channels with heavy quarkonia, if the heavy quark mass is properly adjusted, as explicitly shown for $H \to b\bar{b} + J/\psi$ (η_c) in eq. (3.7).

Acknowledgments

We thank Florian Herren, Yongcheng Wu for helpful discussions, and Satya Mukhopadhyay for collaboration at the initial stage of the project. This work was supported in part by the U.S. Department of Energy under grant No. DE-SC0007914, U.S. National Science

Foundation under Grant No. PHY-2112829, and in part by the PITT PACC. The support provided by China Scholarship Council (CSC) during the visit of Xiao-Ze Tan to PITT PACC is also acknowledged.

A Polarization sum

In order to perform the proper polarization sums, we define

$$\Pi_{\alpha\beta} \equiv -g_{\alpha\beta} + \frac{P_{\alpha}P_{\beta}}{m^2},\tag{A.1}$$

where $m=2m_c$ is the mass of the $Q\bar{Q}$ bound state.

• For 3S_1 and 1P_1 states, the polarization sum is

$$\sum_{h} \epsilon_{\alpha} \epsilon_{\alpha'}^* = \Pi_{\alpha \alpha'}, \tag{A.2}$$

• For 3P_J states, there are three multiplets, i.e. $J=0,\,1,\,2.$ We need to define the polarization tensor $\mathcal{E}_{\alpha\beta}^{(J)}$

$$\mathcal{E}_{\alpha\beta}^{(0)} \mathcal{E}_{\alpha'\beta'}^{(0)*} = \frac{1}{3} \Pi_{\alpha\beta} \Pi_{\alpha'\beta'},
\mathcal{E}_{\alpha\beta}^{(1)} \mathcal{E}_{\alpha'\beta'}^{(1)*} = \frac{1}{2} \left(\Pi_{\alpha\alpha'} \Pi_{\beta\beta'} - \Pi_{\alpha\beta'} \Pi_{\alpha'\beta} \right),
\mathcal{E}_{\alpha\beta}^{(2)} \mathcal{E}_{\alpha'\beta'}^{(2)*} = \frac{1}{2} \left(\Pi_{\alpha\alpha'} \Pi_{\beta\beta'} + \Pi_{\alpha\beta'} \Pi_{\alpha'\beta} \right) - \frac{1}{3} \Pi_{\alpha\beta} \Pi_{\alpha'\beta'}.$$
(A.3)

Open Access. This article is distributed under the terms of the Creative Commons Attribution License (CC-BY 4.0), which permits any use, distribution and reproduction in any medium, provided the original author(s) and source are credited. SCOAP³ supports the goals of the International Year of Basic Sciences for Sustainable Development.

References

- [1] ATLAS collaboration, Observation of a new particle in the search for the Standard Model Higgs boson with the ATLAS detector at the LHC, Phys. Lett. B **716** (2012) 1 [arXiv:1207.7214] [INSPIRE].
- [2] CMS collaboration, Observation of a new boson at a mass of 125 GeV with the CMS experiment at the LHC, Phys. Lett. B 716 (2012) 30 [arXiv:1207.7235] [INSPIRE].
- [3] ATLAS collaboration, Combined measurement of differential and total cross sections in the $H \to \gamma \gamma$ and the $H \to ZZ^* \to 4\ell$ decay channels at $\sqrt{s} = 13$ TeV with the ATLAS detector, Phys. Lett. B 786 (2018) 114 [arXiv:1805.10197] [INSPIRE].
- [4] ATLAS collaboration, Study of (W/Z)H production and Higgs boson couplings using $H \to WW^*$ decays with the ATLAS detector, JHEP **08** (2015) 137 [arXiv:1506.06641] [INSPIRE].

- [5] CMS collaboration, Measurements of properties of the Higgs boson decaying to a W boson pair in pp collisions at $\sqrt{s} = 13$ TeV, Phys. Lett. B **791** (2019) 96 [arXiv:1806.05246] [INSPIRE].
- [6] ATLAS collaboration, Observation of Higgs boson production in association with a top quark pair at the LHC with the ATLAS detector, Phys. Lett. B 784 (2018) 173

 [arXiv:1806.00425] [INSPIRE].
- [7] CMS collaboration, Observation of ttH production, Phys. Rev. Lett. 120 (2018) 231801 [arXiv:1804.02610] [INSPIRE].
- [8] ATLAS collaboration, Evidence for the Higgs-boson Yukawa coupling to tau leptons with the ATLAS detector, JHEP 04 (2015) 117 [arXiv:1501.04943] [INSPIRE].
- [9] CMS collaboration, Observation of the Higgs boson decay to a pair of τ leptons with the CMS detector, Phys. Lett. B 779 (2018) 283 [arXiv:1708.00373] [INSPIRE].
- [10] ATLAS, CMS collaboration, Measurements of the Higgs boson production and decay rates and constraints on its couplings from a combined ATLAS and CMS analysis of the LHC pp collision data at $\sqrt{s} = 7$ and 8 TeV, JHEP 08 (2016) 045 [arXiv:1606.02266] [INSPIRE].
- [11] ATLAS collaboration, Observation of $H \to b\bar{b}$ decays and VH production with the ATLAS detector, Phys. Lett. B **786** (2018) 59 [arXiv:1808.08238] [INSPIRE].
- [12] CMS collaboration, Observation of Higgs boson decay to bottom quarks, Phys. Rev. Lett. 121 (2018) 121801 [arXiv:1808.08242] [INSPIRE].
- [13] CMS collaboration, Combined measurements of Higgs boson couplings in proton-proton collisions at $\sqrt{s} = 13$ TeV, Eur. Phys. J. C 79 (2019) 421 [arXiv:1809.10733] [INSPIRE].
- [14] ATLAS collaboration, Combined measurements of Higgs boson production and decay using up to 80 fb⁻¹ of proton-proton collision data at $\sqrt{s} = 13$ TeV collected with the ATLAS experiment, Phys. Rev. D 101 (2020) 012002 [arXiv:1909.02845] [INSPIRE].
- [15] ATLAS collaboration, Observation of the Higgs decay to beauty quarks, J. Phys. Conf. Ser. 1390 (2019) 012046 [INSPIRE].
- [16] ATLA collaboration, Projections for measurements of Higgs boson cross sections, branching ratios, coupling parameters and mass with the ATLAS detector at the HL-LHC, ATL-PHYS-PUB-2018-054 (2018).
- [17] CMS collaboration, Sensitivity projections for Higgs boson properties measurements at the HL-LHC, CMS-PAS-FTR-18-011 (2018).
- [18] T. Plehn and D.L. Rainwater, *Higgs decays to muons in weak boson fusion*, *Phys. Lett. B* **520** (2001) 108 [hep-ph/0107180] [INSPIRE].
- [19] T. Han and B. McElrath, $h \to \mu^+\mu^-$ via gluon fusion at the LHC, Phys. Lett. B **528** (2002) 81 [hep-ph/0201023] [INSPIRE].
- [20] ATLAS collaboration, Search for the decay of the Higgs boson to charm quarks with the ATLAS experiment, Phys. Rev. Lett. 120 (2018) 211802 [arXiv:1802.04329] [INSPIRE].
- [21] CMS collaboration, A search for the standard model Higgs boson decaying to charm quarks, JHEP 03 (2020) 131 [arXiv:1912.01662] [INSPIRE].
- [22] LHC HIGGS CROSS SECTION WORKING GROUP collaboration, Handbook of LHC Higgs Cross Sections: 3. Higgs properties, arXiv:1307.1347 [INSPIRE].

- [23] G.T. Bodwin, F. Petriello, S. Stoynev and M. Velasco, *Higgs boson decays to quarkonia and the Hc̄c coupling*, *Phys. Rev. D* 88 (2013) 053003 [arXiv:1306.5770] [INSPIRE].
- [24] G.T. Bodwin, H.S. Chung, J.-H. Ee, J. Lee and F. Petriello, *Relativistic corrections to Higgs boson decays to quarkonia*, *Phys. Rev. D* **90** (2014) 113010 [arXiv:1407.6695] [INSPIRE].
- [25] G. Perez, Y. Soreq, E. Stamou and K. Tobioka, Constraining the charm Yukawa and Higgs-quark coupling universality, Phys. Rev. D 92 (2015) 033016 [arXiv:1503.00290] [INSPIRE].
- [26] G. Perez, Y. Soreq, E. Stamou and K. Tobioka, Prospects for measuring the Higgs boson coupling to light quarks, Phys. Rev. D 93 (2016) 013001 [arXiv:1505.06689] [INSPIRE].
- [27] I. Brivio, F. Goertz and G. Isidori, *Probing the charm quark Yukawa coupling in Higgs+charm production*, *Phys. Rev. Lett.* **115** (2015) 211801 [arXiv:1507.02916] [INSPIRE].
- [28] LHCb collaboration, Search for $H^0 \to b\bar{b}$ or $c\bar{c}$ in association with a W or Z boson in the forward region of pp collisions, LHCb-CONF-2016-006 (2016).
- [29] T. Han, B. Nachman and X. Wang, Charm-quark Yukawa coupling in $h \to c\bar{c}\gamma$ at LHC, Phys. Lett. B **793** (2019) 90 [arXiv:1812.06992] [INSPIRE].
- [30] L. Alasfar, R. Corral Lopez and R. Gröber, *Probing Higgs couplings to light quarks via Higgs pair production*, *JHEP* 11 (2019) 088 [arXiv:1909.05279] [INSPIRE].
- [31] N.M. Coyle, C.E.M. Wagner and V. Wei, *Bounding the charm Yukawa coupling*, *Phys. Rev.* D **100** (2019) 073013 [arXiv:1905.09360] [INSPIRE].
- [32] J.A. Aguilar-Saavedra, J.M. Cano and J.M. No, More light on Higgs flavor at the LHC: Higgs boson couplings to light quarks through $h + \gamma$ production, Phys. Rev. D 103 (2021) 095023 [arXiv:2008.12538] [INSPIRE].
- [33] ATLAS collaboration, Direct constraint on the Higgs-charm coupling from a search for Higgs boson decays to charm quarks with the ATLAS detector, ATLAS-CONF-2021-021 (2021).
- [34] B. Carlson, T. Han and S.C.I. Leung, *Higgs boson to charm quark decay in vector boson fusion plus a photon*, *Phys. Rev. D* **104** (2021) 073006 [arXiv:2105.08738] [INSPIRE].
- [35] ATLAS collaboration, Searches for exclusive Higgs and Z boson decays into $J/\psi\gamma$, $\psi(2S)\gamma$, and $\Upsilon(nS)\gamma$ at $\sqrt{s}=13$ TeV with the ATLAS detector, Phys. Lett. B **786** (2018) 134 [arXiv:1807.00802] [INSPIRE].
- [36] CMS collaboration, Search for rare decays of Z and Higgs bosons to J/ψ and a photon in proton-proton collisions at $\sqrt{s}=13\,$ TeV, Eur. Phys. J. C **79** (2019) 94 [arXiv:1810.10056] [INSPIRE].
- [37] G. Isidori, A.V. Manohar and M. Trott, Probing the nature of the Higgs-like Boson via $h \to V\mathcal{F}$ decays, Phys. Lett. B 728 (2014) 131 [arXiv:1305.0663] [INSPIRE].
- [38] A.L. Kagan, G. Perez, F. Petriello, Y. Soreq, S. Stoynev and J. Zupan, Exclusive window onto Higgs Yukawa couplings, Phys. Rev. Lett. 114 (2015) 101802 [arXiv:1406.1722] [INSPIRE].
- [39] M. König and M. Neubert, Exclusive radiative Higgs decays as probes of light-quark Yukawa couplings, JHEP 08 (2015) 012 [arXiv:1505.03870] [INSPIRE].
- [40] Z. Sun and Y. Ma, Inclusive productions of $\Upsilon(1S, 2S, 3S)$ and $\chi_b(1P, 2P, 3P)$ via the Higgs boson decay, Phys. Rev. D 100 (2019) 094019 [arXiv:1909.08548] [INSPIRE].

- [41] C.-F. Qiao, F. Yuan and K.-T. Chao, Quarkonium production in SM Higgs decays, J. Phys. G 24 (1998) 1219 [hep-ph/9805431] [INSPIRE].
- [42] J. Jiang and C.-F. Qiao, B_c production in Higgs boson decays, Phys. Rev. D 93 (2016) 054031 [arXiv:1512.01327] [INSPIRE].
- [43] G. Apollinari, O. Brüning, T. Nakamoto and L. Rossi, *High luminosity large hadron collider HL-LHC*, CERN Yellow Rep. (2015) 1 [arXiv:1705.08830] [INSPIRE].
- [44] G.T. Bodwin, E. Braaten and G.P. Lepage, Rigorous QCD analysis of inclusive annihilation and production of heavy quarkonium, Phys. Rev. D 51 (1995) 1125 [Erratum ibid. 55 (1997) 5853] [hep-ph/9407339] [INSPIRE].
- [45] E.J. Eichten and C. Quigg, Quarkonium wave functions at the origin: an update, arXiv:1904.11542 [INSPIRE].
- [46] G.T. Bodwin, H.S. Chung, U.-R. Kim and J. Lee, Fragmentation contributions to J/ψ production at the Tevatron and the LHC, Phys. Rev. Lett. 113 (2014) 022001 [arXiv:1403.3612] [INSPIRE].
- [47] K.-T. Chao, Y.-Q. Ma, H.-S. Shao, K. Wang and Y.-J. Zhang, J/ψ Polarization at Hadron Colliders in Nonrelativistic QCD, Phys. Rev. Lett. 108 (2012) 242004 [arXiv:1201.2675] [INSPIRE].
- [48] Y. Feng, B. Gong, C.-H. Chang and J.-X. Wang, Remaining parts of the long-standing J/ψ polarization puzzle, Phys. Rev. D **99** (2019) 014044 [arXiv:1810.08989] [INSPIRE].
- [49] Particle Data Group collaboration, Review of particle physics, Phys. Rev. D 98 (2018) 030001 [INSPIRE].
- [50] J.H. Kühn, M. Steinhauser and C. Sturm, Heavy quark masses from sum rules in four-loop approximation, Nucl. Phys. B 778 (2007) 192 [hep-ph/0702103] [INSPIRE].
- [51] R. Mertig, M. Böhm and A. Denner, FEYN CALC: Computer algebraic calculation of Feynman amplitudes, Comput. Phys. Commun. 64 (1991) 345 [INSPIRE].
- [52] V. Shtabovenko, R. Mertig and F. Orellana, New developments in FeynCalc 9.0, Comput. Phys. Commun. 207 (2016) 432 [arXiv:1601.01167] [INSPIRE].
- [53] V. Shtabovenko, R. Mertig and F. Orellana, FeynCalc 9.3: new features and improvements, Comput. Phys. Commun. 256 (2020) 107478 [arXiv:2001.04407] [INSPIRE].
- [54] T. Han, Y. Ma and K. Xie, High energy leptonic collisions and electroweak parton distribution functions, Phys. Rev. D 103 (2021) L031301 [arXiv:2007.14300] [INSPIRE].
- [55] para: A Mathematica package to set up the SM parameters, https://github.com/YangPhy/para/releases/tag/v1.0.0 (2021).
- [56] LHC HIGGS CROSS SECTION WORKING GROUP collaboration, Handbook of LHC Higgs Cross Sections: 4. Deciphering the Nature of the Higgs Sector, arXiv:1610.07922 [INSPIRE].
- [57] K.G. Chetyrkin, J.H. Kühn and M. Steinhauser, RunDec: a Mathematica package for running and decoupling of the strong coupling and quark masses, Comput. Phys. Commun. 133 (2000) 43 [hep-ph/0004189] [INSPIRE].
- [58] F. Herren and M. Steinhauser, Version 3 of RunDec and CRunDec, Comput. Phys. Commun. 224 (2018) 333 [arXiv:1703.03751] [INSPIRE].
- [59] CMS collaboration, Measurement of quarkonium production cross sections in pp collisions at $\sqrt{s} = 13$ TeV, Phys. Lett. B **780** (2018) 251 [arXiv:1710.11002] [INSPIRE].

- [60] P. Artoisenet, J.P. Lansberg and F. Maltoni, Hadroproduction of J/ψ and Υ in association with a heavy-quark pair, Phys. Lett. B 653 (2007) 60 [hep-ph/0703129] [INSPIRE].
- [61] E. Chapon et al., Prospects for quarkonium studies at the high-luminosity LHC, Prog. Part. Nucl. Phys. 122 (2022) 103906 [arXiv:2012.14161] [INSPIRE].
- [62] X.-A. Pan, Z.-M. Niu, M. Song, Y. Zhang, G. Li and J.-Y. Guo, J/ψ associated production with a bottom quark pair from the Higgs boson decay in next-to-leading order QCD, Phys. Rev. D 105 (2022) 014032 [arXiv:2201.05832] [INSPIRE].