Published for SISSA by 🖄 Springer

RECEIVED: November 29, 2021 ACCEPTED: March 28, 2022 PUBLISHED: April 13, 2022

Electric dipole moments from colour-octet scalars

Hector Gisbert,^a Víctor Miralles^b and Joan Ruiz-Vidal^b

^a Fakultät für Physik, TU Dortmund, Otto-Hahn-Str. 4, Dortmund D-44221, Germany
^b IFIC, Universitat de València-CSIC, Apt. Correus 22085, València E-46071, Spain
E-mail: hector.gisbert@tu-dortmund.de, victor.miralles@roma1.infn.it, joan.ruiz@ific.uv.es

ABSTRACT: We present the contributions to electric dipole moments (EDMs) induced by the Yukawa couplings of an additional electroweak doublet of colour-octet scalars. The full set of one-loop diagrams and the enhanced higher-order effects from Barr-Zee diagrams are computed for the quark (chromo-)EDM, along with the two-loop contributions to the Weinberg operator. Using the stringent experimental upper limits on the neutron EDM, constraints on the parameter space of the Manohar-Wise model are derived.

KEYWORDS: Beyond Standard Model, CP violation

ARXIV EPRINT: 2111.09397



Contents

| ntroduction | 1 | |
|--|--|--|
| 2 Effective theory framework | | |
| Aatching onto nuclear and atomic EDMs | 4 | |
| The scalar colour-octet model | 5 | |
| Contributions to EDMs in the colour-octet scalar model | 6 | |
| .1 One-loop contributions | 7 | |
| .2 Two-loop contributions | 8 | |
| 5.2.1 Barr-Zee diagrams | 9 | |
| 5.2.2 Weinberg contribution | 10 | |
| .3 Four-quark contributions | 11 | |
| .4 Discussion | 11 | |
| Phenomenological analysis | 12 | |
| .1 Neutron EDM predictions | 14 | |
| .2 Constraints on the model parameters | 15 | |
| ummary | 17 | |
| Veinberg diagrams: straightforward calculation | 17 | |
| Barr-Zee diagrams | 19 | |
| | One-loop contributions Two-loop contributions 5.2.1 Barr-Zee diagrams 5.2.2 Weinberg contribution Four-quark contributions Discussion henomenological analysis Neutron EDM predictions Constraints on the model parameters ummary Weinberg diagrams: straightforward calculation | |

JHEP04 (2022)077

1 Introduction

The Standard Model (SM) has accurately anticipated a wide range of phenomena and satisfactorily described almost all experimental outcomes, resulting in the best description of nature that we have up to date. Nevertheless, it has clear shortcomings which require invoking new physics (NP). One of them is the observed baryon asymmetry of the universe, which differs by several orders of magnitude with respect to the SM prediction. To generate this asymmetry, the Sakharov conditions [1] require additional sources of CP violation (CPV) beyond the SM that, in turn, can be constrained by the stringent experimental limits on the permanent electric dipole moment (EDM) of particles. Due to the small size of EDMs as predicted by the SM,¹ any signal of a nonzero EDM in current or planned

¹For comprehensive reviews see for example refs. [2, 3].

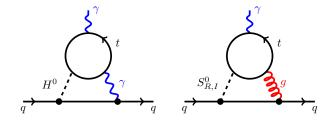


Figure 1. Opposed to the THDM with colourless scalars (left), the leading contribution to the light quark EDM appears in the MW model through gluon exchange (right), enhancing the EDM by a factor $(C_F \alpha_s)/\alpha \sim 50$, with the couplings evaluated at the hadronic scale.

experiments would be an indisputable sign of NP. In this sense, these observables provide a background-free search for new sources of CPV beyond the SM.

One of such sources can be found in extensions of the SM with additional scalar particles that transform as doublets under $SU(2)_L$ and as octets under $SU(3)_C$. These scalars were first proposed by Manohar and Wise (MW) [4], the original motivation being that they are one of the few scalar representations of the SM gauge group that can implement Minimal Flavour Violation (MFV) [5, 6]. In addition, these scalars emerge naturally with a mass of few TeVs from SU(4), SU(5) or SO(10) unification theories at high energy scales [7– 13]. In this work, we study the phenomenology of EDMs arising from the Yukawa couplings of these scalars, complementing the extensive literature of phenomenological studies within this model [14–35].

Only few publications have studied the effect of colour-octet scalars on the EDM of particles [28, 36–38]. The restrictions on their Yukawa couplings from heavy quark EDMs were studied in ref. [28] and numerically updated with more restrictive bounds in ref. [32]. However, to derive robust limits on the model accounting for cancellation effects, the direct contributions to the neutron EDM through gluonic or light-quark operators need to be considered. The relevant contributions include two-loop diagrams which, to our knowledge, have not been computed in the literature within the MW model. Due to the colour structure of the new scalars, the light-quark EDMs are greatly enhanced when compared to the contribution from colourless scalars appearing in the two-Higgs-doublet model (THDM), as shown in figure 1. This feature makes the hadronic EDMs powerful observables to assess the viability of the MW theory.

This paper is organised as follows. First, in section 2, we describe the relevant operators in the low-energy effective field theory that will contribute to the EDM observables. There, we also describe how to match the contributions of the new degrees of freedom to the operators at the hadronic scale. The contributions of these operators to the hadronic and nuclear EDMs, together with their current experimental limits, are presented in section 3. In section 4 we briefly introduce the MW model. The main results of our paper are shown in sections 5 and 6. First, in section 5, we provide analytical expressions for the oneand two-loop contributions of coloured scalars to the chromo-EDM (CEDM) and EDM of the quarks, as well as to the Weinberg operator. Furthermore, we present a detailed comparison between the contributions to the quark EDM for each flavour. In section 6 we provide constraints on the CP-violating couplings of the colour-octet scalars from the neutron EDM, whose competitiveness with other observables constraining the same planes of the parameter space is demonstrated. Finally, in section 7 we summarise our results.

2 Effective theory framework

In this section, we provide the effective theory framework that describes the relevant operators contributing to the nuclear and atomic EDMs and their evolution to low energies through the renormalisation group. Below the electroweak scale $\mu < \Lambda_{\rm EW}$ the relevant flavour-diagonal CP-violating effective Lagrangian is given by²

$$\mathcal{L}_{CPV} = \sum_{q} C_{1}^{q}(\mu) \mathcal{O}_{1}^{q}(\mu) + \sum_{q} C_{2}^{q}(\mu) \mathcal{O}_{2}^{q}(\mu) + C_{3}(\mu) \mathcal{O}_{3}(\mu), \qquad (2.1)$$

where the sum of q runs over all quark flavours. The effective operators are defined as

$$\mathcal{O}_{1}^{q} = -\frac{i}{2} e \mathcal{Q}_{q} m_{q} \left(\bar{q} \sigma^{\mu\nu} \gamma_{5} q \right) F_{\mu\nu} ,$$

$$\mathcal{O}_{2}^{q} = -\frac{i}{2} g_{s} m_{q} \left(\bar{q} \sigma^{\mu\nu} \gamma_{5} T^{a} q \right) G_{\mu\nu}^{a} ,$$

$$\mathcal{O}_{3} = -\frac{1}{6} g_{s} f^{abc} \epsilon^{\mu\nu\lambda\sigma} G_{\mu\rho}^{a} G_{\nu}^{b\rho} G_{\lambda\sigma}^{c} .$$
(2.2)

Here, $F_{\mu\nu}$ and $G^a_{\mu\nu}$ with a = 1, ..., 8 are the electromagnetic and gluon field strength tensors, g_s is the strong coupling constant $(\alpha_s \equiv g_s^2/4\pi)$, and $\sigma_{\mu\nu} = \frac{i}{2}[\gamma_{\mu}, \gamma_{\nu}]$. The matrix T^a represents the generators of the SU(3)_C group with normalisation $\text{Tr}(T^a T^b) = \delta^{ab}/2$, and the tensor f^{abc} the structure constant. The charge of up- and down-type quarks is $Q_q = (2/3, -1/3)$. The expression for the covariant derivative will be relevant to define the anomalous dimension matrix later in eq. (2.5). In this work, it is defined as $D_{\mu} =$ $\partial_{\mu} - i e Q_q A_{\mu} - i g_s G^a_{\mu} T^a$, where A_{μ} and G^a_{μ} are photon and gluon fields, respectively. We do not consider the contributions from four-quark operators since their moderate effect is well below the two-loop contributions as shown in section 5.3. The quark EDM $d_q(\mu)$, chromo-EDM $\tilde{d}_q(\mu)$, and the usually defined coefficient $w(\mu)$ of the Weinberg operator are related to the Wilson coefficients by

$$d_{q}(\mu) = e \mathcal{Q}_{q} m_{q}(\mu) C_{1}^{q}(\mu),$$

$$\tilde{d}_{q}(\mu) = m_{q}(\mu) C_{2}^{q}(\mu),$$

$$w(\mu) = -C_{3}(\mu).$$
(2.3)

To compare the theory prediction with the low-energy EDM observables, these parameters need to be evaluated at the hadronic scale, $\mu_{had} \sim 1 \text{ GeV}$. For that purpose, we employ the renormalisation group equations (RGEs),

$$\frac{\mathrm{d}\,\overrightarrow{\mathcal{C}}(\mu)}{\mathrm{d}\ln\mu} = \widehat{\gamma}^T(\mu)\,\overrightarrow{\mathcal{C}}(\mu)\,,\tag{2.4}$$

 $^{^{2}}$ In the effective theory framework, we adopt the same conventions as in ref. [38].

where $\vec{\mathcal{C}}(\mu) = (C_1^q(\mu), C_2^q(\mu), C_3(\mu))$, and $\hat{\gamma}(\mu)$ is the anomalous dimension matrix. At leading order in α_s it reads [38–45]

$$\hat{\gamma}(\mu) = \frac{\alpha_s(\mu)}{4\pi} \begin{pmatrix} 8C_F & 0 & 0\\ 8C_F & 16C_F - 4N_C & 0\\ 0 & 2N_C & N_C + 2n_f + \beta_0 \end{pmatrix},$$
(2.5)

where $C_F = (N_C^2 - 1)/(2N_C)$, $\beta_0 = (11N_C - 2n_f)/3$ with $N_C = 3$ and n_f denotes the number of active flavours. Solving eq. (2.4), we obtain the scale dependence of the Wilson coefficients $\vec{C}(\mu)$ for a theory with constant number of active flavours. Starting at the NP scale $\mu = \Lambda_{\rm NP}$, close to the top quark mass,³ where the fundamental theory is matched to the effective one, the Wilson coefficients are evolved down to the bottom-quark mass scale with $n_f = 5$. At this point, the bottom quark is integrated out, generating a threshold contribution of the bottom CEDM to the Weinberg operator as [40, 46, 47]

$$C_3(\mu_b^-) = C_3(\mu_b^+) + \frac{\alpha_s(\mu_b^+)}{8\pi} C_2^q(\mu_b^+).$$
(2.6)

Here μ_b^+ and μ_b^- refer to the scale $\mu_b \sim m_b$ in the theories with $n_f = 5$ and $n_f = 4$, respectively. Analogously, also the charm CEDM induces a threshold correction to the Weinberg operator, although it is numerically irrelevant for our study on the MW model. The final running with $n_f = 4$ and $n_f = 3$ brings the Wilson coefficients down to the hadronic scale $\mu_{\text{had}} \sim 1 \text{ GeV}$.

It is interesting to note that also the EDM of heavy quarks contributes to the hadronic EDMs [32]. This occurs through photon-loop corrections to the corresponding quark CEDM which, in turn, provides threshold corrections to the Weinberg operator, as mentioned above. If family-specific couplings exist that appear only in heavy quark EDMs, e.g. in models of scalar Leptoquarks, this effect, suppressed in comparison to gluon-loop corrections, provides a unique window to access these family-specific couplings [32]. In the model considered in this work, we have checked that the leading constraints to the Yukawa couplings appear from the light quark (C)EDMs, as we will see in section 6, and therefore we neglected $\mathcal{O}(\alpha)$ corrections in eq. (2.5) for the sake of simplicity.

3 Matching onto nuclear and atomic EDMs

The contributions of the operators in eq. (2.2) at the hadronic scale to the electric dipole moments of the neutron d_n , proton d_p , and mercury d_{Hg} are computed with non-perturbative techniques of strong interactions at low energies. State-of-the-art coefficients for the CEDMs and Weinberg operator have been obtained in the literature with QCD sum rules [48–51] and the quark model [52], while the contributions of the quark EDMs have

³The masses of the new scalars are in fact constrained to be above 1 TeV [33, 35]. By simultaneously integrating out the new scalars and the top quark, we ignored the running in the range [1 TeV, m_t]. Conservatively, we estimate this effect to be at most of 30%, which is smaller than the leading systematic error from the hadronic matrix elements in eq. (3.1).

| Observable | Current bound | Future sensitivities |
|-------------|----------------------|----------------------|
| d_n | $1.8 \cdot 10^{-26}$ | $1.0 \cdot 10^{-28}$ |
| d_p | | $1.0 \cdot 10^{-29}$ |
| $d_{ m Hg}$ | $6.3 \cdot 10^{-30}$ | $1.0 \cdot 10^{-30}$ |

Table 1. Current experimental limits (at 90% C.L.) on the absolute value of the electric dipole moments of the neutron d_n [59], and mercury d_{Hg} [60], and the future experimental sensitivity, including the proton d_p in e cm units.

been computed in lattice QCD [53–57], with significantly smaller errors. Assuming a Peccei-Quinn mechanism, these read [58]

$$d_n = g_T^u d_u + g_T^d d_d - (0.55 \pm 0.28) e \tilde{d}_u - (1.1 \pm 0.55) e \tilde{d}_d - 20 (1 \pm 0.5) \text{ MeV } e g_s w,$$

$$d_p = g_T^d d_u + g_T^u d_d + (1.30 \pm 0.65) e \tilde{d}_u + (0.60 \pm 0.30) e \tilde{d}_d + 18 (1 \pm 0.5) \text{ MeV } e g_s w,$$

$$d_{\text{Hg}} = -(2.1 \pm 0.5) \cdot 10^{-4} \left[(1.9 \pm 0.1) d_n + (0.20 \pm 0.06) d_p \right],$$
(3.1)

where the contributions to d_{Hg} from pion-nucleon interactions that are compatible with zero within 1σ have been left out. In these expressions, the tensor charges describing the light quark EDM contributions read $g_T^u = -0.213 \pm 0.012$ and $g_T^d = 0.820 \pm 0.029$. The current experimental limits of d_n, d_p , and d_{Hg} are collected in table 1.

The current bound on the Mercury EDM [60] is four orders of magnitude stronger than that of the neutron, which has been recently reported by the nEDM collaboration [59]. However, this difference is compensated by the suppression factor in front of $d_{n,p}$ in its contribution to d_{Hg} , as shown in eq. (3.1). As a result, we obtain almost identical constraints on the model parameters by using the d_n or d_{Hg} experimental limits (within less than a 10% difference), and in the numerical analysis of section 6 we will use only the direct limit on d_n .

4 The scalar colour-octet model

The inclusion of a scalar field transforming as $(8, 2)_{1/2}$ under the SM gauge group $SU(3)_C \times SU(2)_L \times U(1)_Y$ allows the construction of more renormalisable invariant interactions [4]. In general, the Lagrangian describing colour-octet scalar interactions can be written as

$$\mathcal{L}_{\rm MW} = \mathcal{L}_{\rm SM} + \mathcal{L}_{\rm kin} + \mathcal{L}_{Y} + \mathcal{L}_{\rm S}, \qquad (4.1)$$

where \mathcal{L}_{SM} , \mathcal{L}_{kin} , \mathcal{L}_Y , and \mathcal{L}_S represent the SM Lagrangian, the colour-octet scalar kinetic term, the interaction with SM fermions, and the scalar sector, respectively. The kinetic term

$$\mathcal{L}_{\rm kin} = 2 \,\mathrm{Tr}[(D_{\mu}S)^{\dagger}D^{\mu}S]\,,\tag{4.2}$$

generates interactions with the SM gauge particles through the covariant derivative $D_{\mu}S = \partial_{\mu}S + i g_s [G_{\mu}, S] + i g \widetilde{W}_{\mu}S + \frac{i}{2} g' B_{\mu}S$. The scalar sector \mathcal{L}_S encodes the interactions

between the octet scalars which are given by [4]

$$\mathcal{L}_{S} = 2 m_{S}^{2} \operatorname{Tr}(S^{\dagger i}S_{i}) + \lambda_{1} \phi^{\dagger i} \phi_{i} \operatorname{Tr}(S^{\dagger j}S_{j}) + \lambda_{2} \phi^{\dagger i} \phi_{j} \operatorname{Tr}(S^{\dagger j}S_{i}) + \left[\lambda_{3} \phi^{\dagger i} \phi^{\dagger j} \operatorname{Tr}(S_{i}S_{j}) + \lambda_{4} \phi^{\dagger i} \operatorname{Tr}(S^{\dagger j}S_{j}S_{i}) + \lambda_{5} \phi^{\dagger i} \operatorname{Tr}(S^{\dagger j}S_{i}S_{j}) + \operatorname{H.c.}\right]$$
(4.3)
$$+ \lambda_{6} \operatorname{Tr}(S^{\dagger i}S_{i}S^{\dagger j}S_{j}) + \lambda_{7} \operatorname{Tr}(S^{\dagger i}S_{j}S^{\dagger j}S_{i}) + \lambda_{8} \operatorname{Tr}(S^{\dagger i}S_{i}) \operatorname{Tr}(S^{\dagger j}S_{j}) + \lambda_{9} \operatorname{Tr}(S^{\dagger i}S_{j}) \operatorname{Tr}(S^{\dagger j}S_{i}) + \lambda_{10} \operatorname{Tr}(S_{i}S_{j}) \operatorname{Tr}(S^{\dagger i}S^{\dagger j}) + \lambda_{11} \operatorname{Tr}(S_{i}S_{j}S^{\dagger j}S^{\dagger i}),$$

where $\phi = (\phi^+, \phi^0)^T$ is the usual Higgs doublet, and $\langle \phi^0 \rangle = \frac{v}{\sqrt{2}}$ with $v \sim 246 \text{ GeV}$ the vacuum expectation value (VEV). Here, *i* and *j* are SU(2)_L indices, and all traces are in colour space. It can be seen from eq. (4.3) that λ_3 , λ_4 and λ_5 can have complex phases. However, through an appropriate phase rotation of *S*, λ_3 can be chosen to be real. The phenomenological study of the present work will be limited to EDM observables arising from the CPV in the Yukawa couplings. The effect of the CP-violating parts of the potential will be considered in a future global-fit analysis using several observables at the same time.

The VEV, v, causes a mass splitting between the octet scalars. Decomposing the neutral octet scalars into two real scalars,

$$S^{a,0} = \frac{1}{\sqrt{2}} \left(S_R^{a,0} + i S_I^{a,0} \right), \qquad (4.4)$$

one obtains the following relation between the physical masses

$$m_{S^{\pm}}^{2} = m_{S}^{2} + \lambda_{1} \frac{v^{2}}{4}, \qquad m_{S_{R,I}}^{2} = m_{S}^{2} + (\lambda_{1} + \lambda_{2} \pm 2\lambda_{3}) \frac{v^{2}}{4}, \qquad (4.5)$$

where $m_{S^{\pm}}$ is the mass of the charged scalar, $m_{S^0_R}$ the mass of the neutral CP-even scalar and $m_{S^0_1}$ the mass of the CP-odd scalar.

Assuming MFV, the new Yukawa interaction can be parametrised by two complex numbers

$$\mathcal{L}_Y = -\sum_{i,j=1}^3 \left[\eta_D Y_{ij}^d \overline{Q}_{L_i} S d_{R_j} + \eta_U Y_{ij}^u \overline{Q}_{L_i} \widetilde{S} u_{R_j} + \text{h.c.} \right],$$
(4.6)

inducing new CP-violating sources beyond the SM that contribute to the (C)EDM of quarks. In eq. (4.6), Q_L represents the left-handed quark doublet, and u_R and d_R correspond to the right-handed up- and down-quarks singlets, respectively. The new scalar fields are written as $S = S^a T^a$ with $S^a = (S^{a,+}, S^{a,0})^T$. In eq. (4.6), the shorthand notation $\tilde{S} = i \sigma_2 S$ is employed, where σ_2 is the usual Pauli matrix.

5 Contributions to EDMs in the colour-octet scalar model

In this section, we analyse the different contributions to the neutron EDM from the colouroctet scalars. Namely, we will derive the expressions for the quark (C)EDM at one-loop level and the enhanced contributions at two-loop level, together with the leading twoloop contributions to the Weinberg operator. The constraints on the model using these expressions are discussed in section 6.

One-loop contributions 5.1

At one-loop level, the (C)EDM of a quark q receives contributions from neutral and charged scalars, S_{LR}^0 and S^{\pm} , as shown in figure 3 (figure 2). These contributions can be computed using standard techniques, and are finite since the Lagrangian does not contain any treelevel (C)EDM. Our results for the CEDM of a quark q reads

$$\widetilde{d}_q = \operatorname{sgn}(\mathcal{Q}_q) \left(\mathcal{N}_{(a)}^{qg} \widetilde{d}_q^{(a)} + \mathcal{N}_{(b)}^{qg} \widetilde{d}_q^{(b)} + \mathcal{N}_{(c)}^{qg} \widetilde{d}_q^{(c)} + \mathcal{N}_{(d)}^{qg} \widetilde{d}_q^{(d)} \right) , \qquad (5.1)$$

with⁴

$$\widetilde{d}_{q}^{(a)} = -\frac{G_{F}}{\sqrt{2}} \frac{m_{q}^{3}}{4\pi^{2}} \operatorname{Re}(\eta_{Q}) \operatorname{Im}(\eta_{Q}) \left(\frac{F_{2,0}(r_{qR})}{m_{S_{R}^{0}}^{2}} - \frac{F_{2,0}(r_{qI})}{m_{S_{I}^{0}}^{2}} \right),$$

$$\widetilde{d}_{q}^{(b)} = -\frac{G_{F}}{\sqrt{2}} \frac{m_{q}^{3}}{4\pi^{2}} \operatorname{Re}(\eta_{Q}) \operatorname{Im}(\eta_{Q}) \left(\frac{F_{1,1}(r_{qR})}{m_{S_{R}^{0}}^{2}} - \frac{F_{1,1}(r_{qI})}{m_{S_{I}^{0}}^{2}} \right),$$

$$\widetilde{d}_{q}^{(c)} = \frac{G_{F}}{\sqrt{2}} \frac{m_{q} m_{q'}^{2} |V_{qq'}|^{2}}{4\pi^{2}} \left(\operatorname{Re}(\eta_{Q}) \operatorname{Im}(\eta_{Q'}) - \operatorname{Re}(\eta_{Q'}) \operatorname{Im}(\eta_{Q}) \right) \left(\frac{G_{2,0}(r_{q}, r_{q'})}{m^{2}} \right),$$
(5.2)

$$\widetilde{d}_{q}^{(d)} = \frac{G_{F}}{\sqrt{2}} \frac{m_{q} m_{q'}^{2} |V_{qq'}|^{2}}{4 \pi^{2}} \left(\operatorname{Re}(\eta_{Q}) \operatorname{Im}(\eta_{Q'}) - \operatorname{Re}(\eta_{Q'}) \operatorname{Im}(\eta_{Q}) \right) \left(\frac{G_{1,1}(r_{q}, r_{q'})}{m_{S^{\pm}}^{2}} \right),$$

where

$$\mathcal{N}_{(a)}^{qg} = \mathcal{N}_{(c)}^{qg} = -\frac{C_A - 2C_F}{2} = -\frac{1}{6}, \quad \mathcal{N}_{(b)}^{qg} = \mathcal{N}_{(d)}^{qg} = \frac{C_A}{2} = \frac{3}{2}, \quad (5.3)$$

are colour factors emerging from the color structures appearing in the Feynman diagrams $T^bT^aT^b = -\frac{(C_A - 2C_F)}{2} T^a$ and $f^{abc}T^bT^c = i \frac{C_A}{2} T^a$ with $C_A = 3.5$ The loop functions $F_{n,m}(r)$ and $G_{n,m}(r_1, r_2)$ are defined in the notation of ref. [28] as

$$F_{n,m}(r) = \int_0^1 \frac{x^n (1-x)^m}{1-x+r^2 x^2} \,\mathrm{d}x\,, \qquad (5.4)$$

$$G_{n,m}(r_1, r_2) = \int_0^1 \frac{x^n (1-x)^m}{(1-x)(1-r_1^2 x) + r_2^2 x^2} \,\mathrm{d}x\,,$$
(5.5)

with $r_q \equiv \frac{m_q}{m_{S^{\pm}}}$, $r_{qR} \equiv \frac{m_q}{m_{S_p^0}}$, and $r_{qI} \equiv \frac{m_q}{m_{S_I^0}}$.

While both neutral and charged scalars couple to gluons, only charged scalars couple to photons, making the CEDM receive an extra contribution with respect to the EDM, depicted in diagram (b) of figure 2. The contributions to the EDM of a quark q, shown in figure 3, share the same loop functions with the CEDM diagrams. Therefore, the results for the EDM can be given in terms of the CEDM expressions (eqs. (5.2)) as

$$d_q = \operatorname{sgn}(\mathcal{Q}_q) \left(\mathcal{N}_{(a)}^{q\gamma} d_q^{(a)} + \mathcal{N}_{(b)}^{q\gamma} d_q^{(b)} + \mathcal{N}_{(c)}^{q\gamma} d_q^{(c)} \right),$$
(5.6)

 $^{{}^{4}}$ Eqs. (5.2) and (5.7) can be translated to the basis of ref. [28] through the following replacements $d_q \rightarrow -d_q$ and $\widetilde{d}_q \rightarrow -\widetilde{d}_q$, as well as $\eta_U \rightarrow \eta_U e^{i(\alpha_U + \pi)}$ and $\eta_D \rightarrow \eta_D e^{-i\alpha_D}$. ⁵Sum over repeated (colour) indices is understood here and in the following.

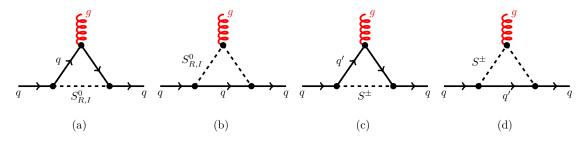


Figure 2. Neutral S^0 and charged S^{\pm} scalars contributing to the CEDM of a quark q.

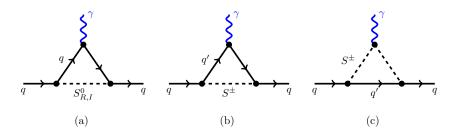


Figure 3. Neutral S^0 and charged S^{\pm} scalars contributing to the EDM of a quark q.

where

$$d_{q}^{(a)} = e \mathcal{Q}_{q} \tilde{d}_{q}^{(a)}, \quad d_{q}^{(b)} = e \mathcal{Q}_{q'} \tilde{d}_{q}^{(c)}, \quad d_{q}^{(c)} = e \left(\mathcal{Q}_{q} - \mathcal{Q}_{q'}\right) \tilde{d}_{q}^{(d)}, \quad (5.7)$$

and

$$\mathcal{N}_{(a)}^{q\gamma} = \mathcal{N}_{(b)}^{q\gamma} = \mathcal{N}_{(c)}^{q\gamma} = C_F \,. \tag{5.8}$$

The colour factor C_F emerges from the combination of two colour matrices $(T^aT^a)_{ij} = C_F \delta_{ij}$, each of them provided by one of the two Yukawa couplings in the diagrams of figure 3.

Correcting by colour factors, our results are in good agreement with the literature of the colourless THDM [61, 62]. Additionally, for the diagrams that do not appear in the THDM but emerge through the introduction of colour-octet scalars (see figure 2(b) and 2(d)) we found agreement with the previous calculation in ref. [28]. However, in this reference, the loop function $F_{2,0}$ in eqs. (5.2) is replaced by $F_{0,0}$, which differs from our results and those of refs. [61, 62].

5.2 Two-loop contributions

In the previous section, we have studied all one-loop contributions to the (C)EDM of the quarks. Since light quark (C)EDMs are heavily suppressed at one-loop level by powers of the quark masses, the leading contributions to the neutron EDM will happen at two-loop level. In the following, we derive these two-loop contributions to the quark (C)EDM and the Weinberg operator.

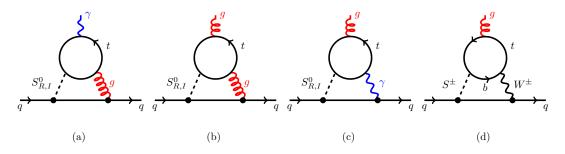


Figure 4. Barr-Zee type diagrams contributing to the CEDM (diagram (a)) and to the EDM (diagrams (b)) in the MW model.

5.2.1 Barr-Zee diagrams

Although being suppressed by additional coupling constants and loop factors, the Barr-Zee type diagrams, shown in figure 4, benefit from the enhancement of the top-quark Yukawa coupling in flavour models. Among the contributions to the CEDM, the one depicted by diagram (b) (figure 4) largely dominates, since it is enhanced by the strong coupling constant (from the internal gluon propagator) and it is not suppressed by any mass of the electroweak bosons. For this reason, this will be the only diagram that will be included in the expressions of the CEDM. Contributing to the quark EDM, only the diagram (a) (figure 4) is numerically relevant.

The Barr-Zee contribution to the CEDM is given by

$$\widetilde{d}_{q}^{\mathrm{BZ}} = -2\sqrt{2} G_{F} \frac{\alpha_{s} m_{q}}{(4\pi)^{3}} \mathcal{N}_{\mathrm{BZ}}^{qg} \left(\mathrm{Im}(\eta_{Q}) \mathrm{Re}(\eta_{U}) \mathcal{F}^{(1)}(r_{tR}) + \mathrm{Re}(\eta_{Q}) \mathrm{Im}(\eta_{U}) \mathcal{F}^{(1)}(r_{tI}) + \mathrm{Im}(\eta_{U}) \mathrm{Re}(\eta_{Q}) \widetilde{\mathcal{F}}^{(1)}(r_{tR}) + \mathrm{Im}(\eta_{Q}) \mathrm{Re}(\eta_{U}) \widetilde{\mathcal{F}}^{(1)}(r_{tI}) \right),$$
(5.9)

where we have defined the loop functions⁶

$$\mathcal{F}^{(1)}(r) = \frac{r^2}{2} \int_0^1 \mathrm{d}x \, \frac{2x(1-x)-1}{r^2 - x(1-x)} \log \frac{r^2}{x(1-x)} \,, \tag{5.10}$$

$$\widetilde{\mathcal{F}}^{(1)}(r) = \frac{r^2}{2} \int_0^1 \mathrm{d}x \, \frac{1}{r^2 - x(1-x)} \log \frac{r^2}{x(1-x)} \,, \tag{5.11}$$

and the colour factor $\mathcal{N}_{\text{BZ}}^{qg} = \frac{N_C^3 - N_C - 4}{4N_C}$ comes from $\left(\text{Tr}(T^a T^b T^c) + \text{Tr}(T^b T^a T^c)\right)T^b T^c = \frac{d^{abc}}{2}T^b T^c = \frac{N_C^3 - N_C - 4}{4N_C}T^a$. The first two traces correspond to the current flow of the top quark in the loop, clockwise and counterclockwise. Similar to the one-loop case, the EDM depends on the same loop functions as the CEDM and they are related by

$$d_q^{\rm BZ} = e \, \frac{\mathcal{Q}_t \, C_F}{\mathcal{N}_{\rm BZ}^{qg}} \, \tilde{d}_q^{\rm BZ} \,, \tag{5.12}$$

with $Q_t = \frac{2}{3}$ being the charge of the top quark. For details on the computation of these diagrams see appendix B.

 ${}^{6}\mathcal{F}^{(1)}$ and $\widetilde{\mathcal{F}}^{(1)}$ are related to f and g from ref. [62], through $\mathcal{F}^{(1)}(\sqrt{r}) = -f(r)$ and $\widetilde{\mathcal{F}}^{(1)}(\sqrt{r}) = g(r)$.

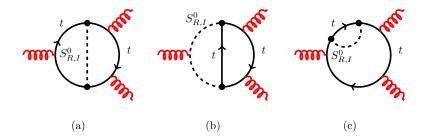


Figure 5. Neutral scalar contributions to the Weinberg operator. The colour structure of diagram (a) yields a suppression factor of 1/6 with respect to a THDM with colour-singlet scalars. In turn, diagram (b) is specific to colour-octet scalars, and diagram (c) vanishes.

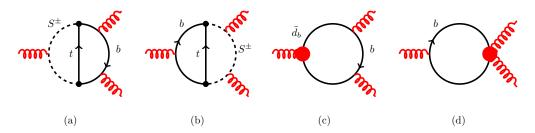


Figure 6. Charged scalar contributions to the Weinberg operator. Below the top quark mass scale, diagrams (a) and (b) are accounted for through the effective operators of the bottom quark, depicted as red circles in diagrams (c) and (d). These induce a threshold correction to the Weinberg operator at the bottom quark mass scale, as shown in eq. (2.6).

5.2.2 Weinberg contribution

The Weinberg operator can also play an important role since it contributes directly to the neutron EDM and does not suffer from light quark mass suppressions. Furthermore, it also has an impact on the light quarks' (C)EDM due to the operator mixing in the RGEs. The first-order contribution appears at the two-loop level via the exchange of neutral (figure 5) or charged (figure 6) scalars. For the diagrams with neutral scalars, the masses of the top quark and new scalars running in the loop are assumed to be of the same order and, therefore, the complete two-loop diagrams must be calculated, yielding⁷

$$w^{(a)} = 4\sqrt{2} G_F \frac{\alpha_s}{(4\pi)^3} \operatorname{Im}(\eta_U) \operatorname{Re}(\eta_U) \mathcal{N}^w_{(a)} (h(r_{tR}) - h(r_{tI})),$$

$$w^{(b)} = 4\sqrt{2} G_F \frac{\alpha_s}{(4\pi)^3} \operatorname{Im}(\eta_U) \operatorname{Re}(\eta_U) \mathcal{N}^w_{(b)} (g(r_{tR}) - g(r_{tI})).$$
(5.13)

Here $\mathcal{N}_{(a)}^w = \mathcal{N}_{(b)}^w = -\frac{C_A - 2C_F}{2}$ are the colour factors emerging from $T^b T^a T^b$, similar to eq. (5.3), and

$$h(r) = \frac{r^4}{4} \int_0^1 dx \int_0^1 dy \frac{y^3 x^3 (1-x)}{[r^2 x (1-yx) + (1-y)(1-x)]^2},$$

$$g(r) = \frac{r^4}{4} \int_0^1 dx \int_0^1 dy \frac{y^3 x^2 (1-x)^2}{[r^2 x (1-yx) + (1-y)(1-x)]^2},$$
(5.14)

⁷Notice that Wilson coefficient of the Weinberg operator from ref. [62] can be translated to our basis through $C_W = -g_s C_3$.

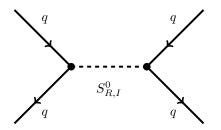


Figure 7. Four-quark contribution from the neutral scalars $S_{R,I}^0$.

are the corresponding loop functions. In turn, the diagram (c) of figure 5 vanishes. The details of the calculation are found in appendix A. Notice that h(r) corresponds to the well-known Weinberg loop function of ref. [63] but g(r) is only appearing for coloured scalars since they can couple to gluons. Looking at eq. (5.13) we see how, as it happened for the one-loop contribution to the (C)EDMs of the quarks, there is a relative minus sign between the contribution of the CP-even and CP-odd neutral scalars. Therefore, this contribution will be suppressed by the mass splitting of the neutral scalars which, as can be seen in ref. [35], is around two orders of magnitude smaller than the mass of the scalars. This suppression is large and, for the numerical analysis in section 6, we will assume that all scalar masses are the same, effectively neglecting the contribution of the neutral scalars in the Weinberg operator.

The calculation of the charged scalar contributions, shown in figure 6, proceeds differently. Having a bottom quark propagator in the loop, these diagrams will only induce a contribution to the Weinberg operator below the bottom-quark mass scale. At this scale, the NP particles and the top quark have already been integrated out and their information is encoded in the effective vertices shown in diagrams (c) and (d) of figure 6. These one-loop diagrams generate a threshold contribution to the Weinberg operator from the bottom CEDM \tilde{d}_b , as shown in eq. (2.6). The main contribution to \tilde{d}_b comes from the one-loop diagrams (c) and (d) of figure 2, which are not suppressed by any kind of light quark mass or CKM factor.

5.3 Four-quark contributions

Four-quark interactions due to the exchange of colour-octet scalars (figure 7) have been studied in detail in ref. [38]. Using the results from that work, we observe that they represent a sub-leading contribution to the neutron EDM

$$d_n^{(4\,q)} \sim 3 \cdot 10^{-29} \, e \, \mathrm{cm} \, \mathrm{Im}(\eta_Q) \, \mathrm{Re}(\eta_Q) \, \left(\frac{1 \, \mathrm{TeV}}{m_{S_{R,I}^0}}\right)^2 \,,$$
 (5.15)

well below the two-loop contributions presented in section 5.2. Therefore, we neglect them in the following.

5.4 Discussion

Before moving on with the phenomenological analysis to compare the model predictions against current experimental upper limits, it is worthwhile to compare the size of the Barr-Zee contributions, obtained above, to the one-loop contributions presented originally in ref. [28].

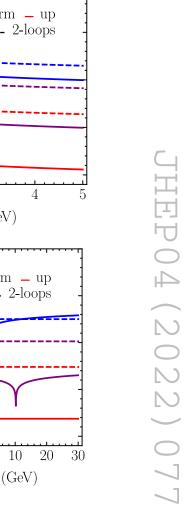
Due to the strong suppression from powers of the light quark masses, the light quark (C)EDMs are dominated by two-loop Barr-Zee diagrams. Even though these contributions include additional coupling constants and loop suppression factors, the top-quark Yukawa coupling, proportional to m_t , makes the two-loop diagrams the dominant contribution for light quark (C)EDMs. With the same argument, one would expect heavy quark (C)EDMs to be dominated by one-loop diagrams, as they are not suppressed neither by light quark masses nor by loop suppression factors. This hierarchy of contributions is illustrated in figure 8 (top-left), where we see that $d_b^{1-\text{loop}} > d_b^{2-\text{loop}}$, and vice-versa for the strange and down quark, $d_s^{1-\text{loop}} < d_s^{2-\text{loop}}$ and $d_d^{1-\text{loop}} < d_d^{2-\text{loop}}$.

This pattern is generally expected in models where the Yukawa couplings of new scalars are proportional to the quark mass. However, in the MW model, this hierarchy of contributions is apparently not respected for up-type quarks, as shown in figure 8 (topright), where also the 2-loop contribution dominates for the top quark EDM, $d_t^{1-\text{loop}} <$ $d_t^{2\text{-loop}}$. This counter-intuitive behaviour can be explained by inspecting the expressions of d_q at one-loop level. There, the CP-odd and CP-even neutral scalar contributions to the (C)EDMs have opposite signs, cancelling each other to a large extent, since the mass splitting $|m_{S_R^0} - m_{S_I^0}| \leq 30 \,\text{GeV}$ as established by unitarity bounds [35]. In the limit where the masses are degenerate, $m_{S_{P}^{0}} = m_{S_{P}^{0}}$, only the charged scalar contribution is relevant at one-loop level, being $d_q^{1-\text{loop}} \propto m_q m_{q'}^2 |V_{qq'}|^2$. As a consequence, the top quark EDM $d_q^{1-\text{loop}}$ is suppressed by the bottom quark mass, while only top-quark masses appear in $d_t^{2-\text{loop}}$. The dependence on the mass splitting is explicitly shown in figure 8 (bottom-right), where we see that as soon as $|m_{S_p^0} - m_{S_t^0}|$ deviates from zero, the neutral scalar contribution dominates and the expected hierarchy with $d_t^{1-\text{loop}} > d_t^{2-\text{loop}}$ is recovered. Nevertheless, within the allowed range of $|m_{S_{R}^{0}} - m_{S_{I}^{0}}|$, note that the one- and two-loop level contributions to the top quark are of similar size, at least for some regions of the parameter space. In this figure, the dip on $d_q^{1-\text{loop}}$ away from $|m_{S_p^0} - m_{S_r^0}| = 0$ is due to the cancellation of the neutral and charged scalar contributions.

This feature is not reproduced for down-type quarks, in figure 8 (bottom-left), since the charged-scalar contribution dominates in all the range of masses. The reason for this is the enhancement from the heavier mass of the quark running in the loop. Namely, $d_b^{1-\text{loop}} \propto m_t^2$ and $d_s^{1-\text{loop}} \propto m_c^2$. As a consequence, at one-loop level, the bottom and strange quark EDMs are in fact larger than their up-type partners.

6 Phenomenological analysis

With all the relevant contributions of the coloured scalars to the EDM of hadrons obtained, we can study the constraints that these observables impose on the model. Currently, there is no direct limit on the EDM of the proton and it will not be used for this analysis. Furthermore, as commented previously, the implications from the neutron and mercury EDM on the MW model are extremely similar. Therefore, in order to provide clearer limits, we will only consider the direct limit on the neutron EDM in the numerical analysis. The



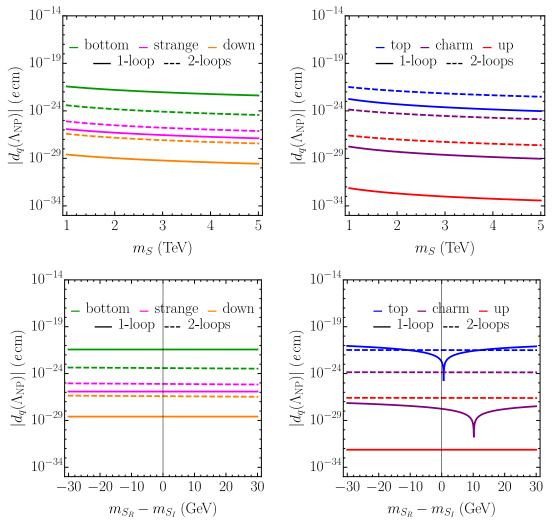


Figure 8. Comparison of the 1- and 2-loop contributions to the EDM of the up-type quarks (left) and down-type quarks (right), as a function of the mass of the scalars m_S (top) and the mass splitting of the neutral scalars $m_{S_R} - m_{S_I}$ (below). The Yukawa couplings have been fixed to $|\eta_U| = |\eta_D| = 1$, $\arg(\eta_U) = \pi/4$, and $\arg(\eta_D) = 0$. The masses have been fixed to $m_S^+ = m_{S_R} = m_{S_I} = m_S$, and $m_{S^+} = m_{S_I} = 1$ TeV in the top and bottom panels, respectively.

values for the hadronic and nuclear matrix elements of eq. (3.1) have been set to the central values. Of course, with only one observable and a total of seven parameters,

 $|\eta_U|, |\eta_D|, \operatorname{arg}(\eta_U), \operatorname{arg}(\eta_D), m_{S_R}, m_{S_I}, \operatorname{and} m_{S^{\pm}},$

we do not provide a complete phenomenological analysis here, but just a brief study showing the potential of EDM observables to constrain the parameter space of the model. To this end, the interplay of the model parameters appearing in the neutron EDM is discussed, comparing its limits to those imposed by other powerful observables studied in the literature. A global fit with all the relevant observables for the CP-violating MW model, although interesting, is beyond the scope of this paper.

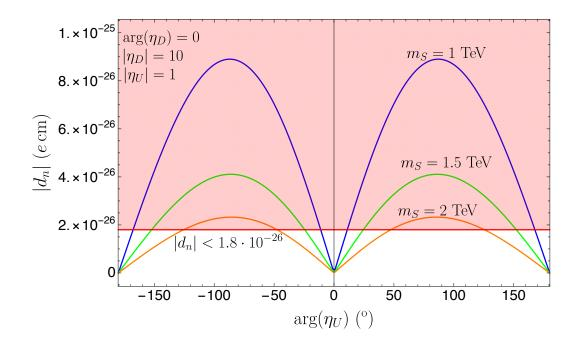


Figure 9. Electric dipole moment of the neutron as a function of the complex phase of η_U . The shaded region is excluded by the current experimental limit.

To reduce the total number of free parameters and provide some sensible plots, we will first assume that the mass of the scalars is degenerate, $m_{S_R} = m_{S_I} = m_{S^{\pm}} = m_S$. This assumption is completely reasonable given the constraints on the mass splitting found in ref. [35]. In addition, we will show here the results for $|\eta_U| = 1$, which is below the maximum allowed value found in ref. [35] for masses of the coloured scalars of a few TeVs. If $|\eta_U| = 0$, the contributions with the top quark Yukawa coupling studied here vanish, and only the suppressed diagrams with bottom quark propagators running in the loops contribute.

6.1 Neutron EDM predictions

An intuitive way to see the effect of the neutron EDM bound on the MW model is to compare its prediction, as a function of the model parameters, with the current experimental limit. Besides giving clues on the allowed size of the model parameters (studied in more depth in section 6.2), this also allows to evaluate the effect of future neutron EDM limits on this model. In figure 9 we show the size of the neutron EDM as a function of $\arg(\eta_U)$, fixing $|\eta_U| = 1$, $|\eta_D| = 10$ and $\arg(\eta_D) = 0$, for different values of the mass of the coloured scalars. Here we see how a strong constraint for $\arg(\eta_U)$ can be obtained even for masses of the scalars around 1.5 TeV, using the current experimental limits for the neutron EDM. It is also interesting to look at the possible constraints on the scalar masses, obtained by fixing the other parameters. This can be seen in figure 10 where we have fixed $\arg(\eta_U) = \pi/2$ (which gives the strongest contribution to the neutron EDM), $|\eta_U| = 1$ and $\arg(\eta_D) = 0$, and we have varied $|\eta_D|$. Here we can see how for reasonable values of $|\eta_D|$, the mass of the

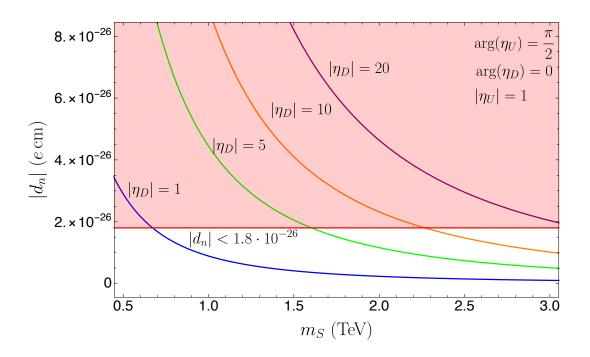


Figure 10. Electric dipole moment of the neutron as a function of the mass of the coloured scalars, m_S (all scalar masses are fixed to the same value). The shaded region is excluded by the current experimental limit.

scalars could be constrained to be higher than 3 TeV, far beyond the current experimental limit from direct searches.

6.2 Constraints on the model parameters

To assess the restrictive power of the neutron EDM bounds, we can compare them to the most restrictive observables on the same planes of the parameter space. Following the global-fit analysis of ref. [26], we chose the observable $\mathcal{B}(B \to X_s \gamma)$ as a benchmark to study the EDM restrictions. This comparison is done in figure 11, where the region of the parameter space allowed by each observable is shown. In the following we describe these results, pointing out the main patterns in this figure.

We have fixed the phases $\arg(\eta_U) = 0$ ($\arg(\eta_D) = 0$) in the top (bottom) panels in order to study the effect of CP violation as coming from the down-type (up-type) Yukawa couplings. First, looking at the $|\eta_D| - \arg(\eta_U)$ plane (top-left panel) one can see that the constraints from the neutron EDM are stronger than those of $\mathcal{B}(B \to X_s \gamma)$. The only exceptions lie in the vicinity of the values $\arg(\eta_U) = 0, \pm \pi$, where d_n vanishes and it cannot impose any restriction on the model parameters. Fortunately, an excellent experimental precision on $\mathcal{B}(B \to X_s \gamma)$, which is sensitive to both CP-violating and CP-conserving interactions, allows to restrict those directions even for these limiting values of the phases. This feature shows the power of combining the stringent experimental limits on EDMs with the complementary information from flavour observables. Nonetheless, as in any interaction beyond the SM, when the absolute value of the new coupling is small enough, restrictions on other model parameters cannot be found. In our case and with the current

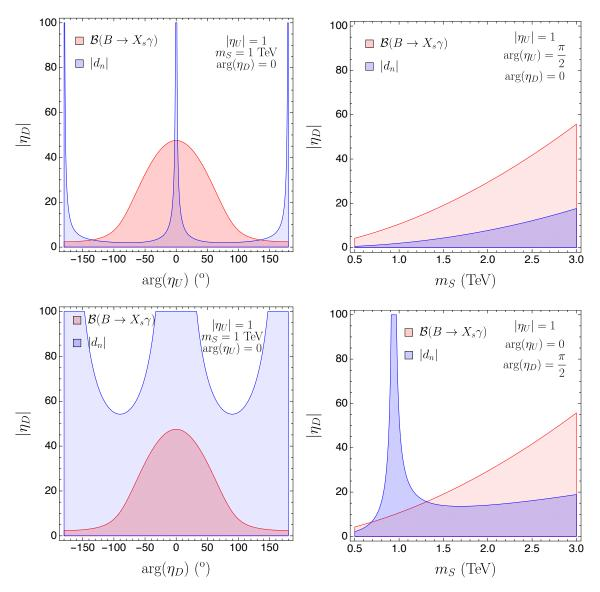


Figure 11. Constraints on the parameter space of the MW model from the limits on the neutron EDM (blue) compared to those from $\mathcal{B}(B \to X_s \gamma)$ (red), calculated in ref. [26]. The coloured areas represent the allowed regions of parameter space. In the top panels one can see the large impact of the new EDM bounds on some regions of the parameter space. However, its restrictive power is diminished either when the absolute value of the Yukawa couplings is small enough, when the phases are $\arg(\eta_{U,D}) \approx 0, \pm \pi$, or in the presence of cancellation effects as in $m_S \approx 1$ TeV (see text for details).

experimental precision of the neutron EDM, this feature appears as an horizontal band at $|\eta_D| \lesssim 1$, spanning along all the domain of $\arg(\eta_U)$ in the top-left panel.

Regarding the $|\eta_D| - m_S$ plane, the constraints from d_n are much stronger than those from $\mathcal{B}(B \to X_s \gamma)$ when $\arg(\eta_U) = \pi/2$ and $\arg(\eta_D) = 0$ (top-right panel in figure 11). However, exchanging the values of the phases, $\arg(\eta_U) = 0$ and $\arg(\eta_D) = \pi/2$ (bottomright panel), an unconstrained direction appears for masses around $m_S \sim 0.9$ TeV (bottomright panel). In this specific region of the parameter space, different contributions to the neutron EDM cancel out. In particular, the light quark (C)EDMs (through Barr-Zee diagrams) and the Weinberg operator (through the threshold contribution proportional to the bottom CEDM, \tilde{d}_b) have similar sizes. For $\arg(\eta_U) = \pi/2$ and $\arg(\eta_D) = 0$, both contributions interfere constructively resulting in very stringent limits (top-right panel). Conversely, when the values of the phases are switched, $\arg(\eta_U) = 0$ and $\arg(\eta_D) = \pi/2$, the Weinberg contribution flips sign, and the interference becomes destructive, preventing any constrain from the neutron EDM. To illustrate this dilution of the constraints, we fixed the mass value close to where the destructive interference is produced, $m_S = 1$ TeV, and plotted the allowed regions in the $|\eta_D| - \arg(\eta_D)$ plane (bottom-left panel), keeping $\arg(\eta_U) = 0$.

7 Summary

In this paper we have analysed the relevant contributions to the neutron EDM in the MW model. Expressions for the quark (C)EDM and Weinberg operators have been obtained, which can easily be generalised to other models with colour-octet scalars through the appropriate relations between the coupling constants. In the case of the Weinberg operator, the neutral scalar contributions turn out to be irrelevant due to the cancellation between CP-odd and CP-even scalars, with the charged scalar contribution being completely dominant for this operator. In turn, only the neutral scalars produce sizable effects in the (C)EDM of light quarks through Barr-Zee type diagrams.

Using the current experimental limits on the neutron EDM, we found new stringent limits on the parameter space of the MW model when the Yukawa CP-violating phases are different from zero. Additionally, in the presence of strong cancellations between the contributions to the neutron EDM, or when the Yukawa phases are zero, we found a valuable complementarity of the neutron EDM with other flavour observables. In future works, the combination of these observables in a global-fit analysis will lead to the most stringent limits on the general CP-violating MW model.

Acknowledgments

We would like to thank Antonio Pich for useful discussions and the revision of this manuscript. We also thank Judith Plenter for her useful advice on the loop calculations and a careful revision of the manuscript. The work of HG is supported by the *Bundesministerium für Bildung und Forschung* — BMBF (Germany). The work of VM is supported by the FPU doctoral contract FPU16/0191 and the project FPA2017-84445-P, funded by the Spanish Ministry of Universities. JRV acknowledges support from MICINN and GVA (Spain).

A Weinberg diagrams: straightforward calculation

In July 2021, the great physicist Steven Weinberg passed away, leaving behind a vast amount of contributions to physics and science. We owe to him the Electroweak theory, a keystone of modern particle physics, as well as many other outstanding contributions across many areas of theoretical physics. We see some of his footprints in our analysis of EDMs as well: he formulated the CP-odd three-gluon operator, in eq. (2.2), and its two-loop leading contribution through the exchange of a scalar field. In his original paper [63], he provided the h(r) loop function, while the full expression was obtained by D. Dicus in ref. [64], who referred to the computation of this diagram as *straightforward*.

At various points in the calculation we found, however, that equally justified choices of parameterisation or approximations can take the parametric integral off the *straight* track towards this simple analytic expression. To our knowledge, these technical details are not found in the literature in a comprehensive summary. To facilitate the reproducibility of this analytical shape, we describe these details in the following. Following the same procedure, we arrived at the expression of g(r), which is surprisingly simple as well, and at the cancellation of the diagram in figure 5(c).

The Dirac trace of this two-loop amplitude contains up to eight γ^{μ} , and two γ_5 matrices. Since the final result is finite, the traces with γ_5 can be solved with the usual relation $\text{Tr}(\gamma^{\mu}\gamma^{\nu}\gamma^{\rho}\gamma^{\sigma}\gamma_5) = 4i\varepsilon^{\mu\nu\rho\sigma}$. The \mathcal{CP} -violating parts of this amplitude are proportional only to the index structures with Levi-Civita tensors

$$\varepsilon^{\mu_1\mu_2\sigma\rho}, \quad \varepsilon^{\mu_2\mu_3\sigma\rho}, \quad \varepsilon^{\mu_1\mu_3\sigma\rho}, \quad \text{and} \quad \varepsilon^{\mu_1\mu_2\mu_3\sigma}$$

where the indices σ and ρ are contracted with external momenta. To ease the calculation, it is convenient to select only one of these linearly-independent structures, as the final result is independent of this choice. The directions of the internal loop momenta were chosen as in figure 12. With this, only three propagator denominators contain external momenta, which are small compared to the heavy mass M. Thus, we can expand these denominators in powers of (p^2/M^2) with

$$\frac{1}{(k_i+p)^2 - M^2} = \frac{1}{k_i^2 - M^2} \left[1 - \frac{p^2 + 2(p \cdot k_i)}{k_i^2 - M^2} + \frac{4(p \cdot k_i)^2}{(k_i^2 - M^2)^2} \right] + \mathcal{O}(p^4/M^4), \quad (A.1)$$

and carefully removing higher-order terms after the expansions. Once the denominator is free of external momenta p, the tensor integrals with an odd number of open indices vanish, and, for the rest, we can apply the identity $k_i^{\mu}k_j^{\nu} \rightarrow (k_i \cdot k_j/D)g^{\mu\nu}$. The resulting master integrals have the shape

$$\mathcal{W}_{\{00;\ 10;\ 11\}}(\alpha,\beta,\gamma;a,b,c) \equiv \int \frac{\mathrm{d}^D k_1}{(2\pi)^D} \int \frac{\mathrm{d}^D k_2}{(2\pi)^D} \frac{\{1;\ k_1 \cdot k_1;\ k_1 \cdot k_2\}}{\left(k_1^2 - a^2\right)^\alpha \left(k_2^2 - b^2\right)^\beta \left((k_1 \pm k_2)^2 - c^2\right)^\gamma}.$$
(A.2)

To re-express the \mathcal{W} functions in terms of Feynman parameters, one must use Feynman parameterisation of two denominators at a time, and the standard Wick rotation to sequentially integrate over the loop momenta k_1 and k_2 . The solution to the master integral that leads to the desired analytical shape of h(r) reads

$$\mathcal{W}_{\delta,\epsilon}(\alpha,\beta,\gamma;a,b,c) = \frac{(-1)^{D/2-\alpha-\gamma+\delta}}{(4\pi)^D} \frac{\Gamma(\alpha+\beta+\gamma-D-\delta)\Gamma(\delta+D/2)}{\Gamma(\alpha)\Gamma(\beta)\Gamma(\gamma)\Gamma(D/2)} w_{\delta\epsilon}(\alpha,\beta,\gamma;a,b,c),$$
(A.3)

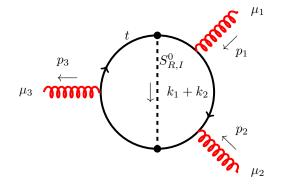


Figure 12. Diagram contributing to the Weinberg operator proportional to the loop function h(r). The momentum directions are shown to facilitate the reproducibility of our results.

where

$$w_{\delta\epsilon}(\alpha,\beta,\gamma;a,b,c) = \int_0^1 dx \int_0^1 dy \ x^{D/2-\gamma-1}(1-x)^{\beta+\epsilon+1-D/2} y^{\alpha-1}(1-y)^{\beta+\gamma-D/2-1}$$
(A.4)

$$\times \left(a^2y + (1-y)\frac{b^2x + (1-x)c^2}{x(1-x)}\right).$$

Selecting the tensor structure $\varepsilon^{\mu_1\mu_2\sigma\rho}$, only the function \mathcal{W}_{11} contributes to this amplitude in the diagram of figure 12. Finally, the three permutations of this diagram, obtained by rotating the internal scalar propagator by 120° at a time, are obtained from the first diagram by renaming the indices and external momenta. This step is crucial to analytically cancel the divergencies of different parametric integrals. To obtain the Wilson coefficient, the fundamental amplitude must be matched onto the effective one, that reads [64],

$$i\mathcal{M}_{\text{eff}} = -\frac{2}{3} f_{abc} g_s w \,\varepsilon^{\mu_1}(p_1) \,\varepsilon^{\mu_2}(p_2) \,\varepsilon^{\mu_3}(-p_1 - p_2)$$

$$[(p_1 - p_2)_{\mu_3} \,\varepsilon_{\mu_1\mu_2\sigma\rho} + 2 \,(p_1 \ \mu_2 \,\varepsilon_{\mu_1\mu_3\sigma\rho} + p_2 \ \mu_1 \,\varepsilon_{\mu_2\mu_3\sigma\rho})] \,p_1^{\sigma} \,p_2^{\rho} \,.$$
(A.5)

To develop these expressions, we used the help of the open-source packages FEYNARTS and FEYNCALC [65–67].

B Barr-Zee diagrams

To simplify the calculation of the Barr-Zee diagrams, the two loops can be computed sequentially. The loop attached to the external photon (gluon) shall be obtained first. The result, in terms of Feynman integrals, can be written in the shape [68]

$$i\Gamma^{\mu\nu}_{g,\gamma} = i(g^{\mu\nu}k \cdot q - k^{\mu}q^{\nu})S_{g,\gamma} + i\epsilon^{\mu\nu\alpha\beta}k_{\alpha}q_{\beta}\tilde{S}_{g,\gamma}, \qquad (B.1)$$

where q is the momentum of the external photon (gluon) and k that of the off-shell gauge boson. The scalar functions S and \tilde{S} encode all the relevant information of the different

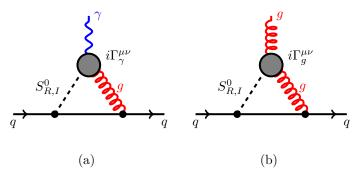
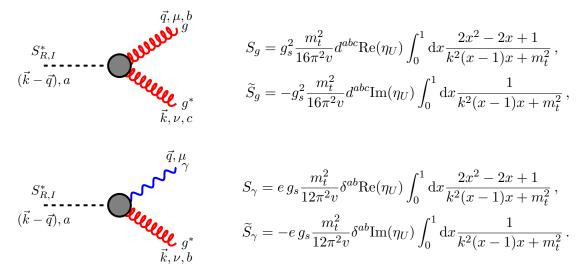


Figure 13. Second loop of the Barr-Zee contributions to the quark EDM (a) and CEDM (b).

diagrams. The effective vertex of the dominant contributions to the (C)EDM, and the corresponding scalar form factors, read



Only the top quark Yukawa coupling gives a sizeable contribution to this vertex. Thus, we only considered top quarks running in the *inner* loop, as shown in figure 4. To arrive to this result, we use Feynman parametersiation in the shape of eqs. (6.23) and (6.25) of the detailed guide for computations [69]. Furthermore, the photon (gluon) is assumed to be *soft*, i.e. $k \cdot p \to 0$, following the arguments of ref. [68]. Once the expressions for the first loop are parametrised as in eq. (B.1), this effective vertex is plugged in the second loop (figure 13), rewriting the denominator $k^2(x-1)x+m_t^2$ as another propagator with momentum k. Then, the integrals over k can be identified in terms of Passarino-Veltman functions. Expanding the result in powers of (m_q/M) , where M is a heavy mass and q = u, d, only the first term is numerically relevant. In this way, we obtained the loop functions \mathcal{F} and $\tilde{\mathcal{F}}$, in terms of the Feynman parameter x, which comes from the *inner loop*. To match the fundamental amplitude to the effective (C)EDM operator, it is convenient to express the Levi-Civita tensor in terms of products of gamma matrices, through the Chisholm identity.

Open Access. This article is distributed under the terms of the Creative Commons Attribution License (CC-BY 4.0), which permits any use, distribution and reproduction in any medium, provided the original author(s) and source are credited.

References

- A.D. Sakharov, Violation of CP Invariance, C asymmetry, and baryon asymmetry of the universe, Sov. Phys. Usp. 34 (1991) 392 [Pisma Zh. Eksp. Teor. Fiz. 5 (1967) 32] [JETP Lett. 5 (1967) 24] [Usp. Fiz. Nauk 161 (1991) 61] [INSPIRE].
- M. Pospelov and A. Ritz, *Electric dipole moments as probes of new physics*, Annals Phys. 318 (2005) 119 [hep-ph/0504231] [INSPIRE].
- [3] N. Yamanaka, Analysis of the Electric Dipole Moment in the R-parity Violating Supersymmetric Standard Model, Ph.D. Thesis, Osaka University, Osaka, Japan (2013) [https://doi.org/10.1007/978-4-431-54544-6].
- [4] A.V. Manohar and M.B. Wise, Flavor changing neutral currents, an extended scalar sector, and the Higgs production rate at the CERN LHC, Phys. Rev. D 74 (2006) 035009
 [hep-ph/0606172] [INSPIRE].
- [5] R.S. Chivukula and H. Georgi, Composite Technicolor Standard Model, Phys. Lett. B 188 (1987) 99 [INSPIRE].
- [6] G. D'Ambrosio, G.F. Giudice, G. Isidori and A. Strumia, Minimal flavor violation: An Effective field theory approach, Nucl. Phys. B 645 (2002) 155 [hep-ph/0207036] [INSPIRE].
- [7] H. Georgi and S.L. Glashow, Unity of All Elementary Particle Forces, Phys. Rev. Lett. 32 (1974) 438 [INSPIRE].
- [8] H. Georgi and C. Jarlskog, A New Lepton-Quark Mass Relation in a Unified Theory, Phys. Lett. B 86 (1979) 297 [INSPIRE].
- [9] I. Dorsner and P. Fileviez Perez, Unification versus proton decay in SU(5), Phys. Lett. B 642 (2006) 248 [hep-ph/0606062] [INSPIRE].
- [10] P. Fileviez Perez and M.B. Wise, Low Scale Quark-Lepton Unification, Phys. Rev. D 88 (2013) 057703 [arXiv:1307.6213] [INSPIRE].
- P. Fileviez Perez and C. Murgui, *Renormalizable* SU(5) Unification, Phys. Rev. D 94 (2016) 075014 [arXiv:1604.03377] [INSPIRE].
- [12] P. Fileviez Pérez, C. Murgui and A.D. Plascencia, Axion Dark Matter, Proton Decay and Unification, JHEP 01 (2020) 091 [arXiv:1911.05738] [INSPIRE].
- [13] S. Bertolini, L. Di Luzio and M. Malinsky, Light color octet scalars in the minimal SO(10) grand unification, Phys. Rev. D 87 (2013) 085020 [arXiv:1302.3401] [INSPIRE].
- [14] M.I. Gresham and M.B. Wise, Color octet scalar production at the LHC, Phys. Rev. D 76 (2007) 075003 [arXiv:0706.0909] [INSPIRE].
- [15] M. Gerbush, T.J. Khoo, D.J. Phalen, A. Pierce and D. Tucker-Smith, Color-octet scalars at the CERN LHC, Phys. Rev. D 77 (2008) 095003 [arXiv:0710.3133] [INSPIRE].
- [16] C.P. Burgess, M. Trott and S. Zuberi, Light Octet Scalars, a Heavy Higgs and Minimal Flavour Violation, JHEP 09 (2009) 082 [arXiv:0907.2696] [INSPIRE].
- [17] G. Degrassi and P. Slavich, QCD Corrections in two-Higgs-doublet extensions of the Standard Model with Minimal Flavor Violation, Phys. Rev. D 81 (2010) 075001
 [arXiv:1002.1071] [INSPIRE].
- [18] X.-G. He and G. Valencia, An extended scalar sector to address the tension between a fourth generation and Higgs searches at the LHC, Phys. Lett. B 707 (2012) 381 [arXiv:1108.0222] [INSPIRE].

- B.A. Dobrescu, G.D. Kribs and A. Martin, Higgs Underproduction at the LHC, Phys. Rev. D 85 (2012) 074031 [arXiv:1112.2208] [INSPIRE].
- [20] Y. Bai, J. Fan and J.L. Hewett, Hiding a Heavy Higgs Boson at the 7 TeV LHC, JHEP 08 (2012) 014 [arXiv:1112.1964] [INSPIRE].
- [21] J.M. Arnold and B. Fornal, Color octet scalars and high pT four-jet events at LHC, Phys. Rev. D 85 (2012) 055020 [arXiv:1112.0003] [INSPIRE].
- [22] G.D. Kribs and A. Martin, Enhanced di-Higgs Production through Light Colored Scalars, Phys. Rev. D 86 (2012) 095023 [arXiv:1207.4496] [INSPIRE].
- [23] M. Reece, Vacuum Instabilities with a Wrong-Sign Higgs-Gluon-Gluon Amplitude, New J. Phys. 15 (2013) 043003 [arXiv:1208.1765] [INSPIRE].
- [24] J. Cao, P. Wan, J.M. Yang and J. Zhu, The SM extension with color-octet scalars: diphoton enhancement and global fit of LHC Higgs data, JHEP 08 (2013) 009 [arXiv:1303.2426] [INSPIRE].
- [25] X.-G. He, H. Phoon, Y. Tang and G. Valencia, Unitarity and vacuum stability constraints on the couplings of color octet scalars, JHEP 05 (2013) 026 [arXiv:1303.4848] [INSPIRE].
- [26] X.-D. Cheng, X.-Q. Li, Y.-D. Yang and X. Zhang, $B_{s,d} B_{s,d}$ mixings and $B_{s,d} \rightarrow \ell^+ \ell^$ decays within the Manohar-Wise model, J. Phys. G 42 (2015) 125005 [arXiv:1504.00839] [INSPIRE].
- [27] L. Cheng and G. Valencia, Two Higgs doublet models augmented by a scalar colour octet, JHEP 09 (2016) 079 [arXiv:1606.01298] [INSPIRE].
- [28] R. Martinez and G. Valencia, Top and bottom tensor couplings from a color octet scalar, Phys. Rev. D 95 (2017) 035041 [arXiv:1612.00561] [INSPIRE].
- [29] A. Hayreter and G. Valencia, LHC constraints on color octet scalars, Phys. Rev. D 96 (2017) 035004 [arXiv:1703.04164] [INSPIRE].
- [30] L. Cheng, O. Eberhardt and C.W. Murphy, Novel theoretical constraints for color-octet scalar models, Chin. Phys. C 43 (2019) 093101 [arXiv:1808.05824] [INSPIRE].
- [31] A. Hayreter and G. Valencia, Color-octet scalar decays to a gluon and an electroweak gauge boson in the Manohar-Wise model, Phys. Rev. D 102 (2020) 115033 [arXiv:1810.04048]
 [INSPIRE].
- [32] H. Gisbert and J. Ruiz Vidal, Improved bounds on heavy quark electric dipole moments, Phys. Rev. D 101 (2020) 115010 [arXiv:1905.02513] [INSPIRE].
- [33] V. Miralles and A. Pich, LHC bounds on colored scalars, Phys. Rev. D 100 (2019) 115042 [arXiv:1910.07947] [INSPIRE].
- [34] V. Miralles, Global fits in the coloured scalar model, Nucl. Part. Phys. Proc. 309–311 (2020)
 63 [INSPIRE].
- [35] O. Eberhardt, V. Miralles and A. Pich, Constraints on coloured scalars from global fits, JHEP 10 (2021) 123 [arXiv:2106.12235] [INSPIRE].
- [36] J.H. Heo and W.-Y. Keung, Electron Electric Dipole Moment induced by Octet-Colored Scalars, Phys. Lett. B 661 (2008) 259 [arXiv:0801.0231] [INSPIRE].
- [37] S. Fajfer and J.O. Eeg, Colored scalars and the neutron electric dipole moment, Phys. Rev. D 89 (2014) 095030 [arXiv:1401.2275] [INSPIRE].

- [38] J. Hisano, K. Tsumura and M.J.S. Yang, QCD Corrections to Neutron Electric Dipole Moment from Dimension-six Four-Quark Operators, Phys. Lett. B 713 (2012) 473 [arXiv:1205.2212] [INSPIRE].
- [39] G. Degrassi, E. Franco, S. Marchetti and L. Silvestrini, QCD corrections to the electric dipole moment of the neutron in the MSSM, JHEP 11 (2005) 044 [hep-ph/0510137] [INSPIRE].
- [40] J. Dai and H. Dykstra, QCD Corrections to CP Violation in Higgs Exchange, Phys. Lett. B 237 (1990) 256 [INSPIRE].
- [41] E. Braaten, C.-S. Li and T.-C. Yuan, The Evolution of Weinberg's Gluonic CP Violation Operator, Phys. Rev. Lett. 64 (1990) 1709 [INSPIRE].
- [42] M.A. Shifman, A.I. Vainshtein and V.I. Zakharov, On the Weak Radiative Decays (Effects of Strong Interactions at Short Distances), Phys. Rev. D 18 (1978) 2583 [Erratum ibid. 19 (1979) 2815] [INSPIRE].
- [43] J. Brod and E. Stamou, *Electric dipole moment constraints on CP-violating heavy-quark* Yukawas at next-to-leading order, JHEP 07 (2021) 080 [arXiv:1810.12303] [INSPIRE].
- [44] N. Yamanaka, B.K. Sahoo, N. Yoshinaga, T. Sato, K. Asahi and B.P. Das, Probing exotic phenomena at the interface of nuclear and particle physics with the electric dipole moments of diamagnetic atoms: A unique window to hadronic and semi-leptonic CP-violation, Eur. Phys. J. A 53 (2017) 54 [arXiv:1703.01570] [INSPIRE].
- [45] J. de Vries, G. Falcioni, F. Herzog and B. Ruijl, Two- and three-loop anomalous dimensions of Weinberg's dimension-six CP-odd gluonic operator, Phys. Rev. D 102 (2020) 016010 [arXiv:1907.04923] [INSPIRE].
- [46] G. Boyd, A.K. Gupta, S.P. Trivedi and M.B. Wise, Effective Hamiltonian for the Electric Dipole Moment of the Neutron, Phys. Lett. B 241 (1990) 584 [INSPIRE].
- [47] W. Dekens, J. de Vries, M. Jung and K.K. Vos, The phenomenology of electric dipole moments in models of scalar leptoquarks, JHEP 01 (2019) 069 [arXiv:1809.09114]
 [INSPIRE].
- [48] M. Pospelov and A. Ritz, Neutron EDM from electric and chromoelectric dipole moments of quarks, Phys. Rev. D 63 (2001) 073015 [hep-ph/0010037] [INSPIRE].
- [49] O. Lebedev, K.A. Olive, M. Pospelov and A. Ritz, Probing CP-violation with the deuteron electric dipole moment, Phys. Rev. D 70 (2004) 016003 [hep-ph/0402023] [INSPIRE].
- [50] J. Hisano, J.Y. Lee, N. Nagata and Y. Shimizu, Reevaluation of Neutron Electric Dipole Moment with QCD Sum Rules, Phys. Rev. D 85 (2012) 114044 [arXiv:1204.2653] [INSPIRE].
- [51] U. Haisch and A. Hala, Sum rules for CP-violating operators of Weinberg type, JHEP 11 (2019) 154 [arXiv:1909.08955] [INSPIRE].
- [52] N. Yamanaka and E. Hiyama, Weinberg operator contribution to the nucleon electric dipole moment in the quark model, Phys. Rev. D 103 (2021) 035023 [arXiv:2011.02531] [INSPIRE].
- [53] T. Bhattacharya, V. Cirigliano, R. Gupta, H.-W. Lin and B. Yoon, Neutron Electric Dipole Moment and Tensor Charges from Lattice QCD, Phys. Rev. Lett. 115 (2015) 212002
 [arXiv:1506.04196] [INSPIRE].
- [54] PNDME collaboration, Iso-vector and Iso-scalar Tensor Charges of the Nucleon from Lattice QCD, Phys. Rev. D 92 (2015) 094511 [arXiv:1506.06411] [INSPIRE].

- [55] T. Bhattacharya, V. Cirigliano, S. Cohen, R. Gupta, H.-W. Lin and B. Yoon, Axial, Scalar and Tensor Charges of the Nucleon from 2 + 1 + 1-flavor Lattice QCD, Phys. Rev. D 94 (2016) 054508 [arXiv:1606.07049] [INSPIRE].
- [56] R. Gupta, Y.-C. Jang, B. Yoon, H.-W. Lin, V. Cirigliano and T. Bhattacharya, *Isovector Charges of the Nucleon from* 2 + 1 + 1-*flavor Lattice QCD*, *Phys. Rev. D* 98 (2018) 034503 [arXiv:1806.09006] [INSPIRE].
- [57] R. Gupta, B. Yoon, T. Bhattacharya, V. Cirigliano, Y.-C. Jang and H.-W. Lin, Flavor diagonal tensor charges of the nucleon from (2 + 1 + 1)-flavor lattice QCD, Phys. Rev. D 98 (2018) 091501 [arXiv:1808.07597] [INSPIRE].
- [58] W. Dekens, L. Andreoli, J. de Vries, E. Mereghetti and F. Oosterhof, A low-energy perspective on the minimal left-right symmetric model, JHEP 11 (2021) 127
 [arXiv:2107.10852] [INSPIRE].
- [59] C. Abel et al., Measurement of the Permanent Electric Dipole Moment of the Neutron, Phys. Rev. Lett. 124 (2020) 081803 [arXiv:2001.11966] [INSPIRE].
- [60] B. Graner, Y. Chen, E.G. Lindahl and B.R. Heckel, Reduced Limit on the Permanent Electric Dipole Moment of Hg199, Phys. Rev. Lett. 116 (2016) 161601 [Erratum ibid. 119 (2017) 119901] [arXiv:1601.04339] [INSPIRE].
- [61] E.O. Iltan, Top quark electric and chromo electric dipole moments in the general two Higgs doublet model, Phys. Rev. D 65 (2002) 073013 [hep-ph/0111038] [INSPIRE].
- [62] M. Jung and A. Pich, Electric Dipole Moments in Two-Higgs-Doublet Models, JHEP 04 (2014) 076 [arXiv:1308.6283] [INSPIRE].
- [63] S. Weinberg, Larger Higgs Exchange Terms in the Neutron Electric Dipole Moment, Phys. Rev. Lett. 63 (1989) 2333 [INSPIRE].
- [64] D.A. Dicus, Neutron Electric Dipole Moment From Charged Higgs Exchange, Phys. Rev. D 41 (1990) 999 [INSPIRE].
- [65] V. Shtabovenko, R. Mertig and F. Orellana, FeynCalc 9.3: New features and improvements, Comput. Phys. Commun. 256 (2020) 107478 [arXiv:2001.04407] [INSPIRE].
- [66] J. Kublbeck, M. Böhm and A. Denner, Feyn Arts: Computer Algebraic Generation of Feynman Graphs and Amplitudes, Comput. Phys. Commun. 60 (1990) 165 [INSPIRE].
- [67] V. Shtabovenko, R. Mertig and F. Orellana, New Developments in FeynCalc 9.0, Comput. Phys. Commun. 207 (2016) 432 [arXiv:1601.01167] [INSPIRE].
- [68] V. Ilisie, New Barr-Zee contributions to $(g-2)_{\mu}$ in two-Higgs-doublet models, JHEP 04 (2015) 077 [arXiv:1502.04199] [INSPIRE].
- [69] V. Ilisie, *Concepts in Quantum Field Theory*, in *UNITEXT for Physics*, Springer, Berlin, Germany (2016).