Published for SISSA by 🖄 Springer

RECEIVED: February 17, 2020 ACCEPTED: March 23, 2020 PUBLISHED: April 9, 2020

Holographic spontaneous anisotropy

^aDepartment of Physics. Universidad de Oviedo, E-33007/33004, Oviedo, Spain ^bInstituto de Ciencias y Tecnologías Espaciales de Asturias (ICTEA), Universidad de Oviedo, E-33007/33004, Oviedo, Spain ^cDepartment of Physics, University of Helsinki, P.O.Box 64, FIN-00014 Finland ^dHelsinki Institute of Physics. University of Helsinki, P.O.Box 64, FIN-00014 Finland ^eDepartamento de Física de Partículas, Universidade de Santiago de Compostela, E-15782 Santiago de Compostela, Spain ^fInstituto Galego de Física de Altas Enerxías (IGFAE). Universidade de Santiago de Compostela, E-15782 Santiago de Compostela, Spain ^gMathematical Sciences and STAG Research Center, University of Southampton, Highfield, Southampton SO17 1BJ, U.K. *E-mail:* hoyoscarlos@uniovi.es, niko.jokela@helsinki.fi, jmanpen@gmail.com, alfonso@fpaxp1.usc.es

Carlos Hoyos,^{*a,b*} Niko Jokela,^{*c,d*} José Manuel Penín^{*e,f,g*} and Alfonso V. Ramallo^{*e,f*}

ABSTRACT: We construct a family of holographic duals to anisotropic states in a strongly coupled gauge theory. On the field theory side the anisotropy is generated by giving a vacuum expectation value to a dimension three operator. We obtain our gravity duals by considering the geometry corresponding to the intersection of D3- and D5- branes along 2+1 dimensions. Our backgrounds are supersymmetric and solve the fully backreacted equations of motion of ten-dimensional supergravity with smeared D5-brane sources. In all cases the geometry flows to $AdS_5 \times \mathbb{S}^5$ in the UV, signaling an isotropic UV fixed point of the dual field theory. In the IR, depending on the parameters of the solution, we find two possible behaviors: an isotropic fixed point or a geometry with anisotropic Lifshitz-like scaling symmetry. We study several properties of the solutions, including the entanglement entropy of strips. We show that any natural extension of existing *c*-functions will display non-monotonic behavior, conforming with the presence of new degrees of freedom only at intermediate regions between the boundary and the origin of the holographic dual.

KEYWORDS: AdS-CFT Correspondence, D-branes, Gauge-gravity correspondence, Holog-raphy and condensed matter physics (AdS/CMT)

ARXIV EPRINT: 2001.08218





Contents

1	Introduction	1
2	The supergravity solution	3
	2.1 Background geometry	4
	2.1.1 UV regime	6
	2.1.2 IR regime	7
	2.2 Field theory interpretation	9
3	Properties of the solutions	11
	3.1 The effective anisotropy exponent and refraction index	12
	3.2 Holographic entanglement entropy and <i>c</i> -functions	14
	3.2.1 <i>c</i> -functions in boomerang flows	16
	3.2.2 <i>c</i> -functions in flows with anisotropic IR	17
	3.3 <i>c</i> -function from null congruences	20
4	Discussion and outlook	22
A	cknowledgments	23
A	Background details	24
	A.1 Solution to the master equation	25
	A.2 Reduction to five dimensions	26
в	Degrees of anisotropy	29
	B.1 The internal squashing function	30
\mathbf{C}	Calculation of the entanglement entropy	31
	C.1 UV asymptotics	33
	C.2 IR asymptotics	34

1 Introduction

A holographic description of anisotropic but homogeneous phases of strongly coupled theories is interesting for its potential application to a varied set of systems in high energy physics and condensed matter physics.

In the context QCD, the initial stages of the quark-gluon plasma formed in heavy ion collisions are highly anisotropic due to the initial conditions. The effect of the initial anisotropy on the properties of the quark-gluon plasma using holography was first studied in [1, 2]. Anisotropic phases could also appear in cold but dense matter such as the one found in the interior of neutron stars, especially in the presence of strong magnetic fields. This in principle could lead to the observation of stars more compact than the ones allowed by isotropic matter, see, e.g., [3, 4]. Strongly coupled anisotropic phases have been studied using holography in a variety of setups, including axionic/dilatonic sources [5-20], electric [21-23] and magnetic fields [24-33] or both [34-38], and *p*-wave superfluids [39-44]. Strongly coupled holographic matter has also been studied in the context of compact stars [45-52], so a combination of the approaches will lead us to a fascinating unknown territory, the "mass-gap" between the heaviest neutron stars and the lightest black holes.

In systems with strongly correlated electrons, anisotropic nematic phases appear in the presence of magnetic fields in ultra-clean quantum Hall systems and in $Sr_3Ru_2O_7$, and there is evidence that similar phases are present in iron-based and cuprate high T_c superconductors (see [53] for a review on the topic). The application of holography to anisotropic and multilayered condensed matter systems has produced many interesting results [54–56].

Among one of the most surprising observations in holographic duals with broken spatial symmetries is the existence of 'boomerang' flows [57, 58], where the renormalization group (RG) flow drives the theory in the far UV and far IR to isotropic fixed points with the same number of degrees of freedom, as counted by the holographic *c*-function [59]. This seems at odds with the usual intuition of Wilsonian flow where the number of degrees of freedom is reduced by coarse graining as one moves from higher to lower energy scales. Nevertheless, the non-monotonicity is not in contradiction with any of the existing *c*-theorems [59–65], as all rely on Lorentz invariance to prove the existence of a monotonic quantity under the RG flow evolution. In principle, a similar measuring device may not exist in an anisotropic flow (or be a very complicated object) even if the Wilsonian intuition is correct. An interesting question is whether boomerang flows are a rarity or are they to be expected under appropriate circumstances.

In this paper, we construct a family of holographic models dual to anisotropic states in a strongly coupled gauge theory. Our construction is based on the near-horizon limit of a stack of N_c D3-branes intersecting along 2 + 1 dimensions with N_f D5-branes. We take the Veneziano limit where $N_c \rightarrow \infty$ and N_f/N_c remains fixed. On the gravity side this is realized by considering the backreaction of D5-branes in the geometry sourced by the D3-branes. The D5-branes are smeared along the transverse directions parallel to the D3-branes, in such a way that the resulting solution is homogeneous but anisotropic along one of the spatial directions of the field theory dual. Configurations of this type were previously constructed and studied in [54-56]. The main novelty in this work is that we allow the density of D5-branes to go to zero at the asymptotic boundary of space. Similar supergravity solutions have been constructed in [66, 67] to study the Higgsing and Seiberg dualities of cascading theories and their relations with the tumbling phenomena in theories of extended technicolor. From the point of view of the field theory dual this means that instead of modifying the action by adding additional degrees of freedom localized on the (2+1)-dimensional defects, the anisotropy is produced spontaneously. This is similar to the anisotropic *p*-wave superfluids, except that the anisotropy is present even at zero density. In the case at hand, the operator that acquires an expectation value is a three-form and has conformal dimension $\Delta = 3$. In four dimensions it is related by Hodge duality to an axial vector field, thus parity is unbroken. The operator is in a non-trivial representation of the *R*-symmetry group, which is then also spontaneously broken. This is reflected in the dual geometry as a deformation of the internal space.

The configurations we find are realized at vanishing temperature and density. They are also supersymmetric, thus stability is guaranteed. As far as we are aware there are no other examples in the literature with these characteristics, although there are supersymmetric examples where the anisotropy is introduced by an explicit breaking e.g. [68–70]. It should be mentioned that although we based our construction on a string theory setup, we have not shown that the D5-brane density we use can actually be obtained from the smearing of localized D5-branes, so our construction is phenomenological in this sense. One may ask the question of how a state of this type might be reached, a possibility is that the system was put under the action of an external force that induced the anisotropy and, when the force was turned off, the system remained in an anisotropic state. This would be analogous to what happens to a lump of iron when it is put in the presence of a magnet. The iron is magnetized and remains in this state even after the magnet is removed.

In the UV, the field theory flows to an isotropic fixed point, the well-studied $\mathcal{N} = 4$ Yang-Mills in (3 + 1) dimensions. In the IR, we find two distinct behaviors depending on the density of D5-branes close to the origin of the bulk. If the density falls fast enough, the theory follows a boomerang flow and goes to an isotropic fixed point similar to the one in the UV. Our analysis thus indicates that boomerang flows appear quite generically in holographic duals if the deformation is irrelevant enough in the IR. If the density goes to zero more slowly, or goes to a constant, the IR is Lifshitz-like: there is an associated scaling symmetry of the anisotropic spatial direction. In order to characterize the flow we study the evolution of anisotropy and use different proposals for *c*-functions, none of which turn out to be monotonic. However, some quantities have lower values in the IR than in the UV, so a weaker version of the *c*-theorem might exist for anisotropic systems.

The paper is organized as follows. We begin in section 2 by laying out the tendimensional background geometry and pay special attention to both the UV and IR regimes. We also discuss the field theory interpretation of our supergravity solution by first consistently reducing the geometry to five dimensions and then identifying the operator in the UV conformal theory that is responsible for the breaking of the isotropic symmetry spontaneously. We then continue in section 3 to analyze the solution. We define an effective Lifshitz exponent at any energy scale. We also discuss different definitions for the *c*-functions via null congruences and via entanglement entropies. Section 4 contains our final thoughts and future directions that we aim to study.

2 The supergravity solution

In this section we will briefly discuss the ten-dimensional background geometry that we have constructed. We will also outline the user-friendly effective action for five-dimensional bulk geometry which can be directly adopted in various applications.

2.1 Background geometry

Let us consider the following array of N_c D3-branes and N_f D5-branes:

In (2.1) the D3-branes are color branes which generate an $AdS_5 \times \mathbb{S}^5$ space dual to $\mathcal{N} = 4$ super Yang-Mills (SYM), a gauge theory in four spacetime dimensions. The D5-branes create a codimension one defect which deforms anisotropically the (3 + 1)-dimensional theory. This deformation is reflected in the ten-dimensional metric when the backreaction of the D5-branes is taken into account. To find these backreacted geometries we will follow the smearing approach (see [71] for a review) and will homogeneously distribute the D5-branes in such a way that a residual amount of supersymmetry is preserved. The general form of the smeared type IIB backgrounds corresponding to the D3-D5 array in (2.1) was found in [72] (see also [54, 55]). To write the deformed metric, let us represent the five-sphere \mathbb{S}^5 as a U(1) bundle over \mathbb{CP}^2 . The ten-dimensional backreacted metric can then be written as

$$ds_{10}^{2} = h^{-\frac{1}{2}} \left[-(dx^{0})^{2} + (dx^{1})^{2} + (dx^{2})^{2} + e^{-2\phi} (dx^{3})^{2} \right] + h^{\frac{1}{2}} \left[\zeta^{2} e^{-2f} d\zeta^{2} + \zeta^{2} ds_{\mathbb{CP}^{2}}^{2} + e^{2f} (d\tau + A)^{2} \right], \qquad (2.2)$$

where ϕ is the dilaton of type IIB supergravity, h is the warp factor, and f is the squashing function of the internal space. These functions are assumed to depend only on the radial holographic coordinate ζ ; boundary is at $\zeta = \infty$ and the origin of spacetime is at $\zeta = 0$. Moreover, A is a one-form on \mathbb{CP}^2 inherent to the non-trivial U(1) bundle. The preservation of two supercharges for our Ansatz leads to a series of first-order differential equations for the functions in (2.2). These equations can be combined and reduced to single second-order equation for a master function $W(\zeta)$ [55, 72], in terms of which f and ϕ are given by

$$e^{2f} = \frac{6\,\zeta^2 W}{6\,W + \zeta \,\frac{dW}{d\zeta}}, \ e^{-\phi} = W + \frac{1}{6}\,\zeta \,\frac{dW}{d\zeta} \ . \tag{2.3}$$

The warp factor h can be written in terms of the following integral

$$h(\zeta) = Q_c e^{-\phi(\zeta)} \int_{\zeta}^{\infty} \frac{d\bar{\zeta}}{\bar{\zeta}^5 W(\bar{\zeta})}, \qquad (2.4)$$

where Q_c is related to the number N_c of D3-branes as follows

$$Q_c = 16 \pi g_s \, \alpha'^2 \, N_c \; . \tag{2.5}$$

The second-order differential equation satisfied by the master function W is:

$$\frac{d}{d\zeta} \left(\zeta \, \frac{dW}{d\zeta} \right) \,+\, 6 \, \frac{dW}{d\zeta} = -\frac{6 \, Q_f \, p(\zeta)}{\zeta^2 \, \sqrt{W}} \,, \tag{2.6}$$

where Q_f is a constant proportional to the number N_f of D5-branes and $p(\zeta)$ is a profile function which characterizes the distribution of D5-branes along the holographic direction ζ . The type IIB supergravity background is complemented with Ramond-Ramond threeand five- forms, whose explicit expressions are written for completeness in appendix A. They, apart from elucidating the field theory connection, do not play a significant role in the current paper.

The undeformed $AdS_5 \times \mathbb{S}^5$ solution corresponds to taking p = 0 and W = 1. In this paper, we are interested in the case in which the geometry becomes $AdS_5 \times \mathbb{S}^5$ only asymptotically in the UV and thus $W(\zeta) \to 1$ and $p(\zeta) \to 0$ in the region $\zeta \to \infty$. We will argue in section 2.2 that we can achieve this by allowing a VEV for a three-form field, which then induces anisotropy at lower energy scales. As shown in [72], the smeared D5-branes contribute to the energy density as $T_{00}^{D5} \propto 3p + e^f dp/d\zeta$. Clearly, this expression is not positive definite in general when p decreases with ζ , as it happens for large ζ . However, in the asymptotic $AdS_5 \times \mathbb{S}^5$ geometry $e^f \sim \zeta$ for large ζ and so the positive energy condition is tantamount to demanding that $p(\zeta)$ should decrease as $p \sim \zeta^{-3}$ or more slowly, if we want to have a positive energy density T_{00}^{D5} in the UV, in such a way that we can interpret the solution as sourced by ordinary D5-branes with positive tension. We have succeeded in finding a two-parameter family of solutions fulfilling this requirement. These solutions are derived in detail in appendix A. Let us now illustrate that the above properties are satisfied by our solutions. The master function of these solutions reads as follows

$$W(\zeta) = 1 + Q_f \left[\frac{1}{4(\kappa \zeta)^4} F\left(\frac{4}{m}, \frac{3+n}{m}; \frac{4+m}{m}; -(\kappa \zeta)^{-m} \right) + \frac{(\kappa \zeta)^{n-1}}{5+n} F\left(\frac{5+n}{m}, \frac{3+n}{m}; \frac{5+m+n}{m}; -(\kappa \zeta)^m \right) \right], \quad (2.7)$$

where F are hypergeometric functions, κ is a constant with units of mass and n and m are arbitrary non-negative dimensionless constants. However, we will later show that for physical considerations, we need to restrict the allowed domain for solutions (2.7) to

$$n \ge \frac{1}{3}, \ 4 > m > 0$$
 . (2.8)

Finally, the profile function corresponding to (2.7) is

$$\kappa p(\zeta) = \sqrt{W(\zeta)} \frac{(\kappa \zeta)^n}{\left(1 + (\kappa \zeta)^m\right)^{\frac{n+3}{m}}} .$$
(2.9)

In figure 1 we have depicted the profile function for select values of n to show that for all cases it vanishes rapidly enough at the UV, but in the IR it either vanishes (n > 1) or goes to a constant (n < 1). The profile has a global maximum at some intermediate energy scale. In the figures to follow we have indicated these global maxima by asterisks.

Given the master function we can construct all the functions of the supergravity solution; see appendix A. We have checked that the resulting geometry is free from curvature singularities. In the following, let us focus on the asymptotic behaviors.

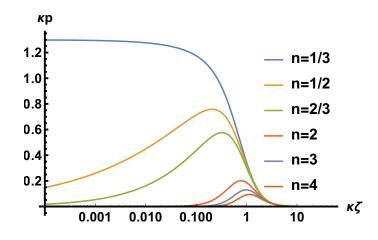


Figure 1. We illustrate the profile function (2.9) for various choices of n, while keeping m = 2 and $Q_f = 1$ fixed. The value of n increases as gazing curves from top to bottom. The profile peaks at some O(1) radial coordinate, which will be indicated in the coming figures with asterisk symbols.

2.1.1 UV regime

The expansion in the UV region of the geometry $\zeta \to \infty$ is

$$W = 1 + \frac{3Q_f}{4(\kappa\zeta)^4} + \dots, \ \zeta \to \infty \ . \tag{2.10}$$

This indeed yields a sufficiently rapidly decreasing density $p(\zeta) \sim \zeta^{-3}$:

$$p = \frac{\kappa^{-1}}{(\kappa\zeta)^3} \left(1 + \frac{3Q_f}{8(\kappa\zeta)^4} - \frac{n+3}{m(\kappa\zeta)^m} + \dots \right) .$$
 (2.11)

Let us next show that the background is sourced by branes with positive tension. The behavior of the energy density of the D5-branes close to the boundary is

$$T_{00}^{D5} \propto 3p + e^f p' \simeq \frac{\kappa^{-1}}{(\kappa\zeta)^3} \left[-\frac{9Q_f}{4(\kappa\zeta)^4} + \frac{n+3}{(\kappa\zeta)^m} \right]$$
 (2.12)

In order to remain positive asymptotically, the first term should decay faster than the second, which restricts $m < 4.^{1}$ Assuming this condition holds, the expansions of the dilaton and the warp factors are

$$e^{-\phi} \simeq 1 + \frac{Q_f}{4(\kappa\zeta)^4}, \ e^{2f} \simeq \zeta^2 \left(1 + \frac{Q_f}{2(\kappa\zeta)^4}\right), \ h \simeq \frac{Q_c}{4\zeta^4}.$$
 (2.13)

Therefore, the dilaton vanishes asymptotically and the geometry approaches $AdS_5 \times \mathbb{S}^5$ with radius $R_{_{\text{UV}}}^4 = Q_c/4$.

¹In the case m = 4 we could still have $T_{00}^{D5} > 0$ if the density of D5 branes is small enough $Q_f \leq \frac{4(n+3)}{9}$ (the subleading term is positive when the bound is saturated), however, we will not study this possibility.

2.1.2 IR regime

Away from the UV region the metric becomes anisotropic, but it does not necessarily stay anisotropic indefinitely. The behavior in the IR $\zeta \to 0$ depends on the profile of the D5brane density, in particular, on the value of the exponent n in (2.9). We can distinguish two cases depending on whether n > 1 or n < 1, with a limiting case n = 1 between the two. The master function has the following IR expansions, depending on the value of n,

$$W \simeq \begin{cases} w_{n,m} + \frac{6Q_f}{(n+5)(1-n)} (\kappa\zeta)^{n-1} , n > 1 \\ -Q_f \log(\kappa\zeta) , n = 1 \\ \frac{6Q_f}{(n+5)(1-n)} (\kappa\zeta)^{n-1} , n < 1 , \end{cases}$$
(2.14)

where

$$w_{n,m} = 1 + \frac{\Gamma\left(\frac{4}{m}\right)\Gamma\left(\frac{n-1}{m}\right)}{m\Gamma\left(\frac{3+n}{m}\right)}Q_f . \qquad (2.15)$$

From these expressions one can infer the expansion for the D5-brane density

$$p \simeq \begin{cases} \kappa^{-1} \sqrt{w_{n,m}} (\kappa \zeta)^n & , n > 1 \\ \kappa^{-1} \sqrt{\frac{6Q_f}{n+5}} (\kappa \zeta) (-\log(\kappa \zeta))^{1/2} & , n = 1 \\ \kappa^{-1} \sqrt{\frac{6Q_f}{(n+5)(1-n)}} (\kappa \zeta)^{\frac{3n-1}{2}} & , n < 1 \end{cases}$$
(2.16)

The density at $\zeta = 0$ remains finite as long as $n \ge 1/3$. In the IR region p is growing and positive for n > 1/3, in which case it is guaranteed that $T_{00}^{D5} \ge 0$. The limiting case n = 1/3 matches with the behavior of a constant density of massless defects constructed in [72].

The behavior of the metric is qualitatively different in the case n > 1 and n < 1. For n > 1 the solution resembles the "boomerang" flow [57],² in the sense that in the IR the geometry becomes isotropic again and approaches $AdS_5 \times \mathbb{S}^5$ with the same radius as the UV geometry:

$$e^{-\phi} \simeq w_{n,m} - \frac{Q_f}{n-1} (\kappa \zeta)^{n-1} \simeq w_{n,m}$$

$$e^{2f} \simeq \zeta^2 \left(1 + \frac{Q_f}{w_{n,m} (n+5)} (\kappa \zeta)^{n-1} \right) \simeq \zeta^2$$

$$h = \frac{Q_c}{4\zeta^4} \left(1 + \mathcal{O}((\kappa \zeta)^{n-1}) \right) . \qquad (2.17)$$

The only difference between the UV and IR geometries is the magnitude of the dilaton, i.e., the coupling constant has flown, and that the length scale in the direction transverse to the D5-branes has been renormalized by a constant factor. In the n = 1 case the metric

 $^{^{2}}$ Notice, however, that in [57] translation invariance is explicitly broken.

deviates from the AdS solution by logarithmic factors. From now on, we will not consider n = 1 any further.

When n < 1 the anisotropy along the spatial direction transverse to the D5-branes survives in the IR and the geometry becomes of Lifshitz-type. The expansion of the dilaton and warp factors of the metric is $(\zeta \to 0)$:

$$e^{-\phi} \simeq \frac{Q_f}{1-n} (\kappa \zeta)^{n-1}$$

$$e^{2f} \simeq \frac{6}{n+5} \zeta^2$$

$$h = \frac{n+5}{6(n+3)} \frac{Q_c}{\zeta^4} \left(1 + \mathcal{O}((\kappa \zeta)^{1-n}) \right) .$$
(2.18)

Let us write the ten-dimensional IR metric as:

$$ds_{IR}^2 = ds_5^2 + d\hat{s}_5^2 . (2.19)$$

After a convenient rescaling of the Minkowski coordinates, the non-compact part of the metric can be written as:

$$ds_5^2 = \frac{\zeta^2}{R^2} \left[-(dx^0)^2 + (dx^1)^2 + (dx^2)^2 + (\mu\zeta)^{2(n-1)} (dx^3)^2 \right] + \frac{R^2}{\zeta^2} d\zeta^2, \qquad (2.20)$$

where $\mu^{n-1} = Q_f \kappa^{n-1} / (1-n)$ and the radius R is given by:

$$R^{4} = \left(\frac{n+5}{6}\right)^{3} \frac{Q_{c}}{n+3} = \frac{4}{n+3} \left(\frac{n+5}{6}\right)^{3} R_{\rm UV}^{4} .$$
 (2.21)

The compact part of the metric is a squashed version of \mathbb{S}^5 , namely:

$$d\hat{s}_{5}^{2} = \hat{R}^{2} \left[ds_{\mathbb{CP}^{2}}^{2} + \frac{6}{n+5} (d\tau + A)^{2} \right], \qquad (2.22)$$

where the radius \hat{R} is related to R as:

$$\hat{R}^4 = \left(\frac{6}{n+5}\right)^2 R^4 = \frac{n+5}{6(n+3)} Q_c = \frac{n+5}{6} \frac{4}{n+3} R_{\rm UV}^4 .$$
(2.23)

Notice that the non-compact part of the metric is invariant under the following anisotropic scale transformations:

$$\zeta \to \zeta/\Lambda, \qquad x^{0,1,2} \to \Lambda x^{0,1,2}, \qquad x^3 \to \Lambda^n x^3, \qquad (2.24)$$

where Λ is an arbitrary positive constant. This means that, effectively, the x^3 direction has an anomalous scaling dimension. In canonical convention, with a general Lifshitz-like anisotropic scaling, the coordinates transforming as in (2.24), with $x^3 \to \Lambda^{\frac{1}{z}} x^3$, the dynamical exponent z is a measure of the degree of anisotropy associated with this coordinate direction. Thus, in our model

$$z = \frac{1}{n}, \ n < 1$$
 . (2.25)

Notice also that the dilaton transforms as $e^{\phi} \to \Lambda^{n-1} e^{\phi}$. In section 3.1 we will discuss the running of the dynamical exponent in more detail.

2.2 Field theory interpretation

To complete this section we give a field theory interpretation of the solutions presented above. With this purpose it is convenient to formulate our backgrounds as solutions of a five-dimensional gravity theory. This reduced theory was obtained in [54] for the case of massless flavors, in which case the profile p is constant everywhere; recall that this is also the IR limiting case for n = 1/3 (2.16). Here we will outline the generalization of the reduction to a non-trivial profile function (details are given in appendix A). The reduction Ansatz for the metric is:

$$ds_{10}^2 = e^{\frac{10}{3}\gamma} g_{pq} dz^p dz^q + e^{-2(\gamma+\lambda)} ds_{\mathbb{CP}^2}^2 + e^{2(4\lambda-\gamma)} (d\tau + A)^2, \qquad (2.26)$$

where $g_{pq} = g_{pq}(z)$ is a 5d metric and the scalar fields λ and γ depend on the 5d coordinates $z^p = (x^0, x^1, x^2, x^3, \zeta)$. As argued in [54] the reduced theory has smeared codimension one branes and a gauge field strength \mathcal{F}_4 , which originates from the reduction of the RR three-form. The reduced gravity action can be written in terms of these fields and the profile function $p(\zeta)$ (see appendix A). For the purposes of this section it is enough to consider the action of the gauge field \mathcal{F}_4 which, up to a global constant factor, takes the form:

$$S_{5d}^{\text{gauge}} = -\frac{1}{2 \cdot 4!} \int d^5 z \, \sqrt{-g_5} \, e^{-4\gamma - 4\lambda - \phi} \, (\mathcal{F}_4)^2 + \int \mathcal{C}_3 \wedge \Sigma_2 \,, \qquad (2.27)$$

where C_3 is the three-form potential for $\mathcal{F}_4 = dC_3$. The second term in (2.27) is a Wess-Zumino term, which depends on a smearing form Σ_2 . In the reduced theory, Σ_2 encodes the distribution of the D5-brane charge. The equation of motion for \mathcal{F}_4 is a standard Maxwell equation with a source,

$$d\left(e^{-4\gamma-4\lambda-\phi} * \mathcal{F}_4\right) = -\Sigma_2 . \qquad (2.28)$$

In our solutions \mathcal{F}_4 can be written in terms of the profile and the dilaton as

$$\mathcal{F}_4 = \sqrt{2} Q_f \zeta p(\zeta) e^{2\phi} d\zeta \wedge dx^0 \wedge dx^1 \wedge dx^2, \qquad (2.29)$$

whereas Σ_2 depends on the radial derivative of the profile and is given by

$$\Sigma_2 = \sqrt{2} Q_f p'(\zeta) d\zeta \wedge dx^3 . \qquad (2.30)$$

In the solutions we have constructed the distribution of five-brane charge goes to zero at the asymptotic boundary, so it does not change the UV field theory, which is still the dual to the theory living on the color three-branes, $\mathcal{N} = 4$ SYM. There is nevertheless an RG flow that should be triggered by the expectation value of some operator. In [54] it was shown that in the truncation to five-dimensions there is a background three-form potential that is proportional to the volume form of the five branes along the field theory directions. We expect that the operator acquiring an expectation value is the dual to this field. Consequently, if the five-brane distribution would be non-zero at the boundary we expect that the dual field theory is modified by introducing a non-zero coupling for the operator dual to the three-form.

The dual operator should be a three-form operator of conformal dimension $\Delta = 3$, since the bulk three-form potential is massless. One should also remember that the three-form originates from a ten-dimensional Ramond-Ramond form that has non-zero components along the internal space. Those components break the isometries of the would-be S^5 , thus the dual operator should break the *R*-symmetry of $\mathcal{N} = 4$ SYM in the same way. Furthermore, as the original five-brane defect configuration on which the smeared distributions are based are parity invariant [73], the dual operator should preserve the same discrete symmetry as well. A candidate Hermitian operator fulfilling these conditions can be constructed with the Majorana gaugino fields ψ ,

$$\mathcal{V}_{a}^{\mu\nu\rho} = -i\mathrm{Tr}\left(\overline{\psi}\gamma^{\mu\nu\rho}H_{a}\psi\right)\,,\tag{2.31}$$

where the trace is over the gauge group, $\gamma^{\mu\nu\rho} = \gamma^{[\mu}\gamma^{\nu}\gamma^{\rho]}$ is the completely antisymmetric product of three Dirac matrices, and H_a is a Hermitian generator of the $\mathcal{N} = 4$ SYM *R*symmetry group SO(6) \cong SU(4) in the **4** representation (corresponding to the gauginos). The components of the three-form that are sourced by a density of five-branes are the ones matching \mathcal{V}_a^{012} .

In four spacetime dimensions the product of three gamma functions satisfies the special relation

$$\gamma^{\mu\nu\rho} = -i\epsilon^{\mu\nu\rho\sigma}\gamma_{\sigma}\gamma_{5} . \qquad (2.32)$$

The three-form operator is then the Hodge dual of an axial current

$$\mathcal{V}_{a}^{\mu\nu\rho} = -\epsilon^{\mu\nu\rho\sigma} \mathrm{Tr} \left(\overline{\psi} \gamma_{\sigma} \gamma_{5} H_{a} \psi \right) . \tag{2.33}$$

More precisely, the \mathcal{V}_a^{012} component is equal to an axial current in the direction transverse to the five-brane volume

$$\mathcal{V}_a^{012} = \text{Tr} \left(\overline{\psi} \gamma^3 \gamma_5 H_a \psi \right) . \tag{2.34}$$

Assuming $\mathcal{V}_{a}^{\mu\nu\rho}$ is the correct identification for the dual operator to the three-form, we can compute its expectation value following the usual procedure of evaluating the onshell gravitational action and taking a variation with respect the boundary values, the asymptotic boundary being at $\zeta \to \infty$ (UV). However, we should proceed with caution in order to identify the coupling of the dual operator correctly. The UV expansion of the fields ($\zeta \to \infty$) was given in the previous subsection. The metric approaches AdS_5 and it is easy to check that the dilaton ϕ and the scalar fields γ , λ defined in (A.22) all go to zero. In the case where the dual theory has (2 + 1)-dimensional defects smeared in the transverse directions, the density of D5-branes becomes constant at the asymptotic boundary $p(\zeta) \simeq p_0$. The expansion of the four-form potential (2.29) is

$$F_4 \simeq \sqrt{2}Q_f \, p_0 \, \zeta \, d\zeta \wedge dx^0 \wedge dx^1 \wedge dx^2 \, . \tag{2.35}$$

Therefore, the non-zero components of the three-form potential have the asymptotic expansion

$$C_{012} \simeq \frac{Q_f}{\sqrt{2}} \left(p_0 \zeta^2 + v_0 \right)$$
 (2.36)

The two terms with coefficients proportional to p_0 and v_0 correspond to the leading and subleading solutions for a massless three form in AdS_5 , respectively. If $p(\zeta) \to 0$ sufficiently fast at the boundary, as it is the case in the configuration we study, then only the term proportional to v_0 is present (plus subsubleading corrections). We will now show that this term corresponds to an expectation value.

The variation of the on-shell gravity action (2.27) will give a boundary contribution

$$\delta S_{5d}^{\text{on-shell}} = -\frac{1}{6} \lim_{\zeta \to \infty} \int d^4 x \sqrt{-g_5} \ e^{-4\gamma - 4\lambda - \phi} F_4^{\zeta \mu \nu \rho} \delta C_{3 \mu \nu \rho} .$$
(2.37)

Then,

$$\delta S_{5d}^{\text{on-shell}} \simeq Q_f^2 R_{\text{UV}} V_4 \lim_{\zeta \to \infty} \left(p_0 \delta p_0 \zeta^2 + p_0 \delta v_0 \right) \,, \tag{2.38}$$

where V_4 is the regulated volume along the field theory directions. As usual, the onshell action is divergent. In order to remove the divergence we need to add a boundary counterterm. This can be achieved by including a mass term for the three-form

$$S_{\rm c.t.} = \lim_{\zeta \to \infty} \frac{1}{6R_{\rm UV}} \int d^4x \sqrt{-h_4} C^{\mu\nu\rho} C_{\mu\nu\rho} \,, \qquad (2.39)$$

where h_4 is the determinant of the induced boundary metric $h_{\mu\nu} = \frac{\zeta^2}{R_{UV}^2} \eta_{\mu\nu}$ with which the indices are raised. The variation of the counterterm gives

$$\delta S_{\text{c.t.}} = \lim_{\zeta \to \infty} \frac{2}{R_{\text{UV}}} \int d^4 x \sqrt{-h_4} C^{012} \delta C_{012}$$

$$\simeq -Q_f^2 R_{\text{UV}} V_4 \lim_{\zeta \to \infty} \frac{1}{\zeta^2} (p_0 \zeta^2 + v_0) (\delta p_0 \zeta^2 + \delta v_0) . \qquad (2.40)$$

The sum of the variations of the on-shell action plus the boundary term is finite

$$\delta S_{5d}^{\rm on-shell} + \delta S_{\rm c.t.} = -Q_f^2 R_{\rm UV} V_4 \, v_0 \delta p_0 \ . \tag{2.41}$$

This shows that the variational principle is consistent with taking p_0 as the coupling to the dual $\Delta = 3$ operator and consequently v_0 should be identified as the expectation value. This supports our expectation that the RG flows constructed with a five-brane density vanishing at the boundary are triggered by the expectation value of the operator dual to the three-form potential.

3 Properties of the solutions

In this section we analyze different properties of our backgrounds. We start by measuring the degree of anisotropy of our metrics at different holographic scales. In particular, we aim to characterize the flow by measuring the number of degrees of freedom at different energy scales. Recall that the UV fixed point is that of pure glue (3+1)-dimensional $\mathcal{N} = 4$ SYM. The number of degrees of freedom scale with the rank as $\sim N_c^2$, so as a reference we define the "central charge" in the UV as

$$c_{\rm UV} = \frac{N_c^2}{4} \ . \tag{3.1}$$

We start by computing the effective dynamical exponent of anisotropy in the following subsection and discuss its behavior for different geometries that we have constructed. After this, we then device different functions that measure the number of degrees of freedom, constructed to match up with the UV value (3.1).

3.1 The effective anisotropy exponent and refraction index

Let us consider a metric of a holographic dual with four Minkowski directions x^0 , x^1 , x^2 , and x^3 , which is anisotropic along the third spatial direction x^3 . We define the effective anisotropic Lifshitz exponent $z_{\text{eff}} = z_{\text{eff}}(\zeta)$ as:

$$\frac{1}{z_{\text{eff}}(\zeta)} \equiv 1 + \zeta \, \frac{d}{d\zeta} \log \sqrt{\left|\frac{g_{x^3 x^3}}{g_{x^0 x^0}}\right|} \,. \tag{3.2}$$

Clearly, $z_{\text{eff}} = 1$ if the metric is isotropic. The deviations from unity signal anisotropy along the x^3 direction. In fact, the function (3.2) determines how the anisotropy evolves as we change the holographic coordinate ζ , i.e., as we vary the energy scale. It can be thought as the analogue of the beta function for the anisotropy. To illuminate the definition (3.2), consider a geometry such that the Minkowski part of the metric has the following form:

$$\zeta^{2} \left[-(dx^{0})^{2} + (dx^{1})^{2} + (dx^{2})^{2} \right] + \zeta^{\frac{2}{z}} (dx^{3})^{2} + \dots , \qquad (3.3)$$

with z being a constant exponent. One readily finds that z_{eff} is constant and equal to z for the metric (3.3). Moreover, this metric is invariant under the scaling transformation (2.24) with $n = \frac{1}{z}$.

Let us now evaluate the function $z_{\text{eff}}(\zeta)$ for our anisotropic models. As:

$$\sqrt{\left|\frac{g_{x^3x^3}}{g_{x^0x^0}}\right|} = e^{-\phi}, \qquad (3.4)$$

we can relate z_{eff} to the radial derivative of the dilaton:

$$\frac{1}{z_{\text{eff}}} = 1 - \zeta \, \frac{d\phi}{d\zeta} = 1 - Q_f \, p \, e^{\frac{3\phi}{2} - f} \,, \tag{3.5}$$

where p is the profile and f is the squashing function of the metric (2.2). It is possible to get a full analytic expression of z_{eff} for the different values of n and m. The derivation and the final result for this expression is presented in appendix B. Here we are content with only depicting the final result: z_{eff} in figure 2 for anisotropic Lifshitz solutions and in figure 3 for the boomerang solutions. Interestingly, for all values of n and m there is an intermediate region of ζ where $z_{\text{eff}}(\zeta)$ has a maximum, i.e., the maximal anisotropy occurs at intermediate scales.

It is, however, interesting to discuss the asymptotics. The behavior of z_{eff} in the UV region $\zeta \to \infty$ reads

$$z_{\text{eff}} = 1 + Q_f (\kappa \zeta)^{-4} - \frac{3+n}{m} Q_f (\kappa \zeta)^{-4-m} + \dots, \ \zeta \to \infty .$$
(3.6)

In all cases $z_{\text{eff}}(\zeta) \to 1$ as $\zeta \to \infty$, i.e., Poincaré invariance is retained in the UV. Notice also that the first UV anisotropic correction is independent of n and m. In the IR limit $\zeta \to 0$,

$$z_{\text{eff}} \simeq \begin{cases} 1 + \frac{Q_f}{w_{n,m}} (\kappa \zeta)^{n-1} &, n > 1\\ \frac{1}{n} - \frac{(n-1)^2 w_{n,m}}{n^2 Q_f} (\kappa \zeta)^{1-n} , n < 1 \end{cases}$$
(3.7)

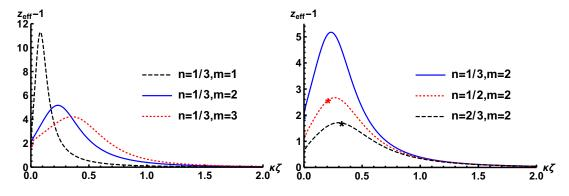


Figure 2. Plots of $z_{\text{eff}}(\zeta) - 1$ for different anisotropic Lifshitz solutions for $Q_f = 1$. Left: we depict $z_{\text{eff}}(\zeta) - 1$ for n = 1/3 and m = 1 (dashed black), m = 2 (blue), and m = 3 (dotted red). Right: we plot the case m = 2 with varying n = 1/3 (blue), n = 1/2 (dotted red), and n = 2/3 (dashed black). The maximal exponent decreases for increasing m or n.

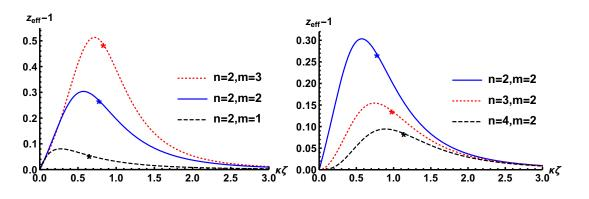


Figure 3. Relative effective anisotropy exponents $z_{\text{eff}} - 1$ for boomerang flows for $Q_f = 1$. Left: all the curves have the same n = 2, while the different curves correspond to m = 1 (dashed black), m = 2 (blue), and m = 3 (dotted red). Right: all the curves have the same m = 2, but this time we vary n = 2 (blue), n = 3 (dotted red), and n = 4 (dashed black). The maximal exponent decreases with increasing n, but increases with m.

For the Lifshitz solutions one finds $z_{\text{eff}}(\zeta) \to 1/n$ as alluded to before in (2.25), while for the boomerang solutions one returns to the Poincaré invariant system.

A quantity related to the anisotropic exponent is the refraction index $\mathfrak{n} = |g_{x^3x^3}/g_{x^0x^0}|^{1/2} = e^{-\phi}$ [74]. It was shown to be monotonically increasing towards the IR in the boomerang flows of [58], and we find the same qualitative behavior in our configurations. The result follows from the equation that relates the dilaton to the master function (2.3) and the master equation (2.6)

$$\frac{d}{d\zeta}\mathfrak{n} = -\frac{Q_f p}{\zeta^2 \sqrt{W}} \le 0 \ . \tag{3.8}$$

Note that it depends on the sign of the five-brane density, that we take to be positive as expected for physical D5-branes. If one follows a more bottom-up approach, and relaxes this condition, the refraction index could also be engineered non-monotonic.

3.2 Holographic entanglement entropy and *c*-functions

According to the Wilsonian intuition, the number of degrees of freedom decreases effectively at large distances or low energies due to coarse graining. In two-dimensional field theories this was given a precise meaning through the definition of a *c*-function that equals the central charge of the CFT at UV and IR fixed points and that was shown to be monotonically decreasing along the RG flow; the celebrated *c*-theorem by Zamolodchikov [60]. A different version of the *c*-theorem based on the entanglement entropy was more recently derived by Casini and Huerta [61, 65]. Using the subadditivity properties of entanglement entropy of a strip of length ℓ , a *c*-function was defined as

$$c = 3\ell \frac{\partial S_{\rm EE}}{\partial \ell} . \tag{3.9}$$

This c-function is monotonically decreasing with ℓ and coincides with the central charge at the fixed points. Monotonic c-functions based on entanglement entropy have also been defined for field theories, e.g., in 2 + 1 [65] dimensions. In 3 + 1 dimensions there is a field theory proof of the c-theorem (the a-theorem) [64]. In theories with a holographic dual, a c-theorem exists for arbitrary dimensions, provided the null energy condition is satisfied in the bulk [59]. A generalization of (3.9) to D spacetime dimensions is suggested by a holographic computation [62, 63],

$$c = \frac{1}{V_{D-2}} \beta_D \ell^{D-1} \frac{\partial S_{\text{EE}}}{\partial \ell}, \quad \beta_D = \frac{1}{\sqrt{\pi} 2^D \Gamma(D/2)} \left(\frac{\Gamma\left(\frac{1}{2(D-1)}\right)}{\Gamma\left(\frac{D}{2(D-1)}\right)} \right)^{D-1}, \quad (3.10)$$

where V_{D-2} is the area of the sides of the strip; it can be trivially regulated by implementing a periodic compactification in the spatial directions, for instance.

In all the aforementioned cases, the proof of the *c*-theorem utilizes Lorentz invariance in one way or another. There have been several attempts to find a monotonic *c*-function valid in holographic models with broken Lorentz invariance, with some partial success [75–79]. As more recently shown in [78], for a theory with an anisotropic scaling symmetry

$$t \to \Lambda t, \ x_i \to \Lambda^{n_1} x_i, \ y_j \to \Lambda^{n_2} y_j, \ i = 1, \dots, d_1, \ j = 1, \dots, d_2,$$
 (3.11)

the entanglement entropy of an infinitely extended strip depends on the separation between the two sides ℓ with an exponent determined by the scaling exponents and the number of dimensions. For a strip separated along one of the x_i directions,

$$S_{\rm EE}^{(x)} \sim -\frac{1}{\ell^{d_x}},$$
 (3.12)

where $d_x = d_1 - 1 + d_2 \frac{n_2}{n_1}$. If the strip is separated along one of the y_j directions, then

$$S_{\rm EE}^{(y)} \sim -\frac{1}{\ell^{d_y}},$$
 (3.13)

where $d_y = d_2 - 1 + d_1 \frac{n_1}{n_2}$. These can be interpreted as the effective dimensions of the (hyper)planes on the sides of the strip divided by the effective dimension of the transverse direction.

A clear question for the flows that we have constructed is whether a monotonic c-function can be defined through the entanglement entropy. Following the previous works we have mentioned, we will consider the entanglement entropy of strips with flat walls separated a distance ℓ along one of the spatial directions. According to the Ryu-Takayanagi (RT) prescription [80, 81], the entanglement entropy is determined by a minimal codimension two surface in the gravity dual that lives on a fixed time slice and it is anchored at the AdS boundary on the location of the sides of the strip. In the Einstein frame, the RT formula reads

$$S_{\rm EE} = \frac{1}{4G_{10}} \int d^8 \sigma \sqrt{g_8} \,, \tag{3.14}$$

where g_8 is the determinant of the induced metric on the surface and $G_{10} = 8\pi^6$. In the anisotropic geometries we are studying, we have to distinguish between strips that are separated along the anisotropic direction, so the sides of the strip would be parallel to the defects described by D5-branes reaching the boundary of AdS,³ and strips separated along one of the other spatial directions, such that the sides of the strip will be crossing the defects. We will refer to the entanglement entropy (EE) of the first type as $S_{\text{EE}}^{\parallel}$ and of the second type as S_{EE}^{\perp} . In principle the entanglement entropy can be computed both in the original and in the reduced theory [82], but it should be noted that the results of [78, 79] are obtained using domain wall coordinates and the conditions that 5d equations of motion impose on the 5d metric. Then, to use their results requires finding the explicit form of the scalars γ, λ in the reduction (2.26) and using a new radial coordinate related in a nontrivial way to the ten-dimensional radial coordinate. Then, the results of [78, 79] cannot be used directly for the EE we compute using the 10d metric.

The calculation is standard (see appendix C) and gives the following expressions for the EE in the metric (2.2)

$$S_{\rm EE}^{\parallel} = \frac{\pi^3 V_2}{2G_{10}} \int_{\zeta_0}^{\zeta_\Lambda} d\zeta \frac{\zeta^5 h}{\sqrt{1 - \frac{P^2 e^{2\phi - 2f}}{h\zeta^8}}}$$
$$S_{\rm EE}^{\perp} = \frac{\pi^3 V_2}{2G_{10}} \int_{\zeta_0}^{\zeta_\Lambda} d\zeta \frac{\zeta^5 h e^{-\phi}}{\sqrt{1 - \frac{P^2 e^{2\phi - 2f}}{h\zeta^8}}}.$$
(3.15)

Here V_2 is the area of the sides of the strip, which we consider finite via a periodic compactification of the spatial directions. There is the standard UV divergence from the integration along the radial direction: we have introduced a cutoff ζ_{Λ} in order to regularize it. The minimal surface that determines the EE consists of two sheets starting at the locations of the sides of the strip at the AdS boundary, extending towards the bulk, and joining at the point ζ_0 , defined through an integration constant P:

$$\zeta_0^8 = P^2 h^{-1} e^{2\phi - 2f} \Big|_{\zeta = \zeta_0} \,. \tag{3.16}$$

³In the type of geometries we are studying D5-branes do not reach the boundary, but the 5-brane charge distribution splits the spatial directions in the same way.

The EE depends implicitly on the separation between the two sides of the strip

$$\ell_{\parallel} = 2P \int_{\zeta_0}^{\zeta_\Lambda} \frac{d\zeta}{\zeta^3} \frac{e^{2\phi - 2f}}{\sqrt{1 - \frac{P^2 e^{2\phi - 2f}}{h\zeta^8}}}$$
(3.17)

$$\ell_{\perp} = 2P \int_{\zeta_0}^{\zeta_{\Lambda}} \frac{d\zeta}{\zeta^3} \frac{e^{\phi - 2f}}{\sqrt{1 - \frac{P^2 e^{2\phi - 2f}}{h\zeta^8}}}.$$
(3.18)

Using these expressions for the EE of the strips, we can mimic (3.10) by defining two possible "*c*-functions" as follows

$$c_{\parallel}(\ell) = \frac{1}{V_2} C_{\parallel}(\ell) \frac{\partial S_{\rm EE}^{\parallel}}{\partial \ell}, \ c_{\perp}(\ell) = \frac{1}{V_2} C_{\perp}(\ell) \frac{\partial S_{\rm EE}^{\perp}}{\partial \ell} \ . \tag{3.19}$$

Desirable properties of the *c*-functions are that they become constants on scaling solutions and that they give the expected result in the UV. Concerning the second property, the UV expansion $(\ell \to 0)$ of the EE is

$$S_{\rm EE}^{\parallel} \simeq S_{\rm EE}^{\perp} = \frac{\pi^3 V_2}{2G_{10}} \left(\frac{1}{2} R_{\rm UV}^4 \zeta_{\Lambda}^2 - \frac{16c_0^3 R_{\rm UV}^8}{\ell^2} \right) \,, \tag{3.20}$$

where $R_{\rm UV}^4 = Q_c/4$ and $c_0 = \frac{\sqrt{\pi}\Gamma(\frac{2}{3})}{2\Gamma(\frac{1}{6})}$. This means that for $\ell \to 0$,

$$C_{\parallel}(\ell) \simeq C_{\perp}(\ell) \simeq \beta_4 \ell^3 . \qquad (3.21)$$

The UV value of the *c*-function is fixed to the expected result (3.1), noting that $\beta_4 = \frac{\pi}{128c_0^3}$, yielding

$$c_{\rm UV} = \lim_{\ell \to 0} c_{\parallel}(\ell) = \lim_{\ell \to 0} c_{\perp}(\ell) = \frac{\pi^4}{8} \frac{R_{\rm UV}^8}{G_{10}} = \frac{N_c^2}{4} .$$
(3.22)

Before continuing to discuss the results for the entanglement entropies and the associated *c*-functions, let us make a brief comment. It turns out that if Q_f is large enough, then there can be several competing minimal surfaces for large values of ℓ . In the current paper we will choose to present results for Q_f small enough to avoid addressing the issues related with phase transitions.

3.2.1 *c*-functions in boomerang flows

In order to describe the behavior of the solutions at a generic radial coordinate, we need a separate discussion depending on whether n exceeds unity or not. Let us start with the boomerang flows, n > 1.

In the IR, the geometry becomes almost the same as in the UV, except for a finite rescaling of the anisotropic direction by the constant $w_{n,m}$ (2.15). The IR expansion $\ell \to \infty$ is

$$S_{\rm EE}^{\parallel} \simeq \frac{\pi^3 V_2}{2G_{10}} \left(\frac{1}{2} R_{\rm UV}^4 \zeta_{\Lambda}^2 - \frac{16c_0^3 R_{\rm UV}^8 w_{n,m}^{-2}}{\ell^2} \right)$$
$$S_{\rm EE}^{\perp} \simeq \frac{\pi^3 V_2}{2G_{10}} \left(\frac{1}{2} R_{\rm UV}^4 \zeta_{\Lambda}^2 - \frac{16c_0^3 R_{\rm UV}^8 w_{n,m}}{\ell^2} + \text{constant} \right) . \tag{3.23}$$

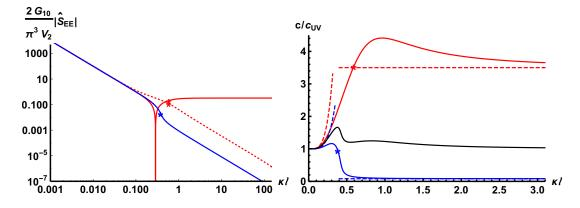


Figure 4. Left: the (absolute values of the) regularized entanglement entropies for the in-plane (||,blue) and for the off-plane (\perp ,red) with the constant part in (3.23) subtracted for the dotted curve to illustrate the ℓ^{-2} behaviors for the asymptotically narrow and wide slabs. Right: the *c*-functions for the boomerang flows. We chose as parameters n = 3, m = 2, but the results are qualitatively the same for other values. The flavor parameter we picked sizable $Q_f = 10$ to pronounce the features. The solid curves are produced numerically, while the dashed curves follow from the asymptotic UV and IR analytics (C.23) and (3.25), respectively. The black curve is the average *c*-function defined in (3.26).

Since the scaling in the UV is the same as in the IR, a natural definition for the *c*-functions is in accord with that of UV CFT:

$$C_{\parallel} = C_{\perp} \equiv \beta_4 \ell^3 . \tag{3.24}$$

The IR value of the *c*-functions will be either larger or smaller than $c_{\rm UV}$ depending on the orientation of the strip. We find

$$\lim_{\ell \to \infty} c_{\perp} = w_{n,m} c_{\rm UV} > c_{\rm UV} > \lim_{\ell \to \infty} c_{\parallel} = w_{n,m}^{-2} c_{\rm UV} .$$
(3.25)

Note that the following averaged *c*-function has the same values at the UV and IR, depicted in figure 4,

$$\bar{c} = (c_{\parallel}c_{\perp}^2)^{1/3} . \tag{3.26}$$

The fact that degrees of freedom as measured with c_{\parallel} dwindled, makes it a prospective candidate also for a monotonically decreasing *c*-function. However, we find that it is not monotonic, showing a global maximum away from the fixed points, around the intrinsic energy scale of the background, see figure 4.

3.2.2 *c*-functions in flows with anisotropic IR

Let us now discuss the flows with Lifshitz scaling in the IR. First, recall that the UV behavior does not change for these flows, the behavior of the *c*-functions in the UV, $\ell \to 0$, is as in (3.21). The IR scalings along the (x^1, x^2, x^3) directions can be taken to be $n_1 = n_2 = 1$,

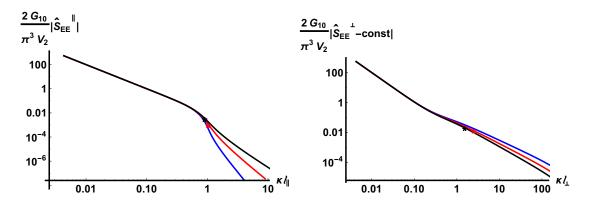


Figure 5. The regularized entanglement entropies for the anisotropic Lifshitz solutions with m = 2 and n = 1/3 (blue), n = 1/2 (red), and n = 2/3 (black) and $Q_f = 1$. Left: the in-plane case. The slopes are -2 in the UV and -2/n is the IR conforming with (3.27). Right: the off-plane case. The slopes are -2 in the UV and -(n + 1) in the IR conforming with (3.28).

 $n_3 = n < 1$. We then expect the dependence of the EE with the width of the strip to be

$$S_{\rm EE}^{\parallel} \sim -\frac{1}{\ell^{\frac{n_1+n_2}{n_3}}} = -\frac{1}{\ell^{2/n}}$$
(3.27)

$$S_{\rm EE}^{\perp} \sim -\frac{1}{\ell^{\frac{n_{1,2}+n_3}{n_{2,1}}}} = -\frac{1}{\ell^{n+1}}$$
 (3.28)

Compared to the UV scaling, we see that the effective dimensions satisfy

$$\frac{2}{n} = d_{\parallel} > d_{\rm UV} = 2 > d_{\perp} = n+1 .$$
(3.29)

Indeed, we find, for $\ell \to \infty$ (details are in appendix C),

$$S_{\rm EE}^{\parallel} \simeq \frac{\pi^{3} V_{2}}{2G_{10}} \left(\frac{1}{2} R_{\rm UV}^{4} \zeta_{\Lambda}^{2} - \frac{R^{6} A_{\parallel} B_{\parallel}^{2/n}}{(\mu R)^{2}} \left(\frac{\mu R^{2}}{\ell} \right)^{2/n} \right)$$

$$S_{\rm EE}^{\perp} \simeq \frac{\pi^{3} V_{2}}{2G_{10}} \left(\frac{1}{2} R_{\rm UV}^{4} \zeta_{\Lambda}^{2} - \frac{R^{6} A_{\perp} B_{\perp}^{n+1}}{(\mu R)^{2}} \left(\frac{\mu R^{2}}{\ell} \right)^{n+1} + \text{constant} \right) .$$
(3.30)

Note that

$$R^{4} = \frac{4}{n+3} \lambda_{n}^{6} R_{\rm UV}^{4} , \ \lambda_{n} = \sqrt{\frac{n+5}{6}} .$$
 (3.31)

Let us define

$$c_{n-1}^{\parallel} = \frac{\sqrt{\pi}\Gamma\left(\frac{n+1}{n+2}\right)}{2\Gamma\left(\frac{n}{2(n+2)}\right)}, \quad c_{n-1}^{\perp} = \frac{\sqrt{\pi}\Gamma\left(\frac{n+3}{2(n+2)}\right)}{(n+1)\Gamma\left(\frac{1}{2(n+2)}\right)}, \quad (3.32)$$

such that for n = 1, $\lambda_1 = 1$, $c_0^{\parallel} = c_0^{\perp} = c_0$, $R = R_{\text{UV}}$. Then, the coefficients appearing in the EE are

$$A_{\parallel} = \frac{1}{\lambda_{n}^{4}} c_{n-1}^{\parallel}, \quad B_{\parallel} = \frac{4}{n\lambda_{n}} c_{n-1}^{\parallel}$$

$$A_{\perp} = \frac{1}{\lambda_{n}^{4}} c_{n-1}^{\perp}, \quad B_{\perp} = \frac{2(n+1)}{\lambda_{n}} c_{n-1}^{\perp}.$$
(3.33)

In the IR limit $\ell \to \infty$, using the values of $d_{\parallel} = 2/n$ and $d_{\perp} = n + 1$ for the solutions with anisotropic scaling, the requirement that the *c*-functions asymptote to a constant value in the IR fixes

$$C_{\parallel}(\ell) \simeq \beta_{d_{\parallel}+2} \ell_0^3 \left(\frac{\ell}{\ell_0}\right)^{1+\frac{2}{n}}, \ C_{\perp}(\ell) \simeq \beta_{d_{\perp}+2} \ell_0^3 \left(\frac{\ell}{\ell_0}\right)^{n+2}, \ \ell \to \infty,$$
(3.34)

where ℓ_0 is a scale fixed by the properties of the RG flow. We have chosen the coefficients according to the expected behavior for a conformal theory of dimensions D = d + 2 (3.10). Then,

$$\lim_{\ell \to \infty} c_{\parallel} = c_{\rm UV} \left(\frac{\mu R^2}{\ell_0}\right)^{\frac{2}{n}-2} \beta_{\frac{2}{n}+2} \frac{R^8}{R_{\rm UV}^8} \frac{8}{n\pi} A_{\parallel} B_{\parallel}^{2/n} = c_{\rm UV} \left(\frac{4}{n+3}\right)^2 \frac{\lambda_n^{8-d_{\parallel}} \pi^{\frac{d_{\parallel}-2}{2}}}{n^{d_{\parallel}} \Gamma\left(\frac{1}{n}\right)} \left(\frac{\mu R^2}{\ell_0}\right)^{\frac{2}{n}-2}$$
(3.35)

$$\lim_{\ell \to \infty} c_{\perp} = c_{\rm UV} \left(\frac{\mu R^2}{\ell_0}\right)^{n-1} \beta_{n+3} \frac{R^8}{R_{\rm UV}^8} \frac{4(n+1)}{\pi} A_{\perp} B_{\perp}^{n+1}$$
$$= c_{\rm UV} \left(\frac{4}{n+3}\right)^2 \frac{\lambda_n^{8-d_{\perp}} \pi^{\frac{d_{\perp}-2}{2}}}{\Gamma\left(\frac{n+3}{2}\right)} \left(\frac{\mu R^2}{\ell_0}\right)^{n-1}.$$
(3.36)

There is a combination that is independent of ℓ_0 . Let us define the averaged *c*-function

$$\bar{c} = \left(c_{\parallel}^{n} c_{\perp}^{2}\right)^{\frac{1}{n+2}} . \tag{3.37}$$

Then,

$$\lim_{\ell \to 0} \bar{c} = c_{\rm UV} , \ \lim_{\ell \to \infty} \bar{c} = c_{\rm UV} \left(\frac{4}{n+3}\right)^2 \frac{\lambda_n^6}{\left(n^2 \Gamma\left(\frac{1}{n}\right)^n \Gamma\left(\frac{n+3}{2}\right)^2\right)^{\frac{1}{n+2}}} > c_{\rm UV} . \tag{3.38}$$

If we consider c_{\parallel} and c_{\perp} separately, the most natural choice of scale seems to be $\ell_0 = \mu R^2$ as other choices increase the value of either c_{\parallel} or c_{\perp} . With this choice, a direct evaluation gives, for any $1 > n \ge 1/3$,

$$\lim_{\ell \to \infty} c_{\parallel} > c_{\rm UV} > \lim_{\ell \to \infty} c_{\perp} .$$
(3.39)

We note that the hierarchy has switched with respect to the boomerang flows. It would be interesting to understand this phenomenon. Related to this, in the IR $c_{\parallel} > c_{\perp}$, and $c_{\rm UV} > c_{\perp}$ so c_{\perp} is a candidate for a monotonically decreasing *c*-function. However, there is no unambiguous choice for the functions $C_{\parallel}(\ell)$ and $C_{\perp}(\ell)$, and the behavior of the *c*-functions at intermediate scales will depend on this choice. A simple possibility is

$$C_{\parallel}(\ell) = \beta_4 \ell^3 + \beta_{d_{\parallel}+2} \ell_0^3 \left(\frac{\ell}{\ell_0}\right)^{1+\frac{2}{n}}, \ C_{\perp}(\ell) = \frac{\beta_4 \ell^3}{1 + \frac{\beta_4}{\beta_{d_{\perp}+2}} \left(\frac{\ell}{\ell_0}\right)^{1-n}}.$$
 (3.40)

However, as in the boomerang case, we find that neither individual c-functions nor the averages (3.37) are monotonic, see figure 6. Instead, they peak roughly at the intrinsic energy scale of the background.

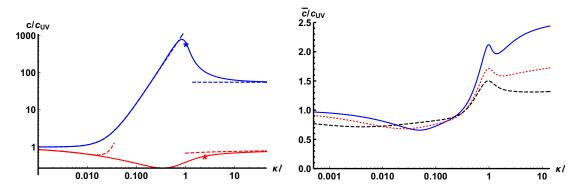


Figure 6. Left: the *c*-functions for the in-plane (\parallel ,blue) and off-plane (\perp ,red) directions at $Q_f = 1$ and n = 1/2, m = 2 as functions of ℓ_{\parallel} and ℓ_{\perp} , respectively. The dashed curves are the analytic UV and IR expansions. Right: we depict the average \bar{c} -functions (3.37) for n = 1/3 (solid blue), n = 1/2 (dotted red), and n = 2/3 (dashed black) for $Q_f = 1$, m = 2, and $\mu R^2/\ell_0 = 1$. Notice the log-linear scale.

3.3 *c*-function from null congruences

In this section we present an alternative holographic *c*-function for our models, following the proposal of [83], based on ideas of [84], which proposed to use the expansion parameter of the congruences of null geodesics to extract the information encoded holographically in the geometry (see also [85] for a similar proposal for the *c*-function). For a 4d QFT the *c*-function of [83] is defined by the geodesics of its 5d dual geometry. The corresponding metric for our case can be obtained by reducing the Ansatz (2.2) to five dimensions. This metric reads as follows

$$ds_5^2 = \zeta^{\frac{8}{3}} h^{\frac{1}{3}} e^{\frac{2}{3}f} \left[-(dx^0)^2 + (dx^1)^2 + (dx^2)^2 + e^{-2\phi} (dx^3)^2 \right] + \zeta^{\frac{14}{3}} h^{\frac{4}{3}} e^{-\frac{4}{3}f} d\zeta^2 . \quad (3.41)$$

The first step in the proposal of [83] is to consider a null vector k^{μ} tangent to the geodesics of the type:

$$k^{\mu} = F(\zeta) \left(\frac{1}{\sqrt{|g_{x_0x_0}|}} \partial_{x_0} - \frac{1}{\sqrt{g_{\zeta\zeta}}} \partial_{\zeta} \right) = F(\zeta) \left(\zeta^{-\frac{4}{3}} h^{-\frac{1}{6}} e^{-\frac{1}{3}f} \partial_{x_0} - \zeta^{-\frac{7}{3}} h^{-\frac{2}{3}} e^{\frac{2}{3}f} \partial_{\zeta} \right), \quad (3.42)$$

where the function $F(\zeta)$ is obtained by imposing the affine condition:

$$k^{\mu} \nabla_{\mu} k^{\nu} = 0 . ag{3.43}$$

It is easy to see that, in our geometry (3.41), the function $F(\zeta)$ must satisfy the following differential equation:

$$\frac{F'}{F} = -\frac{4}{3\zeta} - \frac{1}{6}\frac{h'}{h} - \frac{1}{3}f', \qquad (3.44)$$

which can be integrated as

$$F(\zeta) = \zeta^{-\frac{4}{3}} h^{-\frac{1}{6}} e^{-\frac{1}{3}f} .$$
(3.45)

Thus, the vector k^{μ} becomes:

$$k^{\mu} = \zeta^{-\frac{8}{3}} h^{-\frac{1}{3}} e^{-\frac{2}{3}f} \partial_{x_0} - \zeta^{-\frac{11}{3}} h^{-\frac{5}{6}} e^{\frac{1}{3}f} \partial_{\zeta} .$$
(3.46)

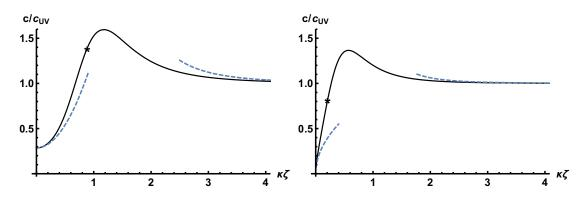


Figure 7. Left: we depict $c(\zeta)/c_{UV}$ for a boomerang solution with n = 3 and m = 2 with $Q_f = 10$. Right: we depict the same quantity for an anisotropic IR solution with n = 1/2 and m = 2 with $Q_f = 1$. The dashed curves correspond to the analytic UV and IR asymptotics (3.51) and (3.52), respectively.

The expansion parameter θ for the congruence is defined as

$$\theta = \nabla_{\mu} k^{\mu} . \tag{3.47}$$

This parameter measures the isotropic expansion of the flow of null geodesics in the geometry. In our metric θ takes the form:

$$\theta = -\frac{1}{2} \zeta^{-\frac{14}{3}} h^{-\frac{11}{6}} e^{\frac{1}{3}f} \left(\zeta h' + 2h(4 + \zeta f' - \zeta \phi') \right).$$
(3.48)

In the proposal of [83] the holographic central charge is given by:

$$c(\zeta) \sim \frac{1}{\sqrt{H}\,\theta^3}\,,\tag{3.49}$$

where *H* is the determinant of the induced metric on hypersurfaces with constant x^0 and ζ . In our case it is straightforward to check from (3.41) that $\sqrt{H} = \zeta^4 h^{\frac{1}{2}} e^{f-\phi}$. Therefore we can write $c(\zeta)$ as:

$$c(\zeta) = \frac{432}{Q_c^2} \frac{\zeta^{10} h^5 e^{\phi - 2f}}{\left(\zeta h' + 2h(4 + \zeta f' - \zeta \phi')\right)^3} c_{\rm UV} = \frac{3456}{Q_c^2} \frac{\zeta^{31} h^5 e^{4f - 5\phi}}{\left[\left(\zeta^8 h e^{2f - 2\phi}\right)'\right]^3} c_{\rm UV} \,, \quad (3.50)$$

where we have absorbed the multiplicative constant of (3.49) in $c_{\rm uv} = c(\zeta \to \infty)$.

We have plotted in figure 7 the function $c(\zeta)$ for boomerang and anisotropic Lifshitz flows (3.50). We find qualitatively similar results to the ones found by using entropic *c*-functions. In particular, notice that in all cases, $c(\zeta)$ is never monotonic in the whole range of ζ .

Furthermore, we find that the UV behavior of $c(\zeta)$ is universal and given by, expanding out (3.50),

$$c(\zeta) = c_{\rm UV} \left[1 + \frac{Q_f}{(\kappa \,\zeta)^4} + \dots \right], \ \zeta \to \infty \ . \tag{3.51}$$

Notice, in particular, that this means that $c(\zeta)$ decreases as the UV is approached. As usual, the IR behavior is different for boomerang and anisotropic Lifshitz flows. We find, as $\zeta \to 0$,

$$c(\zeta) \simeq \begin{cases} \frac{c_{\rm UV}}{w_{n,m}} \left[1 + \frac{n^2 + 10n + 1}{2(5+n)(n-1)} \frac{Q_f}{w_{n,m}} (\kappa \zeta)^{n-1} \right], & n > 1\\ 2 c_{\rm UV} \frac{(1-n)(5+n)^3}{(2+n)^3(3+n)^2 Q_f} (\kappa \zeta)^{1-n} & , n < 1. \end{cases}$$
(3.52)

Recalling that $w_{n,m} > 0$ we find that in all the cases the IR value is smaller than c_{UV} . In the anisotropic Lifshitz case, the IR value actually tends to zero.

4 Discussion and outlook

We constructed a new family of anisotropic solutions of ten-dimensional supergravity coupled to smeared brane sources. The solutions are supersymmetric and we argued that they are dual to $\mathcal{N} = 4$ SYM with an expectation value for a three-form operator. This operator can be Hodge dualized to an axial current with a non-zero expectation value along the spatial direction transverse to the smeared branes. We did not determine whether the smeared sources we introduced can actually be realized microscopically within string theory, so our construction is not fully top-down. To go beyond supergravity and to address this point is an important extension of our work that deserves a more detailed study in the future.

From a more phenomenological point of view, an interesting aspect of the model is that the distribution of smeared branes is an almost arbitrary function of the holographic radial coordinate. In the cases we have studied, the desired IR behavior can be engineered by changing the density of branes in the horizon region. In this work, our family of solutions consist of boomerang flows between conformal fixed points and those that will have an anisotropic scaling in a spatial direction deep in the IR. In principle, it is possible to design a brane distribution in such a way that an intermediate scaling region appears, emulating other results in boomerang flows of [57, 58]. Following this line of thought, more exotic possibilities such as flows where the density has several maxima in the radial direction are also open to study. Since the full geometry is determined by simple formulas stockpiling the brane distribution, it becomes a straightforward exercise to construct new anisotropic solutions. All these solutions are supersymmetric and so the stability is guaranteed. This solution-generating technique leading to explicit and even analytic geometries is not commonplace in supergravity constructions.

Our analysis of the entanglement entropy and holographic *c*-functions shows that one should be careful when discussing monotonicity results for these quantities in holographic RG flows obtained in dimensionally reduced supergravities. In principle the entanglement entropy can be computed directly in the reduced theory [82]. In practice, when the warp factors along the internal direction are non-trivial, the relation between the 5d and 10d entanglement entropy functional can be non-trivial. Thus, we find that all existing proofs of monotonicity in the anisotropic case cannot be directly checked in the ten-dimensional construction (constructing the full reduction is necessary), and by direct computation in 10d we find that none of the usual proposals yield monotonic *c*-functions. We observe that the non-monotonic behavior is correlated with the profile of the brane distribution, which also determines the degree of anisotropy. In a certain sense the *c*-functions are sensitive to the number of degrees of freedom in the bulk, although this does not have a direct translation to the degrees of freedom in the dual field theory. It should be noted that similar non-monotonic behavior was observed in the boomerang supergravity solutions [57, 58] and it is interesting to ask if a similar interpretation would apply in those cases, for instance in terms of background fluxes. In order to better understand the properties of the solutions along the full ten-dimensional anisotropic RG flow it would be interesting to study other observables that are also sensitive to the internal energy scales [86–88], such as mutual information, entanglement wedge cross sections, or Wilson loops. As we have mentioned, for a large enough brane density, preliminary results indicate that some of these quantities could go through different saddle points as their size is varied.

Regarding other extensions, it would be very interesting to construct anisotropic black hole solutions, perhaps also including charge. Those would be dual to anisotropic states at finite temperature and charge density, and could be used as toy models of real anisotropic systems as alluded to in the introduction. Since supersymmetry will be broken, it is to be expected that stable configurations do not admit an arbitrary distribution of smeared branes, but rather that it will be unique or very constrained, if it exists. In this work we have focused on duals to states with spontaneously broken isotropy, but our identification of the dual operator sourced by the branes as an axial current connects the multilayered solutions of [54–56] to the physics of Weyl semimetals (see, e.g., [89]), although in the last case the axial current is Abelian. It is clearly interesting to pursue this direction further.

Concerning other smeared brane configurations, we note here that in most cases the brane distribution can also be chosen almost arbitrarily, but so far this has not been explored much. This is partly because it is not easy (or maybe possible) to find localized brane configurations corresponding to a given distribution, so the construction becomes more phenomenological. Nevertheless, it would be interesting to explore other brane constructions that are Lorentz invariant, such as the D3-D7 intersection [71, 90, 91], in order to disentangle the effects of the anisotropy from other properties of the smeared brane construction.

Acknowledgments We would like to thank Valentina Giangreco M. Puletti, Blaise Goutéraux, Oscar Henriksson, Elias Kiritsis, Carlos Nunez, Juan F. Pedraza, Giuseppe Policastro, Mehri Rahimi, Christopher Rosen, and Javier Tarrío for discussions. C. H. is partially supported by the Spanish grant PGC2018-096894-B-100 and by the Principado de Asturias through the grant GRUPIN-IDI/2018 /000174. N. J. is supported in part by the Academy of Finland grant no. 1322307. J. M. P. and A. V. R. are funded by the Spanish grant FPA2017-84436-P, by Xunta de Galicia-Consellería de Educacíon (ED431C-2017/07), by FEDER and by the Maria de Maeztu Unit of Excellence MDM-2016-0692. J. M. P. is also supported by the Spanish FPU fellowship FPU14/06300 and a Royal Society University Research Fellowship Enhancement Award.

A Background details

In this appendix we flesh out more details of the family of backgrounds found in [54, 55, 72] and generalize in the current context. Besides the metric and the dilaton written in (2.2) and (2.3), these backgrounds of type IIB supergravity contain a RR five-form F_5 and a RR three-form F_3 . The former is self-dual and given by the standard Ansatz in terms of the dilaton ϕ and warp factor h:

$$F_5 = \partial_{\zeta} \left(e^{-\phi} h^{-1} \right) \left(1 + * \right) d^4 x \wedge d\zeta . \tag{A.1}$$

In order to write the expression for F_3 , let us recall that the \mathbb{CP}^2 manifold is a Kähler-Einstein space endowed with a Kähler two-form J = dA/2, where the one-form potential A is the one appearing in the U(1) fibration of the metric (2.2). The two-form J can be canonically written as $J = e^1 \wedge e^2 + e^3 \wedge e^4$, where e^1, \ldots, e^4 are vielbein one-forms of \mathbb{CP}^2 , whose explicit coordinate expressions can be found in appendix A of [72]. Let us introduce the complex two-form $\hat{\Omega}_2$ as

$$\hat{\Omega}_2 = e^{3i\tau} \left(e^1 + ie^2 \right) \wedge \left(e^3 + ie^4 \right) \,. \tag{A.2}$$

Then, we can write F_3 as follows

$$F_3 = Q_f p(\zeta) \, dx^3 \wedge \operatorname{Im} \hat{\Omega}_2 \,, \tag{A.3}$$

where Q_f is a constant and $p(\zeta)$ is an arbitrary function of the holographic coordinate ζ . Clearly, $dF_5 = 0$, since the D3-branes have been replaced by a flux in the supergravity solution. However, $dF_3 \neq 0$, which means that the Bianchi identity for F_3 is violated due to the presence of the D5-branes. By inspecting the expression of dF_3 we immediately conclude that we are continuously distributing D5-branes along the x^3 direction, giving rise to a system of multiple (2+1)-dimensional parallel layers. This is, of course, the origin of the anisotropy of the backreacted metric. The function $p(\zeta)$ determines the D5-brane charge distribution in the holographic direction. This background is supersymmetric and satisfies the equations of motion of supergravity with delocalized D5-brane sources if Wsatisfies (2.6) and ϕ , f, and h are given in terms of W as in (2.3) and (2.4).

Let us derive the expression for h written in (2.4). It was shown in [55, 72] that the warp factor is the solution of the following first-order differential equation

$$\frac{dh}{d\zeta} + Q_f \frac{e^{\frac{3\varphi}{2} - f} p}{\zeta} h = -\frac{Q_c}{\zeta^3} e^{-2f} .$$
 (A.4)

Let us proceed solving (A.4) in general, in terms of an arbitrary W. We first use (2.3) to write the coefficient multiplying h in (A.4) in terms of W

$$Q_f \frac{e^{\frac{3\varphi}{2} - f} p}{\zeta} = \frac{1}{W + \frac{1}{6} \zeta \frac{dW}{d\zeta}} \frac{Q_f p(\zeta)}{\zeta^2 \sqrt{W}} . \tag{A.5}$$

Using the master equation (2.6), the right-hand side of (A.5) can be written as a total derivative

$$Q_f \frac{e^{\frac{3\varphi}{2} - f} p}{\zeta} = -\frac{d}{d\zeta} \log\left[W + \frac{1}{6}\zeta \frac{dW}{d\zeta}\right].$$
 (A.6)

Moreover, since

$$\frac{e^{-2f}}{\zeta^3} = \frac{1}{\zeta^5 W} \left[W + \frac{1}{6} \zeta \frac{dW}{d\zeta} \right],\tag{A.7}$$

the equation determining h is:

$$\frac{dh}{d\zeta} - \frac{d}{d\zeta} \log\left[W + \frac{1}{6}\zeta \frac{dW}{d\zeta}\right]h = -\frac{Q_c}{\zeta^5 W}\left[W + \frac{1}{6}\zeta \frac{dW}{d\zeta}\right].$$
 (A.8)

We can solve this differential equation by variation of constants. To start with, notice that formally when $Q_c \rightarrow 0$, the differential equation becomes homogeneous and the solution is readily obtained

$$h(\zeta) = C \left[W + \frac{1}{6} \zeta \frac{dW}{d\zeta} \right], \ Q_c = 0,$$
(A.9)

where C is a constant. Next, we allow C to depend on ζ and substitute it into the original differential equation, yielding a differential equation for $C(\zeta)$:

$$\frac{dC}{d\zeta} = -\frac{Q_c}{\zeta^5 W(\zeta)} . \tag{A.10}$$

This is simply integrated to

$$C(\zeta) = Q_c \int_{\zeta}^{\zeta_0} \frac{d\bar{\zeta}}{\bar{\zeta}^5 W(\bar{\zeta})}, \qquad (A.11)$$

where ζ_0 is a constant of integration. Finally, let us choose ζ_0 in such a way that $h(\zeta \to \infty) = 0$. This then brings us to

$$h(\zeta) = Q_c \left[W(\zeta) + \frac{\zeta}{6} \frac{dW}{d\zeta} \right] \int_{\zeta}^{\infty} \frac{d\bar{\zeta}}{\bar{\zeta}^5 W(\bar{\zeta})} .$$
 (A.12)

Taking into account the expression of the dilaton in (2.3), we land on (2.4).

A.1 Solution to the master equation

Let us now show how we integrate the master equation (2.6) in general. First of all, we define a new function $F(\zeta)$ as follows

$$F(\zeta) \equiv \frac{p(\zeta)}{\sqrt{W(\zeta)}} . \tag{A.13}$$

Then, it is straightforward to demonstrate that the master equation becomes

$$\frac{d}{d\zeta} \left(\zeta^7 \, \frac{dW}{d\zeta} \right) = -6 \, Q_f \, \zeta^4 \, F(\zeta) \; . \tag{A.14}$$

Given the structure of the left-hand side of (A.14), we can simply perform a double integration

$$W(\zeta) = 1 + 6 Q_f \kappa \int_{\kappa\zeta}^{\infty} \frac{dx}{x^7} \int_0^x u^4 F\left(\frac{u}{\kappa}\right) du .$$
 (A.15)

In (A.15) κ is an arbitrary constant and we have already imposed that $W(\zeta \to \infty) = 1$. Integrating by parts in the integral over x in (A.15), and assuming that $x^{-1}F(x) \to 0$ as $x \to \infty$, we can rewrite (A.15) as a single integral

$$W(\zeta) = 1 + \frac{Q_f \kappa}{(\kappa \zeta)^6} \int_0^{\kappa \zeta} dx \, x^4 F(x/\kappa) + Q_f \kappa \int_{\kappa \zeta}^\infty dx \, \frac{F(x/\kappa)}{x^2} \,. \tag{A.16}$$

As a check one can directly show that (A.16) solves (A.14).

The profile function (2.9) we use to generate our geometries corresponds to the following explicit expression for F:

$$F(x/\kappa) = \frac{1}{\kappa} \frac{x^n}{(1+x^m)^{\frac{n+3}{m}}} .$$
 (A.17)

Plugging (A.17) into (A.16) we arrive at the following integrals

$$W(\zeta) = 1 + \frac{Q_f}{(\kappa\zeta)^6} \int_0^{\kappa\zeta} dx \, \frac{x^{n+4}}{(1+x^m)^{\frac{n+3}{m}}} + Q_f \int_{\kappa\zeta}^\infty dx \, \frac{x^{n-2}}{(1+x^m)^{\frac{n+3}{m}}} \,. \tag{A.18}$$

The integrals in (A.18) can be done analytically in terms of hypergeometric functions, giving (2.7). Finally, for expansions at the IR, it is useful to rewrite W as

$$W(\zeta) = 1 + \frac{\Gamma(\frac{4}{m}) \Gamma(\frac{n-1}{m})}{m \Gamma(\frac{3+n}{m})} Q_f + Q_f (\kappa\zeta)^{n-1} \left[\frac{1}{n+5} F\left(\frac{5+n}{m}, \frac{3+n}{m}; \frac{5+m+n}{m}; -(\kappa\zeta)^m\right) + \frac{1}{1-n} F\left(\frac{n-1}{m}, \frac{3+n}{m}; \frac{m+n-1}{m}; -(\kappa\zeta)^m\right) \right],$$
(A.19)

while for expansions near the boundary we instead use

$$W(\zeta) = 1 + \frac{1}{2} \frac{Q_f}{(\kappa\zeta)^4} \left[F\left(-\frac{2}{m}, \frac{3+n}{m}; \frac{m-2}{m}; -(\kappa\zeta)^{-m}\right) + \frac{1}{2} F\left(\frac{4}{m}, \frac{3+n}{m}; \frac{4+m}{m}; -(\kappa\zeta)^{-m}\right) \right] + \frac{\Gamma\left(-\frac{2}{m}\right) \Gamma\left(\frac{5+n}{m}\right)}{m \Gamma\left(\frac{3+n}{m}\right)} \frac{Q_f}{(\kappa\zeta)^6} .$$
(A.20)

A.2 Reduction to five dimensions

Let us lay out the dimensional reduction of our system to a gravity theory in five dimensions. We will not write down all the details explicitly, but will refer to key formulas in the literature. The reduction Ansatz for the metric has been written in (2.26). In the reduced 5d theory we have three scalars, γ and λ for the metric (2.26) and the dilaton ϕ . In order to match the metric (2.26) with the Ansatz (2.2) we need to relate h, f, and ζ to (γ, λ) and to one of the components of the 5d metric g_{pq} . For convenience we choose the $g_{\zeta\zeta}$ component as the independent function. It can be easily verified that the seeked relation is

$$h^{\frac{1}{2}} = e^{\frac{10}{3}\gamma + 10\lambda} g_{\zeta\zeta}, \ e^{f} = \frac{e^{-\frac{8\gamma}{3} - \lambda}}{\sqrt{g_{\zeta\zeta}}}, \ \zeta = \frac{e^{-\frac{8\gamma}{3} - 6\lambda}}{\sqrt{g_{\zeta\zeta}}},$$
 (A.21)

which can be inverted as:

$$e^{\lambda} = \zeta^{-\frac{1}{5}} e^{\frac{f}{5}}, \ e^{\gamma} = \zeta^{-\frac{4}{5}} h^{-\frac{1}{4}} e^{-\frac{f}{5}}, \ g_{\zeta\zeta} = h^{\frac{4}{3}} \zeta^{\frac{14}{3}} e^{-\frac{4f}{3}}.$$
 (A.22)

The reduced 5d theory also contains a four-form \mathcal{F}_4 which originates from the reduction of the RR three-form F_3 of ten-dimensional supergravity. Moreover, our system also contains dynamical D5-branes, which are codimension one objects in the reduced 5d theory, extended along the hypersurface $x^3 = \text{constant}$ and then smeared over x^3 . The corresponding DBI action contains the determinant of the induced metric on this 4d surface, which we will denote by \hat{g}_4 , integrated over x_3 to account for the smearing. The full effective action can be obtained by generalizing the results in [54], yielding

$$S_{\text{eff}} = \frac{V_5}{2\kappa_{10}^2} \int d^5 z \sqrt{-g_5} \left[R_5 - \frac{40}{3} (\partial \gamma)^2 - 20 (\partial \lambda)^2 - \frac{1}{2} (\partial \phi)^2 - \frac{1}{2 \cdot 4!} e^{-4\gamma - 4\lambda - \phi} (\mathcal{F}_4)^2 - U_{\text{scalars}} \right] + S_{\text{branes}} + S_{\text{WZ}} , \quad (A.23)$$

where V_5 is the volume of the five dimensional compact space and U_{scalars} is the following potential for λ and γ :

$$U_{\text{scalars}} = 4 e^{\frac{16}{3}\gamma + 12\lambda} - 24 e^{\frac{16}{3}\gamma + 2\lambda} + \frac{Q_c^2}{2} e^{\frac{40}{3}\gamma} . \tag{A.24}$$

The construction of the action S_{WZ} will be addressed later, starting at around (A.38). In order to find S_{branes} we proceed as in appendix C of [54] and look at the DBI action of the distribution of D5-branes. For a calibrated set of smeared branes the resulting DBI action equals (minus) the WZ one which is the integral of the wedge product of the RR potentials and the smearing form Ξ . In our case the relevant RR potential is the six-form C_6 and so the corresponding action is

$$S_{\text{branes}} = -T_5 \int_{\mathcal{M}_{10}} C_6 \wedge \Xi \,, \tag{A.25}$$

where Ξ is a four-form. The expressions for C_6 and Ξ are given in appendix B.2 of [55]. After integrating over the angular directions, we can rewrite (A.25) as:

$$S_{\text{branes}} = \int dx^0 \, dx^1 \, dx^2 \, dx^3 \, d\zeta \, \mathcal{L}_{\text{branes}} \,, \qquad (A.26)$$

where $\mathcal{L}_{\text{branes}}$ is a smeared Lagrangian density. Using the results in [55], $\mathcal{L}_{\text{branes}}$ reads

$$\mathcal{L}_{\text{branes}} = -\frac{V_5 Q_f}{\kappa_{10}^2} \zeta^3 e^{\frac{\phi}{2} - f} \left(3 p(r) + \frac{e^{2f}}{\zeta} \frac{dp}{d\zeta} \right). \tag{A.27}$$

Let us now rewrite this last expression in a covariant form with respect to the 5d metric g_{pq} . First of all, we notice that the function multiplying $dp/d\zeta$ in (A.27) can be written as:

$$\frac{e^{2f}}{\zeta} = \frac{e^{4\lambda - \frac{8\gamma}{3}}}{\sqrt{g_{\zeta\zeta}}} . \tag{A.28}$$

Second, the determinant \hat{g}_4 of the induced metric in the $x^3 = 0$ submanifold spanned by the D5-branes is related to γ , λ , and $g_{\zeta\zeta}$ as

$$\sqrt{-\hat{g}_4} = \frac{e^{-10\gamma - 15\lambda}}{g_{\zeta\zeta}} . \tag{A.29}$$

As a consequence, we can rewrite the prefactor in (A.27) as:

$$\zeta^3 e^{-f} = e^{\frac{14\gamma}{3} - 2\lambda} \sqrt{-\hat{g}_4} . \tag{A.30}$$

Putting all these results together, we can write the brane action in (A.23) as:

$$S_{\text{branes}} = -\frac{V_5}{2\kappa_{10}^2} \int d^5 z \, \sqrt{-\hat{g}_4} \, U_{\text{branes}} \,, \qquad (A.31)$$

where U_{branes} is the following function depending on the profile p:

$$U_{\text{branes}} = 2Q_f e^{\frac{\phi}{2} - 2\lambda + \frac{14\gamma}{3}} \left(3p + \frac{e^{4\lambda - \frac{8\gamma}{3}}}{\sqrt{g_{\zeta\zeta}}} \frac{dp}{d\zeta}\right).$$
(A.32)

In order to write U_{branes} in a covariant form, let us next introduce a vector field v^n with unit norm in the 5*d* metric

$$v_p v^p = g_{pq} v^p v^q = 1 . (A.33)$$

When v^p points in the radial direction, only v^{ζ} is non-vanishing and given by

$$v^p = \frac{1}{\sqrt{g_{\zeta\zeta}}} \,\delta^p_{\zeta} \,. \tag{A.34}$$

In this case, we have

$$\frac{\partial_{\zeta} p}{\sqrt{g_{\zeta\zeta}}} = v^n \,\partial_n \,p \equiv \nabla_v \,p\,, \tag{A.35}$$

where ∇_v is the directional derivative along the unit vector v. It follows that U_{branes} can be written as

$$U_{\text{branes}} = 6 Q_f e^{\frac{\phi}{2} - 2\lambda + \frac{14\gamma}{3}} \left(p + \frac{e^{4\lambda - \frac{\alpha_f}{3}}}{3} \nabla_v p \right) . \tag{A.36}$$

Let us finally discuss the ingredients in describing S_{WZ} . Let us define the one-form \mathcal{F}_1 via 5d Hodge dual of \mathcal{F}_4 as

$$\mathcal{F}_1 = -e^{-4\gamma - 4\lambda - \phi} * \mathcal{F}_4 . \tag{A.37}$$

The one-form \mathcal{F}_1 is the result of reducing the RR 10d three-form F_3 to 5d, which is not closed and thus violates the Bianchi identity due to the presence of D5-brane sources. We thus expect to have $d\mathcal{F}_1 \neq 0$ in the reduced theory. As in the 10d formalism, the violation of Bianchi identity is induced by a Wess-Zumino term in the action (A.23). It is easy to conclude that this term must have the form

$$S_{\rm WZ} = \frac{V_5}{2\kappa_{10}^2} \int \mathcal{C}_3 \wedge \Sigma_2 \,, \qquad (A.38)$$

where C_3 is the three-form potential for \mathcal{F}_4 and Σ_2 is a smearing two-form. Indeed, from the equation of motion for C_3 (2.28) one readily gets

$$d\mathcal{F}_1 = \Sigma_2, \tag{A.39}$$

which is the desired modified Bianchi identity. For our BPS Ansatz we have:

$$\mathcal{F}_1 = \sqrt{2} Q_f p(\zeta) dx^3, \qquad (A.40)$$

and the smearing two-form Σ_2 is the one written in (2.30).

Next, let us look at the equations of motion that follow from the action (A.23). The equation for the three-form C_3 has been studied in section 2.2, cf. (2.28). In order to write compactly the equations for the scalars, let us group them in a three-component field $\Psi = (\phi, \gamma, \lambda)$. Then, if $\alpha_{\phi}, \alpha_{\gamma}$, and α_{λ} take the values

$$(\alpha_{\phi}, \alpha_{\gamma}, \alpha_{\lambda}) = \left(1, \frac{3}{80}, \frac{1}{40}\right), \qquad (A.41)$$

then the equations of motion of the scalars are

$$\Box \Psi = \alpha_{\Psi} \partial_{\Psi} U_{\text{scalars}} + \frac{1}{2} \alpha_{\Psi} \left(\mathcal{F}_1 \right)^2 \partial_{\Psi} \left(e^{4\lambda + 4\gamma + \phi} \right) + \frac{\sqrt{-\hat{g}_4}}{\sqrt{-g_5}} \alpha_{\Psi} \partial_{\Psi} U_{\text{branes}} .$$
 (A.42)

The Einstein equations are obtained by computing the variation of the action with respect to the 5d metric. The result is

$$R_{pq} - \frac{1}{2} g_{pq} R = \sum_{\Psi} \frac{1}{2\alpha_{\Psi}} \left(\partial_p \Psi \partial_q \Psi - \frac{1}{2} g_{pq} (\partial \Psi)^2 \right) - \frac{1}{2} g_{pq} U_{\text{scalars}}$$
(A.43)

$$+\frac{1}{2\cdot 4!}e^{-4\gamma-4\lambda-\phi}\left(4(\mathcal{F}_{4})_{p\,r_{1}\,r_{2}\,r_{3}}(\mathcal{F}_{4})_{q}^{r_{1}\,r_{2}\,r_{3}}-\frac{1}{2}\,g_{pq}\left(\mathcal{F}_{4}\right)^{2}\right)+T_{pq}^{\text{branes}}\,,$$

where T_{pq}^{branes} represents the contribution originating from the brane term (A.36). The non-vanishing components of T_{pq}^{branes} are

$$T_{x^{\mu}x^{\nu}}^{\text{branes}} = -\frac{Q_f e^{\frac{3\phi}{2} - 7\lambda + \frac{4\gamma}{3}}}{\sqrt{g_{\zeta\zeta}}} \left(3p + \frac{e^{4\lambda - \frac{8\gamma}{3}}}{\sqrt{g_{\zeta\zeta}}} \frac{dp}{d\zeta}\right) \eta_{\mu\nu}, \ \mu, \nu = 0, 1, 2$$
(A.44)

$$T_{\zeta\zeta}^{\text{branes}} = -3 Q_f \left(g_{\zeta\zeta} \right)^{\frac{3}{2}} e^{3\lambda + 8\gamma + \frac{3\phi}{2}} p .$$
(A.45)

One can readily verify that our background satisfies (A.42) and (A.43) for an arbitrary profile function $p(\zeta)$.

B Degrees of anisotropy

The effective Lifshitz exponent (3.5) can be written in terms of the master function W as:

$$\frac{1}{z_{\text{eff}}} = 1 - \frac{Q_f}{W + \frac{1}{6}\zeta \frac{dW}{d\zeta}} \frac{p}{\zeta \sqrt{W}} = 1 + \zeta \frac{d}{d\zeta} \log\left[W + \frac{1}{6}\zeta \frac{dW}{d\zeta}\right].$$
 (B.1)

When the master function is given by (2.7), the effective exponent depends on two integers n and m and can be written as

$$z_{\text{eff}} = \frac{1 + \frac{Q_f}{4} (\kappa\zeta)^{-4} F\left(\frac{4}{m}, \frac{3+n}{m}; \frac{4+m}{m}; -(\kappa\zeta)^{-m}\right)}{1 - Q_f (\kappa\zeta)^{-4} \left[\left(1 + (\kappa\zeta)^m\right)^{-\frac{3+n}{m}} + \frac{1}{4}F\left(\frac{4}{m}, \frac{3+n}{m}; \frac{4+m}{m}; -(\kappa\zeta)^{-m}\right) \right]}$$
(B.2)

From this expression we can readily obtain the behavior (3.6) of z_{eff} in the UV region $\zeta \to \infty$. In order to obtain the behavior of z_{eff} as $\zeta \to 0$ it is convenient to rewrite z_{eff} as

$$z_{\text{eff}} = \frac{1 - \frac{Q_f(\kappa\zeta)^{n-1}}{(n-1)w_{n,m}}F\left(\frac{n-1}{m},\frac{3+n}{m};\frac{n+m-1}{m};-(\kappa\zeta)^m\right)}{1 - \frac{Q_f(\kappa\zeta)^{n-1}}{w_{n,m}}\left(1 + (\kappa\zeta)^m\right)^{-\frac{3+n}{m}}\left[1 + \frac{1}{n-1}\left(1 + (\kappa\zeta)^m\right)F\left(1,\frac{m-4}{m};\frac{n+m-1}{m};-(\kappa\zeta)^m\right)\right]}\tag{B.3}$$

The IR behavior for z_{eff} for both boomerang and anisotropic Lifshitz flows can be readily obtained from this last equation, resulting in (3.7).

B.1 The internal squashing function

The D5-brane sources cause both the anisotropy of the model and the deformation of the internal manifold. The latter is most conveniently characterized by the so-called internal squashing function $q = q(\zeta)$, defined as

$$q(\zeta) \equiv \frac{e^{f(\zeta)}}{\zeta} . \tag{B.4}$$

This measures the deviation of the internal metric from that of the round \mathbb{S}^5 . It takes a simple form in terms of the dilaton and the master function W, and can also be written entirely using the master function

$$q = \sqrt{e^{\phi} W} = \frac{1}{\sqrt{1 + \frac{1}{6} \zeta \frac{d \log W}{d\zeta}}} . \tag{B.5}$$

From the latter it is rather easy to obtain the asymptotic forms of q. In the UV,

$$q = 1 + \frac{Q_f}{4(\kappa\zeta)^4} + \dots, \ \zeta \to \infty \ . \tag{B.6}$$

For Lifshitz solutions q attains a constant value in the IR that depends on n, while for the boomerang solutions the \mathbb{S}^5 rounds out again, $\zeta \to 0$,

$$q = \begin{cases} 1 + \frac{Q_f}{2(n+5)w_{n,m}} (\kappa\zeta)^{n-1} + \dots, & n > 1\\ \sqrt{\frac{6}{n+5}} + \dots, & n < 1 \end{cases}$$
(B.7)

By numerical investigation one finds that $q(\zeta)$ resembles z_{eff} very closely. The deviations from the round \mathbb{S}^5 are maximal at roughly the same values of ζ where z_{eff} is also

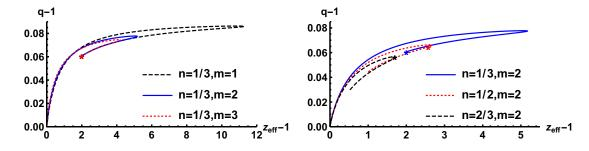


Figure 8. We present the internal squashing function versus the effective exponent for Lifshitz flows. Left: the curves correspond to fixed n = 1/3 and m = 1 (dashed black), m = 2 (blue), and m = 3 (dotted red). Right: the curves correspond to fixed m = 2 and varying n = 1/3 (blue), n = 1/2 (dotted red), and n = 2/3 (dashed black). In both panels we have fixed $Q_f = 1$. The RG flows clockwise.

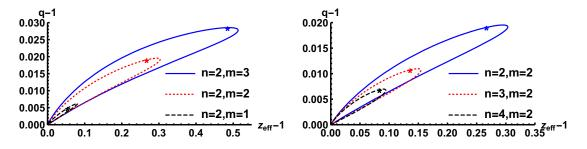


Figure 9. We present the internal squashing function versus the effective exponent for boomerang flows. Left: the curves correspond to fixed n = 2 and m = 1 (blue), m = 2 (dotted red), and m = 3 (dashed black). Right: the curves correspond to fixed m = 2 and varying n = 2 (blue), n = 3 (dotted red), and n = 4 (dashed black). In both panels we have fixed $Q_f = 1$. The RG flows clockwise.

maximal. A natural question then arises if there is a simple relation between z_{eff} and q. One can find this relation by appropriately subtracting (B.1) from (B.5):

$$\frac{1}{z_{\text{eff}}} - \frac{1}{q^2} = \zeta \frac{d}{d\zeta} \log \frac{W + \frac{1}{6}\zeta \frac{dW}{d\zeta}}{W^{\frac{1}{6}}} . \tag{B.8}$$

In order to get further insight on the relation between these two functions we have plotted q versus z_{eff} for Lifshitz (figure 8) and boomerang (figure 9) flows. The $q(z_{\text{eff}})$ curves are double-valued and have the shape of a lasso. The upper (lower) portion of the $q(z_{\text{eff}})$ corresponds to the UV (IR) region, whereas the turning point corresponds roughly to the value of ζ where the anisotropy is maximal. In other words, the flows from the UV to the IR correspond to clockwise paths. In the boomerang solutions the $q(z_{\text{eff}})$ curve is closed. This is not the case for Lifshitz geometries since $z_{\text{eff}} \not\rightarrow 1$ as $\zeta \rightarrow 0$.

C Calculation of the entanglement entropy

Let us fill in some background details in the computation of the holographic entanglement entropy. The holographic entanglement entropy of a strip consisting of two flat surfaces separated along a general spatial direction x reads

$$S_E = \frac{1}{4G_{10}} \int d^8 \sigma \sqrt{g_8} \,, \tag{C.1}$$

where the induced metric is

$$ds_8^2 = g_{ij} dy^i dy^j + \left(g_{\zeta\zeta} + g_{xx}(x')^2\right) d\zeta^2 + g_S ds_{\mathbb{CP}^2} + g_{\tau\tau} (d\tau + A)^2 .$$
(C.2)

The y^i , i = 1, 2 are the coordinates parallel to the boundaries of the strip in the field theory directions. Explicitly,

$$S_{\rm EE} = \frac{\pi^3}{4G_{10}} \int d^2 y d\zeta g_S^2 \left(g_{\tau\tau} g_{11} g_{22} g_{\zeta\zeta}\right)^{1/2} \sqrt{1 + \frac{g_{xx}}{g_{\zeta\zeta}} x'^2} \ . \tag{C.3}$$

We consider a now a generic minimal surface anchored at the boundary on straight lines separated along the x direction. The surface will have a profile $x(\zeta)$, and the area is given by

$$S = c \int d\zeta A \sqrt{1 + Bx^{\prime 2}} . \tag{C.4}$$

In this expression A, B are functions of ζ and c a constant. We assume that the boundary is at $\zeta = \infty$. As usual with strip configurations, there is a first integral due to conjugate momentum being independent of ζ ,

$$\frac{\delta S}{\delta x'} = -cP \ . \tag{C.5}$$

This gives a configuration of width ℓ that extremizes the area

$$x' = -\frac{P}{AB} \frac{1}{\sqrt{1 - \frac{P^2}{A^2 B}}}, \ \ell = \int d\zeta \, x' \,. \tag{C.6}$$

The action evaluated on the extremal configuration is

$$S = c \int d\zeta \frac{A}{\sqrt{1 - \frac{P^2}{A^2 B}}} . \tag{C.7}$$

Let us now focus on our background and infer the data going into the above formulas:

$$c = \frac{\pi^3}{4G_{10}}, \ A = g_S^2 \left(g_{\tau\tau} g_{11} g_{22} g_{\zeta\zeta}\right)^{1/2}, \ B = \frac{g_{xx}}{g_{\zeta\zeta}}.$$
 (C.8)

In all the cases we have that

$$g_S = h^{1/2} \zeta^2, \ g_{\tau\tau} = h^{1/2} e^{2f}, \ g_{\zeta\zeta} = h^{1/2} \zeta^2 e^{-2f}.$$
 (C.9)

For the other components we have the following options

• x parallel to the anisotropic direction

$$g_{11} = g_{22} = h^{-1/2}, \ g_{xx} = h^{-1/2} e^{-2\phi}$$
 (C.10)

• x transverse to the anisotropic direction

$$g_{xx} = g_{11} = h^{-1/2}, \ g_{22} = h^{-1/2} e^{-2\phi}$$
 (C.11)

Then, the coefficients are

• x parallel to the anisotropic direction

$$A = \zeta^5 h, \ B^{-1} = \zeta^2 h e^{2\phi - 2f}, \ A^{-2} B^{-1} = \zeta^{-8} h^{-1} e^{2\phi - 2f}.$$
(C.12)

• x transverse to the anisotropic direction

$$A = \zeta^5 h e^{-\phi}, \ B^{-1} = \zeta^2 h e^{-2f}, \ A^{-2} B^{-1} = \zeta^{-8} h^{-1} e^{2\phi - 2f}.$$
(C.13)

We define ζ_0 as the position at the bottom of the surface, which is the solution to the equation $\zeta_0^8 = P^2 h^{-1} e^{2\phi - 2f} |_{\zeta = \zeta_0}$. We introduce a cutoff in the radial direction ζ_{Λ} .

From the formulas above, the entanglement entropy (3.15) and the width of the strip (3.18) directly follow. Close to the boundary, where $h \sim R_{\rm UV}^4 / \zeta^4$, $e^{2f} \sim \zeta^2$,

$$S_{\rm EE} \sim \frac{\pi^3 V_2}{2G_{10}} R_{\rm UV}^4 \int d\zeta \zeta \left(1 + O(\zeta^{-4})\right)$$
 (C.14)

There is a quadratic UV divergence, we will subtract it to get the finite part of the entropy, which we denote as \hat{S}_{EE} .

C.1 UV asymptotics

We start with (3.15) and the asymptotic UV expansions

$$h \simeq \frac{R_{\rm UV}^4}{\zeta^4}, \ e^{-\phi} \simeq 1, \ e^{2f} \simeq \zeta^2 \ .$$
 (C.15)

We will use the condition that relates the constant P with the tip of the entangling surface $\zeta_0, \, \zeta_0^8 \simeq \frac{P^2}{R_{\rm UV}^4} \zeta_0^2$. Then we find $P \simeq R_{\rm UV}^2 \zeta_0^3$. We will do an expansion in $\zeta, \zeta_0 \to \infty$ with ζ_0/ζ fixed. The term inside the square root goes as

$$P^2 \frac{e^{2\phi - 2f}}{\zeta^8 h} \sim \frac{\zeta_0^6}{\zeta^6} . \tag{C.16}$$

At leading order the expansion of the integrands in the entropy are

$$\sim \zeta \left(\frac{1}{\sqrt{1-\frac{\zeta_0^6}{\zeta^6}}}-1\right) R_{\rm UV}^4$$
. (C.17)

In order to compute the integrals we will change variables to $\zeta = \zeta_0 u^{-1/6}$ and integrate $u \in [0, 1)$. Denoting $s_0 = \frac{\pi^3 V_2}{2G_{10}}$, as $\zeta_0 \to \infty$, there is a leading contribution proportional to a coefficient

$$c_0 = \frac{\sqrt{\pi}\Gamma\left(\frac{2}{3}\right)}{2\Gamma\left(\frac{1}{6}\right)} . \tag{C.18}$$

We can approximate the regulated entanglement entropy by

$$\hat{S}_{\rm EE}^{\parallel} \simeq \hat{S}_{\rm EE}^{\perp} \simeq -s_0 c_0 R_{\rm UV}^4 \zeta_0^2 \ . \tag{C.19}$$

The separation between the two walls have integrands that go as

$$\sim \frac{1}{\zeta^5 \sqrt{1 - \frac{\zeta_0^6}{\zeta^6}}}$$
 (C.20)

Computing the integrals, substituting the value of P, and expanding one finds that the first term is proportional to the coefficient $4c_0$, allowing us to solve for ζ_0 :

$$\ell \simeq 4c_0 \frac{R_{\rm UV}^2}{\zeta_0} \rightarrow \zeta_0 \simeq 4c_0 \frac{R_{\rm UV}^2}{\ell} . \tag{C.21}$$

Plugging this in the expressions for the entanglement entropy and expanding we find

$$\hat{S}_{\rm EE} \simeq -16c_0^3 \frac{s_0 R_{\rm UV}^8}{\ell^2} \ .$$
 (C.22)

It is straightforward, albeit a bit longer, derivation to get the subsubleading behaviors at the UV. We are content with representing the final result of the UV expansion to the next order:

$$\hat{S}_{\rm EE}^{\parallel,\perp} \simeq -16c_0^3 \frac{s_0 R_{\rm UV}^8}{\ell^2} \left(1 - \gamma_{\parallel,\perp} \frac{Q_f}{8(\kappa R_{\rm UV})^4} \left(\frac{\ell}{R_{\rm UV}}\right)^4 \right) \,, \tag{C.23}$$

where

$$\gamma_{\parallel} = \frac{2}{5} \gamma_{\perp} = \frac{\Gamma(1/6)^7}{120 \times 2^{2/3} \pi^{7/2} \Gamma(2/3)^4} .$$
(C.24)

We have checked this asymptotic result against the numerical calculation, see figure 4.

C.2 IR asymptotics

We will separate the finite part of the entanglement entropy in an IR contribution and a UV contribution, separated by some scale ζ_M . The IR contribution is obtained by integration up to ζ_M . The approximate expressions depend on the IR behavior.

For the boomerang flows, the expansions are essentially the same as in the UV, except for the anisotropic coordinate, which has an additional constant scale factor. In the calculation, the functions A, B in (C.8) change relative to the UV case by a factor

• x parallel to the anisotropic direction

$$A \to A, \ B \to w_{n,m}^2 B$$
 . (C.25)

• x transverse to the anisotropic direction

$$A \to w_{n,m}A, \ B \to B$$
. (C.26)

Recall, that $w_{n,m}$ is given in (2.15). The dependence on $w_{n,m}$ can be removed from inside the square root in (C.7) by rescaling P

$$P \to w_{n,m}P$$
 . (C.27)

The combination of all these rescalings introduce the following factors in the EE and the width

$$\hat{S}_{\text{EE}}^{\parallel} \to \hat{S}_{\text{EE},\text{UV}}^{\parallel}(\zeta_0), \qquad \qquad \ell_{\parallel} \to w_{n,m}^{-1}\ell_{\text{UV},\parallel}(\zeta_0) \tag{C.28}$$

$$\hat{S}_{\rm EE}^{\perp} \to w_{n,m} \hat{S}_{\rm EE,UV}^{\perp}(\zeta_0), \qquad \qquad \ell_{\perp} \to \ell_{\rm UV,\perp}(\zeta_0) \ . \tag{C.29}$$

From these, it is easy to derive (3.23). The next order correction follows from the expansion (2.14). For 5 > n > 1 the scaling in all directions is

$$\ell \sim \frac{1}{\zeta_0} \left(a + Q_f b \left(\frac{\zeta_0}{\zeta_m} \right)^{n-1} \right). \tag{C.30}$$

Since the scaling does not depend on the direction we have dropped the label, but one should keep in mind that the coefficients are different in each direction. We have introduced ζ_m to fix the units, which should be a characteristic scale of the background geometry. The value of ζ_m or b cannot be determined just from the IR geometry, but the full profile is needed. For n > 5 the power of the NLO correction inside the bracket remains at a value of 4, independently of the value of n. The EE also has similar scalings in all the directions, for 5 > n > 1,

$$\hat{S}_{\rm EE} \sim \zeta_0^2 \left(c + Q_f d \left(\frac{\zeta_0}{\zeta_m} \right)^{n-1} \right) \,, \tag{C.31}$$

where again the coefficients c and d depend on the direction, even if the scaling does not. Solving for ζ_0 in terms of ℓ and plugging the result in the EE one finds

$$\hat{S}_{\rm EE} \sim \frac{4a}{\ell^2} \left(ac + Q_f \left(2^{n-1}ad + (n-1)bc \right) \left(\frac{\ell_m}{\ell_0} \right)^{n-1} \right) , \ \ell_m = a/\zeta_m \ . \tag{C.32}$$

Finally let us discuss the case n < 1. For geometries with anisotropic Lifshitz scaling,

$$\hat{S}_{\rm EE}^{\parallel} = \frac{\pi^3 V_2}{2G_{10}} \int_{\zeta_0}^{\zeta_M} d\zeta \frac{R^4}{\lambda_n^4} \frac{\zeta}{\sqrt{1 - \frac{\lambda_n^6 P^2}{R^4 \zeta^6 (\mu\zeta)^{2(n-1)}}}} + \dots$$
(C.33)

$$\hat{S}_{\rm EE}^{\perp} = \frac{\pi^3 V_2}{2G_{10}} \int_{\zeta_0}^{\zeta_M} d\zeta \frac{R^4}{\lambda_n^4} \frac{\zeta(\mu\zeta)^{n-1}}{\sqrt{1 - \frac{\lambda_n^6 P^2}{R^4 \zeta^6(\mu\zeta)^{2(n-1)}}}} + \dots$$
(C.34)

The constant λ_n was defined in (3.32). In this case $R^4 \zeta_0^6(\mu \zeta_0)^{2(n-1)} = \lambda_n^6 P^2$. The expressions for the length are in each case

$$\ell_{\parallel} = 2\lambda_n^2 P \int_{\zeta_0}^{\zeta_M} \frac{d\zeta}{\zeta^5} \frac{(\mu\zeta)^{2(1-n)}}{\sqrt{1 - \frac{\lambda_n^6 P^2}{R^4 \zeta^6 (\mu\zeta)^{2(n-1)}}}} + \dots$$
(C.35)

$$\ell_{\perp} = 2\lambda_n^2 P \int_{\zeta_0}^{\zeta_M} \frac{d\zeta}{\zeta^5} \frac{(\mu\zeta)^{1-n}}{\sqrt{1 - \frac{\lambda_n^6 P^2}{R^4 \zeta^6 (\mu\zeta)^{2(n-1)}}}} + \dots$$
(C.36)

The integrals can be calculated explicitly in terms of Gamma and Beta functions. Expanding for small values of ζ_0 , one finds the leading order behavior for the entanglement entropy to be

$$\hat{S}_{\rm EE}^{\parallel} \sim -\frac{\pi^3 V_2}{2G_{10}} R^4 A_{\parallel} \zeta_0^2 \tag{C.37}$$

$$\hat{S}_{\rm EE}^{\perp} \sim -\frac{\pi^3 V_2}{2G_{10}} R^4 A_{\perp} \zeta_0^2 (\mu \zeta_0)^{n-1} .$$
(C.38)

The coefficients A are given in (3.33). The separation between the two walls is

$$\ell_{\parallel} \sim 4\lambda_n^2 P \mu^{2(1-n)} \frac{c_{n-1}^{\parallel}}{n} \zeta_0^{-2(n+1)} = R^2 \mu^{1-n} B_{\parallel} \zeta_0^{-n} \tag{C.39}$$

$$\ell_{\perp} \sim 2(n+1)\lambda_n^2 P \mu^{1-n} c_{n-1}^{\perp} \zeta_0^{-n-3} = R^2 B_{\perp} \zeta_0^{-1} \,, \tag{C.40}$$

where the different coefficients can be found in (3.32) and (3.33). Therefore, solving for ζ_0 in terms of ℓ and plugging the result in to the entanglement entropy, the asymptotic behaviors of the entanglement entropy with the separation between the walls as given by (3.30) follows.

Open Access. This article is distributed under the terms of the Creative Commons Attribution License (CC-BY 4.0), which permits any use, distribution and reproduction in any medium, provided the original author(s) and source are credited.

References

- R.A. Janik and P. Witaszczyk, Towards the description of anisotropic plasma at strong coupling, JHEP 09 (2008) 026 [arXiv:0806.2141] [INSPIRE].
- P.M. Chesler and L.G. Yaffe, Horizon formation and far-from-equilibrium isotropization in supersymmetric Yang-Mills plasma, Phys. Rev. Lett. 102 (2009) 211601 [arXiv:0812.2053]
 [INSPIRE].
- K. Yagi and N. Yunes, Relating follicly-challenged compact stars to bald black holes: a link between two no-hair properties, Phys. Rev. D 91 (2015) 103003 [arXiv:1502.04131]
 [INSPIRE].
- [4] K. Yagi and N. Yunes, I-love-Q relations: from compact stars to black holes, Class. Quant. Grav. 33 (2016) 095005 [arXiv:1601.02171] [INSPIRE].
- [5] D. Mateos and D. Trancanelli, The anisotropic N = 4 super Yang-Mills plasma and its instabilities, Phys. Rev. Lett. 107 (2011) 101601 [arXiv:1105.3472] [INSPIRE].
- [6] D. Mateos and D. Trancanelli, Thermodynamics and instabilities of a strongly coupled anisotropic plasma, JHEP 07 (2011) 054 [arXiv:1106.1637] [INSPIRE].
- [7] J.-i. Koga, K. Maeda and K. Tomoda, Holographic superconductor model in a spatially anisotropic background, Phys. Rev. D 89 (2014) 104024 [arXiv:1401.6501] [INSPIRE].
- [8] S. Jain, N. Kundu, K. Sen, A. Sinha and S.P. Trivedi, A strongly coupled anisotropic fluid from dilaton driven holography, JHEP 01 (2015) 005 [arXiv:1406.4874] [INSPIRE].
- [9] E. Banks and J.P. Gauntlett, A new phase for the anisotropic N = 4 super Yang-Mills plasma, JHEP 09 (2015) 126 [arXiv:1506.07176] [INSPIRE].

- [10] D. Roychowdhury, On anisotropic black branes with Lifshitz scaling, Phys. Lett. B 759 (2016) 410 [arXiv:1509.05229] [INSPIRE].
- [11] D. Roychowdhury, Holography for anisotropic branes with hyperscaling violation, JHEP 01 (2016) 105 [arXiv:1511.06842] [INSPIRE].
- [12] V. Jahnke and A.S. Misobuchi, Probing strongly coupled anisotropic plasmas from higher curvature gravity, Eur. Phys. J. C 76 (2016) 309 [arXiv:1510.03774] [INSPIRE].
- [13] E. Banks, Phase transitions of an anisotropic N = 4 super Yang-Mills plasma via holography, JHEP 07 (2016) 085 [arXiv:1604.03552] [INSPIRE].
- [14] D. Ávila, D. Fernández, L. Patiño and D. Trancanelli, Thermodynamics of anisotropic branes, JHEP 11 (2016) 132 [arXiv:1609.02167] [INSPIRE].
- [15] A. Donos, J.P. Gauntlett and O. Sosa-Rodriguez, Anisotropic plasmas from axion and dilaton deformations, JHEP 11 (2016) 002 [arXiv:1608.02970] [INSPIRE].
- [16] D. Giataganas, U. Gürsoy and J.F. Pedraza, Strongly-coupled anisotropic gauge theories and holography, Phys. Rev. Lett. 121 (2018) 121601 [arXiv:1708.05691] [INSPIRE].
- [17] G. Itsios, N. Jokela, J. Järvelä and A.V. Ramallo, Low-energy modes in anisotropic holographic fluids, Nucl. Phys. B 940 (2019) 264 [arXiv:1808.07035] [INSPIRE].
- [18] I. Aref'eva and K. Rannu, Holographic anisotropic background with confinement-deconfinement phase transition, JHEP 05 (2018) 206 [arXiv:1802.05652]
 [INSPIRE].
- [19] P. Liu, C. Niu and J.-P. Wu, The effect of anisotropy on holographic entanglement entropy and mutual information, Phys. Lett. B 796 (2019) 155 [arXiv:1905.06808] [INSPIRE].
- [20] G.A. Inkof et al., Quantum critical scaling and holographic bound for transport coefficients near Lifshitz points, arXiv: 1907.05744 [INSPIRE].
- [21] A. Karch and A. O'Bannon, *Metallic AdS/CFT*, *JHEP* 09 (2007) 024 [arXiv:0705.3870]
 [INSPIRE].
- [22] T. Albash, V.G. Filev, C.V. Johnson and A. Kundu, Finite temperature large N gauge theory with quarks in an external magnetic field, JHEP 07 (2008) 080 [arXiv:0709.1547] [INSPIRE].
- [23] T. Albash, V.G. Filev, C.V. Johnson and A. Kundu, Quarks in an external electric field in finite temperature large N gauge theory, JHEP 08 (2008) 092 [arXiv:0709.1554] [INSPIRE].
- [24] J. Erdmenger, R. Meyer and J.P. Shock, AdS/CFT with flavour in electric and magnetic Kalb-Ramond fields, JHEP 12 (2007) 091 [arXiv:0709.1551] [INSPIRE].
- [25] E. D'Hoker and P. Kraus, Magnetic brane solutions in AdS, JHEP 10 (2009) 088 [arXiv:0908.3875] [INSPIRE].
- [26] E. D'Hoker and P. Kraus, Charged magnetic brane solutions in AdS₅ and the fate of the third law of thermodynamics, JHEP 03 (2010) 095 [arXiv:0911.4518] [INSPIRE].
- [27] K. Jensen, A. Karch and E.G. Thompson, A holographic quantum critical point at finite magnetic field and finite density, JHEP 05 (2010) 015 [arXiv:1002.2447] [INSPIRE].
- [28] N. Evans, A. Gebauer, K.-Y. Kim and M. Magou, Phase diagram of the D3/D5 system in a magnetic field and a BKT transition, Phys. Lett. B 698 (2011) 91 [arXiv:1003.2694]
 [INSPIRE].
- [29] E. D'Hoker and P. Kraus, Holographic metamagnetism, quantum criticality and crossover behavior, JHEP 05 (2010) 083 [arXiv:1003.1302] [INSPIRE].

- [30] K.-Y. Kim, B. Sahoo and H.-U. Yee, *Holographic chiral magnetic spiral*, *JHEP* **10** (2010) 005 [arXiv:1007.1985] [INSPIRE].
- [31] C. Hoyos, T. Nishioka and A. O'Bannon, A chiral magnetic effect from AdS/CFT with flavor, JHEP 10 (2011) 084 [arXiv:1106.4030] [INSPIRE].
- [32] M. Ammon, V.G. Filev, J. Tarrio and D. Zoakos, D3/D7 quark-gluon plasma with magnetically induced anisotropy, JHEP 09 (2012) 039 [arXiv:1207.1047] [INSPIRE].
- [33] U. Gürsoy, M. Järvinen, G. Nijs and J.F. Pedraza, Inverse anisotropic catalysis in holographic QCD, JHEP 04 (2019) 071 [arXiv:1811.11724] [INSPIRE].
- [34] N. Evans, K.-Y. Kim, J.P. Shock and J.P. Shock, Chiral phase transitions and quantum critical points of the D3/D7(D5) system with mutually perpendicular E and B fields at finite temperature and density, JHEP 09 (2011) 021 [arXiv:1107.5053] [INSPIRE].
- [35] D.E. Kharzeev and H.-U. Yee, Chiral helix in AdS/CFT with flavor, Phys. Rev. D 84 (2011) 125011 [arXiv:1109.0533] [INSPIRE].
- [36] A. Donos, J.P. Gauntlett and C. Pantelidou, Magnetic and electric AdS solutions in stringand M-theory, Class. Quant. Grav. 29 (2012) 194006 [arXiv:1112.4195] [INSPIRE].
- [37] N. Jokela and A.V. Ramallo, Universal properties of cold holographic matter, Phys. Rev. D 92 (2015) 026004 [arXiv:1503.04327] [INSPIRE].
- [38] G. Itsios, N. Jokela and A.V. Ramallo, Collective excitations of massive flavor branes, Nucl. Phys. B 909 (2016) 677 [arXiv:1602.06106] [INSPIRE].
- [39] S.S. Gubser and S.S. Pufu, The gravity dual of a p-wave superconductor, JHEP 11 (2008) 033 [arXiv:0805.2960] [INSPIRE].
- [40] M. Ammon, J. Erdmenger, M. Kaminski and P. Kerner, Superconductivity from gauge/gravity duality with flavor, Phys. Lett. B 680 (2009) 516 [arXiv:0810.2316] [INSPIRE].
- [41] P. Basu, J. He, A. Mukherjee and H.-H. Shieh, Superconductivity from D3/D7: holographic pion superfluid, JHEP 11 (2009) 070 [arXiv:0810.3970] [INSPIRE].
- [42] N. Iizuka et al., Bianchi attractors: a classification of extremal black brane geometries, JHEP 07 (2012) 193 [arXiv:1201.4861] [INSPIRE].
- [43] A. Donos and J.P. Gauntlett, Helical superconducting black holes, Phys. Rev. Lett. 108 (2012) 211601 [arXiv:1203.0533] [INSPIRE].
- [44] N. Iizuka and K. Maeda, Study of Anisotropic Black Branes in Asymptotically anti-de Sitter, JHEP 07 (2012) 129 [arXiv:1204.3008] [INSPIRE].
- [45] C. Hoyos, D. Rodríguez Fernández, N. Jokela and A. Vuorinen, Holographic quark matter and neutron stars, Phys. Rev. Lett. 117 (2016) 032501 [arXiv:1603.02943] [INSPIRE].
- [46] E. Annala et al., Holographic compact stars meet gravitational wave constraints, JHEP 12 (2018) 078 [arXiv:1711.06244] [INSPIRE].
- [47] N. Jokela, M. Järvinen and J. Remes, Holographic QCD in the Veneziano limit and neutron stars, JHEP 03 (2019) 041 [arXiv:1809.07770] [INSPIRE].
- [48] T. Ishii, M. Järvinen and G. Nijs, Cool baryon and quark matter in holographic QCD, JHEP 07 (2019) 003 [arXiv:1903.06169] [INSPIRE].
- [49] P.M. Chesler, N. Jokela, A. Loeb and A. Vuorinen, Finite-temperature equations of state for neutron star mergers, Phys. Rev. D 100 (2019) 066027 [arXiv:1906.08440] [INSPIRE].
- [50] K. Zhang, T. Hirayama, L.-W. Luo and F.-L. Lin, Compact star of holographic nuclear matter and GW170817, Phys. Lett. B 801 (2020) 135176 [arXiv:1902.08477] [INSPIRE].

- [51] C. Ecker, M. Järvinen, G. Nijs and W. van der Schee, Gravitational waves from holographic neutron star mergers, arXiv:1908.03213 [INSPIRE].
- [52] K. Bitaghsir Fadafan, J. Cruz Rojas and N. Evans, Deconfined, massive quark phase at high density and compact stars, arXiv:1911.12705 [INSPIRE].
- [53] E. Fradkin et al., Nematic Fermi fluids in condensed matter physics, Annu. Rev. Cond. Matt. Phys. 1 (2010) 153 [arXiv:0910.4166].
- [54] J.M. Penin, A.V. Ramallo and D. Zoakos, Anisotropic D3-D5 black holes with unquenched flavors, JHEP 02 (2018) 139 [arXiv:1710.00548] [INSPIRE].
- [55] N. Jokela, J.M. Penín, A.V. Ramallo and D. Zoakos, Gravity dual of a multilayer system, JHEP 03 (2019) 064 [arXiv:1901.02020] [INSPIRE].
- [56] U. Gran, N. Jokela, D. Musso, A.V. Ramallo and M. Tornsö, *Holographic fundamental matter in multilayered media*, JHEP 12 (2019) 038 [arXiv:1909.01864] [INSPIRE].
- [57] A. Donos, J.P. Gauntlett, C. Rosen and O. Sosa-Rodriguez, Boomerang RG flows in M-theory with intermediate scaling, JHEP 07 (2017) 128 [arXiv:1705.03000] [INSPIRE].
- [58] A. Donos, J.P. Gauntlett, C. Rosen and O. Sosa-Rodriguez, *Boomerang RG flows with* intermediate conformal invariance, *JHEP* 04 (2018) 017 [arXiv:1712.08017] [INSPIRE].
- [59] D.Z. Freedman, S.S. Gubser, K. Pilch and N.P. Warner, Renormalization group flows from holography supersymmetry and a c theorem, Adv. Theor. Math. Phys. 3 (1999) 363
 [hep-th/9904017] [INSPIRE].
- [60] A.B. Zamolodchikov, Irreversibility of the flux of the renormalization group in a 2D field theory, JETP Lett. 43 (1986) 730 [INSPIRE].
- [61] H. Casini and M. Huerta, A finite entanglement entropy and the c-theorem, Phys. Lett. B 600 (2004) 142 [hep-th/0405111] [INSPIRE].
- [62] R.C. Myers and A. Sinha, Seeing a c-theorem with holography, Phys. Rev. D 82 (2010) 046006 [arXiv:1006.1263] [INSPIRE].
- [63] R.C. Myers and A. Sinha, Holographic c-theorems in arbitrary dimensions, JHEP 01 (2011) 125 [arXiv:1011.5819] [INSPIRE].
- [64] Z. Komargodski and A. Schwimmer, On renormalization group flows in four dimensions, JHEP 12 (2011) 099 [arXiv:1107.3987] [INSPIRE].
- [65] H. Casini and M. Huerta, On the RG running of the entanglement entropy of a circle, Phys. Rev. D 85 (2012) 125016 [arXiv:1202.5650] [INSPIRE].
- [66] E. Conde, J. Gaillard, C. Núñez, M. Piai and A.V. Ramallo, Towards the string dual of tumbling and cascading gauge theories, Phys. Lett. B 709 (2012) 385 [arXiv:1112.3346] [INSPIRE].
- [67] E. Conde et al., A tale of two cascades: Higgsing and Seiberg-duality cascades from type IIB string theory, JHEP 02 (2012) 145 [arXiv:1112.3350] [INSPIRE].
- [68] A. Donos and J.P. Gauntlett, Flowing from AdS_5 to AdS_3 with $T^{1,1}$, JHEP 08 (2014) 006 [arXiv:1404.7133] [INSPIRE].
- [69] J.P. Gauntlett and C. Rosen, Susy Q and spatially modulated deformations of ABJM theory, JHEP 10 (2018) 066 [arXiv:1808.02488] [INSPIRE].
- [70] I. Arav, J.P. Gauntlett, M. Roberts and C. Rosen, Spatially modulated and supersymmetric deformations of ABJM theory, JHEP 04 (2019) 099 [arXiv:1812.11159] [INSPIRE].

- [71] C. Núñez, A. Paredes and A.V. Ramallo, Unquenched flavor in the gauge/gravity correspondence, Adv. High Energy Phys. 2010 (2010) 196714 [arXiv:1002.1088] [INSPIRE].
- [72] E. Conde et al., D3-D5 theories with unquenched flavors, Nucl. Phys. B 914 (2017) 599
 [arXiv:1607.04998] [INSPIRE].
- [73] O. DeWolfe, D.Z. Freedman and H. Ooguri, Holography and defect conformal field theories, Phys. Rev. D 66 (2002) 025009 [hep-th/0111135] [INSPIRE].
- [74] S.S. Gubser, S.S. Pufu and F.D. Rocha, Quantum critical superconductors in string theory and M-theory, Phys. Lett. B 683 (2010) 201 [arXiv:0908.0011] [INSPIRE].
- [75] J.T. Liu and Z. Zhao, Holographic Lifshitz flows and the null energy condition, arXiv:1206.1047 [INSPIRE].
- [76] S. Cremonini and X. Dong, Constraints on renormalization group flows from holographic entanglement entropy, Phys. Rev. D 89 (2014) 065041 [arXiv:1311.3307] [INSPIRE].
- [77] Y. Bea et al., Compactifications of the Klebanov-Witten CFT and new AdS₃ backgrounds, JHEP 05 (2015) 062 [arXiv:1503.07527] [INSPIRE].
- [78] C.-S. Chu and D. Giataganas, c-theorem for anisotropic RG flows from holographic entanglement entropy, Phys. Rev. D 101 (2020) 046007 [arXiv:1906.09620] [INSPIRE].
- [79] M. Ghasemi and S. Parvizi, Constraints on anisotropic RG flows from holographic entanglement entropy, arXiv:1907.01546 [INSPIRE].
- [80] S. Ryu and T. Takayanagi, Holographic derivation of entanglement entropy from AdS/CFT, Phys. Rev. Lett. 96 (2006) 181602 [hep-th/0603001] [INSPIRE].
- [81] S. Ryu and T. Takayanagi, Aspects of holographic entanglement entropy, JHEP 08 (2006) 045 [hep-th/0605073] [INSPIRE].
- [82] P.A.R. Jones and M. Taylor, Entanglement entropy in top-down models, JHEP 08 (2016) 158 [arXiv:1602.04825] [INSPIRE].
- [83] V. Sahakian, Holography, a covariant c function and the geometry of the renormalization group, Phys. Rev. D 62 (2000) 126011 [hep-th/9910099] [INSPIRE].
- [84] R. Bousso, A Covariant entropy conjecture, JHEP 07 (1999) 004 [hep-th/9905177]
 [INSPIRE].
- [85] E. Alvarez and C. Gomez, Geometric holography, the renormalization group and the c theorem, Nucl. Phys. B 541 (1999) 441 [hep-th/9807226] [INSPIRE].
- [86] Y. Bea, E. Conde, N. Jokela and A.V. Ramallo, Unquenched massive flavors and flows in Chern-Simons matter theories, JHEP 12 (2013) 033 [arXiv:1309.4453] [INSPIRE].
- [87] V. Balasubramanian, N. Jokela, A. Pönni and A.V. Ramallo, Information flows in strongly coupled ABJM theory, JHEP 01 (2019) 232 [arXiv:1811.09500] [INSPIRE].
- [88] N. Jokela and A. Pönni, Notes on entanglement wedge cross sections, JHEP 07 (2019) 087 [arXiv:1904.09582] [INSPIRE].
- [89] A.G. Grushin, Consequences of a condensed matter realization of Lorentz violating QED in Weyl semi-metals, Phys. Rev. D 86 (2012) 045001 [arXiv:1205.3722] [INSPIRE].
- [90] F. Benini et al., Unquenched flavors in the Klebanov-Witten model, JHEP 02 (2007) 090 [hep-th/0612118] [INSPIRE].
- [91] F. Benini et al., Backreacting flavors in the Klebanov-Strassler background, JHEP 09 (2007) 109 [arXiv:0706.1238] [INSPIRE].