

# **RESEARCH PAPER**



# **Open Access**



Potential soil methane oxidation in naturally regenerated oak-dominated temperate deciduous forest stands responds to soil water status regardless of their age—an intact core incubation study

Nicolas Bras<sup>1</sup>, Caroline Plain<sup>1\*</sup> and Daniel Epron<sup>1,2</sup>

# Abstract

*Key message*: Potential  $CH_4$  oxidation in the top soil layer increased with decreasing soil water content in spring but was inhibited during severe summer drought in naturally-regenerated oak-dominated temperate deciduous forest stands regardless of their age. No direct effect of mineral nitrogen on soil  $CH_4$  oxidation was found. Soil  $CH_4$  oxidation in temperate forests could be reduced by extreme climatic events.

**Context:** The oxidation of atmospheric methane (CH<sub>4</sub>) by methanotrophic bacteria in forest soils is an important but overlooked ecosystem service.

**Aim:** Our objective was to determine which factors drive variations in soil CH<sub>4</sub> oxidation in oak-dominated temperate deciduous forest stands of different ages.

**Methods:** Soil samples were collected in 16 stands aged 20 to 143 years in periods of high and low soil water content (SWC). The potential rate of soil  $CH_4$  oxidation was measured by incubating the first five centimetres of intact soil cores at 20 °C.

**Results:** SWC was the main driver accounting for variations in  $CH_4$  oxidation. In spring, a two-fold reduction in SWC greatly increased  $CH_4$  oxidation. But when the soil was dry in late summer, a further reduction in SWC led to a decrease in  $CH_4$  oxidation in the top soil layer. No direct effect of mineral nitrogen on soil  $CH_4$  oxidation was found.

**Conclusions:** With regard to soil  $CH_4$  oxidation, naturally regenerated forest stands contribute equally to climate change mitigation regardless of their age. Considering future climate scenarios for Europe, soil  $CH_4$  sink in temperate forests could be reduced, due to both an increase in the number of flooding episodes in spring and drier summers.

**Keywords:** Methane oxidation, Naturally regenerated forest, Air-filled porosity, Mineral nitrogen, Water stress, Chronosequence

Handling Editor: Alexia Stokes

\*Correspondence: caroline.plain@univ-lorraine.fr

<sup>1</sup> Université de Lorraine, AgroParisTech, INRAE, UMR Silva, F-54000 Nancy, France

Full list of author information is available at the end of the article



# 1 Introduction

The atmospheric concentration of methane (CH<sub>4</sub>), which is the second most important greenhouse gas contributing to global warming, has increased from 0.75 ppmv to 1.85 ppmv in the past 200 years (Saunois et al. 2020; IPCC 2021). The main CH<sub>4</sub> sinks are dependent on

© The Author(s) 2022. **Open Access** This article is licensed under a Creative Commons Attribution 4.0 International License, which permits use, sharing, adaptation, distribution and reproduction in any medium or format, as long as you give appropriate credit to the original author(s) and the source, provide a link to the Creative Commons licence, and indicate if changes were made. The images or other third party material in this article are included in the article's Creative Commons licence, unless indicated otherwise in a credit line to the material. If material is not included in the article's Creative Commons licence and your intended use is not permitted by statutory regulation or exceeds the permitted use, you will need to obtain permission directly from the copyright holder. To view a copy of this licence, visit http://creativecommons.org/licenses/by/4.0/.

oxidation with hydroxyl radicals in the troposphere and biological oxidation in the soil by  $CH_4$ -oxidising bacteria (Wuebbles 2002). Among the different types of land uses, forest soils show the greatest  $CH_4$  oxidation rate at 4.2 kg  $CH_4$  ha<sup>-1</sup> year<sup>-1</sup> while the oxidation rate of other types of soils is about 1.6 kg  $CH_4$  ha<sup>-1</sup> year<sup>-1</sup> (Dutaur and Verchot 2007).

One of the factors that has the greatest impact on CH<sub>4</sub> oxidation is the soil's air-filled porosity, in other words, the open space between soil particles that is filled with air (Epron et al. 2016; Fest et al. 2017). The air-filled porosity depends on both bulk density (BD) and volumetric soil water content (SWC). The diffusion of gases, including  $CH_4$  and dioxygen (O<sub>2</sub>), from the atmosphere into the soil increases with decreasing SWC (Smith et al. 2003), which stimulates CH4 oxidation. On the other hand, high SWC, resulting in low diffusion of gases into the soil, leads to lower methanotrophic activity and can even cause anaerobic conditions that favour the production of  $CH_4$  by methanogenic archaea (Veldkamp et al. 2013). A seasonal variation in CH<sub>4</sub> oxidation has been observed in several European forests, with higher oxidation in summer and early fall when soils are drier than in winter and earlier spring when SWC is high (Guckland et al. 2009; Epron et al. 2016).

Mineral nitrogen (N) affects CH4 oxidation, either inhibiting or stimulating it depending on the form of the nitrogen and its concentrations, and on the methanotroph community (Carlsen et al. 1991; Hütsch 1998; Saari et al. 2004; Bodelier and Laanbroek 2004; Alam and Jia 2012). Some methanotrophic bacteria switch to ammonia oxidation when ammonia concentrations in the soil are high because ammonia acts as a competitive inhibitor of  $CH_{4}$ monooxygenases (O'Neill and Wilkinson 1977). Nitrite and nitrate can also inhibit CH4 oxidation by methanotrophic bacteria (Seghers et al. 2003; Mochizuki et al. 2012). However, mineral N can also stimulate methanotroph activity when nitrogen is a limiting factor for microbial growth (Bodelier and Laanbroek 2004). In forests, the rate of CH<sub>4</sub> oxidation was found to increase with the amount of available nitrogen (Goldman et al. 1995) and when low amounts of nitrogen fertilisers were added (Rigler and Zechmeister-Boltenstern 1999; Veldkamp et al. 2013; Martinson et al. 2021).

Mineral N and SWC vary seasonally and can also change over time with the aging of forest stands. Indeed, mineral N is thought to increase with stand age due to cumulative atmospheric N deposition, increased N mineralisation and the decreased N requirements of trees (Hansen et al. 2007; Christiansen and Gundersen 2011; Rahman et al. 2017). Higher porosity in older stands compared to young stands at least partly explained higher  $CH_4$  oxidation in some previous studies (Peichl et al.

2010; Christiansen and Gundersen 2011; Bárcena et al. 2014; Zeng et al. 2014). An increase in soil organic matter over time after afforestation usually results in an increase in soil porosity (Boivin et al. 2009). Moreover, decompaction resulting from root growth may also increase soil porosity (Bodner et al. 2014). Older stands may also have higher evapotranspiration, which would result in lower SWC, therefore improving gas diffusion (Farley et al. 2005; Hiltbrunner et al. 2012). However, it is not certain that SWC decreases as forest stands age because lower evapotranspiration in older stands than in young stands may be due to lower tree densities resulting in a lower leaf area index. Furthermore, greater tree height may result in lower stomatal conductance (Alsheimer et al. 1998; Delzon and Loustau 2005). A few studies have found an increase in CH4 uptake measured in situ with the aging of forest stands linked to a decrease in SWC while others did not find any effect of stand age on CH<sub>4</sub> oxidation related to SWC (Peichl et al. 2010; Christiansen and Gundersen 2011; Hiltbrunner et al. 2012; Fest et al. 2015). However, most previous studies on the effect of stand age on CH<sub>4</sub> oxidation were conducted on afforested chronosequence established on abandoned agricultural lands, not on naturally regenerated forest stands.

Our objective in this study was to determine the influence of soil bulk density, water content and mineral N on spatial and temporal variations in soil  $CH_4$  oxidation in a 470-ha oak-dominated temperate deciduous forest. We measured the potential rate of  $CH_4$  oxidation in the top soil layer, SWC, BD and mineral N concentrations on intact soil cores collected in 16 neighbouring stands of sessile oak, aged 20 to 143 years. We hypothesised that (1) variations in  $CH_4$  oxidation would be related to differences within and among-stand in SWC, BD and mineral N content, as well as their seasonal variations and (2)  $CH_4$  oxidation would increase with stand age, reflecting changes in SWC, BD and mineral N content over time.

### 2 Materials and methods

## 2.1 Description of the site and the stands

The study was conducted in the state forest of Champenoux (48°43′ N, 6°21′ E, mean elevation 260 m, 470 ha) in the northeast of France. The soils are neoluvisols on a carbonated clay horizon covered by rather deep loam (Bréda et al. 1993). The climate is semi-continental. Annual mean temperature for the past 30 years is 11 °C and annual average precipitation 808 mm based on data from the nearest weather station (Essey-les-Nancy, 12 km, Météo-France 2020).

Sixteen forest stands dominated by sessile oak (*Quercus petraea* (Matt.) Liebl.) were selected (Table 1). Thirteen of these stands, previously included in a chronosequence study (Genet et al. 2010), were between 40 and 143 years

**Table 1** Characteristics of the 16 selected stands in an oakdominated naturally regenerated forest

Stand ID	Age (year)	Basal area (m <sup>2</sup> ha <sup>-1</sup> )	Density (trees ha <sup>-1</sup> )	Sampling campaign
1	20	12.2	19367	3
2	26	20.4	7167	3
3	26	29.2	11875	3
4	40	25.7	2742	1, 2, 3
5	50	35.2	2033	1, 2, 3
6	50	27.5	3917	1, 2, 3
7	60	27.9	2392	1, 2, 3
8	60	35.6	2925	1, 2, 3
9	86	29.4	858	1, 2
10	89	31.1	892	1, 2
11	89	43.7	1058	1, 2
12	128	27.5	858	1, 2
13	129	23.5	608	1, 2
14	129	25.2	942	1, 2
15	139	24.5	550	1, 2
16	143	26.4	933	1, 2

The numerical digits in the last column refer to the sampling campaigns where the stand was included: *1* September 17–October 9, 2018, *2* March 25–April 13, 2019, *3* August 27–September 5, 2019

old; they were studied in fall 2018 and spring 2019. In summer 2019, five of the previous stands were resampled (age 40–60 years) and three younger stands (20 to 26 years old) were added to ensure that the absence of age effect on  $CH_4$  oxidation observed in older stands (see the Section 3), was also verified for younger stands. Special care was taken to minimise variations in soil type and topography. All the stands were even-aged and naturally regenerated. In each stand, a 1200-m<sup>2</sup> plot was established and the girth at breast height of all the trees in the plot with a girth of more than 10 cm was measured to calculate stand basal area.

### 2.2 Soil sampling

Soil samples were collected during three campaigns: in early fall 2018 (September 17–October 9) and late summer 2019 (August 27–September 5) during periods of low SWC; and in early spring 2019 (March 25–April 13) during a period of high SWC. In fall 2018 and spring 2019, samples were collected in the oldest 13 of the 16 stands while in summer 2019 samples were collected in the eight youngest stands. Five stands were therefore sampled during the three sampling campaigns.

In each 1200-m<sup>2</sup> plot, a  $30 \times 40$  m-grid was installed, then subdivided into 12 squares ( $10 \times 10$  m). After removal of the fresh litter, metal cylinders (8 cm in diameter) were used to take soil samples (0–5 cm deep) within each square. Two or three samples in each stand were collected every two or three days over a 14-day period so that sampling day would not be a confounding factor for the stand.

# 2.3 Potential rates of CH<sub>4</sub> oxidation and CO<sub>2</sub> production in the top soil layer

Twelve cylinders each containing a soil sample were mounted with two plastic lids, leaving a headspace over the soil sample which, together with the tubing and the analyser cell, occupied a volume of 0.84 L. The 12 cylinders were connected to an off-axis integrated cavity output spectroscopy gas analyser (GGA-24EP, Los Gatos Research, Mountain View, CA, USA) that measured the methane, carbon dioxide and water vapour concentrations in the headspace atmosphere. The incubation of the intact cores was done in a climatic chamber (Memmert, IPP260) where the temperature was kept at 20 °C during the measurements. The gas concentrations in the cylinder headspace were measured for 1 to 2 h, recorded every 5 s and stored on a datalogger (CR1000, Campbell Scientific Inc., Logan, UT, USA). After the measurement of one cylinder was completed, the system was purged and two gases with known concentrations of CH<sub>4</sub> (5 and 0 ppm) and  $CO_2$  (600 and 0 ppm) were flushed through the analyser for 2 min to calibrate the system before measuring the next cylinder. Solenoid valves (LVM10R1-6B-1-Q, SMC, Tokyo, Japan) controlled with relay controllers (SDM-CD16AC, Campbell Scientific Inc.) connected to the data-logger were used to switch measurements from one cylinder to the next.

Potential rates of  $CH_4$  oxidation (in nmol m<sup>-2</sup> s<sup>-1</sup>) and  $CO_2$  production (in µmol m<sup>-2</sup> s<sup>-1</sup>) were calculated from the slopes of the variations in concentrations over time, after discarding the first 360 s required to fully equilibrate the system. For  $CO_2$ , the slope of a linear function was calculated based on the next 240 s of measurements. We preferred a linear function for  $CO_2$  over a short time period because  $CO_2$  diffusion became limited when the concentrations in the cylinder headspace increased. For  $CH_4$ , the initial slope was determined by fitting an exponential function on all the remaining data. We chose an exponential function for  $CH_4$  because oxidation was expected to decrease along with  $CH_4$  concentration in the cylinder headspace due to  $CH_4$  limitation.

# 2.4 Soil mineral nitrogen, water content, and bulk density

The weight of the cylinder with the soil core inside was measured before and after the incubation, and the fresh weight of the soil core was calculated as the difference in mass between the full cylinder and the empty cylinder. After incubation, the samples were sieved through a 2-mm mesh and stored at 4 °C before further analyses. Soil mineral N concentrations were measured on a 20-g subsample of sieved soil. The soil was suspended in 0.1 L of potassium chloride solution (1 M), agitated for one hour in a rotary shaker and filtered through Whatman filter papers. The filtrate was stored at 4 °C for 2 weeks at the most before being analysed with a spectrometric continuous flow analyser (San<sup>++</sup>, Skalar, 4823 AA Breda, The Netherlands). Two different wavelengths (540 and 660 nm) were used to measure respectively ammonium (NH<sub>4</sub><sup>+</sup>) and nitrite (NO<sub>2</sub><sup>-</sup>) + nitrate (NO<sub>3</sub><sup>-</sup>) nitrogen mass concentrations in the solution. Total mineral N was calculated as the sum of NH<sub>4</sub><sup>+</sup> and NO<sub>2</sub><sup>-</sup> + NO<sub>3</sub><sup>-</sup>.

To calculate SWC and BD, a 20-g subsample of the fine soil fraction was oven-dried at 105  $^{\circ}$ C for 24 h immediately following sieving, weighed and used to estimate the dry mass of the soil cores, knowing their total fresh mass and the subsample gravimetric water content.

In summer 2019 only, N mineralisation and net nitrification were measured by incubating at 20 °C the remaining sieved soil for 6 weeks during which SWC was kept constant.  $NH_4^+$  and  $NO_2^- + NO_3^-$  concentrations at the end of the incubation period were measured as described above. Net N mineralisation was calculated as the difference between the final mineral N content at the end of the incubation period and the initial mineral N content at the beginning of the incubation period divided by the incubation time. Net nitrification was calculated likewise using  $NO_2^- + NO_3^-$  nitrogen mass instead of mineral N.

## 2.5 Statistics

Statistical analyses were performed with the R statistical software version 3.6.1 (R Core Team 2019). We performed one-way ANOVA to test the influence of forest stand on CH<sub>4</sub> oxidation, SWC, BD, soil mineral nitrogen and CO<sub>2</sub> production in fall 2018, spring 2019 and summer 2019, with 12 replicates per stands. We used linear mixed-effect models ('ImerTest' package, Kuznetsova et al. 2017), with stands as random effect, to estimate the effect of the season (fixed effect) on the same variables than above, using data of 13 stands (stand ID 4-16) to compare fall 2018 and spring 2019, and data of five stands (stand ID 4-8) to compare the three sampling dates. In the latter case, contrasts were used to test for seasonal differences when the overall model was significant (p < 0.05).

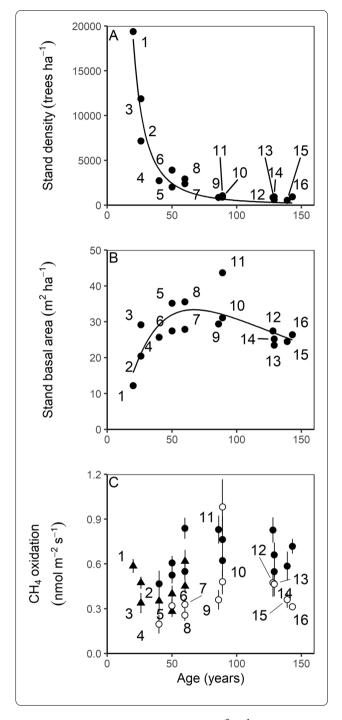
At the stand scale, we used non-linear models to study the relationship between stand age and either tree density or stand basal area. We used linear models to test the influence of stand age and stand basal area on  $CH_4$  oxidation, SWC, mineral N concentration,  $CO_2$  production, and BD separately for each sampling dates. We tested the combination of the two factors with or without interaction, and each factor independently, and selected the model for which all effects were significant. If more than one model would have met this requirement, we would have selected the one with the lowest Akaike's Information Criterion (AIC). Linear regressions between  $CH_4$  oxidation and the other variables were tested for each sampling date and are shown when the model was significant (p < 0.05). We fitted an exponential function on the relationship between SWC and nitrification.

At the sample scale, we used structural equation models (SEM) to analyse causal pathways through which soil water content and soil mineral nitrogen have direct effects on CH<sub>4</sub> oxidation and CO<sub>2</sub> production, and the covariation of these two processes at each sampling campaign. The initial model also included soil bulk density, but it was not included in the final model due to the lack of significant standardised path coefficients at all dates. SEM analyses were conducted using the R package "Lavaan" (Rosseel 2012). Models were retained if the  $\chi^2$ values of the fits were not significantly different from 0 (p> 0.05), the comparative fit index (cfi) were close to 1, and the root mean square error of approximation (rmsea) and the standardised root mean square residual (srmr) were both close to 0 (Kline 2016).

# **3 Results**

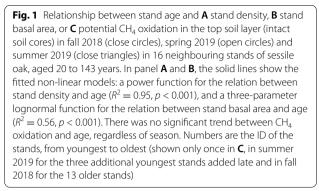
Stand density decreased sharply with increasing stand age, especially in young stands up to 60 years of age, from 19,367 trees  $ha^{-1}$  to 550 trees  $ha^{-1}$  (Table 1, Fig. 1A). Stand basal area (BA) increased with stand age in young stands, from 12.2 m<sup>2</sup> ha<sup>-1</sup> to a maximum of 43.7 m<sup>2</sup> ha<sup>-1</sup> and tended to decrease with age in older stands (Table 1, Fig. 1B). Stand 11 exhibited noticeable high BA.

Potential CH4 oxidation, SWC, mineral N concentrations, and CO<sub>2</sub> production in the top soil layer differed significantly from season to season while BD did not (Fig. 2). Higher  $CH_4$  oxidation and lower SWC were measured in fall 2018 (respectively 0.66 nmol  $m^{-2} s^{-1}$ and 0.17  $m^3 m^{-3}$  on average) than in spring 2019 (respectively 0.41 nmol m<sup>-2</sup> s<sup>-1</sup> and 0.36 m<sup>3</sup> m<sup>-3</sup> on average; p < p0.001 for both differences) for the 13 stands aged from 40 to 143 years. When considering the five stands that were sampled at the three dates (aged from 40 to 60 years), the potential CH<sub>4</sub> oxidation in the top soil layer was lower in summer 2019 than in fall 2018 (respectively 0.42 nmol  $m^{-2} s^{-1}$  and 0.60 nmol  $m^{-2} s^{-1}$  on average, p < 0.001), while SWC was lower in summer 2019 than in fall 2018 (respectively 0.14 m<sup>3</sup> m<sup>-3</sup> and 0.17 m<sup>3</sup> m<sup>-3</sup> on average, p < 0.001). For the 13 stands 40 to 143 years old, mineral N was higher in spring 2019 (21 mg N kg<sup>-1</sup> of dry soil) than in fall 2018 (12 mg N kg<sup>-1</sup> of dry soil). However, in the five stands aged from 40 to 60 years, no significant differences in mineral N content were observed between fall 2018 and summer 2019. Ammonium represented on average 89% of the mineral N in our soils (data not shown). CO<sub>2</sub> production was higher in spring 2019 than



in fall 2018 (respectively 8.4 µmol m<sup>-2</sup> s<sup>-1</sup> and 2.7 µmol m<sup>-2</sup> s<sup>-1</sup> on average in 13 stands, p < 0.001), and lower in summer 2019 than in fall 2018 (respectively 0.5 µmol m<sup>-2</sup> s<sup>-1</sup> and 3.1 µmol m<sup>-2</sup> s<sup>-1</sup> on average in 5 stands, p < 0.001).

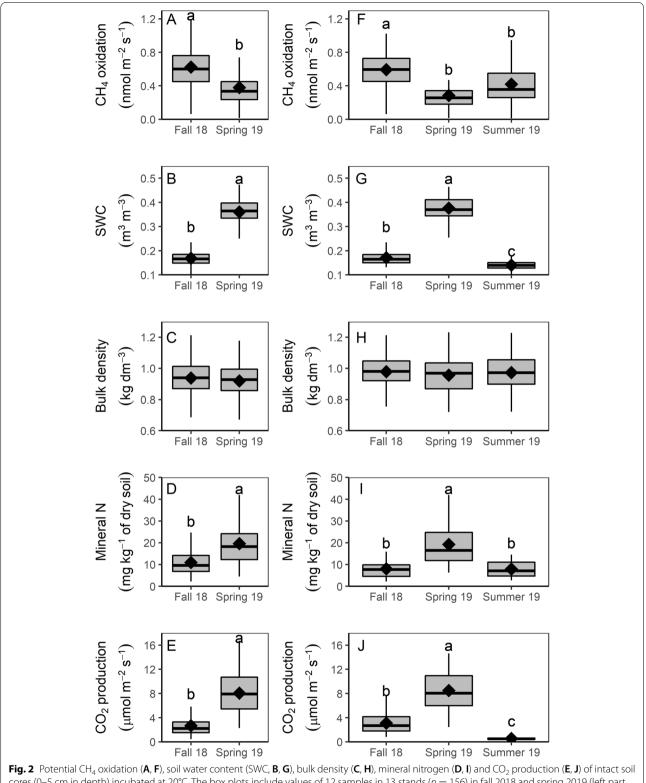
Bulk density varied among stands from 0.8 kg dm<sup>-3</sup> to 1.05 kg dm<sup>-3</sup>, but with no trend related to stand age or stand basal area (data not shown). A significant effect of stand on potential CH<sub>4</sub> oxidation and SWC was

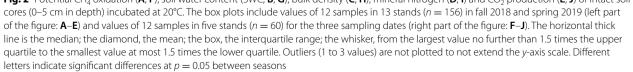


observed at the three sampling dates (Table 2). In spring 2019, average stand CH<sub>4</sub> oxidation in the top soil layer ranged from 0.20 to 0.98 nmol  $m^{-2} s^{-1}$  and was positively related to both stand age and basal area (Table 3) but not to stand age alone (Fig. 1C). A similar trend, yet not significant (p < 0.1) was also observed in fall 2018, with a range of average  $CH_4$  oxidation in the top soil layer between 0.47 and 0.84 nmol  $m^{-2} s^{-1}$ , but not in the dry summer 2019 (range 0.28 to 0.62 nmol  $m^{-2} s^{-1}$ ). SWC was negatively related to stand basal area at all dates, although it was only a trend (p < 0.1) in fall 2018 and summer 2019 (Table 3). Therefore, a significant negative relationship between mean CH<sub>4</sub> oxidation and SWC in the top soil layer was observed in spring (Fig. 3A,  $R^2 =$ 0.82, p < 0.001). It should be noticed that the relationship was strongly influenced by stand 11, which exhibited high rates of CH<sub>4</sub> oxidation and low SWC, probably related to its high stand basal area mentioned above. Nevertheless, the relationship remained significant even with the removal of stand 11 ( $R^2 = 0.49$ , p = 0.011, not shown).

Soil mineral N differed among stands in fall 2018 and summer 2019, but not in spring (Table 2), with noticeable high concentration in stand 11 in fall 2018 and stand 5 in summer 2019. Soil mineral N was positively related to both stand age and basal area in fall 2018 (Table 3) but not at the other seasons. Between-stand variations in potential CH<sub>4</sub> oxidation in the top soil layer was significantly related to soil mineral N in summer 2019 (Fig. 3B,  $R^2 = 0.55$ , p = 0.036). However, the negative relation was strongly influenced by stand 5 and it should be noticed that if we remove stand 5, the relation is no longer significant. The net nitrification decreased exponentially with SWC in summer 2019 while no SWC effect was observed for the mineralisation of N (Fig. 4).

Soil CO<sub>2</sub> production, used in this study as a proxy for microbial activity in the top soil layer, differed among stands at the three sampling dates (Table 2), and was negatively related to the stand basal area at all dates, although it was only a trend (p < 0.1) in fall 2018





**Table 2** Influence of forest stand on potential  $CH_4$  oxidation, soil water content (SWC), bulk density (BD), soil mineral nitrogen and  $CO_2$  production of intact soil cores (0–5 cm in depth) at the three sampling periods

	Fall 2018	Spring 2019	Summer 2019	
CH <sub>4</sub> oxidation	0.01	< 0.001	< 0.001	
SWC	< 0.001	< 0.001	< 0.001	
BD	< 0.001	< 0.001	0.06	
Mineral nitrogen	< 0.001	0.651	< 0.001	
CO <sub>2</sub> production	0.004	0.029	< 0.001	
Degree of freedom	[12, 143]	[12, 143]	[7, 88]	

Measurements were done on 13 stands in fall 2018 and spring 2019 (stand ID 4–16) and on 8 stands in summer 2019 (stand ID 1–8), with 12 replicates per stands. Degrees of freedom of the factor (stand ID) and of the residuals are given in the last row

The direct effect of SWC on soil mineral nitrogen was positive in fall 2018 and spring 2019, but negative in summer 2019. Soil mineral nitrogen had a direct effect on  $CO_2$  production in spring 2019 only and had no effect on  $CH_4$  oxidation at any sampling date. This suggests that the negative relationship between  $CH_4$  oxidation and mineral N in the top soil layer at stand level mentioned above (Fig. 3B) was indirect, possibly mediated by soil water content.

# 4 Discussion

# 4.1 Variations in methane oxidation were related to variations in soil water content

In agreement with our hypothesis (1), the potential  $CH_4$  oxidation measured at 20 °C on intact soil cores was higher in late summer and early fall than in early spring

**Table 3** Results of linear models testing the effect of stand age and stand basal area, together (additive model) or separately, on mean values of potential  $CH_4$  oxidation, soil water content (SWC), mineral N concentration and  $CO_2$  production of intact soil cores (0–5 cm in depth) at the three sampling periods

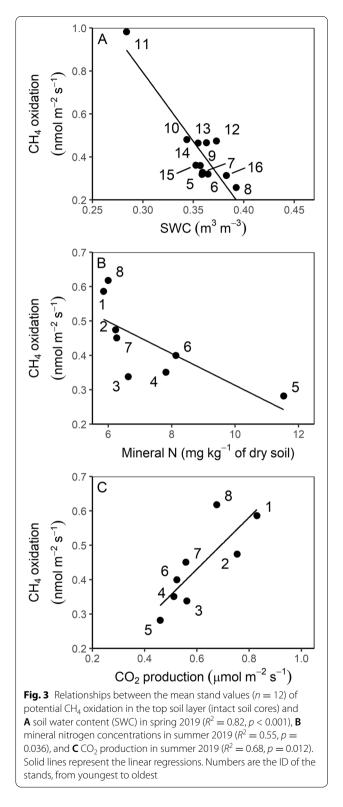
Variable	Season	Explanatory		R <sup>2</sup>	p value	df
		Age	BA			
CH <sub>4</sub> oxidation	Fall 18	+	+	0.33	0.056	10
	Spring 19	+	+	0.56	0.006	10
	Summer 19	No model fits				
SWC	Fall 18		_	0.21	0.066	11
	Spring 19		_	0.34	0.036	11
	Summer 19		_	0.46	0.064	6
Mineral nitrogen	Fall 18	+	+	0.46	0.018	10
	Spring 19	No model fits				
	Summer 19	No model fits				
CO <sub>2</sub> production	Fall 18	_	_	0.32	0.060	10
	Spring 19		_	0.56	0.002	11
	Summer 19		_	0.42	0.049	6

ANOVA p values and adjusted  $R^2$  of the best models are presented. The direction of the effects of each factor are indicated (+ increasing; - decreasing). Bulk density was not included in the table because no model fitted the data at any of the dates

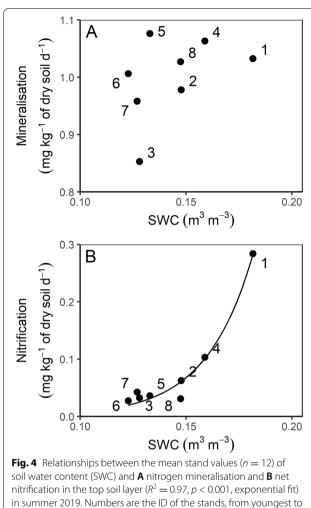
(Table 3). Between-stand variations in CH<sub>4</sub> oxidation was positively related to CO<sub>2</sub> production in summer 2019 (Fig. 3C, respectively  $R^2 = 0.68$ , p = 0.012).

Structural equation model (SEM) analysis conducted at the sample scale (156 soil cores in fall 2018 and spring 2019, and 96 cores in summer 2019) revealed a direct positive effect of SWC on CO<sub>2</sub> production at all sampling dates while the direct effect of SWC on potential CH<sub>4</sub> oxidation differed between the three sampling dates: not significant in fall 2018, negative in spring 2019, and positive in summer 2019 (Fig. 5). The significant covariation between CH<sub>4</sub> oxidation and CO<sub>2</sub> production in the top soil layer in summer 2019 confirmed the positive relationship found at stand level mentioned above (Fig. 3C). for all stands due to low SWC, which favoured gas diffusion, confirming the relationships observed between net surface fluxes measured in situ and SWC (Smith et al. 2003; Guckland et al. 2009; Epron et al. 2016). The fact that among-stand variations in CH<sub>4</sub> oxidation were negatively related to variations in SWC only in early spring suggests that gas diffusion was no longer a limiting factor for CH<sub>4</sub> oxidation in the top soil layer in late summer and early fall. The highest rate of CH<sub>4</sub> oxidation in spring was observed in stand 11, which also had the lower SWC.

The potential  $CH_4$  oxidation in the top soil layer was higher in fall 2018 than in summer 2019 despite a significantly lower SWC in summer 2019 compared to early fall 2018. The increase in gas diffusivity in drier

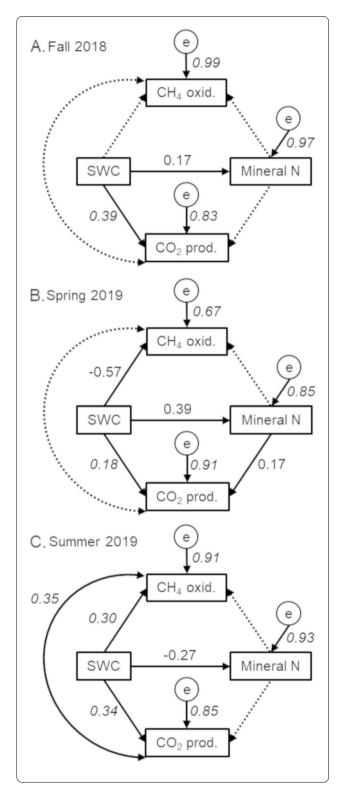


soils explained the increase in soil  $CH_4$  uptake measured in situ during moderate summer drought or experimental throughfall reduction (Epron et al. 2016; Fest et al. 2017).

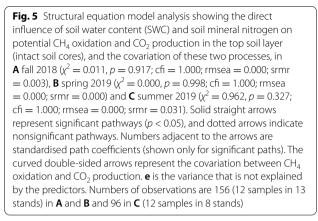


However, very low SWC values could have subjected the methanotrophic bacteria to water stress in summer 2019 (van den Pol-van Dasselaar et al. 1998; Borken et al. 2006; von Fischer et al. 2009). We are aware that the potential CH<sub>4</sub> oxidation, assessed by incubation of intact cores, is not necessarily representative of the net methane flux that would be measured at the soil surface in situ. Nevertheless, Borken et al. (2006) reported a decrease in ex situ potential  $CH_4$  oxidation during severe drought that was also reflected in the in situ seasonal pattern in soil  $CH_4$  uptake. The higher  $CO_2$  production measured at 20 °C in fall 2018 compared to summer 2019, the positive relationship between CH4 oxidation and CO2 production in summer 2019 and the results of the SEM analysis support the idea that severe summer drought was stressful for the microbial communities living in the top soil layer, including methanotrophic bacteria, at our site. At low SWC (low soil water potential), limited diffusion of soluble organic substrates and osmotic stress impair

oldest



microbial activity (Skopp et al. 1990; Stark and Firestone 1995; Moyano et al. 2012). Because methanotrophic bacteria gain their energy from the oxidation of  $CH_4$ , which



diffuses better in air than in water, osmotic stress may be the main constraint in late summer and early fall. On the other hand, in early spring when soil water content is high and air-filled porosity low, gas diffusion was the limiting factor for  $CH_4$  oxidation.

# 4.2 Variations in soil mineral nitrogen did not account for the variations in methane oxidation

Though soil mineral N is another important factor that could affect  $CH_4$  oxidation since it is known to have both inhibitory and stimulating effects on methanotrophs (Goldman et al. 1995; Mochizuki et al. 2012), we did not observed any clear relation between mineral N content and potential  $CH_4$  oxidation. Higher mineral N content in spring than in summer and early fall could be explained by higher N mineralisation in early spring along with low demand from trees (El Zein et al. 2011) and weaker mineralisation at the end of summer and early fall due to unfavourable edaphic conditions following a period of high consumption of belowground resources before the end of the growing season (Ellis 1974).

The weak negative relationship between potential  $CH_4$ oxidation and mineral N content in summer 2019, when N content was the lowest and water stress the highest, suggests that unfavourable edaphic conditions in summer 2019 impacted both methanotrophic activity and nitrification. Nitrification is reduced during drought mainly because diffusion of NH<sub>4</sub> is limited in dry soils (Stark and Firestone 1995; Schimel 2018). Interestingly, NH<sub>4</sub> was always the dominant form of mineral nitrogen at our site; however, in the five stands that were measured both in spring and summer 2019, NH<sub>4</sub> represented 95% of the total mineral N in summer, and only 87% in spring. We therefore postulate that this weakly negative relationship between CH4 oxidation and mineral N content resulted from a concomitant effect of soil drying on methanotrophic activity and nitrification in the top soil layer rather than from an inhibitory effect of mineral nitrogen on  $CH_4$  oxidation. The lack of inhibitory effect of mineral N was consistent with a much lower mineral N content than in studies showing inhibition where it is usually related to the addition of nitrogen fertiliser (Seghers et al. 2003; Mochizuki et al. 2012).

## 4.3 Stand age has little influence on methane oxidation in the top soil layer and its putative drivers

Stand age alone did not explain variations of potential CH4 oxidation between stands, but an additive model including both BA and stand age did, except during the 2019 summer drought. We hypothesised that both bulk density and soil water content would decrease with stand age due to the decompaction resulting from root growth (Bodner et al. 2014), the increase in soil organic matter (Boivin et al. 2009) and higher evapotranspiration in older stands than in younger stands (Barker et al. 2009). However, neither bulk density nor soil water content varied with stand age at our site. This lack of stand age effect on bulk density can be explained by the initial low bulk density in our young stands (between 0.8 and 1.1 kg dm<sup>-3</sup>) compared to previous study of Christiansen and Gundersen (2011) where bulk densities were higher (between 1.2 and 1.7 kg dm<sup>-3</sup>). These different densities could be explained by the land use: Christiansen and Gundersen (2011) focused on the afforestation of arable lands that had been compacted by agricultural machinery for many years, while our forest stands were naturally regenerated.

In contrast to a previous study on a tree plantation chronosequence on former agricultural land (Hiltbrunner et al. 2012), SWC was not related to stand age in our site. The reason is that, in contrast to forest plantations, all naturally-regenerated stands in our study had a closed canopy, even the youngest ones, due to an initial very high tree density, which decreased with time due to thinning and mortality. SWC was negatively related to the basal area (BA) of the stand. However, as already reported for other forest chronosequences (Roberts et al. 2001; Delzon and Loustau 2005), BA was not continuously increasing with stand age but reached a maximum value before 100 years and decreased thereafter.

Mineral N is thought to increase over time due to a decrease in N demand by trees, cumulative atmospheric N deposition or an increase in N mineralisation but, in contrast to our expectations, there was no effect of stand age on mineral N that could have, in turn, affected  $CH_4$  oxidation. An increase in mineral N with stand age has been observed in Danish forests (Hansen et al. 2007; Christiansen and Gundersen 2011; Rahman et al. 2017). This increase was related to a decrease in N demand by trees after canopy closure, following a high demand for N

by the trees in their early growth stages when they were building up their N-rich canopy biomass compartments, and to an increase in N mineralisation with age. However, other studies have found a decrease in N mineralisation with stand age because N may be immobilised due to the accumulation of polyphenolic compounds (DeLuca et al. 2002). In contrast to the plantation chronosequence in the Danish study mentioned above, our young naturally-regenerated stands had a closed canopy. In addition, the development of an understorey composed of young hornbeams (30 to 100 cm tall) in our stands older than 86 years (stands 9 to 16) could have increased the N demand in these stands and counterbalanced the lower N demand of the older oak trees. It should also be noticed that nitrogen deposition in our study area (8 kg N  $ha^{-1}$  in 2019 in a nearby beech stand belonging to French permanent plot network for the monitoring of forest ecosystems, RENE-COFOR) was lower than in the Danish forests (Hansen et al. 2007; Christiansen and Gundersen 2011).

# 4.4 Implication for the forest methane sink in the context of climate change and climate change mitigation

It has been suggested that young regrowth forests take up more CO<sub>2</sub> than old-growth forests while the latter store more carbon than the former (Schulze 2000; Stephenson et al. 2014; Pugh et al. 2019). However, the  $CH_4$ sink function of forest soils has not been included in the debate about whether it is better to conserve old forests or harvest and regenerate them. We found that there was no effect of stand age on potential CH<sub>4</sub> oxidation in the top soil layer in a naturally regenerated oak-dominated deciduous temperate forest. Old stands consume as much atmospheric methane as younger stands and contribute equally to climate change mitigation. However, differences in both soil CH<sub>4</sub> uptake measured in situ and CH<sub>4</sub> oxidation measured ex situ have been reported between forest stands of different ages when forest regeneration occurred after a disturbance, such as severe forest fires, due to the effects of the disturbance on soil properties affecting gas diffusivity (Fest et al. 2015). The current increase in the use of heavy machinery for timber harvesting could alter the uncompacted nature of the soil in the future, potentially reducing methane oxidation in young stands in the next rotation. Frey et al. (2011) and Epron et al. (2016) have indeed reported a negative effect of soil compaction on in situ soil CH<sub>4</sub> consumption.

In the past 50 years, the strength and frequency of summer droughts have increased in central and southern Europe (Vicente-Serrano et al. 2014; Trnka et al. 2016). This trend could also become significant in western Europe in the coming years, as suggested by the severe summer droughts in the last 3 years (2018–2020, 45% less summer precipitation and 1.4° more for the

average summer temperature compared to the 30-year average based on data from the nearest weather station, Météo-France 2020). In the years to come, the frequency and severity of such droughts is likely to increase (Dai 2011; Trenberth et al. 2014; Spinoni et al. 2018; Grillakis 2019). The decrease in potential  $CH_4$  oxidation that we observed in the top soil layer at the end of the very long dry summer in 2019 will presumably occur more frequently, thus reducing the CH<sub>4</sub> sink in temperate forest soils. While several studies have reported higher potential CH<sub>4</sub> oxidation in the top soil layer than deeper in the soil profile (e.g. Reay et al. 2005) and close agreements between ex situ measurements of potential CH<sub>4</sub> oxidation and in situ measurement of soil CH<sub>4</sub> uptake (Borken et al. 2006),  $CH_4$  oxidation can happen across the whole aerobic soil profile (Fest et al. 2015). We cannot exclude that methanotrophic activity migrated deep into the soil profile during the dry summer, particularly because the high air-filled porosity and reduced oxidation in the upper soil may have favoured CH<sub>4</sub> diffusion in deeper layers. This might have at least partly counterbalanced the decreased activity in the top soil layer. As mentioned above, the potential CH<sub>4</sub> oxidation, assessed by incubation of intact cores, is not necessarily representative of the net methane flux that would be measured at the soil surface in situ. Further studies on the vertical distribution of soil CH<sub>4</sub> oxidation, and its seasonal variation, are needed.

In addition to severe summer drought, an increase in precipitation in late autumn, winter and early spring, and extreme precipitation events in summer despite drier conditions, would not only increase flood hazard but would also increase the frequency and duration of waterlogging episodes (Christensen and Christensen 2003; Dankers and Feyen 2009), reducing the soil  $CH_4$  sink of temperate forest soils prone to waterlogging. Indeed, low gas diffusion in waterlogged forest soils is known to result in low in situ net methane uptake (Megonigal and Guenther 2008; Gundersen et al. 2012; Epron et al. 2016). Moreover, a recent study by Gatica et al. (2020) has shown that methanotrophic bacteria are more sensitive to warmer temperatures than methanogenic archaea. Wetter and warmer springs and flash floods in summer could favour methanogenic activity and decrease methane oxidation.

# **5** Conclusions

In this context of global warming and related extreme climatic events, our results emphasise that further studies should investigate the effects of long, severe summer droughts and waterlogging events have on the composition and activity of soil microbial communities, and how the interactions between climate and microbial community affect atmospheric methane oxidation, and more generally soil functions and their related forest-ecosystem services.

#### Acknowledgements

We are grateful to J.-C. Olry, V. Rousselet and F. Bordat for their technical assistance in the field. We also acknowledge Dr N. Breda (INRAE) and C. Lemoine (ONF), who provided us with the age of the stands. We also thank A. Reichard and S. Bienaimé from the "Biogéochimie des Ecosystèmes Forestiers" laboratory who managed the measurement of the mineral N concentrations.

#### Code availability

The custom code generated during the current study is available from the corresponding author on reasonable request.

#### Authors' contributions

Conceptualisation: Nicolas Bras, Caroline Plain, Daniel Epron. Methodology: Nicolas Bras, Caroline Plain, Daniel Epron. Formal analysis and investigation: Nicolas Bras, Caroline Plain, Daniel Epron. Writing—original draft preparation: Nicolas Bras. Writing—review and editing: Caroline Plain, Daniel Epron. Funding acquisition: Caroline Plain, Daniel Epron. Supervision: Caroline Plain, Daniel Epron. All authors read and approved the final manuscript.

#### Funding

Nicolas Bras was supported by a grant from the French PIA project "Lorraine Université d'Excellence" (ANR-15-IDEX-04-LUE). UMR 1434 SILVA is supported by the French National Research Agency through the Laboratory of Excellence ARBRE (ANR-11-LABX-0002-01).

#### Availability of data and materials

The datasets analysed during the current study are available in the dorel repository (https://dorel.univ-lorraine.fr/), https://doi.org/10.12763/B5ETNU.

#### Declarations

#### Ethic approval and consent to participate

The authors declare that the study was not conducted on endangered, vulnerable, or threatened species.

#### **Consent for publication**

All authors gave their informed consent to this publication and its content.

## **Competing interests**

The authors declare that they have no conflict of interest.

#### Author details

<sup>1</sup> Université de Lorraine, AgroParisTech, INRAE, UMR Silva, F-54000 Nancy, France. <sup>2</sup>Graduate School of Agriculture, Laboratory of Forest Hydrology, Kyoto University, Kyoto 6968502, Japan.

Received: 11 October 2021 Accepted: 25 April 2022 Published online: 20 June 2022

#### References

- Alam MS, Jia Z (2012) Inhibition of methane oxidation by nitrogenous fertilizers in a paddy soil. Front Microbiol 3:246. https://doi.org/10.3389/fmicb. 2012.00246
- Alsheimer M, Köstner B, Falge E, Tenhunen JD (1998) Temporal and spatial variation in transpiration of Norway spruce stands within a forested catchment of the Fichtelgebirge, Germany. Ann For Sci 55:103–123. https://doi. org/10.1051/forest:19980107
- Bárcena TG, D'Imperio L, Gundersen P et al (2014) Conversion of cropland to forest increases soil CH<sub>4</sub> oxidation and abundance of CH<sub>4</sub> oxidizing bacteria with stand age. Appl Soil Ecol 79:49–58. https://doi.org/10.1016/j. apsoil.2014.03.004

- Barker CA, Amiro BD, Kwon H et al (2009) Evapotranspiration in intermediateaged and mature fens and upland black spruce boreal forests. Ecohydrol 2:462–471. https://doi.org/10.1002/eco.74
- Bodelier PLE, Laanbroek HJ (2004) Nitrogen as a regulatory factor of methane oxidation in soils and sediments. FEMS Microbiol Ecol 47:265–277. https://doi.org/10.1016/S0168-6496(03)00304-0
- Bodner G, Leitner D, Kaul H-P (2014) Coarse and fine root plants affect pore size distributions differently. Plant Soil 380:133–151. https://doi.org/10. 1007/s11104-014-2079-8
- Boivin P, Schäffer B, Sturny W (2009) Quantifying the relationship between soil organic carbon and soil physical properties using shrinkage modelling. Eur J Soil Sci 60:265–275. https://doi.org/10.1111/j.1365-2389. 2008.01107.x
- Borken W, Davidson EA, Savage K et al (2006) Effect of summer throughfall exclusion, summer drought, and winter snow cover on methane fluxes in a temperate forest soil. Soil Biol Biochem 38:1388–1395. https://doi. org/10.1016/j.soilbio.2005.10.011
- Bréda N, Cochard H, Dreyer E, Granier A (1993) Water transfer in a mature oak stand (*Quercus petraea*): seasonal evolution and effects of a severe drought. Can J For Res 23:1136–1143. https://doi.org/10.1139/x93-144
- Carlsen HN, Joergensen L, Degn H (1991) Inhibition by ammonia of methane utilization in *Methylococcus capsulatus* (Bath). Appl Microbiol Biotechnol 35. https://doi.org/10.1007/BF00180649
- Christensen JH, Christensen OB (2003) Severe summertime flooding in Europe. Nature 421:805–806. https://doi.org/10.1038/421805a
- Christiansen JR, Gundersen P (2011) Stand age and tree species affect N<sub>2</sub>O and CH<sub>4</sub> exchange from afforested soils. Biogeosciences 8:2535–2546. https://doi.org/10.5194/bg-8-2535-2011
- Dai A (2011) Drought under global warming: a review. WIREs Clim Change 2:45–65. https://doi.org/10.1002/wcc.81
- Dankers R, Feyen L (2009) Flood hazard in Europe in an ensemble of regional climate scenarios. J Geophys Res 114:D16108. https://doi.org/ 10.1029/2008JD011523
- DeLuca T, Nilsson M-C, Zackrisson O (2002) Nitrogen mineralization and phenol accumulation along a fire chronosequence in northern Sweden. Oecologia 133:206–214. https://doi.org/10.1007/ s00442-002-1025-2
- Delzon S, Loustau D (2005) Age-related decline in stand water use: sap flow and transpiration in a pine forest chronosequence. Agric For Meteorol 129:105–119. https://doi.org/10.1016/j.agrformet.2005.01.002
- Dutaur L, Verchot LV (2007) A global inventory of the soil CH<sub>4</sub> sink. Global Biogeochem Cycles 21:GB4013. https://doi.org/10.1029/2006GB002734
- El Zein R, Maillard P, Bréda N et al (2011) Are seasonal fluctuations of carbon and nitrogen non-structural compounds coupled within the stem sapwood of 50-year-old sessile oak and beech trees? Tree Physiol. https:// doi.org/10.1093/treephys/tpr074
- Ellis RC (1974) The seasonal pattern of nitrogen and carbon mineralization in forest and pasture soils in southern Ontario. Can J Soil Sci 54:15–28. https://doi.org/10.4141/cjss74-003
- Epron D, Plain C, Ndiaye F-K et al (2016) Effects of compaction by heavy machine traffic on soil fluxes of methane and carbon dioxide in a temperate broadleaved forest. Forest Ecol Manag 382:1–9. https://doi.org/10.1016/j.foreco.2016.09.037
- Farley KA, Jobbágy EG, Jackson RB (2005) Effects of afforestation on water yield: a global synthesis with implications for policy. Glob Change Biol 11:1565–1576. https://doi.org/10.1111/j.1365-2486.2005.01011.x
- Fest B, Hinko-Najera N, von Fischer JC et al (2017) Soil methane uptake increases under continuous throughfall reduction in a temperate evergreen, broadleaved eucalypt forest. Ecosystems 20:368–379. https:// doi.org/10.1007/s10021-016-0030-y
- Fest B, Wardlaw T, Livesley SJ et al (2015) Changes in soil moisture drive soil methane uptake along a fire regeneration chronosequence in a eucalypt forest landscape. Glob Change Biol 21:4250–4264. https://doi. org/10.1111/gcb.13003
- Frey B, Niklaus PA, Kremer J et al (2011) Heavy-machinery traffic impacts methane emissions as well as methanogen abundance and community structure in oxic forest soils. Appl Environ Microbiol 77:6060–6068. https://doi.org/10.1128/aem.05206-11
- Gatica G, Fernández ME, Juliarena MP, Gyenge J (2020) Environmental and anthropogenic drivers of soil methane fluxes in forests: Global patterns

and among-biomes differences. Glob Change Biol 26:6604–6615. https://doi.org/10.1111/gcb.15331

- Genet H, Bréda N, Dufrêne E (2010) Age-related variation in carbon allocation at tree and stand scales in beech (*Fagus sylvatica* L.) and sessile oak (*Quercus petraea* (Matt.) Liebl.) using a chronosequence approach. Tree Physiol 30:177–192
- Goldman MB, Groffman PM, Pouyat RV et al (1995) CH<sub>4</sub> uptake and N availability in forest soils along an urban to rural gradient. Soil Biol Biochem 27:281–286. https://doi.org/10.1016/0038-0717(94)00185-4
- Grillakis MG (2019) Increase in severe and extreme soil moisture droughts for Europe under climate change. Sci Total Environ 660:1245–1255. https:// doi.org/10.1016/j.sci totenv.2019.01.001
- Guckland A, Flessa H, Prenzel J (2009) Controls of temporal and spatial variability of methane uptake in soils of a temperate deciduous forest with different abundance of European beech (*Fagus sylvatica* L). Soil Biol Biochem 41:1659–1667
- Gundersen P, Christiansen JR, Alberti G et al (2012) The response of methane and nitrous oxide fluxes to forest change in Europe. Biogeosciences 9:3999–4012. https://doi.org/10.5194/bg-9-3999-2012
- Hansen K, Rosenqvist L, Vesterdal L, Gundersen P (2007) Nitrate leaching from three afforestation chronosequences on former arable land in Denmark. Glob Chang Biol 13:1250–1264. https://doi.org/10.1111/j.1365-2486.2007. 01355.x
- Hiltbrunner D, Zimmermann S, Karbin S et al (2012) Increasing soil methane sink along a 120-year afforestation chronosequence is driven by soil moisture. Glob Change Biol 18:3664–3671. https://doi.org/10.1111/j. 1365-2486.2012.02798.x
- Hütsch BW (1998) Methane oxidation in arable soil as inhibited by ammonium, nitrite, and organic manure with respect to soil pH. Biol Fertil Soils 28:27–35. https://doi.org/10.1007/s003740050459
- IPCC (2021) Climate change 2021: the physical science basis. Contribution of working group i to the sixth assessment report of the intergovernmental panel on climate change. Cambridge University Press, Cambridge
- Kline RB (2016) Principles and practice of structural equation modeling, 4th edn. The Guilford Press, New York
- Kuznetsova A, Brockhoff PB, Christensen RHB (2017) ImerTest package: tests in linear mixed effects models. J Stat Soft 82:i13. https://doi.org/10.18637/ jss.v082.i13
- Martinson GO, Müller AK, Matson AL et al (2021) Nitrogen and phosphorus control soil methane uptake in tropical montane forests. J Geophys Res Biogeosci 126. https://doi.org/10.1029/2020JG005970
- Megonigal JP, Guenther AB (2008) Methane emissions from upland forest soils and vegetation. Tree Physiol 28:491–498
- Météo-France (2020) Normales et records climatologiques 1991-2020 à Nancy-Essey. Infoclimat.fr https://www.infoclimat.fr/climatologie/norma les-records/1991-2020/nancy-essey/valeurs/07180.html. Accessed 19 Mar 2020
- Mochizuki Y, Koba K, Yoh M (2012) Strong inhibitory effect of nitrate on atmospheric methane oxidation in forest soils. Soil Biol Biochem 50:164–166. https://doi.org/10.1016/j.soilbio.2012.03.013
- Moyano FE, Vasilyeva N, Bouckaert L et al (2012) The moisture response of soil heterotrophic respiration: interaction with soil properties. Biogeosciences 9:1173–1182. https://doi.org/10.5194/bg-9-1173-2012
- O'Neill JG, Wilkinson JF (1977) Oxidation of ammonia by methane-oxidizing bacteria and the effects of ammonia on methane oxidation. J Gen Microbiol 100:407–412
- Peichl M, Arain MA, Ullah S, Moore TR (2010) Carbon dioxide, methane, and nitrous oxide exchanges in an age-sequence of temperate pine forests. Glob Chang Biol 16:2198–2212
- Pugh TAM, Lindeskog M, Smith B et al (2019) Role of forest regrowth in global carbon sink dynamics. Proc Natl Acad Sci USA 116:4382–4387. https://doi. org/10.1073/pnas.1810512116
- R Core Team (2019) R: a language and environment for statistical computing. R Foundation for Statistical Computing, Vienna
- Rahman MM, Bárcena TG, Vesterdal L (2017) Tree species and time since afforestation drive soil C and N mineralization on former cropland. Geoderma 305:153–161. https://doi.org/10.1016/j.geoderma.2017.06.002
- Reay D, Nedwell D, Mcnamara N, Ineson P (2005) Effect of tree species on methane and ammonium oxidation capacity in forest soils. Soil Biol Biochem 37:719–730. https://doi.org/10.1016/j.soilbio.2004.10.004

Rigler E, Zechmeister-Boltenstern S (1999) Oxidation of ethylene and methane in forest soils—effect of CO<sub>2</sub> and mineral nitrogen. Geoderma 90:147–159. https://doi.org/10.1016/S0016-7061(98)00099-8

Roberts S, Vertessy R, Grayson R (2001) Transpiration from *Eucalyptus sieberi* (L. Johnson) forests of different age. Forest Ecol Manag 143:153–161

- Rosseel Y (2012) lavaan: An *R* package for structural equation modeling. J Stat Soft 48:i02. https://doi.org/10.18637/jss.v048.i02
- Saari A, Rinnan R, Martikainen PJ (2004) Methane oxidation in boreal forest soils: kinetics and sensitivity to pH and ammonium. Soil Biol Biochem 36:1037–1046
- Saunois M, Stavert AR, Poulter B et al (2020) The global methane budget 2000–2017. Earth Syst Sci Data 12:1561–1623. https://doi.org/10.5194/essd-12-1561-2020

Schimel JP (2018) Life in dry soils: effects of drought on soil microbial communities and processes. Annu Rev Ecol Evol Syst 49:409–432. https://doi. org/10.1146/annurev-ecolsys-110617-062614

- Schulze E-D (2000) Climate change: managing forests after Kyoto. Science 289:2058–2059. https://doi.org/10.1126/science.289.5487.2058
- Seghers D, Top EM, Reheul D et al (2003) Long-term effects of mineral versus organic fertilizers on activity and structure of the methanotrophic community in agricultural soils. Environ Microbiol 5:867–877. https://doi.org/ 10.1046/j.1462-2920.2003.00477.x
- Skopp J, Jawson MD, Doran JW (1990) Steady-state aerobic microbial activity as a function of soil water content. Soil Sci Soc Am J 54:1619–1625
- Smith KA, Ball T, Conen F et al (2003) Exchange of greenhouse gases between soil and atmosphere: interactions of soil physical factors and biological processes. Eur J Soil Sci 54:779–791. https://doi.org/10.1046/j.1351-0754. 2003.0567.x
- Spinoni J, Vogt JV, Naumann G et al (2018) Will drought events become more frequent and severe in Europe? Int J Climatol 38:1718–1736. https://doi.org/10.1002/joc.5291
- Stark JM, Firestone MK (1995) Mechanisms for soil moisture effects on activity of nitrifying bacteria. Appl Environ Microbiol 61:218–221
- Stephenson NL, Das AJ, Condit R et al (2014) Rate of tree carbon accumulation increases continuously with tree size. Nature 507:90–93. https://doi.org/ 10.1038/nature12914
- Trenberth KE, Dai A, van der Schrier G et al (2014) Global warming and changes in drought. Nat Clim Chang 4:17–22. https://doi.org/10.1038/ nclimate2067
- Trnka M, Balek J, Štěpánek P et al (2016) Drought trends over part of Central Europe between 1961 and 2014. Clim Res 70:143–160. https://doi.org/10. 3354/cr01420
- van den Pol-van Dasselaar A, van Beusichem ML, Oenema O (1998) Effects of soil moisture content and temperature on methane uptake by grasslands on sandy soils. Plant Soil 204:213–222. https://doi.org/10.1023/A:10043 71309361
- Veldkamp E, Koehler B, Corre MD (2013) Indications of nitrogen-limited methane uptake in tropical forest soils. Biogeosciences 10:5367–5379. https:// doi.org/10.5194/bg-10-5367-2013
- Vicente-Serrano SM, Lopez-Moreno J-I, Beguería S et al (2014) Evidence of increasing drought severity caused by temperature rise in southern Europe. Environ Res Lett 9:044001. https://doi.org/10.1088/1748-9326/9/ 4/044001
- von Fischer JC, Butters G, Duchateau PC et al (2009) In situ measures of methanotroph activity in upland soils: A reaction-diffusion model and field observation of water stress. J Geophys Res Biogeosci 114:G01015. https:// doi.org/10.1029/2008JG000731
- Wuebbles D (2002) Atmospheric methane and global change. Earth Sci Rev 57:177–210. https://doi.org/10.1016/S0012-8252(01)00062-9
- Zeng X, Zhang W, Cao J et al (2014) Changes in soil organic carbon, nitrogen, phosphorus, and bulk density after afforestation of the "Beijing–Tianjin Sandstorm Source Control" program in China. Catena 118:186–194. https://doi.org/10.1016/j.catena.2014.01.005

## Publisher's note

Springer Nature remains neutral with regard to jurisdictional claims in published maps and institutional affiliations.

#### Ready to submit your research? Choose BMC and benefit from:

- fast, convenient online submission
- thorough peer review by experienced researchers in your field
- rapid publication on acceptance
- support for research data, including large and complex data types
- gold Open Access which fosters wider collaboration and increased citations
- maximum visibility for your research: over 100M website views per year

#### At BMC, research is always in progress.

Learn more biomedcentral.com/submissions

