



An ethnobotany of the Lukomir Highlanders of Bosnia & Herzegovina

Ferrier et al.





RESEARCH Open Access



An ethnobotany of the Lukomir Highlanders of Bosnia & Herzegovina

Jonathan Ferrier^{1,2,3,4*†}, Lana Saciragic^{4,5}, Sabina Trakić^{6†}, Eric C. H. Chen^{1†}, Rachelle L. Gendron⁴, Alain Cuerrier⁷, Michael J. Balick², Sulejman Redžić⁶, Emira Alikadić⁸ and John T. Arnason¹

Abstract

Background: This aim of this study is to report upon traditional knowledge and use of wild medicinal plants by the Highlanders of Lukomir, Bjelašnica, Bosnia and Herzegovina (B&H). The Highlanders are an indigenous community of approximately 60 transhumant pastoralist families who speak Bosnian (*Bosanski*) and inhabit a highly biodiverse region of Europe. This paper adds to the growing record of traditional use of wild plants within isolated communities in the Balkans.

Methods: An ethnobotanical study using consensus methodology was conducted in Lukomir in Bjelašnica's mountains and canyons. Field work involved individual semi-structured interviews during which informants described plants, natural product remedies, and preparation methods on field trips, garden tours, while shepherding, or in settings of their choice. Plant use categories were ranked with informant consensus factor and incorporated into a phylogenetic tree. Plants cited were compared to other ethnobotanical surveys of the country.

Results: Twenty five people were interviewed, resulting in identification of 58 species (including two subspecies) from 35 families, which were cited in 307 medicinal, 40 food, and seven material use reports. Individual plant uses had an average consensus of five and a maximum consensus of 15 out of 25. There were a number of rare and endangered species used as poisons or medicine that are endemic to *Flora Europaea* and found in Lukomir. Ten species (including subspecies) cited in our research have not previously been reported in the systematic ethnobotanical surveys of medicinal plant use in B&H: (*Elymus repens* (L.) Gould, *Euphorbia myrsinites* L., *Jovibarba hirta* (L.) Opiz, *Lilium bosniacum* (Beck) Fritsch, *Matricaria matricarioides* (Less.) Porter ex Britton, *Phyllitis scolopendrium* (L.) Newman, *Rubus saxatilis* L., *Silene uniflora* Roth ssp. *glareosa* (Jord.) Chater & Walters, *Silene uniflora* Roth ssp. prostrata (Gaudin) Chater & Walters, *Smyrnium perfoliatum* L.). New uses not reported in any of the aforementioned systematic surveys were cited for a total of 28 species. Thirteen percent of medicinal plants cited are endemic: *Helleborus odorus* Waldst. et Kit., *Gentiana lutea* L., *Lilium bosniacum* (Beck) Fritsch, *Silene uniflora* Roth ssp. *glareosa* (Jord.) Chater & Walters., *Silene uniflora* Roth ssp. *prostrata* (Gaudin) Chater & Walters, *Salvia officinalis* L., *Jovibarba hirta* (L.) Opiz, and *Satureja montana* L. (Continued on next page)

²Institute of Economic Botany, The New York Botanical Garden, 200th Street and Kazimiroff Blvd, The Bronx, NY 10458-5126, USA Full list of author information is available at the end of the article



^{*} Correspondence: jonathanferrier@me.com

[†]Equal contributors

[^]Deceased

¹Department of Biology, University of Ottawa, Gendron Hall Room 160, 30 Marie Curie, Ottawa K1N 6 N5ON, Canada

(Continued from previous page)

Conclusions: These results report on the cohesive tradition of medicinal plant use among healers in Lukomir, Bosnia and Herzegovina. This work facilitates the community's development by facilitating local and international conversations about their traditional medicine and sharing insight for conservation in one of Europe's most diverse endemic floristic regions, stewarded by one of Europe's last traditional Highland peoples.

Keywords: Postwar ethnobotany, Lukomir highlanders, Bosnia and Herzegovina, Medicinal, food, and endemic plants

Background

The aim of this study is to report upon traditional knowledge and use of wild medicinal plants by the Highlanders of Lukomir, Bjelala, B, Bosnia and Herzegovina (B&H). The project began as a collaboration with the late ethnobotanical authority in B&H, Professor Sulejman Redžić (1954–2013) and was funded by a post war development grant from the Canadian International Development Agency (CIDA). The first ethnobotanical study published from Lukomir was contributed in Redžić's honour [1].

The project was designed to help describe Lukomir's biocultural region with the goal of assisting B&H to meet environment and health mandates of the European Union Stabilization and Association Agreement.

Lukomir is an isolated village located about 50 km southwest of the capital city, Sarajevo (Fig. 1). Lukomir is situated above Rakitnica canyon with only one access road, which is impassable for part of the year. This isolation has resulted in the preservation of many aspects of traditional lifestyle in Lukomir,

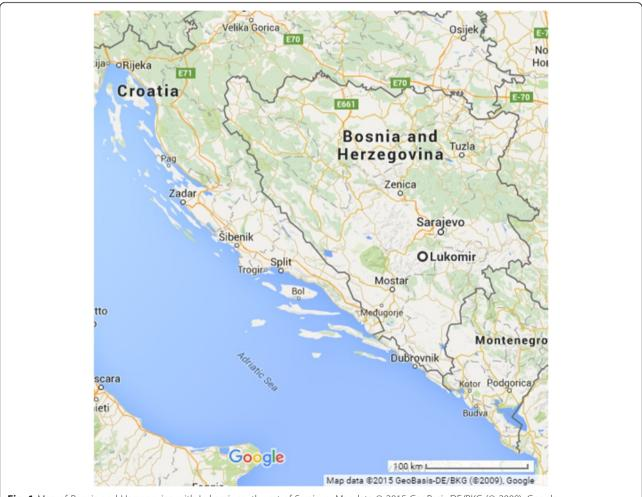


Fig. 1 Map of Bosnia and Herzegovina with Lukomir southwest of Sarajevo. Mapdata © 2015 GeoBasis-DE/BKG (© 2009), Google

including traditional architecture, clothing, herding and medicinal plant gathering and usage [2].

The Lukomir Highlanders are Bosniak and speak Bosnian (*Bosanski*). They are one of Europe's indigenous communities whose members still occasionally practice a traditional transhumant pastoralist lifestyle. They have inhabited the Lukomir territory (Figs. 1 and 2) within the Dinaric Alps for centuries and are historically Bogomil (Sulejman Redžić, personal communication). Autosomal STR loci studies link Lukomir to the isolated Adriatic islands of Brač, Hvar, and Korčula in Croatia [3]. The Highlanders also have a historic connection to transhumant peoples from the Podveležje Plateau near Mostar, B&H, who travelled to Bjelašnica with their livestock in search of water during the summer months [4].

Until recently, shepherds with hundreds in their flocks set out on grazing journeys throughout the Lukomir territory and to neighbouring regions, especially Konjic, B&H. In the wild, shepherds slept with their sheep flocks while other Lukomir family members gathered and cultivated for enough food and fodder to last the long winter.

Since the Bosnian War (1992–5), many inhabitants have moved to cities and herding has declined. Instead, there is a seasonal migration of former inhabitants to Lukomir to gather medicinal plants, make hay during the summer months, and carry on other traditional




Fig. 2 Maps of the Lukomir Highlander ethnobotanical study site. Panel **a** represents the visited study sites and panel **b** is zoomed in to demostrate the *vodenica mlinis(M)* and the Obalj water source's proximity to Donji Lukomir (DL), Gornji Lukomir (GL), and the road (dotted white line)

practices [2]. According to local informants, the number of people staying in Lukomir all winter and the number of people returning in the summer is declining. In the winter of 2007, three families stayed for the winter. In 2008 and 2009, only two families remained all winter. The winter of 2011–2012 was the first winter without inhabitants. This transition in Lukomir's cultural history was likely exacerbated by 15 m high snowdrifts, an impassable road, and relocations for work and education.

Healthcare in Lukomir

From 1950 onward, the development of the only road prompted the Highlanders to gradually relocate from Donji Lukomir (Lower Lukomir) to their current location of Gornji Lukomir (Upper Lukomir), which is now generally referred to as Lukomir (see DL and GL in Fig. 2). Before this road, Donji Lukomir provided the most efficient access to health and trade services in neighbouring regions via the Rakitnica canyon trails. Lukomir is without a primary healthcare facility, but is known to practice traditional medicine, according to Professor Sulejman Redžić.

Biodiversity in Lukomir

Approximately 60 % of all vascular plant species listed in the Flora Europaea are found in the Balkan Peninsula, making Lukomir part of a highly biodiverse region of Europe [5, 6]. Many other studies of traditional plant use for medicine and nutrition have been conducted in the Balkans, including in B&H. Three key systemic ethnobotanical surveys of B&H have recently identified hundreds of plants and thousands of preparations used in traditional human therapy [6-8]. Many of these plants are used in official pharmacopeias while others are less known and invite further ethnopharmacological studies. Many of the same uses and preparations were found across regions and ethnic groups, showing an established base of medicinal plant use. This study joins a growing collection of research whose goal is to provide an inventory and increase understanding of medicinal plants used in the Balkan Peninsula [9], including countries such as Albania [10–12], Montenegro [13], Kosovo [14], Serbia [15, 16], Bulgaria [17, 18], and Macedonia [19, 20].

Methods

Partnership, permits, and prior informed consent

This ethnobotanical study was conducted between 2007 and 2013 with the Lukomir community in Bosnia and Herzegovina, and J.F. and L.S.'s contracting agency. An international collaboration was developed with the Partnerships for Tomorrow Program, Phase II (PTP) funded by the Canadian International Development Agency (CIDA). Ferrier and Šačiragić were hosted by the University of Sarajevo and Foundation GEA+. Research permits

were issued by the Municipality of Konjic and the University of Ottawa Human Ethics Review Board (H05-09-07), with prior informed consent from Lukomir's leaders and informants. The project was compliant with Canada's tri-council guideline on research with vulnerable populations.

Study site: Lukomir, Municipality of Konjic, Bosnia & Herzegovina, Europe

An ethnobotanical study using consensus methodology was conducted with the Lukomir Highlanders of B&H in the highlands of Bjelašnica, located southwest of the capital city Sarajevo (Fig. 1). The Lukomir biocultural area is an alpine biogeographic region that is bordered closely by Mediterranean and Continental biogeographic regions within the biocultural area [21]. Many community members are descendants of a Bogomil lineage who first settled in Donji Lukomir (Lower Lukomir) (43.632 lat., 18.194 long., 1200 m a.s.l.) and eventually moved to Gornji Lukomir (Upper Lukomir, commonly referred to as Lukomir) (43.637 lat., 18.182 long., 1460 m a.s.l.) (Fig. 2).

We visited Lukomir repeatedly, in the summers of 2008 (June, July, August), 2009 (August), 2010 (June), and 2012 (August). By volunteering our help to the Highlanders while shepherding, collecting food, and stacking hay, we had more time for interviews and recruited 25 informants from Lukomir who described plants on mountain and canyon field trips, garden tours, while shepherding, or in settings of their choice. The informants were community healers who ranged in age from younger adults to elders. Fifty-six percent were women. Notes and photos were taken when participants chose to display preparation methods of plant and natural remedies. Plant vouchers, the authors' working field guide, and an iPad (Apple, Cupertino, USA) were used to display collections and photos to elders who could not venture over the mountainside, or for informant review purposes [22].

Land mines were avoided by consulting with a map from the Bosnia and Herzegovina Mine Action Center [23]. Only parts of the Lukomir territory were surveyed by BH MAC and so all plants were collected on trail sides or in areas that were constantly travelled by sheep herds.

Field work followed consensus methodology with individual semi-structured interviews during which L.S., J.F., and S.R. collected the following data: (1) specimen voucher number, (2) photo number, (3) common name, (4) scientific name, (5) family, (6) GPS coordinates, (7) altitude (m a.s.l.), (8) habitat, (9) sub-habitat, (10) flowering time and description, (11) medically active collection time, (12) use, (13) use category, (14) plant part used, (15) amount used, (16) medicine preparation method,

(17) medicine administration method, (18) medicine dosing regimen, (19) ethnographic details, (20) informant name and number, and (21) date. Duplicate vouchers were collected (when sustainable) for deposition at the University of Sarajevo Herbarium and the University of Ottawa herbarium, OTT (Ferrier 351–458).

While this work was focused on medical plant use, a non-exhaustive record of food and material uses was made in association with the medicinal plants. Due to the expense and time associated with ethnobotanical projects, we felt that including the food and material mentions would be of greater value to the Lukomir community.

Ethnobotanical analysis and statistics Human selection of plants

Consensus on an individual usage was the number of informants using the plant out of 25. For categories of phytochemical and pharmacological interest, the informant consensus factor (F_{ic}) function, created by Trotter and Logan [24], was used to supply a numerical ranking factor based on the number of use reports (n_{ur}) and the number of taxa (n_{taxa}) per usage category.

$$F_{ic} = (n_{ur} - n_{taxa})/(n_{ur} - 1)$$

Statistics and phylogenetic tree

Statistical analysis was conducted using Prism 6 software. A phylogenetic tree was constructed using TreeGraph 2.0.47–206 beta, FigTree v1.4.0 (Fig. 3). Taxa are based on the flora of B&H [25] and corrected to match accepted names in Tropicos [26] and the topology presented is based on Angiosperm Phylogeny Group III [27].

Results and discussion

Interviews

During our interviews, the Highlanders identified 58 species (including 2 subspecies) from 35 families, which were cited in 307 medicinal, 40 food, and seven material use reports and are included Table 1. Grassland habitats generated the most use reports of plants. Medicinal plant collection was greatest from mid-July to early August as many healers collected plants while in the grasslands harvesting hay.

The average consensus on use of medicinal plants was 3.5 informants out of 25, and a maximum consensus of 15 was obtained on the medicinal plants *Mentha longifolia* (L.) L. and *Salvia officinalis* L. Average food plant consensus was three. The maximum food plant consensus was eight for *Urtica dioica* L. Finally, there was a maximum consensus of two for material plants *Pinus nigra* Arnold and *Cornus mas* L.

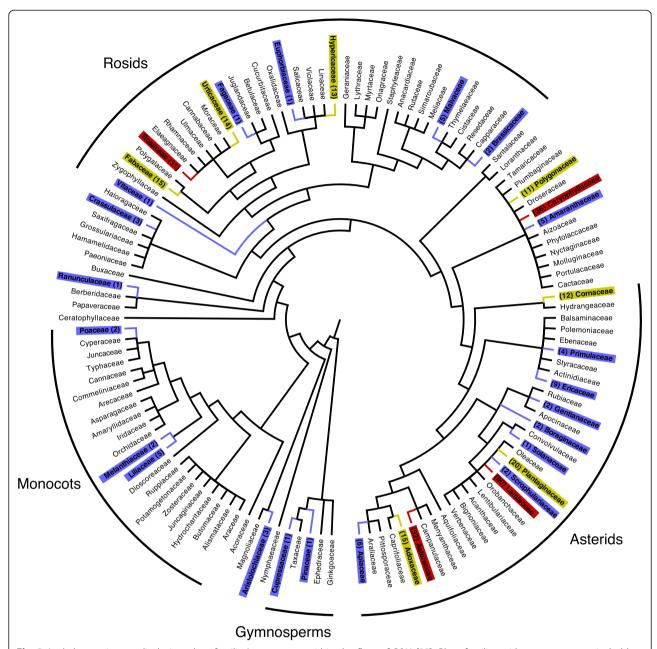


Fig. 3 A phylogenetic tree displaying plant families' use reports within the flora of B&H [25]. Plant families with use reports are in bold. The bracketed numbers beside the families indicate the total number of use reports for that family and are color coded: blue - under 10 reports; yellow - between 10 and 20 reports; red - over 30 reports. Branch lengths are not to scale

For a community of approximately 60 households, almost half of the households were interviewed. We wondered if the list of medicinal plants was small; however, when looking at our cross-cultural comparison of Cree, Highlanders and Maya we noted that while Lukomir had fewer use reports than the Maya, they had much more than the Cree [28]. This made sense to us that the Cree had less than Lukomir because of their northern location, less biodiversity and cultural assimilation via residential schools in Canada, and that Lukomir healers had fewer

reports than the Maya because the Maya live in a tropical rain forest with much greater biodiversity. Lukomir's data, within a continental, alpine and Mediterranean geography in the middle of these two extremes felt reasonable to us.

Frequency of use reports per usage category

The number of use reports per usage category (Fig. 4) varied from 1 to 72. High frequency categories included: genitourinary system disorders, panacea, pain,

Table 1 Medicinal, food, and material taxa used by the Lukomir Highlanders of Bosnia & Herzegovina

Adoxaceae Sambucus wightiana Wall. ex Wight & Arn. Haptovina Mountainside slope Amaranthaceae Chenopodium bonus-henricus L. Śćir, Good King Henry Village & Shope Amaranthaceae Smyrnium perfoliatum L. Ljaljica, Perfoliate alexanders Grassland O, Apiaceae Smyrnium perfoliatum L. Ljaljica, Perfoliate alexanders Grassland O, Apiaceae Smyrnium perfoliatum L. Ljaljica, Perfoliate alexanders Grassland O, Aristolochiaceae Smyrnium perfoliatum L. Ljaljica, Perfoliate alexanders Grassland O, Aristolochiaceae Asarum europaeum L. Kopitnilv/Kopitnjak, European wild ginger forest forest Aristolochiaceae Asarum europaeum L. Kopitnilv/Kopitnjak, European wild ginger forest Aspleniaceae Phyllitis scolopendrium (L.) Newman Podrebnica (male and female) indicated by sori Asteraceae Achillea millefolium L. Kunica, Yarrow Village & shepherd trails Asteraceae Achillea millefolium L. Kunica, Yarrow Village & shepherd trails Asteraceae Artemisia absinthium L. Pelin, Absinthe wormwood Mountainside slope Asteraceae Matricaria matricarioides (Less.) Porter ex Britton Asteraceae Taraxacum officinale F.H. Wigg.	Ea, Art Ea, Art Ch, O O, Arr O, Arr F, Qp, O-Co F, Qp, O-Co F, Amph	1 3 5 2 2 2 1	376 376 376 386 386 382
Adoxaceae Sambucus wightiana Wall. ex Wight & Arn. Haptovina Mountainside slope Amaranthaceae Chenopodium bonus-henricus L. Ścir, Good King Henry Village & Shope Amaranthaceae Smyrnium perfoliatum L. Ljaljica, Perfoliate alexanders Grassland O. Apiaceae Smyrnium perfoliatum L. Ljaljica, Perfoliate alexanders Grassland O. Apiaceae Smyrnium perfoliatum L. Ljaljica, Perfoliate alexanders Grassland O. Aristolochiaceae Smyrnium perfoliatum L. Ljaljica, Perfoliate alexanders Grassland O. Aristolochiaceae Asarum europaeum L. Kopitnili/Kopitnjak, European wild ginger forest F. Aristolochiaceae Asarum europaeum L. Kopitnili/Kopitnjak, European wild ginger forest Aspleniaceae Phyllitis scolopendrium (L.) Newman Podrebnica (male and female) indicated by sori Village & shepherd trails Asteraceae Achillea millefolium L. Kunica, Yarrow Village & shepherd trails Asteraceae Artemisia absinthium L. Pelin, Absinthe wormwood Mountainside slope Asteraceae Matricaria matricarioides (Less.) Porter ex Britton Asteraceae Matricaria matricarioides	Ea, Art Ch, O O, Arr O, Arr F, Qp, O-Co F, Qp, O-Co F, Amph	3 5 2 2 2	376 376 386 386 386
Amaranthaceae Chenopodium bonus-henricus L. Šcir, Good King Henry Village & shepherd trails Sh	Ch, O O, Arr O, Arr F, Qp, O-Co F, Qp, O-Co F, Amph	5 2 2 2	370 380 380 380
Apiaceae Smyrnium perfoliatum L. Ljaljica, Perfoliate alexanders Grassland O, Apiaceae Smyrnium perfoliatum L. Ljaljica, Perfoliate alexanders Grassland O, Apiaceae Smyrnium perfoliatum L. Ljaljica, Perfoliate alexanders Grassland O, Aristolochiaceae Smyrnium perfoliatum L. Ljaljica, Perfoliate alexanders Grassland O, Aristolochiaceae Asarum europaeum L. Kopitnik/Kopitnjak, European wild ginger forest Forest Aspleniaceae Asarum europaeum L. Kopitnik/Kopitnjak, European wild ginger forest Forest Aspleniaceae Phyllitis scolopendrium (L) Newman Podrebnica (male and female) Riparian F, Asteraceae Achillea millefolium L. Kunica, Yarrow Village & shepherd trails Asteraceae Achillea millefolium L. Kunica, Yarrow Village & shepherd trails Asteraceae Artemisia absinthium L. Pelin, Absinthe wormwood Mountainside slope Asteraceae Cichorium intybus L. Konjanik, Chicory Village & Ar shepherd trails Asteraceae Matricaria matricarioides (Less.) Porter ex Britton Kamilica, Stomaklija, Pineappleweed Village & shepherd trails Asteraceae Matricaria matricarioides (Less.) Porter ex Britton Kamilica, Stomaklija, Pineappleweed Village & shepherd trails Asteraceae Matricaria matricarioides (Less.) Porter ex Britton Kamilica, Stomaklija, Pineappleweed Village & shepherd trails Asteraceae Matricaria matricarioides (Less.) Porter ex Britton Kamilica, Stomaklija, Pineappleweed Village & shepherd trails Asteraceae Matricaria matricarioides (Less.) Porter ex Britton Kamilica, Stomaklija, Pineappleweed Village & shepherd trails Professionale Prof	O, Arr O, Arr O, Arr F, Qp, O-Co F, Qp, O-Co F, Amph	2 2 1	380
Apiaceae Smyrnium perfoliatum L. Ljaljica, Perfoliate alexanders Grassland O, Apiaceae Smyrnium perfoliatum L. Ljaljica, Perfoliate alexanders Grassland O, Aristolochiaceae Smyrnium perfoliatum L. Ljaljica, Perfoliate alexanders Grassland O, Aristolochiaceae Asarum europaeum L. Kopitnik/Kopitnjak, European wild ginger forest forest forest Aspleniaceae Phyllitis scolopendrium (L.) Newman Podrebnica (male and female) Riparian F, Asteraceae Achillea millefolium L. Kunica, Yarrow Village & shepherd trails Asteraceae Achillea millefolium L. Kunica, Yarrow Village & shepherd trails Asteraceae Artemisia absinthium L. Pelin, Absinthe wormwood Mountainside slope Asteraceae Cichorium intybus L. Konjanik, Chicory Village & shepherd trails Asteraceae Matricaria matricarioides (Less.) Porter ex Britton Kamilica, Stomaklija, Pineappleweed Shepherd trails Asteraceae Matricaria matricarioides (Less.) Porter ex Britton Kamilica, Stomaklija, Pineappleweed Village & shepherd trails Asteraceae Matricaria matricarioides (Less.) Porter ex Britton Kamilica, Stomaklija, Pineappleweed Village & shepherd trails Asteraceae Matricaria matricarioides (Less.) Porter ex Britton Kamilica, Stomaklija, Pineappleweed Village & shepherd trails Asteraceae Matricaria matricarioides (Less.) Porter ex Britton Kamilica, Stomaklija, Pineappleweed Village & shepherd trails Asteraceae Matricaria matricarioides (Less.) Porter ex Britton Kamilica, Stomaklija, Pineappleweed Village & shepherd trails Prosephered Trails Village & shepherd trails Prosephered Trails Prosephere	O, Arr O, Arr F, Qp, O-Co F, Qp, O-Co F, Amph	2 2 1	380
Apiaceae Smyrnium perfoliatum L. Ljaljica, Perfoliate alexanders Grassland O, Aristolochiaceae Asarum europaeum L. Kopitnik/Kopitnjak, European wild ginger forest F, Aristolochiaceae Asarum europaeum L. Kopitnik/Kopitnjak, European wild ginger forest F, Aspleniaceae Phyllitis scolopendrium (L.) Newman Podrebnica (male and female) indicated by sori F, Asteraceae Achillea millefolium L. Kunica, Yarrow Village & shepherd trails Asteraceae Achillea millefolium L. Kunica, Yarrow Village & shepherd trails Asteraceae Artemisia absinthium L. Pelin, Absinthe wormwood Mountainside slope Asteraceae Cichorium intybus L. Konjanik, Chicory Village & shepherd trails Asteraceae Matricaria matricarioides (Less.) Porter ex Britton Kamilica, Stomaklija, Pineappleweed Village & Shepherd trails Shitton Kateraceae Matricaria matricarioides (Less.) Porter ex Britton Kamilica, Stomaklija, Pineappleweed Village & Shepherd trails Shitton Kateraceae Matricaria matricarioides (Less.) Porter ex Britton Kamilica, Stomaklija, Pineappleweed Village & Shepherd trails Shitton Kateraceae Matricaria matricarioides (Less.) Porter ex Britton Kamilica, Stomaklija, Pineappleweed Village & Shepherd trails Shitton Kateraceae Matricaria matricarioides (Less.) Porter ex Britton Kamilica, Stomaklija, Pineappleweed Village & Shepherd trails Shepherd	O, Arr F, Qp, O-Co F, Qp, O-Co F, Amph	2	380
Aristolochiaceae Asarum europaeum L. Kopitnik/Kopitnjak, European wild ginger forest forest forest Aristolochiaceae Asarum europaeum L. Kopitnik/Kopitnjak, European wild ginger forest Aspleniaceae Phyllitis scolopendrium (L.) Newman Podrebnica (male and female) indicated by sori Asteraceae Achillea millefolium L. Kunica, Yarrow Village & shepherd trails Asteraceae Artemisia absinthium L. Pelin, Absinthe wormwood Mountainside slope Asteraceae Cichorium intybus L. Konjanik, Chicory Village & shepherd trails Asteraceae Matricaria matricarioides (Less.) Porter ex Britton Asteraceae Taraxacum officinale F.H. Wigg. Asteraceae Taraxacum officinale F.H. Wigg. Asteraceae Taraxacum officinale F.H. Wigg.	F, Qp, O-Co F, Qp, O-Co F, Amph	1	
ginger forest Aristolochiaceae Asarum europaeum L. Kopitnik/Kopitnjak, European wild ginger forest Aspleniaceae Phyllitis scolopendrium (L.) Newman Podrebnica (male and female) Riparian F, indicated by sori Asteraceae Achillea millefolium L. Kunica, Yarrow Village & shepherd trails Asteraceae Achillea millefolium L. Kunica, Yarrow Village & shepherd trails Asteraceae Artemisia absinthium L. Pelin, Absinthe wormwood Mountainside slope Asteraceae Cichorium intybus L. Konjanik, Chicory Village & shepherd trails Asteraceae Matricaria matricarioides (Less.) Porter ex Britton Asteraceae Matricaria matricarioides (Less.) Porter ex Kamilica, Stomaklija, Pineappleweed Village & shepherd trails Asteraceae Matricaria matricarioides (Less.) Porter ex Kamilica, Stomaklija, Pineappleweed Village & shepherd trails Asteraceae Matricaria matricarioides (Less.) Porter ex Kamilica, Stomaklija, Pineappleweed Village & shepherd trails Asteraceae Matricaria matricarioides (Less.) Porter ex Kamilica, Stomaklija, Pineappleweed Village & shepherd trails Asteraceae Matricaria matricarioides (Less.) Porter ex Kamilica, Stomaklija, Pineappleweed Village & shepherd trails Asteraceae Matricaria matricarioides (Less.) Porter ex Kamilica, Stomaklija, Pineappleweed Village & shepherd trails Asteraceae Matricaria matricarioides (Less.) Porter ex Kamilica, Stomaklija, Pineappleweed Village & shepherd trails Asteraceae Matricaria matricarioides (Less.) Porter ex Kamilica, Stomaklija, Pineappleweed Village & shepherd trails Asteraceae Matricaria matricarioides (Less.) Porter ex Kamilica, Stomaklija, Pineappleweed Village & shepherd trails	F, Qp, O-Co F, Amph		38.
ginger forest Aspleniaceae Phyllitis scolopendrium (L.) Newman Podrebnica (male and female) indicated by sori Asteraceae Achillea millefolium L. Kunica, Yarrow Village & shepherd trails Asteraceae Achillea millefolium L. Kunica, Yarrow Village & shepherd trails Asteraceae Achillea millefolium L. Kunica, Yarrow Village & shepherd trails Asteraceae Artemisia absinthium L. Pelin, Absinthe wormwood Mountainside slope Asteraceae Cichorium intybus L. Konjanik, Chicory Village & shepherd trails Asteraceae Matricaria matricarioides (Less.) Porter ex Britton Asteraceae Matricaria matricarioides (Less.) Porter ex Kamilica, Stomaklija, Pineappleweed Village & shepherd trails Asteraceae Matricaria matricarioides (Less.) Porter ex Kamilica, Stomaklija, Pineappleweed Village & shepherd trails Asteraceae Matricaria matricarioides (Less.) Porter ex Kamilica, Stomaklija, Pineappleweed Village & shepherd trails Asteraceae Matricaria matricarioides (Less.) Porter ex Kamilica, Stomaklija, Pineappleweed Village & shepherd trails Asteraceae Matricaria matricarioides (Less.) Porter ex Kamilica, Stomaklija, Pineappleweed Village & shepherd trails Asteraceae Matricaria matricarioides (Less.) Porter ex Kamilica, Stomaklija, Pineappleweed Village & shepherd trails Asteraceae Matricaria matricarioides (Less.) Porter ex Kamilica, Stomaklija, Pineappleweed Village & shepherd trails Asteraceae Matricaria matricarioides (Less.) Porter ex Kamilica, Stomaklija, Pineappleweed Village & shepherd trails	F, Amph	2	
indicated by sori Asteraceae Achillea millefolium L. Kunica, Yarrow Village & Ar shepherd trails Asteraceae Achillea millefolium L. Kunica, Yarrow Village & Ar shepherd trails Asteraceae Artemisia absinthium L. Pelin, Absinthe wormwood Mountainside slope Asteraceae Cichorium intybus L. Konjanik, Chicory Village & Ar shepherd trails Asteraceae Matricaria matricarioides (Less.) Porter ex Kamilica, Stomaklija, Pineappleweed Village & shepherd trails Asteraceae Matricaria matricarioides (Less.) Porter ex Kamilica, Stomaklija, Pineappleweed Village & shepherd trails Asteraceae Matricaria matricarioides (Less.) Porter ex Kamilica, Stomaklija, Pineappleweed Village & shepherd trails Asteraceae Matricaria matricarioides (Less.) Porter ex Kamilica, Stomaklija, Pineappleweed Village & shepherd trails Asteraceae Matricaria matricarioides (Less.) Porter ex Kamilica, Stomaklija, Pineappleweed Village & shepherd trails Asteraceae Matricaria matricarioides (Less.) Porter ex Kamilica, Stomaklija, Pineappleweed Village & shepherd trails Asteraceae Taraxacum officinale F.H. Wigg. Maslačak, Dandelion Village & shepherd trails			382
Asteraceae Achillea millefolium L. Kunica, Yarrow Village & shepherd trails Asteraceae Artemisia absinthium L. Pelin, Absinthe wormwood Mountainside slope Asteraceae Cichorium intybus L. Konjanik, Chicory Village & shepherd trails Asteraceae Matricaria matricarioides (Less.) Porter ex Britton Kamilica, Stomaklija, Pineappleweed Village & shepherd trails Asteraceae Matricaria matricarioides (Less.) Porter ex Kamilica, Stomaklija, Pineappleweed Village & shepherd trails Asteraceae Matricaria matricarioides (Less.) Porter ex Kamilica, Stomaklija, Pineappleweed Village & shepherd trails Asteraceae Matricaria matricarioides (Less.) Porter ex Kamilica, Stomaklija, Pineappleweed Village & shepherd trails Asteraceae Matricaria matricarioides (Less.) Porter ex Kamilica, Stomaklija, Pineappleweed Village & shepherd trails Asteraceae Matricaria matricarioides (Less.) Porter ex Samilica, Stomaklija, Pineappleweed Village & shepherd trails Asteraceae Matricaria matricarioides (Less.) Porter ex Samilica, Stomaklija, Pineappleweed Village & shepherd trails Asteraceae Matricaria matricarioides (Less.) Porter ex Samilica, Stomaklija, Pineappleweed Village & shepherd trails Asteraceae Matricaria matricarioides (Less.) Porter ex Samilica, Stomaklija, Pineappleweed Village & shepherd trails	A D C:	10	357
Asteraceae Artemisia absinthium L. Pelin, Absinthe wormwood Mountainside slope Asteraceae Cichorium intybus L. Konjanik, Chicory Village & shepherd trails Asteraceae Matricaria matricarioides (Less.) Porter ex Britton	Arr, Pm, Ch	9	358
Asteraceae Cichorium intybus L. Konjanik, Chicory Village & Ar shepherd trails Asteraceae Matricaria matricarioides (Less.) Porter ex Britton Asteraceae Matricaria matricarioides (Less.) Porter ex Shepherd trails Asteraceae Matricaria matricarioides (Less.) Porter ex Shepherd trails Asteraceae Matricaria matricarioides (Less.) Porter ex Shepherd trails	Arr, Pm, Ch	1	358
Asteraceae Matricaria matricarioides (Less.) Porter ex Britton Kamilica, Stomaklija, Pineappleweed Shepherd trails Shepherd tr	Art, O	1	396
Britton Asteraceae Matricaria matricarioides (Less.) Porter ex Britton Asteraceae Matricaria matricarioides (Less.) Porter ex Shepherd trails Asteraceae Matricaria matricarioides (Less.) Porter ex Britton Asteraceae Matricaria matricarioides (Less.) Porter ex Shepherd trails	Art, O, Ag	1	41
Britton shepherd trails Asteraceae Matricaria matricarioides (Less.) Porter ex Britton Kamilica, Stomaklija, Pineappleweed Shepherd trails Asteraceae Matricaria matricarioides (Less.) Porter ex Britton Kamilica, Stomaklija, Pineappleweed Village & Proposition Shepherd trails Asteraceae Taraxacum officinale F.H. Wigg. Maslačak, Dandelion Village & Aroshepherd trails Proposition Proposi	Pm	1	35
Britton shepherd trails Asteraceae Matricaria matricarioides (Less.) Porter ex Britton Asteraceae Taraxacum officinale F.H. Wigg. Maslačak, Dandelion Shepherd trails Pr	Pm	1	397
Britton shepherd trails Asteraceae Taraxacum officinale F.H. Wigg. Maslačak, Dandelion Village & Ar shepherd trails Pr	Pm	12	35
shepherd trails Pr	Pm	1	35
Asteraceae Tussilago farfara L. Podbijel (δ or φ), Coltsfoot Riparian O,	Arr, O, Ag, Pm	1	412
	O,Pm	4	37
Boraginaceae <i>Symphytum officinale</i> L. Gavez, Common comfrey, Boneset Riparian Ag	Ag, Bid, Art	2	383
Brassicaceae <i>Capsella bursa-pastoris</i> (L.) Medik. Rustemača, Shepherd's purse Village & Ch shepherd trails	Ch, O, Art	2	398
Caryophyllaceae <i>Silene uniflora</i> Roth ssp. <i>glareosa</i> (Jord.) † Puca, Sea campion Grassland Ar Chater & Walters	Arr, Be, O-Co	2	353
Caryophyllaceae <i>Silene uniflora</i> Roth ssp. <i>glareosa</i> (Jord.) † Puca, Sea campion Grassland Ar Chater & Walters	Arr, Be, O-Co	7	353
Caryophyllaceae <i>Silene uniflora</i> Roth ssp. <i>glareosa</i> (Jord.) † Puca, Sea campion Grassland Ar Chater & Walters	Arr, Be, O-Co	1	353
Caryophyllaceae Silene uniflora Roth ssp. glareosa (Jord.) † Puca, Sea campion Grassland Ar Chater & Walters	Arr, Be, O-Co	8	353
Caryophyllaceae Silene uniflora Roth ssp. prostrata (Gaudin) † Puca, Sea campion Grassland Ar Chater & Walters	Arr, Be, O-Co	8	350
Caryophyllaceae Silene uniflora Roth ssp. prostrata (Gaudin) † Puca, Sea campion Grassland Ar Chater & Walters	Arr, Be, O-Co	2	350
Caryophyllaceae Silene uniflora Roth ssp. prostrata (Gaudin) † Puca, Sea campion Grassland Ar Chater & Walters		7	350

 Table 1
 Medicinal, food, and material taxa used by the Lukomir Highlanders of Bosnia & Herzegovina (Continued)

Caryophyllaceae	Silene uniflora Roth ssp. prostrata (Gaudin) Chater & Walters	†	Puca, Sea campion	Grassland	Arr, Be, O-Co	1	350
Cornaceae	Cornus mas L.		Drijen, European dogwood	Deciduous forest	O-Co, F,Qp,Ps	2	384
Cornaceae	Cornus mas L.		Drijen, European dogwood	Deciduous forest	O-Co, F,Qp,Ps	2	384
Cornaceae	Cornus mas L.		Drijen, European dogwood	Deciduous forest	O-Co, F,Qp,Ps	2	384
Cornaceae	Cornus mas L.		Drijen, European dogwood	Deciduous forest	O-Co, F,Qp,Ps	2	384
Cornaceae	Cornus mas L.		Drijen, European dogwood	Deciduous forest	O-Co, F,Qp,Ps	2	384
Cornaceae	Cornus mas L.		Drijen, European dogwood	Deciduous forest	O-Co, F,Qp,Ps	2	384
Crassulaceae	Jovibarba hirta (L.) Opiz	†	Čuvarkuća, Beard of Jupiter, Hen and Eggs	Rockland	Amph	1	379
Crassulaceae	Jovibarba hirta (L.) Opiz	†	Čuvarkuća, Beard of Jupiter, Hen and Eggs	Rockland	Amph	1	379
Crassulaceae	Sedum sexangulare L.		Zednjak, Tasteless stonecrop	Rockland	Amph	1	416
Cupressaceae	Juniperus communis L.		Smreka, Common juniper	Mountainside slope	Jun, O-Co	1	399
Equisetaceae	Equisetum arvense L.		Preslica, Field horsetail	Riparian	Pm, Ch	3	36
Equisetaceae	Equisetum arvense L.		Preslica, Field horsetail	Riparian	Pm, Ch	2	36
Ericaceae	Vaccinium myrtillus L.		Borovnica, European blueberry	Mountainside slope	V, V-P	1	368
Ericaceae	Vaccinium myrtillus L.		Borovnica, European blueberry	Mountainside slope	V, V-P	5	368
Ericaceae	Vaccinium vitis-idaea L.		Brusnica, Lingonberry	Mountainside slope	V	1	38
Ericaceae	Vaccinium vitis-idaea L.		Brusnica, Lingonberry	Mountainside slope	V	2	385
Euphorbiaceae	Euphorbia myrsinites L.		Mliječavac, Myrtle spurge	Rockland	Af, S-Ch, Be	1	400
Fabaceae	Anthyllis vulneraria L.		Ranjenik, Kidney vetch	Grassland	Be, St	4	372
Fabaceae	Anthyllis vulneraria L.		Ranjenik, Kidney vetch	Grassland	Be, St	4	37
Fabaceae	Ononis spinosa L.		Gladišika, Spiny restharrow	Grassland	Be, S-Ch, Ps	3	37
Fabaceae	Trifolium pratense L.		Crvena djetelina, Red clover	Grassland	Arr, Ag, Be	2	386
Fabaceae	Trifolium repens L.		Bijela djetelina, White clover	Grassland	Ag, M, Arr	2	38
Fagaceae	Fagus sylvatica L.		Bukva, European beech	Deciduous forest	F	1	410
Gentianaceae	Gentiana lutea L.	†	Lincura, Great yellow gentian	Grassland	St, Pim	1	393
Gentianaceae	Gentiana lutea L.	†	Lincura, Great yellow gentian	Grassland	St, Pim	1	393
Hypericaceae	Hypericum perforatum L.		Kantarion, Ženska trava, St. John's wort	Grassland	Orig, Ps, Be	2	355
Hypericaceae	Hypericum perforatum L.		Kantarion, Ženska trava, St. John's wort	Grassland	Orig, Ps, Be	11	355
Lamiaceae	Mentha longifolia (L.) L.		Metvica, Nana, Horse mint	Riparian	Bid, Mol, M-C	1	413
Lamiaceae	Mentha longifolia (L.) L.		Metvica, Nana, Horse mint	Riparian	Bid, Mol, M-C	1	40
Lamiaceae	Mentha longifolia (L.) L.		Metvica, Nana, Horse mint	Riparian	Bid, Mol, M-C	15	349
Lamiaceae	Mentha pulegium L.		Verem, European pennyroyal	Riparian	Bid, Mol,	1	402

 Table 1
 Medicinal, food, and material taxa used by the Lukomir Highlanders of Bosnia & Herzegovina (Continued)

Lamiaceae	Nepeta cataria L.		Macina trava, Catnip	Rockland	O, Be	5	369
Lamiaceae	Nepeta cataria L.		Macina trava, Catnip	Rockland	O, Be	5	369
Lamiaceae	Nepeta cataria L.		Macina trava, Catnip	Rockland	O, Be	5	369
Lamiaceae	Salvia officinalis L.	†	Kadulja, Sage	Mountainside slope	S-Ch, O-Co	15	348
Lamiaceae	Salvia officinalis L.	†	Kadulja, Sage	Mountainside slope	S-Ch, O-Co	1	348
Lamiaceae	Satureja montana L.		Vrijesak, Winter savory	Rockland	S-Ch, O-Co	6	366
Lamiaceae	Satureja montana L.	†	Vrijesak, Winter savory	Rockland	S-Ch, O-Co	1	366
Lamiaceae	Teucrium montanum L.		lva, Mountain germander	Rockland	Be, S-Ch	12	352
Lamiaceae	Thymus serpyllum L.		Čubra (Crvena i Bijela), Majčina dušica, Breckland thyme	Rockland	Be, S-Ch	5	365
Lamiaceae	Thymus serpyllum L.		Čubra (Crvena i Bijela), Majčina dušica, Breckland thyme	Rockland	Be, S-Ch	7	365
Liliaceae	Convallaria majalis L.		Dudurika, Lily of the vally	Deciduous forest	Qp, F, O-Co	3	378
Liliaceae	Lilium bosniacum (Beck) Fritsch	†	Bosanski Ijiljan, Zlatan, Bosnian lily	Grassland	Arr, Be, O-Co	1	417
Liliaceae	Lilium bosniacum (Beck) Fritsch	†	Bosanski ljiljan, Zlatan, Bosnian lily	Grassland	Arr, Be, O-Co	1	417
Malvaceae	Tilia platyphyllos Scop.		Lipa, Large-leaved linden	Grassland	F, Qp	4	374
Malvaceae	Tilia platyphyllos Scop.		Lipa, Large-leaved linden	Grassland	F, Qp	1	374
Melanthiaceae	Veratrum album L.		Čemerika, European white hellebore	Grassland	Ad, Arr	2	388
Parmeliaceae	Cetraria islandica (L.) Ach		Islandski lišaj, Mašina, Iceland moss	Mountainside slope	St, Be	1	403
Pinaceae	Pinus nigra Arnold		Bor, Black pine	Mountainside slope	St, Be	1	418
Plantaginaceae	Plantago lanceolata L.		Bokvica ♀, Ribwort plantain	Grassland	Arr, Ag, Be	1	359
Plantaginaceae	Plantago lanceolata L.		Bokvica ♀, Ribwort plantain	Grassland	Arr, Ag, Be	9	359
Plantaginaceae	Plantago major L.		Bokvica, Broadleaf plantain	Village & shepherd trails	Pm, Ch	1	360
Plantaginaceae	Plantago major L.		Bokvica, Broadleaf plantain	Village & shepherd trails	Pm, Ch	9	360
Poaceae	Elymus repens (L.) Gould		Pirika, Couch grass	Grassland	Pm, Ag, Arr	1	389
Poaceae	Elymus repens (L.) Gould		Pirika, Couch grass	Grassland	Pm, Ag, Arr	1	389
Polygonaceae	Polygonum bistorta L.		Srčanik, Bistort	Grassland	Ad, Arr	11	356
Primulaceae	Primula veris L.		Jagorčevina, Cowslip	Grassland	Arr, Ad, Ps	4	373
Ranunculaceae	Helleborus odorus Waldst. & Kit. ex Willd.	†	Kukurijek, Hellebore	Grassland	Ps, Cor, F, Qp	1	394
Rosaceae	Crataegus monogyna Jacq.		Glog, Gloginje, Hawthorn	Deciduous forest	Ps, Cor, Qp	2	361
Rosaceae	Crataegus monogyna Jacq.		Glog, Gloginje, Hawthorn	Deciduous forest	Ps, Cor, Qp	8	361
Rosaceae	Prunus spinosa L.		Trn, Trnjina, Blackthorne Rakija, Brandy	Mountainside slope	Ps, F, Qp	1	405
Rosaceae	Prunus spinosa L.		Trn, Trnjina, Blackthorne Rakija, Brandy	Mountainside slope	Ps, F, Qp	1	405
Rosaceae	Prunus spinosa L.		Trn, Trnjina, Blackthorne Rakija, Brandy	Mountainside slope	Ps, F, Qp	1	405
Rosaceae	Rosa glauca Pourr.		Šipak/Šipina	Mountainside slope	O-Co, Orig	8	364
			Šipak/Šipina, Redleaf rose	Mountainside	O-Co, Orig	_	364

Table 1 Medicinal, food, and material taxa used by the Lukomir Highlanders of Bosnia & Herzegovina (Continued)

Rosaceae	Rubus idaeus L.	Malina, Raspberry	Deciduous forest	Ea, Atr	1 406
Rosaceae	Rubus saxatilis L.	Kupina, Stone bramble	Grassland	Af, S-Ch	1 407
Scrophulariaceae	Verbascum thapsus L.	Divizbina, Divizma, Great mullein	Grassland	Art, O	2 390
Solanaceae	Solanum tuberosum L.	* Krompir, Potato	Cultivated	Cult, Ch	1 408
Urticaceae	Urtica dioica L.	Žara, Kopriva, Stinging nettle	Village & shepherd trails	Art, O	1 362
Urticaceae	Urtica dioica L.	Žara, Kopriva, Stinging nettle	Village & shepherd trails	Art, O	1 362
Urticaceae	Urtica dioica L.	Žara, Kopriva, Stinging nettle	Village & shepherd trails	Art, O	5 362
Urticaceae	Urtica dioica L.	Žara, Kopriva, Stinging nettle	Village & shepherd trails	Art, O	7 362
Vitaceae	Vitis vinifera L.	* Sirće, Vinegar	Cultivated	Cult	1 409

Table 1 details the classification, names, habitat, frequency of use reports and voucher numbers of the 58 species (including 2 subspecies) identified by the Highlanders during this studyAd Adiantetalia, Af Arabidetalia flavescentis, Ag Agrostiealia, Amph Amphoricarpetalia, Arr Arrhenatheretalia, Art Artemisietalia, Atr Atropetalia, Be Brometalia erecti, Bid Bidentetalia, Ch Chenopodietalia, Cor Corynephoretalia, Cult cultivated, Ea Epilobietalia angustifoliae, F Fagetalia, Jun Juniperetalia, M-C Montio-Cardaminetalia, M Molinietalia, On Onopordetalia, O-Co Ostryo-Carpinetalia orientalis, Orig Origanetalia, Pm Plantaginetalia majoris, Ps Prunetalia spinosae, Qp Quercetalia pubescentis, S-Ch Scorzonero-Chrysopogonetalia, St Stipetalia, V Vaccinietalia, V-P Vaccinio-Piceetalia
A dagger (†) indicates European endemic taxa. An asterisk (*) indicates plants found in a garden rather than the wild

and circulatory system disorders. Medium frequency categories included: food, skin/subcutaneous cellular tissue disorders, respiratory system disorders, and ill-defined symptoms with many low frequency results (Fig. 4).

The high use of plants for genitourinary system disorders reported (20 %), especially gynaecological uses, may be linked to researcher LŠ and the majority of interviewees being female (n = 14 of 25, 56 %), as women would be more likely to have knowledge or experience of these uses and may also have been more comfortable sharing this information with a woman interviewer. However, high female input was predicted based on our survey of the literature [29].

Panacea treatments were highly cited (14 %) since they were often cross-listed as food plants, which included a number of economically important plants. High requests for panacea treatments is probably linked to diabetes, which the visiting physician cited as a top health concern. Diabetic insults affect many tissues and organs, leading to symptoms like frequent urination, neuropathy, and slow healing sores, and panacea treatments are an important resource for Highlanders with these symptoms.

Pain treatment was a high frequency usage (13 %), likely due to hard labor in wet and cold conditions. This may also be linked to heart disease which was another top health concern described by the visiting physician. These high frequency categories indicate that Highlander community members are requesting traditional medicines in line with major health concerns.

Frequency of taxa per usage category

Frequency of taxa per usage category distributions revealed the type of usages of most concern (Fig. 5). The medicinal categories employing the largest number of taxa included genitourinary system disorders, pain, and skin/subcutaneous cellular tissue disorders, indicating that these categories are of high community concern. Medium categories included food, panacea, circulatory system disorders, ill-defined symptoms, respiratory system disorders, and infections/infestations and may mark chronic or recurring health conditions that present more often than low frequency categories (four species or less). Table 2 separates the number of taxa into specific uses in their associated usage category.

High diversity (five or more taxa) was found in the following uses: panacea, internal medicine, heart trouble, genitourinary system health, stomach pain, cuts, and infections.

Informant consensus factor (F_{ic}) per usage category

For a disease level analysis, the F_{ic} values were calculated (Fig. 6). Here, 10 of the 15 categories had a F_{ic} value ≥ 0.69 , indicating a high degree of consensus among Lukomir's healers. The average F_{ic} was 0.64; to compare human medicinal plant use cross-culturally, non-medicinal categories (bee plants, materials, veterinary aids, food) were removed from this Lukomir survey for an average F_{ic} of 0.76.

These values are high in comparison to a study in East Timor where the average F_{ic} values calculated for medicinal plant use categories were 0.30 (Laklei

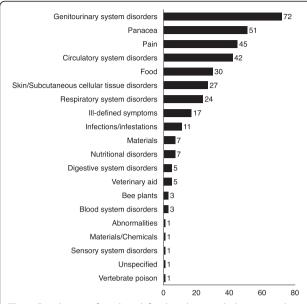


Fig. 4 Distribution of medicinal, food, and material plants according to frequency of use reports

culture) and 0.08 (Idate culture) [30]. The very low value for Idate culture may be due to their culture of secrecy surrounding medicinal plant use. Both Lukomir averages were also greater than averages calculated from a study by Amiguet et al. [31], with the Q'eqchi' Maya of Belize (average $F_{ic} = 0.62$), and the study with the Yucatec Maya of Mexico ($F_{ic} = 0.48$) [32]. This difference in F_{ic} results may be explained by recognizing that the Maya informants were from isolated villages while the Lukomir Highlanders, although transhumant, share a single village where they

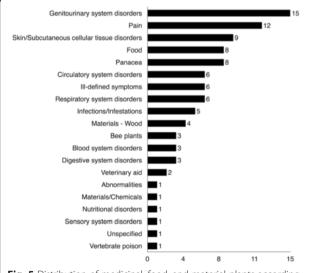


Fig. 5 Distribution of medicinal, food, and material plants according to frequency of taxa

traditionally stayed all winter, snow-locked, and where the interviews were conducted.

These results indicate that these plants are well known in a well defined community-based traditional knowledge system. When consensus is high, these categories are more likely to be active in condition-related pharmacological assays [33].

Analysis of medicinal plant families

As a first step to identifying key plant families, the number of medicinal, food, and material species by family was ranked (Fig. 7). The three most diverse families were the Lamiaceae (7 species), Asteraceae (6), and Rosaceae (5).

Four medicinal taxa were cross listed as foods, showing that medicinal and food plant categories are not considered mutually exclusive. These traditional foods are often cited for having disease preventing properties and the loss of traditional diets is associated with the rise of chronic conditions such as heart disease and diabetes [1, 34].

The phylogeny (Fig. 3) links plant families to their use reports. Among the top three families, Lamiaceae had 80 use reports (77 medicinal) (Table 1). The Lamiaceae in Lukomir flourish in the Mediterranean environment on the south-facing dolomite slopes of the Raktinica Canyon. The Lukomir cultural area is a refuge of wild endemic Lamiaceae taxa, as indicated by our ongoing floristic survey. The Caryophyllaceae family also had high use (36 use reports, all medicinal) (Table 1) and is often found fringing village trails and grasslands. Asteraceae received 32 (30 medicinal) use reports (Table 1), which is not surprising given the family's cosmopolitan distribution throughout Lukomir's alpine, Mediterranean, and continental biogeographical regions.

Traditional medicinal plant preparation

Leaves are the plant part cited most often by the Highlanders (Fig. 8). Infusions were the most common preparation (Fig. 9), as was found in several other studies of B&H [6–8]). Some taxa were included in family *čaj* (infusion) collections, not necessarily viewed as medicine but consumed after mealtime for their general health benefits [1].

Plant usage compared to other studies in Bosnia & Herzegovina

In comparison with other ethnobotanical surveys of medicinal plants used in B&H [6–8]) ten species (including subspecies) in our research have not previously been reported (other than in our previous publication from the same project [1]): *Elymus repens* (L.) Gould, *Euphorbia myrsinites* L., *Jovibarba hirta* (L.) Opiz, *Lilium bosniacum* (Beck) Fritsch, *Matricaria matricarioides* (Less.) Porter ex Britton, *Phyllitis*

Table 2 The number of taxa for specific uses per usage category

Usage category	Number of taxa
Ailment prophylaxis	1
Bee plants	
Honey	3
Blood system disorders	
Blood clots	1
Circulation	2
Circulatory system disorders	
Heart trouble	5
Digestive system disorders	
Diarrhoea	1
Hard stomach in children	1
Liver aid	1
Food	
Vegetables	4
Beverage	1
Candy	1
Preserve, jam	2
Coffee substitute	1
Genitourinary system disorders	
Female infertility	1
Genitourinary system health	5
Kidney and bladder pain/stones	2
Urinary tract and kidney health	4
Heavy or irregular periods	2
Infection	3
Urinary tract and kidney infection/cleanser	1
Vaginal discharge	2
III-defined symptoms	
Internal medicine	6
Infections/infestations	
Cold symptoms	1
Wounds	1
Fever	3
Materials	
Flute and violin	1
Furniture	1
Rake	1
Shingle	1
Tools	1
Materials/Chemicals	
Teeth cleaning	1
Nutritional disorders	
Nutritional deficiency/low iron	1

Table 2 The number of taxa for specific uses per usage category *(Continued)*

Pain		
Chest pain	2	
Ear pain (children)	1	
Eye pain	1	
Headache	2	
Menstrual cramps and stomach pain	1	
Pain under ribs	1	
Stomach pain	5	
Panacea		
Cure all	8	
Respiratory system disorders		
Asthma cough and chest pains	3	
Cough/infection	4	
Skin/Subcutaneous cellular tissue disorders		
Condylomata acuminata (warts)	2	
Skin infection and irritations	1	
Cuts and infections	5	
Swollen skin and fat deposits under the skin	1	
Unspecified		
Unspecified	1	
Vertebrate poison		
Chicken poison	1	
Veterinary aid		
Antivenin for sheep	1	
Nit shampoo for sheep	1	

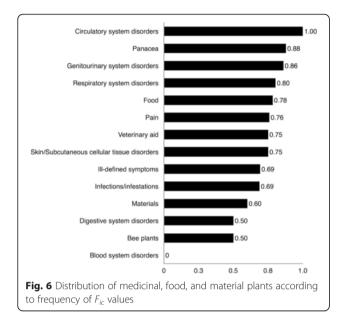
Table 2 presents the number of taxa assigned specific uses and their associated usage category

scolopendrium (L.) Newman, Rubus saxatilis L., Silene uniflora Roth ssp. glareosa (Jord.) Chater & Walters, Silene uniflora Roth ssp. prostrata (Gaudin) Chater & Walters, Smyrnium perfoliatum L. (Table 3). New medicinal uses not reported in any of the aforementioned systematic surveys were cited for a total of 29 species, including the ten newly reported species.

Use of rare and endemic plants

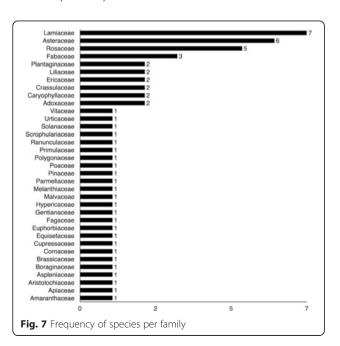
This study considers endemics in the context of Flora Europaea and did not consider garden plants as endemics. Garden plants listed in our survey, such as potato, have been denoted in Table 1. It was observed that Lukomir is a wild refuge for many european endemics. For example, sage was never found in the garden, and was only located once, halfway down Europe's largest canyon.

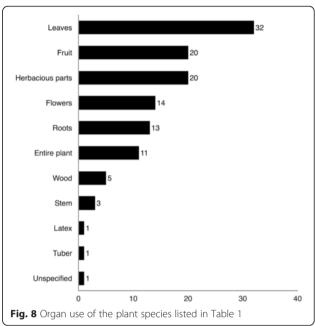
The Highlanders use eight endemic plant species: Helleborus odorus Waldst. et Kit., Gentiana lutea L., Lilium bosniacum (Beck) Fritsch, Silene uniflora Roth



ssp. glareosa (Jord.) Chater & Walters., Silene uniflora Roth ssp. prostrata (Gaudin) Chater & Walters, Salvia officinalis L., Jovibarba hirta (L.) Opiz, and Satureja montana L. Of the total medicinal plant use, 13 % is endemic flora. This is not surprising, since the Lukomir Highlanders are an indigenous community inhabiting one of Europe's most diverse biological areas [5, 6].

Lilium bosniacum, Gentiana lutea L., Silene uniflora Roth ssp. prostrata (Gaudin) Chater & Walters and Jovibarba hirta (L.) Opiz, are among the species which have not been listed in previous traditional medicine research in B&H (Table 1).





The Highlanders uses the root of *Gentiana lutea* L. have not been reported in other studies in the country (Table 1).

Lilium bosniacum (Beck) Fritsch, the Bosnian Lily, is endemic to the central Dinaric Alps whose taxonomic status has been much debated [35]. Studies have come to differing conclusions as to whether *L. bosniacum* is a distinct species, a subspecies or a variety of *L. carniolicum* [35–37]). Recent molecular cytogenic studies have found evidence to support *L. bosniacum's* status as a distinct species [35, 37]. According to Tropicos, *Lilium bosniacum* (Beck) Fritsch has species rank [38].

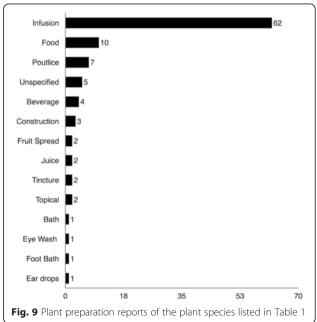


Table 3 A comparison of this study's reported plants with other ethnobotanical studies in Bosnia and Herzegovina

Genus species	Plant usage reported in other studies
Achillea millefolium L.	Y [8, 29, 39]
Anthyllis vulneraria L.	Y [8, 29, 39]
Artemisia absinthium L.	Y [6–8, 29]
Asarum europaeum L.	Y [8]
Capsella bursa-pastoris (L.) Medik.	Y [6, 8, 29, 39]
Cetraria islandica (L.) Ach	Y [6–8]
Chenopodium bonus-henricus L.	Y [39]
Cichorium intybus L.	Y [6, 8, 29, 39]
Convallaria majalis L.	Y [8]
Cornus mas L.	Y [6, 8, 39]
Crataegus monogyna Jacq.	Y [6–8, 29, 39]
Elymus repens (L.) Gould	N
Equisetum arvense L.	Y [8, 29]
Euphorbia myrsinites L.	N
Fagus sylvatica L.	Y [8, 39]
Gentiana lutea L.	Y [6, 8]
Helleborus odorus Waldst. & Kit. ex Willd.	Y [8]
Hypericum perforatum L.	Y [6-8, 29, 39]
Jovibarba hirta (L.) Opiz	N
Juniperus communis L.	Y [6–8]
Lilium bosniacum (Beck) Fritsch	N
<i>Matricaria matricarioides</i> (Less.) Porter ex Britton	N
Mentha longifolia (L.) L.	Y [6–8, 39]
Mentha pulegium L.	Y [6-8, 29, 39]
Nepeta cataria L.	Y [6, 8, 29]
Ononis spinosa L.	Y [6–8, 39]
Phyllitis scolopendrium (L.) Newman	N
Plantago lanceolata L.	Y [6–8, 39]
Plantago major L.	Y [6–8, 39]
Polygonum bistorta L.	Y [7, 8, 39]
Primula veris L.	Y [8, 39]
Prunus spinosa L.	Y [7, 8, 39]
Rosa glauca Pourr.	Y [39]
Rubus idaeus L.	Y [6–8, 39]
Rubus saxatilis L.	N
Salvia officinalis L.	Y [6–8, 29, 39]
Sambucus ebulus L.	Y [6, 7, 29]
Sambucus nigra L.	Y [6–8, 39]
Satureja montana L.	Y [6–8, 29, 39]
Sedum sexangulare L.	Y [29]
Silene uniflora Roth ssp. glareosa (Jord.) Chater & Walters	N

Table 3 A comparison of this study's reported plants with other ethnobotanical studies in Bosnia and Herzegovina (*Continued*)

N
N
Y [6, 7]
Y [6–8, 29, 39]
Y [6–8, 29, 39]
Y [6–8, 29]
Y [8, 29, 39]
Y [6–8]
Y [6, 7, 39]
Y [6, 7, 39]
Y [6–8, 29, 39]
Y [6–8, 29, 39]
Y [6–8, 39]
Y [6, 8, 39]
Y [8]
Y [7, 8]
Y [6, 7]

Table 3 presents which plants have been cited in other studies in B&H

Lilium bosniacum has been classified as a rare and vulnerable taxon in the pending edition of the Red Book of B&H. Despite not being its typical habitat, *L. bosniacum* is found in Bjelašnica [35]. One informant in Lukomir cited two uses for *L. bosniacum*.

Salvia officinalis L. (Kadulja, sage) was not found in gardens, but growing wild. In nearby Albania, this plant is an important export product to Western Europe and the United States [39]. This plant was cited a large number of times in the 2007 systemic study of the country's plant use [8].

Post Bosnian War development, conservation, and the dietary shift in Lukomir

Recent changes have deteriorated the health and environment status in Lukomir. Before 1997, three *vodenica mlini* (hydro powered cereal mills) conducted the process of removing hard seed coats from Lukomir's cereal crops. The Vodenica waterway runs from the peak of Obalj mountain and down through the canyons of the Rakitnica (Fig. 2). Troughs handcrafted from the hardwood *Fagus sylvatica* L. (*Bukva*, Beech) funneled the *vodenica* and hydro powered the wooden turbines constructed of *F. sylvatica* vanes and axils (Fig. 10). The turbine turned one of the two hand fashioned grinding stones that produced wholegrain cereal flour. Our informants indicated that the cereals routinely grown and milled in Lukomir were: *Avena sativa* L. (*Zob*, Oat), *Secale sereale* L. (*Raž*, Rye), *Hordeum vulgare* L. (*Ječam*,

Barley), *Triticum aestivum* L. (*Pšenica*, Wheat), and *Zea mays* L. (*Kukuruz*, Corn).

Once powered by the spring rains and snowmelt, the mills are now in disuse on the edge of Donji Lukomir (see M, Fig. 2). The local cereal crops are no longer cultivated and milled and have been replaced by imported soft white wheat flour. When asked why the mlini are not used, informants explained that in 1997, 1 year after the Bosnian War, water diversion began in Lukomir. Water pipelines were placed at the mouth of the Obalj mountain spring to share water with lower elevation communities in the Municipality of Konjic. Following diversion, the waterways began to dry up by mid-June, leaving the mills devoid of running water. There was no hydro power available for milling the June, July, and September cereal harvests. This water work development caused the collapse of the vodenica mlini, cultivation of indigenous cereal landraces, and Lukomir's organic multigrain diet. As running the mills involved considerable physical effort, a source of exercise was also lost.

Water work diversion lead to a community-wide dietary shift. Many locals now depend on a food truck that delivers white flour once per week. The time spent working to produce their own multigrain flour is gone, and the diet and lifestyle shift is contributing to

Lukomir's greatest health concerns: heart disease and diabetes [1].

All of the rare and endemic flora and many other species listed in (Table 1) are found in the area from Obajl (1874 m a.s.l.) to the Rakitnica River (640 m a.s.l.). These areas are now more endangered because of the water work diversion and ongoing habitat loss. Although all people from B&H should have equal and shared access to water, this particular development was placed in the centre of one of the most biogeographically sensitive areas of both the country and continent without sufficient consultation and foresight.

The collapse of Lukomir's traditional food system comes at a time when tourism is increasing in the community and B&H is modelling itself as an international destination to provide an experience of European traditional culture. The region's flora and organic multigrain products are popular attractions among hiking enthusiasts and health conscious visitors to the Dinaric Alps. Many women in the community depend on tourism as they open their homes to tourists, serve food, teas, and coffee, and sell their knitted merchandise. Planning for a self-sufficient future for the Lukomir Highlanders should include preservation of the *vodenica mlini* as a unique cultural technology, an attraction for visitors to the area and a contributor to a healthier lifestyle.



Fig. 10 A vodenica mlini (hydro mill) on the dried up Vodenica waterway in July

Conclusions

Although post war development has contributed to the erosion of the self-sustaining traditional lifestyle of the Lukomir Highlanders, our results demonstrate that they continue to have a strong traditional medicine and gathered food system. This traditional knowledge must continue to be valued and maintained in planning for a durable, self-sufficient future for the Lukomir Highlanders. In addition, special emphasis should be placed on the preservation of the *vodenica mlini* (hydro cereal mills) - a unique cultural technology and visitor attraction that contributes to a traditionally healthy diet and lifestyle.

Abbreviations

B&H: Bosnia and Herzegovina; DL: Donji Lukomir; GL: Gornji Lukomir; CIDA: Canadian International Development Agency; BH MAC: Bosnia and Herzegovina Mine Action Centre; $F_{\rm ic}$: Informant consensus factor.

Competing interests

The authors declare that they have no competing interests.

Authors' contributions

JF: conceived project, funded project, established collaboration, designed and carried out ethnobotany, plant ID, and produced text, figures and tables. LŠ: established collaboration, conceived project, funded project, designed and carried out ethnobotany, assisted in writing and producing tables. ECHC: assisted in writing and producing figures. RLG: assisted in research, writing and producing tables and figures. ST: participated in design, local collaboration, plant ID, logistics and helped to draft the manuscript. AC: funded project, participated in design, coordination and helped to draft the manuscript. EA: funded project, participated in design, coordination and helped to draft the manuscript. SR: funded project, established local collaboration, participated in design, coordination, plant ID, and helped to draft the manuscript. JTA: funded project, participated in design, coordination and helped to draft the manuscript. JTA: funded project, participated in design, coordination and helped to draft the manuscript. JTA: funded project, participated in design, coordination and helped to draft the manuscript. SR: funded project, participated in design, coordination and helped to draft the manuscript. HI authors read and approved the final manuscript.

Acknowledgements

We would like to thank the Lukomir Highlanders for their hospitality, guidance, and for sharing their knowledge. We thank the Municipality of Konjic, Foundation GEA+, and the University of Sarajevo, Department of Biology for logistic support. Many thanks to JF's doctoral committee members Nancy Turner, Naomi Cappucino, Christiane Charest, Alexandre Poulain, and Julian Starr. We thank Ammar Saleem for laboratory assistance. We thank members of GEA+, Kujundzić Family, Alikadić family, Elivra Jahić, Sedik Velić and Adnan Šačiragić for photography, field work, and translation assistance. We thank Emcarta Inc. for funding editorial services by Sonja Campbell and the research assistant position of RLG.

JF and LŠ were supported by the Canadian International Development Agency (Association of Universities and Colleges Canada, Partnerships for Tomorrow Program, Phase II) travel grant. JF was supported by National Science and Engineering Research Council of Canada's (NSERC) Alexander Graham Bell Post Graduate Scholarship, Mitacs Elevate Postdoctoral Fellowship, and Indspire. JTA acknowledges NSERC discovery funding.

Author detail

¹Department of Biology, University of Ottawa, Gendron Hall Room 160, 30 Marie Curie, Ottawa K1N 6 N5ON, Canada. ²Institute of Economic Botany, The New York Botanical Garden, 200th Street and Kazimiroff Blvd, The Bronx, NY 10458-5126, USA. ³Department of Chronic Diseases, OHRI The Ottawa Hospital, University of Ottawa OBGYN Suite 8425, 501 Smyth Rd, Ottawa K1Y 4E9ON, Canada. ⁴Emcarta Inc., 32 Lewis Street, Ottawa K2P 0S3ON, Canada. ⁵Department of Obstetrics and Gynecology, University of Ottawa / the Ottawa Hospital, 501 Smyth Road, Ottawa K1H 8 L6ON, Canada. ⁶Department of Botany, Center of Ecology and Natural Resources, University of Sarajevo,

Hrasnička cesta 15, 71210 Sarajevo, Bosnia and Herzegovina. ⁷Université de Montréal, Institut de recherche en biologie végétale, Jardin botanique de Montréal 4101 rue Sherbrooke Est, Montréal H1X 2B2QC, Canada. ⁸Foundation GEA+, Kranjčevićeva 41, 71000 Sarajevo, Bosnia and Herzegovina.

Received: 5 November 2015 Accepted: 6 November 2015 Published online: 25 November 2015

References

- Ferrier J, Šačiragić L, Chen ECH, Trakić S, Saleem A, Alikadić E, et al. Ways the Lukomir Highlanders of Bosnia and Herzegovina treat diabetes. In: Pieroni A, Quave CL, editors. Ethnobotany and biocultural diversities in the Balkans. New York: Springer; 2014. p. 13–28. http://www.bit.ly/1LaXY4B Accessed 18 Oct 2015.
- Nikolić S, Šarančić Logo A. Lukomir. Tradition and change in a Bosnian Village. Vernac Archit. 2011;42:53–66.
- Marjanović D, Kapur L, Drobnic K, Budowle B, Pojskic N, Hadziselimovic R. Comparative study of genetic variation at 15 STR loci in three isolated populations of the Bosnian mountain area. Hum Biol Int Rec Res. 2004;76:15–31.
- Tourism Association of Federation of Bosnia and Herzegovina. Lukomir Umoljani Sarajevo Region. 2005. http://www.bhtourism.ba/eng/lukomir. wbsp Accessed 27 July 2014.
- European Environment Agency. Biodiversity 'hot spots' in the pan-European region. http://www.eea.europa.eu/data-and-maps/figures/biodiversity-hotspotsin-the-pan-european-region Accessed 23 May 2013.
- Šarić-Kundalić B, Dobeš C, Klatte-Asselmeyer V, Saukel J. Ethnobotanical survey of traditionally used plants in human therapy of east, north and north-east Bosnia and Herzegovina. J Ethnopharmacol. 2011;133:1051–76.
- Šarić-Kundalić B, Dobeš C, Klatte-Asselmeyer V, Saukel J. Ethnobotanical study on medicinal use of wild and cultivated plants in middle, south and west Bosnia and Herzegovina. J Ethnopharmacol. 2010;131:33–55.
- Redžić S. The ecological aspect of ethnobotany and ethnopharmacology of population in Bosnia and Herzegovina. Coll Antropol. 2007;31:869–90.
- Pieroni A, Quave CL, editors. Ethnobotany and biocultural diversities in the Balkans. New York: Springer; 2014.
- Pieroni A, Dibra B, Grishaj G, Grishaj I, Maçai SG. Traditional phytotherapy of the Albanians of Lepushe, Northern Albanian Alps. Fitoterapia. 2005;76:379–99.
- 11. Pieroni A. Local plant resources in the ethnobotany of Theth, a village in the Northern Albanian Alps. Genet Resour Crop Evol. 2008;55:1197–214.
- Pieroni A, Nedelcheva A, Hajdari A, Mustafa B, Scaltriti B, Cianfaglione K, et al. Local knowledge on plants and domestic remedies in the mountain villages of Peshkopia (Eastern Albania). J Mt Sci. 2014;11:180–93.
- Menković N, Šavikin K, Tasić S, Zdunić G, Stešević D, Milosavljević S, et al. Ethnobotanical study on traditional uses of wild medicinal plants in Prokletije Mountains (Montenegro). J Ethnopharmacol. 2011;133:97–107.
- Mustafa B, Hajdari A, Pajazita Q, Syla B, Quave CL, Pieroni A. An ethnobotanical survey of the Gollak region, Kosovo. Genet Resour Crop Evol. 2012:59:739–54.
- Jarić S, Popović Z, Mačukanović-Jocić M, Djurdjević L, Mijatović M, Karadžić B, et al. An ethnobotanical study on the usage of wild medicinal herbs from Kopaonik Mountain (Central Serbia).
 J Ethnopharmacol. 2007;111:160–75.
- Zlatković BK, Bogosavljević SS, Radivojević AR, Pavlović MA. Traditional use
 of the native medicinal plant resource of Mt. Rtanj (Eastern Serbia):
 ethnobotanical evaluation and comparison. J Ethnopharmacol.
 2014;151:704–13.
- 17. Ivancheva S, Stantcheva B. Ethnobotanical inventory of medicinal plants in Bulgaria. J Ethnopharmacol. 2000;69:165–72.
- Kulfur S, Sami S. Medicinal plants used in Isperih (Razgrad-Bulgaria) district. Turkish J Pharm Sci. 2009;6:107–24.
- Rexhepi B, Mustafa B, Hajdari A, Rushidi-Rexhepi J, Quave CL, Pieroni A. Traditional medicinal plant knowledge among Albanians, Macedonians and Gorani in the Sharr Mountains (Republic of Macedonia). Genet Resour Crop Evol. 2013;60:2055–80.
- Pieroni A, Rexhepi B, Nedelcheva A, Hajdari A, Mustafa B, Kolosova V, et al.
 One century later: the folk botanical knowledge of the last remaining Albanians of the upper Reka Valley, Mount Korab, Western Macedonia.
 J Ethnobiol Ethnomed. 2013;9:22.

- European Environment Agency. Natura 2000. Biogeographic regions of Europe. 2012.
- Thomas E, Vandebroek I, Van Damme P. What works in the field? A
 comparison of different interviewing methods in ethnobotany with special
 reference to the use of photographs. Econ Bot. 2007;61:376–84.
- The Bosnia and Herzegovina Mine Action Centre. Bjelašnica area map. [http://trekkingbosnia.com/en/images/map/bjelasnica_mines.jpg] Accessed 18 Oct 2015.
- Trotter R, Logan M. Informant consensus: a new approach for identifying potentially effective medicinal plants. In: Etkin N, editor. Plants in indigenous medicine and diet: biobehavioural approaches. Bedford Hills: Redgrave Publishers; 1986. p. 91–112.
- 25. Domac R. Mala Flora Hrvatske I Susjednih Područja. Školska Knijga: Zagreb;
- Missouri Botanical Garden. Tropicos. http://www.tropicos.org/ Accessed 10 Oct 2013.
- Angiosperm Phylogeny Group. An update of the Angiosperm Phylogeny Group classification for the orders and families of flowering plants: APG III. Bot J Linn Soc. 2009;161:105–21.
- Ferrier J. Ethnobotany, Pharmacology, and Metabolomics of Antidiabetic Plants used by the Eeyou Istchee Cree, Lukomir Highlanders, and Q'eqchi' Ma-ya. University of Ottawa: The New York Botanical Garden; 2014. http://bit.ly/10ETqbH Accessed 18 Oct 2015.
- Redžić S. Wild medicinal plants and their usage in traditional human therapy (Southern Bosnia and Herzegovina, W. Balkan). J Med Plants Res. 2010:4:1003–27.
- Collins S, Martins X, Mitchell A, Teshome A, Arnason JT. Quantitative ethnobotany of two east timorese cultures. Econ Bot. 2006;60:347–61.
- 31. Amiguet V, Arnason JT, Maquin P, Cal V, Vindas P, Poveda L. A consensus ethnobotany of the Q'eqchi' Maya of Southern Belize. Econ Bot. 2005;59:29–42.
- Heinrich M. Ethnobotany and its role in drug development. Phytother Res. 2000:14:479–88.
- Leaman D, Arnason JT, Yusuf R, Sangat-Roemantyo H, Soedjito H, Angerhoferc C. Malaria remedies of the Ken- yah of the Apo Kayan, West Kalimantan, Indonesian Borneo: a quantitative assessment of local consensus as an indicator of biological efficacy. J Ethnopharmacol. 1995;49:1–16.
- Johns T, Chapman L. Phytochemicals ingested in traditional medicines as modulators of energy metabolism. In: Arnason JT, Mata R, Romeo J, editors. Phytochemistry of medicinal plants. New York: Springer; 1995. p. 161–88.
- Muratović E, Bogunić F, Šoljan D, Siljak-Yakovlev S. Does Lilium bosniacum merit species rank? A classical and molecular-cytogenetic analysis. Plant Syst Evol. 2005;252:97–109.
- Rešetnik I, Liber Z, Satovic Z, Cigić P, Nikolić T. Molecular phylogeny and systematics of the Lilium carniolicum group (Liliaceae) based on nuclear ITS sequences. Plant Syst Evol. 2007;265:45–58.
- Muratović E, Robin O, Bogunić F, Šoljan D, Siljak-Yakovlev S. Karyotype evolution and speciation of European lilies from Lilium sect. Liriotypus Taxon. 2010;59:165–75.
- Missouri Botanical Garden. Tropicos: Lilium bosniacum (Beck) Fritsch http://tropicos.org/Name/100215787 Accessed 18 October 2015.
- Pieroni A. People and plants in l\u00e8push\u00e8 traditional medicine, local foods and post-communism in a Northern Albanian Village. In: Pardo-de-Santayana M, Pieroni A, Puri R, editors. Ethnobotany in the new europe: people, health and wild plant resources. Bergham Books; New York 2010. p. 17–48.

Submit your next manuscript to BioMed Central and take full advantage of:

- Convenient online submission
- Thorough peer review
- No space constraints or color figure charges
- Immediate publication on acceptance
- Inclusion in PubMed, CAS, Scopus and Google Scholar
- Research which is freely available for redistribution

Submit your manuscript at www.biomedcentral.com/submit

