

The impact of interactive synchronous HyFlex model on student academic performance in a large active learning introductory college design course

Nathan J Mentzer¹ · Tonya M Isabell² · Lakshmy Mohandas³

Accepted: 23 March 2023 © The Author(s), under exclusive licence to Springer Science+Business Media, LLC, part of Springer Nature 2023

Abstract

HyFlex learning environments have been meeting the unique needs of students and institutions for nearly 20 years. However, it was the pandemic that gave HyFlex its widespread acceptance and application. Literature suggests that HyFlex may now be considered part of the new norm in education and therefore, further study is needed on how it affects both teaching and learning. Our flipped design thinking course leverages active learning requiring the instructor and students to interact extensively. We piloted a specific version of HyFlex we named "Interactive Synchronous HyFlex" where students can participate on a daily basis in person or synchronously online. In this specific instance of HyFlex we explore: (1) Does student academic performance differ in the HyFlex environment compared to the Face to Face only environment? And (2) Does student academic performance differ based on how they chose to participate in the HyFlex course? Data were collected for this quasi-experimental study design on overall semester grades and three significant design projects during the semester. We compared the course offered as a Face to Face only experience to the course offered as a HyFlex course enabling remote participation. Second, we parse students in the HyFlex course into two categories: those who did not participate remotely vs. those who participated remotely once or more times. Students in the HyFlex course had a significantly different grade distribution earning more A's and more F's than their Face to Face only counterparts. Given the positive results of the Interactive Synchronous HyFlex approach, we plan to continue implementing it in our introductory design course though we will increase our attention on the remote students as they may need additional scaffolding to be successful.

Keywords HyFlex · Student Academic performance · Design thinking · Undergraduate education · Active learning · Flipped Course · COVID · Student

Extended author information available on the last page of the article

Learning, Online · Face to face · Remote · Quarantine · Freshman course · Microsoft TEAMS · Blended learning · Pandemic

Introduction

The COVID-19 pandemic changed the way instructors and students interacted with each other almost literally overnight for many institutions of higher education. Dense Face to Face only classrooms were no longer safe places for students. Of the many challenges universities faced, one was continuing to actively engage students in project-based learning environments where learning hinged on students' interactions with each other, the instructor and the course content amid a global pandemic. After a brief online only approach, Purdue University resumed Face to Face education in the Fall of 2020 as did about one-half of the other universities in the United States. Along with other universities that returned to Face to Face instruction, we grappled with finding an effective dynamic teaching model that would address the needs of Face to Face students, allow campuses to maintain social distance and not exclude students who were temporarily unable to be in the classroom physically. To facilitate Face to Face instruction in a dynamic and unpredictable Fall semester, where a number of students might be unable to come to the classroom for one or more meetings, the HyFlex model emerged as an appropriate model for our introductory design course based on previous literature (Beatty, 2019; Raes et al., 2020). While recently established, the HyFlex model has many variations and has historically been successful. Literature documenting implementation has been situated in planned environments where students knowingly committed to this approach at the time of enrollment in the program or university. One aspect of this model that instructors struggled with historically was providing students who are participating online with similar experiences as those participating face to face. Some of those challenges included sharing materials, keeping students' attention, and allowing for group work to create that sense of community (Bond, 2016). Students' academic success is a key focus of university classrooms and essential for retention (Hamann et al., 2021; Millea et al., 2018). Previous research on the HyFlex model has been primarily implemented in lecture-based environments and summarized in three meta-analyses (Beatty, 2019; Detienne et al., 2018; Raes et al., 2020). These meta-analyses share mixed results such that some studies indicate improved students' academic performance in HyFlex classrooms (Lightner & Lightner-Laws, 2016), while others show a decrease (He et al., 2015) or no difference (Lakhal et al., 2014; Miller et al., 2013; Rhoads, 2020).

The pandemic provided an opportunity to investigate a variation of the general HyFlex approach we call *Interactive Synchronous HyFlex*. This model is potentially unique in that students can choose on a daily basis if they would engage in our design thinking course physically in the classroom or remotely online. Each student is in the same section of the course, but the way in which they engage could vary from online to Face to Face daily without advanced planning. Further, all students (regardless of physical location) engage with each other and their instructor synchronously to foster community and teamwork. While this model was developed during the pandemic, this study contributes to understanding what educational approaches may emerge

in the new 'norm' by contributing to our understanding of how this approach might impact students' academic performance. To get a better understanding of student academic performance in this setting, we compared a course historically offered as Face to Face only (Fall 2019) to the same course offered as Interactive Synchronous HyFlex (Fall of 2020). The HyFlex version of the course included the same learning outcomes and assignments with only slight adjustments for a blending of concurrent Face to Face and synchronous online delivery using Microsoft TEAMS software running on student devices. While previous literature suggests a HyFlex model was likely to be successful, we have a very active classroom targeting freshmen students in a residential undergraduate degree who were not expecting a HyFlex environment. Based on the unique demographics of our students and university environment, we were concerned about the impacts of this model on academic performance of students. To investigate, we report on two related studies. First, we compared grades from an introductory college level design thinking course offered in two different modalities: Face to Face implemented in the Fall of 2019 and Interactive synchronous HyFlex offered during the Fall of 2020. Second, we more deeply interrogated grade data from the HyFlex course modality (Fall of 2020) to identify if students who came to class physically had grades that differed from students who chose to participate one or more times remotely.

Literature review

HyFlex

HyFlex or Hybrid Flexible Learning Environments began to develop around 2005 according to Beatty (2019). The term "HyFlex" has a broad definition and is used to describe a variety of different approaches. The common theme among these variations is that students have flexibility in how they participate in learning experiences (Hrastinski, 2019; Van Doorn & Van Doorn, 2014). In some cases, a course is offered as a Face to Face course or an Online course where students choose which participation method is best for them prior to the term start and they are in that section of the course with that particular participation mode for the duration of the term (Coates et al., 2004). In other instances, students can choose on a day-by-day basis if they will attend in person or online that day. Online or remote participation also has varying specific methods of implementation from synchronously meeting with the Face to Face peers, to synchronously meeting separately with only remote peers or asynchronously engaging in course material some time during a short period of time (perhaps a day or a week).

The purpose and relationship between the Face to Face learning opportunities and the online learning opportunities can also vary. In some cases, the Face to Face learning experience is the primary delivery method and students who are not able to be there have an online option as a "backup plan". In other cases, the course materials are online and students can attend class as needed more like a help session or semi-structured office hours/study group lead by an instructor (Ituma, 2011). Motivation to offer HyFlex environments has historically varied from expanding capacity by engaging more learners using the same physical space to maintaining business as usual during emergencies such as campus closures due to local or international events including wildfires and earthquakes (Samuel et al., 2019). HyFlex provides students with additional autonomy. Student autonomy is a key to meeting students basic psychological needs according to Self Determination Theory (Vansteenkiste & Ryan, 2013) and therefore providing autonomy in terms of participation method has been theorized to increase student sense of motivation for learning (Kyei-Blankson & Godwyll, 2010; Malczyk, 2019). Despite the benefit of flexibility and technological competence the HyFlex model offers for students, HyFlex comes with some challenges for instructors who are designing and implementing these HyFlex courses. The main challenge for the instructors is to provide very similar classroom and learning experiences for both groups of students: remote and Face to Face (Binnewies & Wang, 2019; Shek et al., 2022).

Universal principles of HyFlex

Four fundamental principles defining HyFlex environments have been identified by Beatty (2019) which are Learner Choice, Equivalency, Reusability and Accessibility. Learner Choice is a defining feature of HyFlex in that students are the ones who make the choice about how to participate. This is often challenging for instructors who believe they know how to best teach their course materials and their lesson plans include dictating how and when students interact with each other and the instructor. Shifting this level of autonomy from the instructor to the student can present challenges (Weston, 2005). For example, it is hard for instructors to anticipate how many students will be Face to Face and how many will be remote which makes group experiences more difficult to plan.

Equivalency is a critical measure of the similarity between learning activities in Face to Face and online experiences. Regardless of participation choice (Face to Face, online synchronous, online asynchronous), students have the same learning objectives and equivalent learning outcomes. This is particularly challenging as team-based projects in active learning environments assume readily available partners in class (Binnewies & Wang, 2019). Online platforms may provide a level of access to peers in small group breakout sessions, but the logistical setup does require additional steps to ensure success, perhaps involving video conferencing software or collaborative file sharing. Equivalency is further complicated by student autonomy. In a Face to Face only setting, the instructor determines what is the "best" use of classroom time, what outside of class individual assignments look like and how outside of class group assignments are to be completed. In the HyFlex environment, some students may choose online because it is best suited for their learning needs, while others, unfortunately, may choose online for the wrong reasons or lack the selfregulation or time management skills to maintain focus (Raes et al., 2020). Thus, the learning plans may appear to be equivalent, but the student experiences may or may not actually play out that way.

Reusability is related to efficient use of instructional materials such that the same materials can be used in the Face to Face environment as well as in the online environment. Accessing materials may require additional consideration as in the Face to Face only environments handouts, for example, can be brought to class. However, in the online environment, handouts need to be available in digital format via the learning management system (LMS). Recent developments in LMS systems have made file sharing increasingly seamless (Malczyk, 2019; Vilhauer, 2021). Sharing a video in class at just the right time or having a guest speaker requires extra planning to engage online students with the same opportunities to interact with the media or guests. In class discussion prompts, for example, may be reused as online discussion forum prompts with little modification.

Accessibility is the fourth main principle (Foust & Ruzybayev, 2021). Some students are unable to attend Face to Face classes for a variety of reasons such as illness or university related activities that might require transportation. Online environments that are asynchronous require students to have time management skills and self-regulation skills to manage their responsibilities (Alhazbi & Hasan, 2021). Synchronous online experiences require students to be available during the scheduled class time and hardware such as webcams and microphones as well as stable internet connections with significant bandwidth. Accessibility issues surrounding each of these participation modes are different and are essential to consider prior to enabling these participation modalities. The addition of the online participation option in the HyFlex modality presented students with a chance to leverage the benefits of accessing the course online while being physically in the classroom. For example, some students preferred to view the screen share rather than looking at the room projector. Others used the live transcription to improve their ability to follow along with the course conversation.

Challenges and benefits in the HyFlex environment related to student learning

The main benefit of the HyFlex model with respect to student academic performance is that the model provides flexibility for students who have changing constraints such as a dynamic work schedules, challenging family situation, illnesses, or a myriad of other challenges. In addition, according to Miller et al. (2013), the technology implemented to create a HyFlex environment helps promote student performance by equipping students with preparation for a high tech collaborative workplace. With the outbreak of COVID-19, the assumption that learning only occurs when students are seated in the classroom has come under increased scrutiny. The potential for HyFlex to become the 'new norm' is an increasing reality which makes us wonder how this modality could impact students' academic performance. Though recent literature suggests an increasing demand, two main challenges directly associated with learning in the HyFlex model include equity and engagement (Binnewies & Wang, 2019). Equity in the context of a HyFlex environment is mainly related to achieving a balance between content delivered Face to-Face and remotely, which can affect student performance. The engagement concern is related to providing interaction between the portion of the class who is Face to Face and the portion who is remote.

Student academic performance in the HyFlex environment

A literature review on HyFlex course design resulted in discovering primary sources from three existing metanalysis. Dr. Brian Beatty published an e-book titled *Hybrid*-*Flexible Course Design: Implementing student-directed hybrid classes* (2019) that provides definition as well as a series of cases in a synthesis HyFlex literature. His book is updated regularly and, as of this review, synthesized the work of 85 related publications. Dr. Raes et al. (2020) published a systematic literature view on synchronous hybrid learning which reported on 47 publications from 37 unique studies. Dr. Detienne et al. (2018) conducted a systematic literature review on benefits, challenges and design guidelines for synchronous hybrid learning synthesizing 46 publications. These three publications served as a filter to identify appropriate research related to student academic performance in a HyFlex environment.

Studies surveyed considered a variety of outcomes from academic performance to student learning to sense of community and used a variety of study designs from quantitative measures of student grades to qualitative investigations of student and faculty experiences. Studies on student academic performance show some mixed results, but generally show the introduction of the HyFlex environment as compared to a Face to Face only environment does not have a dramatic impact on student academic performance negatively or positively. In the years prior to the COVID-19 pandemic, HyFlex offered an alternative educational environment often intended to extend the reach of institutions of higher education through serving a more geographically diverse audience or enabling class sizes larger than the classroom capacity. The HyFlex environment in the following studies was generally part of a program that students purposefully chose to enroll in offered by institutions after careful analysis of the stakeholders' needs. Our research is situated in a HyFlex environment offered as an emergency response to the COVID -19 pandemic where students enrolled in programs expecting Face to Face instruction through their undergraduate degree program and may or may not have been prepared for temporary remote participation forced on them by quarantine requirements or at their own discretion such that they could remain in their dorm room to participate in class if they felt like it. Five studies explicitly measuring academic performance of students were extracted from the three published literature reviews to provide foundational structure for our investigation.

Miller et al. (2013) investigated student academic performance in two analyses. First, they compared a Face to Face only version of their course to a HyFlex version of their course. Then they compared student academic performance in the HyFlex course based on student participation defined by three groups: One group of students engaged "live-online" (remote and synchronous), while another group participated Face to Face and the third group online and asynchronous. The large (n=161) statistics course was primarily lecture based at a public institution. In their study, academic performance of students was measured by gains in a pre to post assessment based on a standardized test of statistical reasoning. While the HyFlex group (consenting students n=69) gained slightly less than the Face to Face only comparison group, the difference was not statistically significant (consenting students n=67). Further, they compared the two "live" attendance groups of HyFlex against each other on student academic performance by homework, midterm exam and overall course grade. The

Face to Face group (n=56) performed slightly higher on each of the three measures, but, not significantly as compared to the synchronous online group (n=21). One limitation worth noting on their study related to our study is that attendance at the individual student level was self-reported, and they suggest more accurate methods of documenting attendance are needed to confirm findings.

Lakhal et al. (2014) also experimented with HyFlex environment where students could participate the entire semester Face to Face, online or alternating based on their interests in an undergraduate course on information systems (n=439). Similar to the Miller et al. study, Lakhal's study indicated that there were no significant differences in multiple choice test or exam scores across participation modes. However, they did report that online students performed significantly better on homework scores throughout the semester. Unlike the Miller study, a comparison group taught in a Face to Face only method was not used nor were assessment procedures discussed.

He et al. (2015) created an undergraduate electrical engineering course that was available online via the course learning management system and class attendance was optional, essentially creating a unique version of the HyFlex environment. Students had the autonomy to participate in one of three patterns: Face to Face, online course or alternating between the two modes of participation. Their study was driven by the notion that while previous studies had shown course attendance was essential for learning, these previous studies were conducted in settings where the lecture was the primary source of information. In this study, the Face to Face "lecture" was functionally a supplement to the online source of course information and students were not forced to attend the class meetings. The authors hypothesized that forcing students to attend might negatively impact their motivation. Most students consented to participate (n=139, 87% of the enrolled students), and most were freshman (73%). Student performance was measured by two mid-term exams and a final exam. Cronbach's Alpha scores indicated reasonable levels of reliability among the measures. Results from their work suggest that attendance in Face to Face lecture did not increase student performance during the first segment of the course when learning materials were less complex. As the semester progressed and materials became more complicated, attendance did become a significant predictor of performance indicating the online only option was insufficient for many students and the Face to Face supplement was significantly impactful.

Lightner and Lightner-Laws (2016) investigated graduate managerial science and statistics courses delivered in a HyFlex method as a way of mitigating concerns about an achievement gap between online and Face to Face students. Prior to considering the HyFlex approach, they conducted a large review of their students' historical performance in which they document an achievement gap such that online students did not perform as well as Face to Face students. They note that their student body has largely unpredictable schedules (due in large part to a local military base in which many students were involved) making participation in a Face to Face only course challenging. In their HyFlex pilot and associated study, they blended learning where students (n=156) could choose Face to Face, online or a combination of both (for example, students could come to class for a lecture on Chap. 3 as well as engage in the course material related to Chap. 3 asynchronously via the online experience – essentially doubling their exposure to that material if they preferred) on a weekly

basis to best fit their needs that week. Their version of the HyFlex model reduced or nearly eliminated the performance gaps as measured by end of course grades seen previously at their institution between Face to Face and online student participation.

Rhoads conducted a study (2020) of 81 students from 15 different undergraduate courses that were taught in a Face to Face only mode with the same 15 courses that were taught using a HyFlex approach. Data for analysis included final grade average as a measure of student performance. Students' grades did not vary significantly with course modality comparing a 16-week Face to Face only mode of participation to a 5-week HyFlex model. Covariates of age and gender were considered, and neither yielded significant differences between delivery methods.

Course context

With conflicts in the literature about the impacts HyFlex environments might have on student academic performance and a variety of variations, we cautiously implemented a model that facilitated Face to Face instruction and engaged learners who needed to be remote on one or more class meetings synchronously. This research effort pragmatically investigates impacts on student academic performance to provide evidence of model functionality and offer insight on future utility of the model. The Purdue Polytechnic introductory design course, Tech 12000: Design Thinking in Technology, is the first course in a minor in design and innovation, a core graduation requirement of the college and satisfies two university core curriculum outcomes which are: Science, Technology and Society and Information Literacy. This course historically has been offered using a flipped format with focus on active learning. According to Roehl et al. (2013), in a flipped classroom, instructors prepare learning activities (such as videos and learning materials) for students to study from home and come prepared for class. Class time is for active learning where students apply what they learned in collaborative work and discussion. As cited in the literature, our design thinking course, engages students in the course content prior to each class session (including videos, materials, quizzes) and class time is used for active discussions and project-based learning. This active learning course engages students in individual, small group and whole group interactions. Section sizes range from 36 to 40 students with approximately 18 sections offered each academic semester.

Learning outcomes for the course operationalize a human centered design approach and require students to be able to write a well-defined problem statement, conduct ethnographic research and synthesize literature to understand a problem, brainstorm, prototype, test and refine a prototype, and communicate informatively and persuasively. The design course is organized around three main projects. "Design Project 1" represents the first quarter of the course. In this project, students interview each other to identify an opportunity to improve their peers' experiences related to transitioning to college which typically includes time management, nutrition, exercise or navigating campus. Students are prepared for this project during the first week, and spend the following weeks engaging in the design work followed by critique, reflection and the introduction of design thinking skills in the context of the project. "Design Project 2" was the second design project which was about 4 weeks in duration and situated teams of students with similar majors to consider how design fits their academic discipline. Students were challenged to find a problem in their field and create a conceptual prototype as a solution to address the problem. "Design Project 3" was the final project that spanned the last 8 weeks of the 16 week semester. This project challenged students to self-assemble into teams of 3–5 and develop a functional prototype to a problem related to one of the National Academy of Engineering Global Grand Challenges (2021).

Sections were primarily taught by graduate students. Many of whom are graduates of a teacher education program, some of whom are former classroom teachers and nearly all are interested in becoming a university faculty member or a more skilled secondary classroom teacher. A senior lecturer and an associate professor coordinate the course, hire instructors and manage the curriculum as well as teach sections of the course. Instructors are provided with a master course shell in the university learning management system (LMS) where all course content, assessments and schedules are set. The master course shell has evolved with each semester since 2012 when it was transformed to an active learning environment with support from the Purdue University Center for Instructional Excellence IMPACT program. Instructors are oriented the week prior to instruction beginning each semester and meet weekly for 1–2 hours to coordinate, discuss concerns and look ahead to the coming weeks. Based on each copy of the course LMS being made from the master and the weekly instructor meetings, each section provides students with a very similar experience.

Interactive synchronous HyFlex- our model

We define Interactive Synchronous HyFlex model as an instructional model that provides an interactive, engaging, and equitable classroom experience for students regardless of whether they choose to join each class meeting face-to-face or remote synchronously (Mentzer & Mohandas, 2022). The Interactive Synchronous HyFlex model implemented during the Fall of 2020 was piloted first in March of 2020, just prior to spring break, when the pandemic appeared as though it might disrupt Face to Face instruction. Following spring break, the HyFlex configuration functionally continued, but, all students were remote which allowed instructors to become very familiar with managing the online experience. During the summer of 2020, we resumed Face to Face instruction and further developed the Face to Face elements of our HyFlex model in preparation for the Fall. During the Fall of 2020, instructors wore wireless headsets and set up Microsoft Teams for each section of their course. Students were expected to be in the classroom when possible but were permitted to join remotely as needed. All students (both in the classroom and online) were expected to use the LMS software for curriculum access, Microsoft TEAMS for communications (screen sharing, video sharing, audio sharing, etc.) and have a webcam and headset (so each student was visible and audible). This configuration required no additional hardware to be installed in the room and allowed students autonomy to participate Face to Face or remotely as needed for whole group and small group interactions. Students were offered a loaner Chromebook if needed and only one student took advantage of the offer for a few weeks while their device was undergoing repair. Data were not recorded for this study about what devices were used or where/when they were used.

Research design overview

The current investigation consists of two different studies examining student grades. Study 1 compares student grades in a freshman design thinking course offered in two different modalities: Face to Face and HyFlex. Study 2 investigated grades of students in the HyFlex modality for differences based on participation choices - those students who chose to be Face to Face and students who chose to participate remotely on one or more class meetings. A summary of the two studies is shown in Table 1.

Study 1

Research design

To answer our research question 1, we implemented a quasi-experimental non-equivalent pre and posttest design. Students' SAT scores served as a proxy pre-test to establish comparability of the groups prior to the semester start. This research design allowed us to investigate the impacts of the HyFlex approach (Fall of 2020) on student academic performance outcomes as compared to the Face to Face only approach (Fall of 2019) to address the first research question: Is the academic performance of

Table 1

Study	Study 1		Study 2
Research Question	Is the academic performance of enrolled in a Face to Face versio course different from students w in a HyFlex version of the course	n of the ho enrolled	When a course is offered as HyFlex, do students who consistently choose to par- ticipate in that course Face to Face have different academic performance than those who choose to participate once or more times remotely?
Hypothesis	Students perform just as well in courses de- signed be Face to Face as they do in courses designed to be HyFlex.		Students' choices of how to participate in a HyFlex course do not impact their academic performance.
Description	The academic performance of st enrolled in a semester where the potential participation mode was Face are compared to students w in the same course during a sem- they could choose how to partici (remote or Face to Face).	only Face to ho enrolled ester where	The academic performance of students who enrolled in a HyFlex course and choose to participate exclusively Face to Face is compared to students in the same course who choose to participate remotely on one or more class meetings.
Sampling	Fall 2019	Fall 2020	Fall 2020
Date and size	686 students	658 students	483 students
Independent Grouping Variable	dependent Variable: Year ouping Group 1: Fall 2019		Variable: Daily attendance choice Group 1: Always Face to Face (or absent) Group 2: Attended class one or more days remotely
Dependent Variable	Grades from Project 1, 2, 3, and	overall seme	ster
Pre-Analysis similarity check	SAT scores and Demographics		

students enrolled in a Face to Face version of the course different from students who enrolled in a HyFlex version of the course?

Variables

SAT scores were pulled from university data sources. With the course being a 100level course, most students were in their first year and therefore, the SAT is a relatively recent and standard measure of academic preparation. We used SAT as a measure to indicate the academic similarities between groups as "pre" test measure. While most students recently took the current version of the SAT exam, a number of students took the previous version of the SAT while others took the ACT exam. Published concordance tables (The College Board, 2009) were used to convert previous SAT and ACT scores to equivalent current SAT scores. The highest of the SAT or SAT equivalent score available for each student was used in this study as is referenced to hereafter as the "SAT score".

Demographics were also collected by the research team from the University's application database for analysis which included gender, ethnicity and residency. Class rank was pulled from the University's database as well. Gender was reported by the University as binary (Male vs. Female) and analyzed as such. Non-responses were not considered in the analysis. Ethnicity was collapsed into white and non-white as research in the STEM fields frequently uses this distinction for under-represented minorities vs. overrepresented. Residency for this analysis was domestic or international. Class rank was measured by credit hours earned per student. Note these ranks include credits earned prior to enrolling at Purdue University and in the Polytechnic college. This can be misleading as the sophomores by credit hour may be "freshmen" by experience as they have transferred multiple dual credit high school courses that may or may not count toward graduation.

Academic performance was measured with student grades which are a common measure of student success. According to an analytic literature review on defining and measuring academic success in higher education, York et al. stated, "Academic performance in the form of academic achievement, accomplishment of learning objectives, and acquisition of skills and competencies were the most frequently measured aspects of academic success" (2015, p. 7). Further, York continued, "...Academic achievement is almost entirely measured with grades (by course or assignment) and GPA" (2015, p. 7). Four measures of student academic performance were considered to answer each research question based on four significant elements of the course structure: semester grade, Design Project 1, Design Project 2 and Design Project 3. Figure 1 illustrates the timing of each academic performance measure relative to the semester duration of 16 weeks.

The overall semester grade included all graded assignments and any extra credit opportunities available to students. Extra credit typically did not exceed 4% of the overall course grade (which was approximately equal to missing one class session). Extra credit was offered for participation in research opportunities and the end of course showcase which featured a few top projects competing for funding. Design Project 1 summarized grades earned during the first quarter and serves as a context for the rest of the term. Design Project 2 spanned work done in approximately the

Quarter		1			2	2			-	3			4	1		
Week	1	2	3	4	5	6	7	8	9	10	11	12	13	14	15	16
Grade	De	Design Project 1			Design Project 2			Design Project 3								
Variable		Semester Grade														

Fig. 1 Course Timeline

second four weeks of the term (immediately preceding the final project). It included both individual and group assignments, and is significant because it was the first-time students are assessed on their more thorough understanding of design thinking as they engage in the design process related to their major field of study. Design Project 3 spanned the last eight weeks of the course, and included individual and group-based assignments. Some group assignment grades were modified by a measure of team member contribution (CATME) to more accurately reflect the contribution of each student such that students who contributed less to the project received a modified score that was less than other students for the same product submission.

Design Projects 1, 2 and 3 were evaluated through a number of rubrics to measure components of the design process such as problem statement, benchmarking, brainstorming and so forth. Rubric assessments as measures of student academic performance can be validated in a variety of ways including statistical testing or stakeholder validation (Dawson, 2017). Aligned with the work of Timmerman et al. (2011), we validated our rubrics through comparisons with existing rubrics and consulting pedagogical experts and iterative development with feedback from stakeholders. Rubrics for individual components of each design project were informed by the EDPPSR rubric. The EDPPSR rubric is the result of 10 years of NSF funded work and was validated through the efforts of expert workgroups which have applied and refined the rubric on senior capstone high school student portfolios (similar to college freshmen level efforts) (Goldberg, 2011; Groves et al., 2014). The EDPPSR rubric focuses on measuring a student's ability to engage in key science and engineering design practices including: identification of a significant challenge, specification of requirements, imagining and selecting a promising solution, defining and evaluating prototypes, reporting findings and drawing conclusions, and lastly, reflecting and recommending iteration or implementation. These essential practices are aligned with the course learning outcomes and University undergraduate outcomes-based core curriculum. As additional evidence of validation, our rubrics were developed through a collaborative process with the guidance of the pedagogical experts at the Purdue University Center for Instructional Excellence using the Backward Design Process (McTighe & Wiggins, 2004). Over the last 11 years, a team of faculty and graduate students studying education have evolved the rubrics based on feedback from students, observations of alignment between the rubrics, the educational submissions of the students and the course learning outcomes. Students have access to the rubrics for each assignment prior to beginning the work so they can understand the learning intentions (Wiliam, 2011). Rubrics are used for both individual and group work

The impact of interactive synchronous HyFlex model on student...

Table 2 Fall 2019 Face to Faceonly course experience and Fall2020 HyFlex course experiencedata available	Data Source	Fall 2019 Face to Face only course (n=686)	Fall 2020 HyFlex course (n=658)
	Grade Data	686	658
	SAT Data	584	579
	Demographics	645	616

	Face to Face only course	HyFlex course
	(Fall 2019)	(Fall 2020)
Instructor 1*	Teacher prep, Previous public school teaching experience, Previous ing this course	s experience teach-
Instructor 2*	Teacher prep	
Instructor 3*	Previous experience teaching this course	
Instructor 4*	Previous experience teaching this course	
Instructor 5	Teacher prep, Previous public school teaching experience	Teacher prep, Previous public school teaching experience
Instructor 6	Teacher prep, Previous public school teaching experience	New to teaching
Instructor 7	Previous public school teaching experience, Previous experience teaching this course	New to teaching
Instructor 8	None	New to teaching

* Note - Same instructor both years/semesters/groups

and assignments are graded quickly to help inform students about their learning in preparation for the next assignment. Rubrics and instructions were the same across sections with negligible changes between years. Graduate students were responsible for assigning grades. To provide a level of fairness and standardization, graduate students were mentored weekly during instructional team meetings. In some sections, the same graduate student taught as graded. In other sections, a graduate student or senior lecturer taught while another graduate student graded. With this paring, the grader and instructor meet weekly to maintain consistency (Dawson, 2017).

Pre-Analysis similarity check

Prior to analysis, the two groups (Face to Face only semester, Fall 2019 vs. HyFlex semester, Fall 2020) were "pre-tested" for comparability to establish the extent to which they were similar at the onset of the academic terms. As shown in Table 2 grade data were available from all students. The university had SAT data from 85% of students. Demographic data were available for nearly all students (~94%).

Table 3 shows that the instructional team was reasonably similar during both semesters with about half the instructors continuing from the Fall of 2019 to the Fall of 2020. Of the other half, some of the instructors were different between terms such that the Fall of 2019 instructors had more teaching experience and were replaced by newer instructors during the HyFlex semester who had less teaching experience. Relevant instruction preparation shown in Table 3 includes instructor participation

Demographic Variable		Face to Face only Experience (Fall 2019) Number of students (%)	HyFlex Experience (Fall 2020) Number of students (%)	Pearson χ^2	
Class Rank	Freshman	378 (59%)	421 (67%)	$\chi^2(4) = 15.331$	
(by credit	Sophomore	175 (27%)	132 (21%)	p = .004	
hours)	Junior	68 (11%)	40 (7%)		
	Senior	24 (4%)	22 (4%)		
Gender	Female	142 (22%)	141 (23%)	$\chi^2(2) = 0.391$	
	Male	503 (78%)	475 (77%)	p = .823	
Ethnicity	White	430 (68%)	461 (75%)	$\chi^2(3) = 15.688$	
-	Non-White	210 (33%)	142 (23%)	p = .001	
	Unknown	5 (1%)	10 (2%)	1	
Residency	Domestic	566 (88%)	598 (97%)	$\chi^2(2) = 38.840$	
	International	79 (12%)	18 (3%)	<i>p</i> <.001	

Table 4 Result of Pearson χ^2 of Demographics in the 2019 (Face to Face only course) and 2020 (HyFlex course)

Note: Percent (%) based on numbers of students from whom data were available

Table 5 Independent T Test of SAT score in 2019 and 2020 semester

Dependent Variable	Face to Face only course (Fall 2019, n=584)		HyFlex cou (Fall 2020,		t	р
	M	SD	M	SD		
SAT Score	1263.72	123.91	1258.34	127.72	0.728	0.467

in a four year teacher preparation program, public school teaching experience and previous experience teaching this course.

Demographic data were compared between the two groups and are shown in Tables 4, 5, 6 and 7. Student distribution across class rank, ethnicity and residency were significantly different between the Face to Face only experience (Fall 2019) and the HyFlex experience (Fall 2020) as shown in Table 4.

Class rank, ethnicity and residency were different between the terms which may be explained by two key factors. Advanced placement testing was difficult to access and often delayed in 2020 due to the COVID pandemic which impacted the number of students who arrived on campus with dual credit. Thus, the number of first year students might have been comparable which the number of credits they brought to campus might have been lower. Data on which students were in their first semester were not available. Differences in ethnicity and residency may have due to VISA and entry restrictions to the US from international students in associated with COVID. Though demographics showed significant difference, SAT scores, as a measure of academic preparedness, did not vary between the Face to Face course and HyFlex course as shown in Table 5 and therefore we continued with the analysis.

Results

Descriptive statistics are provided in Table 6 for Face to Face only vs. HyFlex for four significant evaluation periods – the overall semester grade, Design Projects 1, 2 and 3. As shown, generally, grades had a wider range during the HyFlex semester

The impact of interactive synchronous HyFlex model on student...

Group	Grade	Mean	Median	Standard Deviation	Range
(sample size)		Percent	Percent		
Fall 2019	Semester	90.29%	93.12%	0.0958	19.66-103.73%
Face to Face only	Project 1	88.50%	93.21%	0.1295	0.00-100.00%
(n=686)	Project 2	88.93%	92.33%	0.1111	5.00-104.00%
	Project 3	88.78%	91.93%	0.1067	6.84-102.83%
Fall 2020	Semester	90.12%	94.22%	0.1462	0.00-104.93%
HyFlex	Project 1	91.09%	95.09%	0.1287	0.00-100.00%
(n=658)	Project 2	89.46%	94.00%	0.1422	0.00-101.67%
	Project 3	89.31%	94.57%	0.1700	0.00-113.02%

Table 6	Descriptive	Statistics
Table 0	Descriptive	Statistics

Table 7	Outcome	Variable	Test
for Nor	mality		

Group	Grade Measure	Shapiro-V	Vilk	
(sample size)		Statistic	df	Sig.
Fall 2019	Semester	0.845	686	< 0.001
Face to Face Only	Project 1	0.734	686	< 0.001
(n=686)	Project 2	0.799	686	< 0.001
	Project 3	0.810	686	< 0.001
Fall 2020	Semester	0.632	658	< 0.001
HyFlex	Project 1	0.575	658	< 0.001
(n=658)	Project 2	0.615	658	< 0.001
	Project 3	0.639	658	< 0.001

Table 8 Independent Samples T Test of Fall 2019 (Face to Face only) vs. Fall 2020 (HyFlex)

Percent Grade	Fall 2019		Fall 2020		t	df	р	d
	Face to Face only $(n=686)$		HyFlex (N=658)					
	М	SD	М	SD				
Semester	90.29%	0.0958	90.12%	0.1462	0.261	1126	0.794	0.014
Project 1	88.50%	0.1295	91.09%	0.1287	-3.677	1340	< 0.001	0.200
Project 2	88.93%	0.1111	89.46%	0.1422	-0.773	1342	0.440	0.048
Project 3	88.78%	0.1067	89.31%	0.1700	-0.674	1097	0.501	0.037

Note: Levene's Test for Equality of Variances was run. Effect size, d, was calculated with Cohen's d

with lower low grades and higher high grades. Generally mean scores were similar between Face to Face only and HyFlex environments.

Normality tests were run on the outcome variables which were each determined to be significantly different from a normal distribution as shown in Table 7. According to Field (2009) and Anderson (2010), due to the central limit theorem, violations of normality are less concerning with larger sample sizes therefore we interpret our findings by triangulation both analyses.

To answer our research question about the impacts on learning related to Face to Face only course experiences and HyFlex course experiences while being cognizant of the balance between normality violations and sample size, we ran both t-tests and non-parametric Mann-Whitney U tests. While not typically run in concert, parametric and non-parametric tests served different purposes for our analysis. The T-Test (shown in Table 8 indicated that overall semester mean scores were not significantly

Table 9Mann-Whitney U Testof Fall 2019 (Face to Face only)vs. Fall 2020 (HyFlex)	Percent Grade	Fall 2019 Face to Face only (n=686)	Fall 2020 HyFlex (N=658)	u	p	r
		Mean Rank	Mean Rank			
	Semester	640.65	705.71	203842.50	0.002	0.084
	Project 1	612.59	734.96	184596.00	< 0.001	0.158
Note: Effect size, r, was calculated using a rank biserial	Project 2	636.37	710.15	200914.50	< 0.001	0.095
correlation	Project 3	608.99	738.70	182132.50	< 0.001	0.167

Table 10 Result of Pearson χ^2 of Grade Distribution Fall 2019 (Face to Face only) vs. Fall 2020 (HyFlex)	Semest Grade	er	Fall 2019 Face to Face only number of students (%)	Fall 2020 HyFlex number of students (%)	Pearson χ^2
	Letter	Α	455 (66.3%)	467 (71.0%)	$\chi^2(4) = 13.174,$
	Grade	в	157 (22.9%)	113 (17.2%)	p = .010
		С	48 (7.0%)	45 (6.8%)	
		D	15 (2.2%)	9 (1.4%)	
		F	11 (1.6%)	24 (3.6%)	

different for the Face to Face only vs. HyFlex course offering modality. One significant difference is worth noting – the mean score of the Design Project 1 was significantly higher in the HyFlex approach. Non-parametric Mann-Whitney U test results are shown in Table 9 and indicate that mean rank scores were significantly higher for each of the measures during the HyFlex implementation.

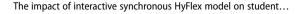
The apparent conflict between the T-Test results and the Mann-Whitney U test results lead us to run a Chi-Square test on grade distribution (results shown in Table 10) as well as a visualization (Fig. 2).

Grade distribution is illuminated by the significant differences shown in the Chi-Square test which indicate that the ratios of students who earned each grade (A-F) are significantly different in the two learning experiences. Descriptive statistics and Fig. 2 show that in the HyFlex model, more students earned a grade of A and more students earned a grade of F than in the Face to Face only model which explains why the mean scores are similar yet the mean ranks are significantly different.

Study 2

Research design

A quasi-experimental design was also used to in study two but with a subset of the sample from study 1 - specifically, we limited analysis to students in the HyFlex course from whom attendance data were available to investigate differences in academic performance based on student choice of participation modality. The second research question was investigated through a comparison of students in the HyFlex approach who chose to participate remotely during one or more class meetings with



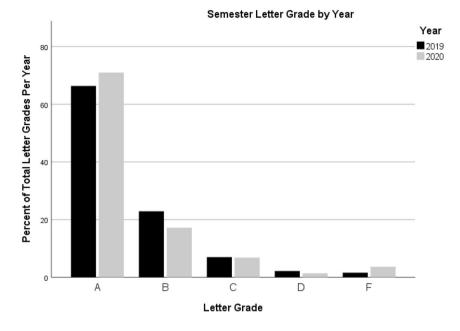


Fig. 2 Grade distribution during the Fall 2019 (Face to Face only) and Fall 2020 (HyFlex) semesters

Demographic Var	iable	Students choosing 0 days remote: number (%)	Students choosing 1 or more days remote number (%)	Pearson χ^2
Class Rank (by credit hours)	Freshman Sophomore Junior Senior	102 (74%) 26 (19%) 6 (4%) 3 (2%)	209 (67%) 68 (22%) 23 (7%) 10 (3%)	$\chi^2(4) = 9.006$ p = .061
Gender	Female Male	34 (25%) 103 (75%)	76 (24%) 235 (76%)	$\chi^2(2) = 5.768$ p = .056
Ethnicity	White Non-White Unknown	109 (67%) 24 (18%) 3 (2%)	238 (67%) 68(22%) 3 (1%)	$\chi^2(3) = 7.240$ p = .065
Residency	Domestic International	135 (99%) 2 (1%)	301 (97%) 10 (3%)	$\chi^2(2) = 6.915$ p = .032

Table 11 Result of Pearson χ^2 of Demographics for Fall 2020 based on student choice to not participate remotely or to participate remotely one or more class sessions

Note: Percent (%) based on numbers of students from whom data were available

students who opted not to participate remotely during any of the class meetings. Driven by the research question: When a course is offered as HyFlex, do students who consistently choose to participate in that course face to face have different academic performance than those who choose to participate once or more remotely?

Variables

Along with the variables used in study 1 (SAT, Demographics and Academic performance), attendance data of students from the Fall 2020 (HvFlex semester) were also collected. Attendance data provided information about how each student chose to participate daily which was recorded by the instructor or an undergraduate teaching assistant as: Face to Face, Remote or Absent. To understand how students' attendance modalities might impact academic performance, two groups were formed from attendance data. One-hundred and thirty-seven students in the HyFlex course had the option of participating remotely, but, never took advantage of the flexibility. This group of students exclusively participated face to face (or were absent from class). Three-hundred and eleven students took advantage of the Highly Flexible attendance policy and chose to participate remotely during one or more class sessions. Note that the actual number of days remote (if it was greater than 1) was not considered in this analysis nor was the number of days absent from class. The University modified the semester calendar such that all students were remote from Thanksgiving break to the conclusion of the term (2 weeks or 4 meetings). These "remote" participating days for everyone were ignored from the determination to classify a student had chosen to participate remotely or not during the semester as students did not have a choice and the majority of the course experience was completed. Attendance data were available from 14 of the 19 sections at the time of analysis.

Pre-Analysis similarity check

Class rank, gender and ethnicity showed no significant differences between students who chose daily not to attend the HyFlex remotely vs. those who choose to attend one or more class sessions remotely.

Residency did have a statistically significant difference such that international students participated once or more remotely at a higher rate than their domestic peers. While statistically significant, the practical significance of a 2% difference is negligible and therefore we continued with analysis. As with the demographic makeup, students who chose to be remote once or more were not significantly different in their academic preparation as those who had the option to be remote but choose not to use it. Results of this SAT score comparison are shown in Table 12 and indicate that students choosing 0 days remote were not different than those choosing 1 or more days remote.

Dependent Variable	Students choosing 0 days remote (n=130)		Students choosing 1 or more days remote (n=295)		t	р
	М	SD	М	SD		
SAT Score	1269.46	134.58	1263.93	126.95	0.406	0.685

 Table 12
 Independent T Test of SAT score in 2020 semester Face-to Face and Remote

Group (sample size)	Grade	Mean Percent	Median Percent	Standard Deviation	Range
Students choosing 0 days remote (n=141)	Semester Project 1 Project 2 Project 3	90.77% 92.29% 90.04% 89.97%	95.04% 95.71% 94.56% 95.89%	0.1734 0.1253 0.1690 0.1997	0.00-104.93% 0.00-100.00% 0.00-100.00% 0.00-109.99%
Students choosing 1 or more days remote (n=342)	Semester Project 1 Project 2 Project 3	89.80% 91.21% 89.16% 88.94%	93.27% 94.64% 92.86% 93.94%	0.1310 0.1135 0.1211 0.1601	3.65-103.48% 22.86-100.00% 1.67-100.00% 0.00-113.02%

 Table 13
 Descriptive Statistics for HyFlex students choosing to participate remotely on more or more class sessions and those who exclusively choose Face to Face participation

Table 14 Outcome Variable Test	Group	Grade	Shapiro-Wilk		
for Normality	(sample size)	Measure	Statistic	df	Sig.
	Students choosing 0	Semester	0.509	141	< 0.001
	days remote	Project 1	0.451	141	< 0.001
	(n=141)	Project 2	0.492	141	< 0.001
		Project 3	0.532	141	< 0.001
	Students choosing 1	Semester	0.699	342	< 0.001
	or more days remote	Project 1	0.630	342	< 0.001
	(n=342)	Project 2	0.711	342	< 0.001
		Project 3	0.685	342	< 0.001

Results

Descriptive statistics based on student choice is shown in Table 13. Students choosing to participate exclusively Face to Face students had slightly more extreme grades for the semester with lower low grades and higher high grades. Mean scores were slightly higher among students who did not participate remotely compared to students choosing 1 or more days remote.

Normality tests were run on the outcome variables which were each determined to be significantly different from a normal distribution as shown in Table 14. Significantly deviating from normal with small sample sizes suggests the use of nonparametric statistical analysis.

A similar analysis approach was followed for the second research question related to student academic performance in the HyFlex approach based on attendance habits. Students who did not participate remotely were compared to students who participated remotely on one or more class meetings. Though Table 14 shows a significant deviation from normal, T-tests were run based on the large sample sizes as rationalized in study one. Table 15 shows no significant differences among the means of the four grade measures considered between the two participation modes. Table 16, on the other hand, highlights non-parametric analysis indicating that students who did not participate remotely performed significantly better than students who chose to participate remotely on one or more occasions on semester grade, Design Project 2 and Design Project 3.

Percent Grade		Students choosing 0 days remote (n=141)		Students choosing 1 or more days remote (n=342)		df	р	g
	М	SD	M	SD				
Semester	90.77%	0.1734	89.80%	0.1310	0.669	481	0.504	0.067
Project 1	92.29%	0.1253	91.21%	0.1135	0.918	481	0.359	0.092
Project 2	90.04%	0.1690	89.16%	0.1211	0.643	481	0.520	0.064
Project 3	89.96%	0.1997	88.94%	0.1601	0.595	481	0.552	0.059

Table 15 Independent T Test of 2020 HyFlex Face to Face vs. Remot

Note: Levene's Test for Equality of Variances was run. Effect size, g, was calculated with Hedges's g due to difference in sample sizes (Ellis, 2010)

Table 16 Mann-W	hitney U Test of HyF	lex Fall 2020 Face to Face	e vs. Remote		
Percent Grade	Students choosing 0 days remote (n=141)	Students choosing 1 or more days remote (n=342)	u	р	r
	Mean Rank	Mean Rank	_		
Semester	267.45	231.50	20520.50	0.010	-0.117
Project 1	255.15	236.58	22257.50	0.184	-0.061
Project 2	270.40	230.29	20106.00	0.004	-0.131
Project 3	266.15	232.04	20705.50	0.015	-0.111

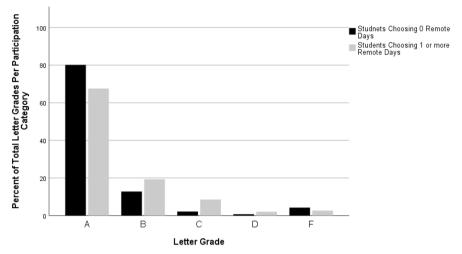
Note: Effect size, r, was calculated using a rank biserial correlation

Figure 3 visually illustrates that Face to Face students earned more grades of A and more grades of F than did their remote counterparts. Table 17 confirms the visual differences of the grade distributions are statistically significantly different based on a Chi-Square analysis.

Discussion

The criterion referenced rubric measures from our course result in semester grades that indicate students are generally successful in demonstrating high levels of competence in the course with mean scores between 88.5% and 92.3% for the eight means compared in this analysis as shown in Tables 6 and 13. Table 18 presents a summary of the comparisons and findings for each comparison highlighted.

During the Fall of 2019, the course was offered by an experienced team of instructors in a Face to Face only format. During the Fall of 2020, the course was offered by a slightly less experienced team (a few experienced instructors from the Fall of 2019 were replaced by new instructors who were both new to the course and new to teaching in general) in a HyFlex approach. Students were required to participate at the scheduled course time in person or synchronously online. Active learning strategies engaged Face to Face and synchronous online learners together and in similar ways. Students had the option of participating how they preferred on a meeting by meeting basis. Some students even joined remotely for a few minutes while on their way to the Face to Face meeting instead of being late due to commute times across campus. In comparing the Face to Face only approach to the HyFlex approach, student aca-



Semester Letter Grade by Participation Category

Fig. 3 Grade distribution during the Fall 2020 (HyFlex) experience between students who were exclusively Face to Face (did not participate remotely) vs. those who chose to be remote one or more meetings

Semester	Grade	Students choosing 0 days remote number of students (%)	Students choosing 1 or more days remote number of students (%)	Pearson χ^2
Letter	А	113 (80.1%)	231 (67.5%)	$\chi^2(4) = 12.680$
Grade	В	18 (12.8%)	66 (19.3%)	p = .013
	С	3 (2.1%)	29 (8.5%)	1
	D	1 (0.7%)	7 (2.0%)	
	F	6 (4.3%)	9 (2.6%)	

Table 17 Result of Pearson χ^2 of Grade Distribution HyFlex Fall 2020 Face to Face vs. Remote

Academic Performance Measures	Course Modality: Face to Face only (2019) vs. HyFlex (2020)	HyFlex Environment: Student Choice of Participation Modality (Fall 2020)
Mean Semester Grades	Face to Face only=Hyflex	Never remote=Once or more
Median Semester Grades	Face to Face only < Hyflex	Never remote>Once or more
Semester Grade Distribution	Face to Face only≠Hyflex	Never remote≠Once or more
Mean Project 1 Grades	Face to Face only < Hyflex	Never remote=Once or more
Median Project 1 Grades	Face to Face only < Hyflex	Never remote=Once or more
Mean Project 2 Grades	Face to Face only=Hyflex	Never remote=Once or more
Median Project 2 Grades	Face to Face only < Hyflex	Never remote>Once or more
Mean Project 3 Grades	Face to Face only=Hyflex	Never remote=Once or more
Median Project 3 Grades	Face to Face only < Hyflex	Never remote>Once or more

demic performance (measured by end of semester grades) was different where the median scores in the HyFlex approach were significantly higher. Additional analysis suggested that while mean scores between the two approaches were similar, grade distribution was different. Students in the HyFlex semester earned a greater percentage of the A's and a greater percentage of the F's. During the Fall of 2020 in the HyFlex environment, students were encouraged to participate Face to Face unless they were ill or exposed to someone who was ill. For students in communal living environments such as Fraternities and Sororities, long quarantines were common. Many students were cautious and transitioned to remote for a meeting or two while waiting on COVID-19 test results prior to resuming Face to Face instruction based on a sore throat or other mild potential COVID-19 symptom. We do know that not all remote students choose to be remote for COVID-19 related reasons. Some students were remote due to a flat tire or difficulty finding a parking space or they just didn't feel like walking across campus for class. Regardless of the reason, there were 367 students of 483 (76%) who chose to participate online one or more times during the semester. Overall semester grades for students who were online one or more times were compared to students who did not choose to participate remotely. Mean differences were minute and insignificant practically and statistically, but median scores and grade distribution were significantly different. Face to Face student earned a greater percentage of the A's and F's than did their remote counterparts.

Situating these findings in the literature is challenging due to the unprecedented nature of COVID-19. Existing literature has suggested that attendance is correlated with student success in comparison to missing class (Miller & Baham, 2018). Literature is mixed on the impact HyFlex has on learning and seems to vary based on context. In situations where students are unable to participate Face to Face, participation online is beneficial such that it is better to be online than absent (Green, 2021). Other studies suggest that in situations where a course is designed to be online and students can attend a Face to Face meeting to supplement their understanding, students do significantly better (Coman et al., 2020). Most of the existing studies were situated in planned environments. Students knew they were enrolling in a program that offered a version of the HyFlex model when they committed to the program (Coates et al., 2004). In the Fall of 2020, students in this study signed up for a residential program and were presented with, and perhaps even surprised by, the option of participating online as needed at the start of the semester.

Previous work identified that substantial time management skill and self-regulation skills required for students to be successful in an online environment (Alhazbi & Hasan, 2021). We celebrate that the percentage of students earning an A grade actually went up slightly during the pandemic and those earning an A or B (88.2%) was very similar to the pre-pandemic numbers (89.2%). The interpretation of this is complex, however, as we do not know if HyFlex works equally well for all students regardless of a pandemic as hinted by the number of students who failed the course jumping from 1.6% in the Face to Face only environment to 3.6% in the HyFlex environment. The range of scores indicates that, in the Face to Face only environment, no students earned a zero in the course - either because everyone performed to some extent or dropped the course prior to the term end. In the HyFlex environment, the range indicates that some students actually received a zero in the course. Data

are not available to explain to what extent the HyFlex experience, the pandemic or access to advisement may have played a role the students' decisions not to drop the course while not participating. Semester grade data indicate that of the six students earned less than 5%, each was enrolled during the HyFlex semester. Fourteen students earned a semester grade of 25% or less in the course, and of those, only one was from the Face to Face only semester (2019). Worth noting, available attendance data for these 14 students indicate they only participated in about 35% of the course meetings and, when they did, some were Face to Face exclusively and some were remote one or more times. If these very poorly performing students would have normally dropped the course, but, remained enrolled due to extreme lack of engagement with the University (so disengaged they didn't seek advisement from an advisor related to dropping the course or respond to inquiries from their course instructor), potentially even stronger results may have been masked by these extremely low scores resulting in an even more positive outcome related to the HyFlex course offering. We also speculate that students may have been more tolerant of the well documented technical challenges of the HyFlex model or students may have been so socially deprived that they eagerly participated Face to Face when possible and online as needed. In the absence of a global emergency, we wonder if the option to participate remotely will lure students who are less engaged into an online environment that demands additional self-regulation, intrinsic motivation and time management skill.

Implication for the classroom

We used these findings to revise the course offering during the 2021–2022 academic year. We continued the HyFlex participation options in much the same way we did during the Fall of 2020. Based on data here, we anticipate student academic performance to continue to be high as usual in the HyFlex environment for most students. However, we are cautiously optimistic about students' ability to make good choices about their attendance habits as shown by the increased failure rates (which seem to be more related to participating itself than how students are choosing to participate). Given the vaccine successes and COVID mutations, infections rates are unpredictable for the immediate future, though precautions are relaxing toward more normal life experiences. As students are able to engage socially in more normal and fulfilling ways, we wonder if the motivation to attend class physically will drop and the option to attend remotely will look overly tempting?

For students who are unable to attend class due to illness or university sponsored travel, participating remotely is likely to be far more beneficial than missing class. Students who were unable to participate even remotely or those who may have forgotten something discussed in class or benefit from review have the option of accessing the class recordings. The flexibility of how to attend class daily may yield additional benefits such as reduced travel time to the classroom that can be used more productively. We speculate that a HyFlex approach such as ours may have affordances particularly advantageous for learnings with disabilities. Anecdotally, a few students did share with instructors that they were struggling with migraines, anxiety, and other mental health issues and, the ability to participate remotely provided them with a safe space to engage with the course as needed. Further, Face to Face students were

observed leveraging the screen share, transcription tools and chat features afforded by the HyFlex approach. In addition, to foster a HyFlex modality, we incorporated tools such as Google Jamboard as an alternative to the traditional place-based whiteboards to foster collaboration. Therefore, the autonomy to attend remotely or in person as needed and, regardless of participation mode, access to screen sharing, live transcript and recordings may be useful to students with disabilities.

There are costs, however, for both students and instructors that need to be considered. For instructors, even though there are few initial challenges related to software learning curve and making the course content equitable for different modes of student participation (Romero-Hall & Ripine, 2021), the HyFlex option can potentially allow students who would otherwise be absent to participate. Hardware and software are required. In this study, Microsoft TEAMS was used which required minimal setup and a few button clicks to schedule a meeting that the instructor and students could join and record automatically. However, the software, like other software platforms, competes for valuable CPU power with other programs jeopardizing the speed of our lightweight laptops and draining their batteries. Students in the classroom can only communicate with online students if they too run the software and use headsets - thus - the burden generated by adding online participation as an option is partially shouldered by students who have made the journey to the classroom. We wonder how tolerant Face to Face students will be with their peer who "don't feel like coming to class" today for no apparent reason. Students who have options on how they wish to participate do have the autonomy to make bad choices. Perhaps the ability to navigate the course online is a skill that requires development and support. We ponder, to what extent is it the instructor's responsibility to ensure the educational environment is conducive to learning for each individual student based on their needs? Students may choose to be remote without realizing it might be overly tempting to succumb to distractions in their lives such as roommates, their phones, or attempt to participate from locations that do not afford the bandwidth to maintain adequate audio and video communication. If students chose to participate in the HyFlex course by physically attending class, they can be redirected when they are distracted. If they participate online, the instructor's ability to notice their off task behaviors and redirect may be limited.

Further research

Our research answers the research questions but prompts us to wonder about additional complexities. We compared students who chose to be remote one or more class meetings against those who did not choose to participate remotely during the semester. We have not investigated actual participation in during class time. The number of meetings where students were absent in relation to the number of meetings they were present in the classroom or remotely could be potentially enlightening as some students who were not remote were also not in class. Conversely, some students who were remote one or more meetings, may have had significant absences on the other meetings. Plotting attendance data as a frequency count based on the number of days remote showed a positively skewed continuum where most students were Face to Face most of the time. The number of students who participated remotely tapered

off quickly as the number of days being remote increased. In only a few cases did students attempt to treat the course as an online only course and attend the entire semester or much of the semester online. Investigating student motivation to choose to be Face to Face or remote on any given day could be helpful to inform the design of future classroom expectations and policies. We hope students are making the best choice for them based on optimal learning, but students may be valuing other criteria such as convenience or the opportunity to travel and attend class from home (saving money, but potentially lacking the structure of a daily University routine) or the beach (providing overwhelming distractions and potentially poor internet bandwidth). While not obvious in our analysis, we wonder if there is a correlation between attendance patterns and student success that may or may not be linear and may be bimodal. For example, perhaps, very academically focused students may participate remotely instead of being absent which yields significant benefits for them and saves their instructor's time because they don't have to help get students caught up or create alternative assignments to compensate for their absence. Students who are easily distracted may choose to participate remotely so they can be in a quiet environment without peers which may allow them to focus on the course more intently without classroom-based distractions. Less academically focused students who choose to be remote may engage in other activities during class time while attempting to participate in class concurrently resulting in not being completely focused on class. Thus, we envision investigating the potential of a bimodal distribution where the HyFlex option has noticeable learning gains for some students while reducing the learning of other students. Future research might consider the impact of attendance patterns on student academic performance and how device or WIFI access impacts success. For example, our attendance records show some students started the semester by participating remotely and then transitioned to be in the classroom physically, while others did the opposite. Some students were remote in what appeared to be random patterns of a day here and a day there while others were remote only at one point in the term and only for 1-2 weeks which was consistent with guarantine requirements. These kinds of attendance patterns may represent different types of students with different needs and could be worth categorizing for further analyzing data on how remote options support or distract these learners.

Limitations

The instructional team was less experienced in the Fall of 2020 due to a few experienced instructors transitioning away from teaching who were replaced by new instructors. This may have masked some of the benefits of the HyFlex environment as first year, and especially first semester as instructors are developing their teaching skill set. Further potentially masking the impacts of the HyFlex environment may have been the substantial number of students who catastrophically failed the course (course grades of 25% or less) but did not withdraw from course prior to semester end. There may also have been a network effect impacting student choices that we were unable to account for such that if a student was scheduled for another course directly before or after our course, and it was online, they may have been "forced" to participate in our course online due to transportation issues beyond their direct control. When students are physically on the academic side of campus, 10 min between classes is minimal but sufficient to travel between classrooms. When students are in an apartment, at home or in the dorms participating in another course that is online only, having 10 min to get to the next class may be difficult. Further, we did not measure instructor influence on student participation choices. While our general message to students was that we expected them to be in class Face to Face if they were able, some instructors were more adamant and vocal that their students must be physically in the classroom unless they are sick with documentation while others were just glad students participated, regardless of the modality.

Acknowledgements This material is based on work supported by Purdue University Provost's Office and the National Science Foundation under Grant Number 2110799.

References

- Alhazbi, S., & Hasan, M. A. (2021). The role of self-regulation in Remote Emergency Learning: Comparing Synchronous and Asynchronous Online Learning. *Sustainability*, 13(19), 11070. https://doi. org/10.3390/su131911070
- Anderson, C. (2010). Central Limit Theorem. In I. Weiner, & W. Craighead (Eds.), The Corsini Encyclopedia of psychology. John Wiley & Sons, Ltd. https://doi.org/10.1002/9780470479216.corpsy0160
- Beatty, B. (2019). *Hybrid-flexible Course Design implementing student-directed hybrid classes* (1st ed.). EdTech Books. https://edtechbooks.org/hyflex
- Binnewies, S., & Wang, Z. (2019). Challenges of Student Equity and Engagement in a HyFlex Course. In C. Allan, C. Campbell, & J. Crough (Eds.), *Blended learning designs in STEM Higher Education*. Springer. https://doi.org/10.1007/978-981-13-6982-7_12
- Bond, S. (2016). The new rules of engagement. International Journal of Market Research, 58(3), 351–354.
- Coates, D., Humphreys, B. R., Kane, J., & Vachris, M. A. (2004). No significant distance" between faceto-face and online instruction: Evidence from principles of economics. *Economics of Education Review*, 23(5), 533–546. https://doi.org/10.1016/j.econedurev.2004.02.002
- Coman, C., Ţîru, L. G., Meseşan-Schmitz, L., Stanciu, C., & Bularca, M. C. (2020). Online Teaching and Learning in Higher Education during the Coronavirus Pandemic: Students' perspective. *Sustainability*, *12*(24), 10367. https://doi.org/10.3390/su122410367
- Dawson, P. (2017). Assessment rubrics: Towards clearer and more replicable design, research and practice. Assessment & Evaluation in Higher Education, 42(3).
- Detienne, L., Raes, A., & Depaepe, F. (2018). Benefits, Challenges and Design Guidelines for Synchronous Hybrid Learning: A Systematic Literature Review. *Benefits, Challenges and Design Guidelines* for Synchronous Hybrid Learning: A Systematic Literature Review. Proceedings of EdMedia: World Conference on Educational Media and Technology (pp. 2004–2009), Amsterdam, Netherlands. https://www.learntechlib.org/primary/p/184440/
- Ellis, P. (2010). The essential guide to Effect Sizes: Statistical power, Meta-analysis, and the interpretation of Research results (1st ed.). Cambridge University Press.
- Field, A. (2009). Discovering statistics using SPSS (3rd ed.). Sage Publications.
- Foust, E. C., & Ruzybayev, I. (2021). Investigation on Students' Educational Experience with HyFlex Instruction Model in Two Engineering Courses. 2021 ASEE Virtual Annual Conference Content Access. ASEE, Virtual. https://peer.asee.org/37405
- Goldberg, G. L. (2011). Engineering Design Process Portfolio Scoring Rubric (EDPPSR): Scoring Pilot Final Report.
- Green, K. (2021). Lecture modality: Student attendance choices and performance. Advances in Accounting Education: Teaching and Curriculum Innovations, 25, 119–131. https://doi.org/10.1108/ S1085-462220210000025008

- Groves, J., Abts, L. R., & Goldberg, G. L. (2014). Using an Engineering Design Process Portfolio Scoring Rubric to Structure Online High School Engineering Education. 2014 ASEE Annual Conference & Exposition.
- Hamann, K., Glazier, R. A., Wilson, B. M., & Pollock, P. H. (2021). Online teaching, student success, and retention in political science courses. *European Political Science*, 20, 427–439.
- He, W., Gajski, D., Farkas, G., & Warschauer, M. (2015). Implementing flexible hybrid instruction in an electrical engineering course: The best of three worlds? *Computers & Education*, 81, 59–68.
- Hrastinski, S. (2019). What do we Mean by blended learning? *TechTrends*, 63(5), 564–569. https://doi. org/10.1007/s11528-019-00375-5
- Ituma, A. (2011). An evaluation of students' perceptions and engagement with e-learning components in a campus based university. *Active Learning in Higher Education*, 12(1), 57–68. https://doi. org/10.1177/1469787410387722
- Kyei-Blankson, L., & Godwyll, F. (2010). An Examination of Learning Outcomes in Hyflex Learning Environments. World Conference on E-Learning in Corporate, Government, Healthcare, and Higher Education, 532–535. https://www.learntechlib.org/primary/p/35598/
- Lakhal, S., Khechine, H., & Pascot, D. (2014). Academic Students' Satisfaction and Learning Outcomes in a HyFlex Course: Do Delivery Modes Matter? *Proceedings of World Conference on E-Learning*. https://www.learntechlib.org/primary/p/148994/
- Lightner, C., & Lightner-Laws, C. (2016). A blended model: Simultaneously teaching a quantitative course traditionally, online, and remotely. *Interactive Learning Environments*, 24(1), 224–238. https://doi. org/10.1080/10494820.2013.841262
- Malczyk, B. R. (2019). Introducing Social Work to HyFlex blended learning: A student-centered Approach. Journal of Teaching in Social Work, 39(4–5), 414–428. https://doi.org/10.1080/08841233.2019.165 2226
- McTighe, J., & Wiggins, G. (2004). Understanding by design. (Ed.), Understanding by design. ASCD. Julie houtz.
- Mentzer, N., & Mohandas, L. (2022). Student Experiences in an Interactive Synchronous HyFlex Design Thinking Course during COVID-19. Interactive Learning Environments. https://doi.org/10.1080/10 494820.2022.2124423
- Millea, M., Wills, R., Elder, A., & Molina, D. (2018). What matters in College Student Success? Determinants of College Retention and Graduation Rates. *Education*, 138(4), 309–322.
- Miller, J. B., & Baham, M. (2018). Comparing the HyFlex (hybrid-flexible) model of course delivery in an introductory statistics course and a probability and statistics course for engineers and scientists. In M. A. Sorto, A. White, & L. Guyot (Eds.), *Proceedings of the Tenth International Conference on Teaching Statistics (ICOTS10, July, 2018)*. International Statistical Institute. https://iase-web.org/icots/10/ proceedings/pdfs/ICOTS10_4H2.pdf?1531364266
- Miller, J., Risser, M., & Griffiths, R. (2013). Student choice, instructor flexibility: Moving beyond the blended Instructional Model. *Issues and Trends in Educational Technology*, 1(1), 8–24.
- National Academy of Engineering (2021). NAE Grand Challenges for Engineering. http://www.engineeringchallenges.org/challenges.aspx
- Raes, A., Detienne, L., Windey, I., & Depaepe, F. (2020). A systematic literature review on synchronous hybrid learning: Gaps identified. *Learning Environments Research*, 23(3), 269–290. https://doi. org/10.1007/s10984-019-09303-z
- Rhoads, D. (2020). Traditional, Online or Both? A Comparative Study of University Student Learning and Satisfaction Between Traditional and Hyflex Delivery Modalities [Dissertation, Concordia University Irvine]. https://www.proquest.com/dissertations-theses/traditional-online-both-comparative-study/ docview/2410811261/se-2?accountid=13360
- Roehl, A., Reddy, S. L., & Shannon, G. J. (2013). The flipped Classroom: An opportunity to engage millennial students through active learning strategies. *Journal of Family and Consumer Sciences*, 105(2), 44–49.
- Romero-Hall, E., & Ripine, C. (2021). Hybrid flexible instruction: Exploring Faculty preparedness. Online Learning, 25(3), 289–312. https://doi.org/10.24059/olj.v25i3.2426
- Samuel, J. C., Rosenzweig, A. H., McLean, M., & Cintrón, R. (2019). One size fits none: Delgado Community College and Louisiana Community & Technical College System. In B. Beatty (Ed.), *Hybridflexible Course Design: Implementing student-directed hybrid classes*. EdTech Books. https:// edtechbooks.org/hyflex/one-size_fits_none

Shek, D. T. L., Zhu, X., & Li, X. (2022). Satisfaction with HyFlex Teaching and Law-abiding Leadership Education in Hong Kong University students under COVID-19. *Applied Research Quality Life*. https://doi.org/10.1007/s11482-022-10040-4

The College Board (2009). ACT and SAT Concordance Tables.

- Timmerman, B., Strickland, D., Johnson, R., & Payne, J. (2011). Development of a 'universal' rubric for assessing undergraduates' scientific reasoning skills using scientific writing, Assessment & evaluation in Higher Education. Assessment & Evaluation in Higher Education, 36(5), 509–547. https://doi. org/10.1080/02602930903540991
- Van Doorn, J. R., & Van Doorn, J. D. (2014). The quest for knowledge transfer efficacy: Blended teaching, online and in-class, with consideration of learning typologies for non-traditional and traditional students. *Frontiers in Psychology*, 5, 324. https://doi.org/10.3389/fpsyg.2014.00324
- Vansteenkiste, M., & Ryan, R. M. (2013). On psychological growth and vulnerability: Basic psychological need satisfaction and need frustration as a unifying principle. *Journal of Psychotherapy Integration*, 23, 263–280.
- Vilhauer, H. (2021). Moving Forward with HyFlex. SCHOLE: A Journal of Leisure Studies and Recreation Education, 0(0), 1–2. https://doi.org/10.1080/1937156X.2021.1984860
- Weston, T. J. (2005). Why Faculty did—and did not—integrate Instructional Software in their undergraduate classrooms. *Innovative Higher Education*, 30, 99–115. https://doi.org/10.1007/s10755-005-5013-4
- Wiliam, D. (2011). Embedded formative Assessment—Practical strategies and tools for K-12 teachers. Solution Tree.
- York, T., Gibson, C., & Rankin, S. (2015). Defining and measuring academic success. Practical Assessment Research and Evaluation, 20(5), https://doi.org/10.7275/hz5x-tx03

Publisher's Note Springer Nature remains neutral with regard to jurisdictional claims in published maps and institutional affiliations.

Springer Nature or its licensor (e.g. a society or other partner) holds exclusive rights to this article under a publishing agreement with the author(s) or other rightsholder(s); author self-archiving of the accepted manuscript version of this article is solely governed by the terms of such publishing agreement and applicable law.

Authors and Affiliations

Nathan J Mentzer¹ · Tonya M Isabell² · Lakshmy Mohandas³

Nathan J Mentzer nmentzer@purdue.edu

Tonya M Isabell tisabell@purdue.edu

Lakshmy Mohandas lmohanda@purdue.edu

- ¹ Engineering/Technology Teacher Education, Dept of Technology Leadership & Innovation, Purdue University Polytechnic, 155 S. Grant Street, Young Hall 347, 47906-2021 West Lafayette, IN, USA
- ² Dept of Technology Leadership & Innovation, Purdue University Polytechnic, 155 S. Grant Street, Young Hall 347, 47906-2021 West Lafayette, IN, USA
- ³ Center for Instructional Excellence, Purdue University, 155 S. Grant Street, Young Hall 347, 47906-2021 West Lafayette, IN, USA