## **ORIGINAL CONTRIBUTION**



# Tackle your Tics, a brief intensive group-based exposure treatment for young people with tics: results of a randomised controlled trial

A. P. Heijerman-Holtgrefe $^{1,2,3} \cdot C$ . Huyser $^1 \cdot M$ . Bus $^1 \cdot L$ . P. L. Beljaars $^{1,3,4} \cdot J$ . M. T. M. van de Griendt $^5 \cdot C$ . W. J. Verdellen $^{5,6} \cdot K$ . J. Kan $^7 \cdot B$ . J. H. Zijlstra $^7 \cdot R$ . J. L. Lindauer $^{1,2} \cdot D$ . C. Cath $^{8,9} \cdot P$ . J. Hoekstra $^{10} \cdot E$ . M. W. J. Utens $^{1,7,11,12}$ 

Received: 17 April 2023 / Accepted: 1 March 2024 © The Author(s) 2024

#### **Abstract**

Tics can have a serious impact on the quality of life of children and their families. Behavioural therapy is an evidence-based first line treatment for tic disorders. This randomised controlled trial studied the efficacy of a brief, condensed group-based programme for children with tics (Dutch Trial Registry NL8052, 27 September 2019). Tackle your Tics is a four-day group treatment, including exposure and response prevention and supporting components, delivered by therapists and 'experts by experience'. We collected outcome measures at baseline (T1), directly post-treatment (T2), and at three- and 6-months follow-up (T3, T4) including tic severity (primary outcome measure), tic-related impairment, quality of life, tic-related cognitions, emotional/behavioural functioning, family functioning, treatment satisfaction and adherence. Outcomes directly post-treatment improved in both the treatment group (n=52) and waiting list (n=54), but showed no statistically significant differences between the conditions (differential change over time T1-T2) on tic severity (Yale Global Tic Severity Scale), quality of life (Gilles de la Tourette Syndrome Quality of Life Scale), tic-related cognitions and family functioning. At longer term (T3), again no between-group difference was found on tic severity, but tic-related impairment, quality of life and emotional/behavioural functioning significantly improved in the treatment group compared to the waiting list. Mean treatment satisfaction scores were favourable for both children and parents. Directly posttreatment, Tackle your Tics showed no superior effect compared to waiting list. However, on longer term this brief four-day group treatment was effective in improving tic-related impairment, quality of life and emotional/behavioural functioning.

 $\textbf{Keywords} \ \ \text{Tourette syndrome} \cdot \text{Chronic tic disorder} \cdot \text{Exposure and response prevention} \cdot \text{Behavioural treatment} \cdot \text{Quality of life}$ 

- ⊠ E. M. W. J. Utens E.M.W.J.Utens@uva.nl
- Academic Center for Child and Adolescent Psychiatry, Levvel, Amsterdam, The Netherlands
- Department of Child and Adolescent Psychiatry, Amsterdam UMC Location University of Amsterdam, Amsterdam, The Netherlands
- Dutch Tourette Association, Haarlem, The Netherlands
- <sup>4</sup> Expertisecentrum Valora, Veldhoven, The Netherlands
- <sup>5</sup> TicXperts, Heteren, The Netherlands

Published online: 04 April 2024

- <sup>6</sup> PsyQ Nijmegen/Parnassia Group, Nijmegen, The Netherlands
- Research Institute of Child Development and Education, University of Amsterdam, Amsterdam, The Netherlands

- Department of Specialized Training, GGZ Drenthe, Assen, The Netherlands
- Department of Psychiatry, University Medical Center Groningen, University of Groningen, Groningen, The Netherlands
- Department of Child and Adolescent Psychiatry and Accare Child Study Center, University Medical Center Groningen, University of Groningen, Groningen, The Netherlands
- Department of Child and Adolescent Psychiatry/Psychology, Erasmus MC – Sophia Children's Hospital, Rotterdam, The Netherlands
- Department of Emotional Disorders, Levvel, Meibergdreef 5, Amsterdam, The Netherlands



## Introduction

Tics and their co-occurring problems can have major consequences for the daily life of children and their families. Tourette Syndrome (TS)<sup>1</sup> is defined as the presence of both multiple motor tics and one or more vocal tics (not necessarily concurrently), during more than one year, starting before the age of 18 years, and not attributable to a substance or another medical condition [1]. This condition is associated with lower quality of life [2, 3] and daily functioning [4]. Also parents of children with TS experience a lower quality of life and worse family functioning than parents of typically developing children [5].

Behavioural therapy is recommended as first-line treatment for tic disorders in international clinical guidelines [6, 7]. Meta-analyses reported medium to large effect sizes on reducing tic severity [8]. Next to the well-established Comprehensive Behavioural Intervention for Tics (CBIT; standardised mean difference (SMD) = -1.43) and habit reversal therapy (HRT; SMD = -0.93), evidence has also been found for exposure and response prevention (ERP; SMD = -1.37) [9]. While CBIT and HRT focus primarily on the most bothersome tics, ERP aims to suppress all tics at the same time, which may be an advantage in treating children with multiple tics, or in group treatment [10].

Innovative treatment modalities, using new formats, have been developed to optimise outcomes of behavioural treatment. Group formats have multiple advantages in the treatment of tics and other problems [11], such as reduced waiting lists, peer support, opportunities for 'normalisation', generalisation of the learned skills in social situations, and stimulation of motivation and homework adherence, a predictive factor for favourable treatment outcome [12]. Group therapy based on HRT [13, 14] and CBIT [10] showed improvements in tic severity, quality of life and comorbid symptoms [15]. Nissen and colleagues compared combined HRT and ERP in a group setting with individual treatment and found no significant differences in reductions of total tic scores [16]. Some studies, however, suggest a possible absent or negative effect of group treatment on vocal tics [10, 13]. Another innovative format is condensing treatment; offering an equal number of therapy hours within a shorter period of time reduces travel hours and treatment duration, with potentially faster results and less dropout. Two case series have suggested that brief, condensed treatments with CBIT [17] and ERP [18] are equally effective as regular

<sup>1</sup> We use the term Tourette Syndrome rather than Tourette's Disorder as stated in the Diagnostic and Statistical Manual of Mental Disorders, 5th edition (DSM-5), because this better reflects the complexity across the full spectrum of tics and comorbidities, and is preferred by the patient community.



12-week therapies with one-hour sessions. Another innovation is to broaden treatment outcomes by combining behavioural therapy with supporting components, such as coping strategies, to deal with tic-related problems and improve quality of life (e.g. 'Living with tics' [19].

Considering the above, we developed Tackle your Tics, providing ERP to address multiple tics at once, while using a brief, condensed treatment in group format in a four-day period. As recommended by patient representatives, experts by experience (young adults with tics) offered coping strategies for tic-related issues in daily life [20]. Moreover, parent meetings and parent—child ERP-sessions were included. A previous pilot study into Tackle your Tics demonstrated its feasibility, positive treatment satisfaction and promising outcomes on tic severity and quality of life [21].

This study's primary aim was to investigate whether Tackle your Tics led to superior reduction on the primary outcome of tic severity compared to a waiting list condition, with an effect size of at least 0.5. We also investigated effects on the secondary outcomes of tic-related impairment, quality of life, tic-related cognitions, emotional/behavioural functioning, family functioning, treatment satisfaction and adherence; and aimed to identify possible predictors of treatment outcome.

For these aims we conducted an investigator-blinded randomised controlled trial. We hypothesised that participation in the Tackle your Tics treatment would improve tic severity and secondary outcomes of children and parents on short and long term.

#### **Methods**

A detailed description of the methods, including procedures, intervention and measurement instruments, was described in our study protocol [22]. A comprehensive summary is included below.

## Trial design

This investigator-blinded, randomised controlled trial studied the efficacy of the Tackle your Tics treatment (TYT), compared with a waiting list control group (WLCG, 3 months waiting) in children and adolescents with tic disorders in a 1:1 ratio.

#### **Ethical considerations**

The study was registered at the International Clinical Trials Registry Platform (NL8052), approved by the medical ethical committee of Amsterdam UMC (NL66340.018.18) and adhered to the Declaration of Helsinki. Written informed consent was received from all parents and

participants over 12 years. Representatives of the Dutch patient organisation continuously reviewed the research process, as members of the research team [23].

## **Participants**

Children and adolescents and their parents were recruited from July 2020 to May 2022 by the Dutch Tourette Association and three participating Dutch paediatric expert centres on tic disorders: Levvel, Yulius and Accare.

Children and adolescents had to meet the following inclusion criteria to be eligible for participation: (a) age 9–17 years, (b) having been diagnosed with TS or another chronic tic disorder (CTD), in accordance with the diagnostic criteria of the Diagnostic and Statistical Manual of Mental Disorders, 5th edition [1], (c) with at least moderate tic severity as indicated by a total tic score of more than 13 (or more than 9 for participants with motor or vocal tics only) on the Yale Global Tic Severity Scale, (YGTSS; [24]).

Exclusion criteria for participation were: (a) having received behavioural treatment for tics in the past 12 months (to safeguard that children were motivated to relearn the ERP exercises), (b) receiving pharmacological treatment for tics that has not been stable for the past six weeks or with planned changes during study participation, (c) poor mastery of the Dutch language, (d) IQ < 75, (e) serious physical disease, (f) substance abuse, (g) suicidality, (h) psychotic disorders, (i) poor group functioning or low motivation, as reported by the child, parents or local clinician. Cooccurring attention-deficit/hyperactivity disorder (ADHD), obsessive—compulsive disorder, anxiety disorders or mood disorders were no reason for exclusion, unless immediate treatment or an adaptation to the treatment protocol was required.

Demographics and medical history were derived from a clinical intake interview. Families reported the child's age, sex and gender, cultural background, family composition, marital status, child's education, parent' highest completed educational level, parents' professions, monthly family income (1–6 scale), previously diagnosed comorbidities, previous or current treatment for tics or other psychiatric problems and family history of tics. Parents' professional level was determined by the coding system ISCO-08, 1–4 scale (International Standard Classification of Occupations: ISCO-08 [25].

Psychiatric comorbidities were determined with an online semi-structured interview at baseline (Anxiety Disorder Interview Schedule; ADIS, parent and child version) [26]. To limit unnecessary burden, the child version was only completed with children aged 12 years or older, who were able to give a one-hour online interview independently.

#### Interventions

Participants in the TYT condition received treatment, in groups of 4–8 participants within 1 month after randomisation. Tackle your Tics is a brief, condensed group treatment with evidence-based ERP [27]. In this treatment, participants are trained to suppress all their tics simultaneously for a prolonged time (response prevention) while focusing on tolerating the preceding sensations or 'tic alarms'. Treatment sessions were supplemented with innovative, supportive components including daily, one-hour workshops about living and coping with tics given by experience. These young adult patients, trained for this study, taught the children how to cope with their symptoms in a positive, creative way. In the workshops, three themes were discussed and visualized (by writing, painting and mind mapping): self-acceptance, solution-oriented thinking and positive characteristics and strengths. See Appendix 1 for an overview of the programme content. Due to COVID-19 regulations, the treatment programme was slightly modified by providing all parent meetings online instead of face-to-face and introducing basic safety COVID-19 measures, in accordance with national guidelines, such as 1.5-m distance and self-tests. Online participation was available if a participant would not be able to complete the treatment face-to-face due to quarantine. Treatment was provided by therapists with 3–15 years of experience in treating tic disorders, assisted by co-therapists. Depending on group size (4–8 participants), a team of 2-3 experienced therapist and 1-2 co-therapists, and 1–2 trained experts by experience provided the programme. Treatment took place at Levvel, an academic centre for child and adolescent psychiatry in Amsterdam, the Netherlands.

Treatment integrity was enhanced by team intervision meetings before each treatment group and assessed by two independent, trained raters (bachelor students and one expert psychologist). Standardised forms to score the required programme components were used to rate a random 20% of all sessions, based on observations or audio recordings (forms available upon request).

Participants in the WLCG received this same treatment after a waiting period of 3 months, in which they received no psychosocial treatments for tics.

## **Outcomes**

Our primary outcome was tic severity, as assessed by the blinded, independent researcher (AH) in online interviews with the children, accompanied by and – if necessary – helped by their parents. Tic severity was measured by the total tic score of the YGTSS, covering the last week. This semi-structured interview for the assessment of tic severity is used in most clinical trials as the primary outcome measure [28] and has good reliability and other psychometric



Table 1 Used Instruments, their Psychometric Characteristics and Time points

| Variable  | Questionnaire  | Items            | Score range                              | Score indication   | T1   | T2  | Т3  |
|---|--|------------------|--|--|------|-----|-----|
| Primary outcome   |  |                  |  |  |      |     |     |
| Tic severity <sup>a</sup>   | Yale Global Tic Severity<br>Scale (YGTSS)  | 11               | 0–100                                    | tic severity   | R    | R   | R   |
| Secondary outcomes  |  |                  |  |  |      |     |     |
| Quality of life   | Gilles de la Tourette Syndrome Quality of Life Scale for children and adolescents (C&A-GTS-QOL)  | 27               | 27–135,                                  | degree of problems in daily<br>life and life satisfaction<br>(0–100) | С    | С   | С   |
| Tic-related cognitions  | Beliefs about Tics Scale (BATS) (Dutch translation)  | 20               | 20–80                                    | 2degree of tic-related cognitions                                    | C    | C   |     |
| Emotional/behavioural functioning                                   | Child Behaviour Checklist (CBCL6-18)   | 112              | 0–220                                    | edegree of emotional and behavioural problems                        | P    |     | P   |
| Quality of life related to health                                   | EQ-5D / EQ-5D-Y  | 5                | 1–5 per item                             | health related quality of life                                       | C,P  | C,P |     |
| Stress of parenting   | Stress of parenting question-<br>naire (OBVL)  | 34               | 34–136                                   | stress of parenting  | P    | P   |     |
| Care-related quality of life<br>in informal caregivers<br>(parents) | Care Related Quality of Life (CarerQoL)  | 7                | 0–100                                    | burden of providing informal care                                    | P    | P   |     |
| Family functioning <sup>a</sup>                                     | Family Assessment Device (general functioning subscale)  | 12               | 12–48                                    | degree of problems in family)  | P    | P   |     |
| Treatment satisfaction/home-<br>work adherence                      | Treatment satisfaction forms,<br>developed for this study<br>(child/parent version)              | 17 (C)<br>28 (P) | 11–55<br>22–110<br>(5-point-scale items) | treatment satisfaction   |      | C,P | C,P |
| Therapeutic alliance, patient functioning                           | Outcome Rating Scales and<br>Session Rating scales<br>(during treatment, child/youth<br>version) | 8                | 0–40 per scale                           | treatment satisfaction   |      |     |     |
| Predictor variables   |  |                  |  |  |      |     |     |
| Demographic data  | Sex, gender, age   |                  |  |  | R    |     |     |
| Psychiatric comorbidities   | Anxiety Disorders Interview Schedule   |                  |  | presence of comorbidities  | C, P |     |     |
| Premonitory urges   | Premonitory Urges for Tics<br>Scale  | 9                | 9–36                                     | tic-related feelings and sensa-<br>tions (premonitory urges)         | C*   |     |     |

P parent report, C child report, T teacher report, R researcher/clinician report

properties [29], as well as high reliability between online and in-person ratings [30]. A revised version of the YGTSS (YGTSS-R, [31]) was translated and analysed for this study as sensitivity analysis.

As secondary outcome measures, we used the YGTSS motor and vocal tic scores and the YGTSS tic-related impairment rating, which is an additional question to assess overall impairment in daily functioning that the child experiences as a consequence of having tics. Quality of life was measured by the Gilles de la Tourette Syndrome Quality of Life Scale for children and adolescents; C&A-GTS-QOL, total problem score and life satisfaction score [32]. We rated patients' beliefs and cognitions about their tics using the Beliefs About Tics Scale [33]. This 20 item self report scale measures tic-related cognitions as beliefs about the sense of

relief after ticking or the (negative) experiences while suppressing tics. The higher the score, the higher the degree to which the subject negatively perceives his/her experience when suppressing tics (or resisting tic urges).

As additional secondary outcome measures, tic-related cognitions, emotional/behavioural functioning, family functioning (including parenting stress, care-related quality of life in informal caregivers and overall family functioning) and treatment satisfaction and adherence were assessed. On the treatment satisfaction surveys, mean scores higher than 3 on a 5-point scale indicated a favourable treatment satisfaction. For the instruments used and their psychometric characteristics, see Table 1. All secondary outcomes apart from the YGTSS tic-related impairment rating and Outcome and Session Rating Scales (ORS/SRS) were completed online.



<sup>&</sup>lt;sup>a</sup>Tic severity and family functioning at baseline are also included in the predictor analyses (see Methods and Analysis)

All outcomes were assessed at baseline (T1; for TYT: within two weeks before the start of the treatment; for WLCG: at the start of the study), post-treatment (T2, for TYT: one week after the fourth treatment day; for WLCG: four weeks after T1), at 3-months (T3, both conditions: 3 months after T1) and 6-months follow-up (T4, both conditions: 6 months after T1) at parallel time intervals for participants in the TYT and WLCG condition (see Fig. 1).

# Sample size

A sample size of 104 participants was needed to detect univariate differences between TYT and WLCG ( $p \le 0.05$ ) at the primary outcome on T2, at an effect size of Cohen's d=0.5, with a power of 0.80.

#### Randomisation

A research assistant randomly assigned eligible participants using a computerised data management system (Castor EDC) to either direct treatment (TYT) or the waiting list (WLCG), using block randomisation (block size 2–4 participants) and stratification by gender.

# **Blinding**

Included families were informed of randomisation outcome prior to the baseline assessments, since they had to make practical arrangements (e.g., taking time off from work, making hotel reservations). However, the investigator who assessed the primary outcome measure was blinded to treatment allocation.

## Statistical analyses

SPSS Version 28 was used for all analyses (IBM SPSS Statistics for Windows, NY: IBM Corp). Results with p < 0.05 were considered statistically significant. For significant results, the standardised mean difference (SMD) was calculated as a measure of effect size, considering values of 0.2-0.5 as small, values of 0.5-0.8 as medium, and values > 0.8 as large effect sizes.

Differences in background characteristics between participants and non-participants (who did not meet the inclusion criteria or did not provide consent) as well as differences in baseline characteristics between TYT and WLCG were analysed by independent t-tests, Chi-square tests or Fisher's exact tests.

To determine the efficacy of Tackle your Tics, difference in change on the primary outcome YGTSS total tic severity scores over time (T1–T2 and T1–T2–T3) between the TYT condition versus WLCG were compared with Generalised Estimating Equations (GEE) [34], which

accounts for the dependency between repeated observations. This way, we examined the interaction between time and group as a test of effectiveness. Since the WLCG received treatment after T3, analyses were conducted from T1 to T3. T4-results were reported descriptively. Participants were included in the analysis if a score was available at one or more assessments.

In the same way, difference in change in secondary outcomes between the TYT and WLCG were tested with GEE. For each outcome, a separate GEE analysis was conducted.

As sensitivity analyses, we reanalysed our data to check for possible influence of deviations from the protocol, i.e. (1) missed programme components (> 3 h of children's sessions or > 2 h of parent meetings), (2) a different treatment than planned (> 3 h online participation or a different condition than randomised) or (3) changes in medication. Deviations were included as covariates in the GEE-analysis, to investigate if these had obscured the original analyses.

Furthermore, we examined whether tic severity at baseline, premonitory urge severity, age, sex, family functioning, and comorbidity predicted treatment response. These outcomes were included as covariates in the GEE-analyses, to test if these led to an extra differential change over time.

To compare the number of children with a positive treatment response in both treatment groups by means of a Chi square test, a 25% reduction of the total tic score of the YGTSS from pre- to post-treatment was defined as a positive response [29].

## Results

# **Participant flow**

The participation flow is displayed in Fig. 1. After assessing 164 families for eligibility, we included 108 children. See Appendix 2 for more details.

## **Baseline data**

Table 2 shows the participant characteristics at baseline. Participants in TYT and WLCG did not significantly differ from each other at baseline as to demographic and medical characteristics.

#### **Numbers analysed**

In total, 106 participants were randomised to either the direct treatment condition (n=52) or the waiting list control group (n=54).



**Fig. 1** Participation Flow of the Tackle your Tics Study

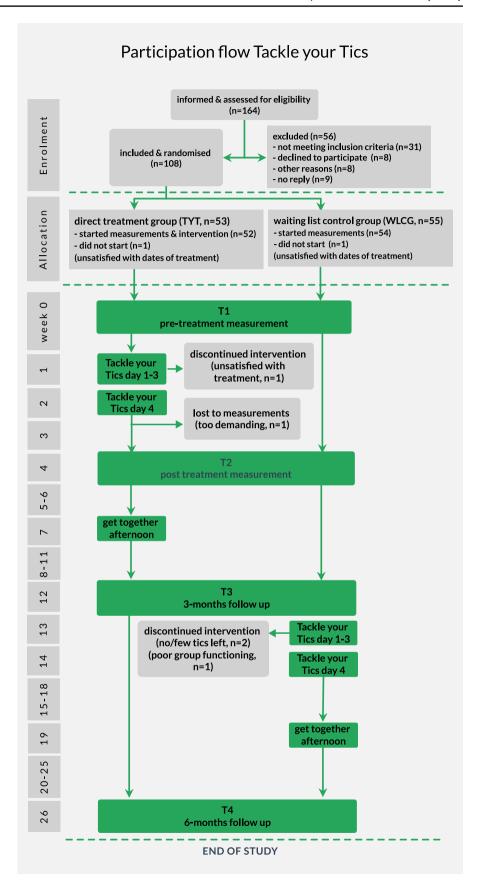




 Table 2
 Baseline Participant Characteristics for total sample, direct treatment and waiting list condition

| Characteristics  | Total $(N=106)$  | TYT condition $(n = 52)$ | WLCG<br>(n = 54) | p value                     |
|--|------------------|--------------------------|------------------|-----------------------------|
| Participant's age, M±SD  | 12.59 ± 2.11     | $12.60 \pm 2.09$         | 12.59 ± 2.14     | 0.977ª                      |
| Sex, n (%)   |                  |                          |                  |                             |
| Male   | 71 (67%)         | 35 (67.3%)               | 36 (66.7%)       | 1.000 <sup>c</sup>          |
| Gender, n (%)  |                  |                          |                  |                             |
| Male   | 73 (68.9%)       | 37 (71.2%)               | 36 (66.7%)       | $0.834^{c}$                 |
| Cultural background, n (%)   |                  |                          |                  |                             |
| Dutch/European   | 96 (90.6%)       | 46 (88.5%)               | 50 (92.6%)       | 0.496 <sup>c</sup>          |
| Family composition, n (%)  |                  |                          |                  |                             |
| Multi-parent family  | 81 (76.4%)       | 39 (75.0%)               | 42 (77.8%)       | $0.888^{c}$                 |
| Divorce of biological parents, n (%)   |                  |                          |                  |                             |
| Not divorced   | 84 (80.8%)       | 41 (80.4%)               | 43 (81.1%)       | $0.924^{b}$                 |
| Patient's education, n (%)   |                  |                          |                  |                             |
| Regular education  | 83 (78.3%)       | 38 (73.1%)               | 45 (83.3%)       | 0.554 <sup>c</sup>          |
| Parent's highest completed education level, n (%)                                |                  |                          |                  |                             |
| High (Bachelor's/ Master's degree)   | 78 (75.0%)       | 38 (74.5%)               | 40 (75.5%)       | 0.909 <sup>c</sup>          |
| Parent's highest professional level, n (%) (ISCO-08 levels 1–4)                  | , ,              | , ,                      | , ,              |                             |
| High (level 4; corresponding with high educational level)                        | 66 (63.5%)       | 32 (64.0%)               | 34 (63.0%)       | $0.994^{b}$                 |
| Monthly family income, n (%) (1–6 scale)   |                  |                          |                  |                             |
| High (level 6; > 5000 euro net)  | 29 (34.1%)       | 13 (31.7%)               | 16 (36.4%)       | $0.862^{a}$                 |
| Tic severity at baseline, M±SD (YGTSS-interview at T1)                           |                  |                          |                  |                             |
| Motor tic score  | $17.02 \pm 4.28$ | $16.27 \pm 4.30$         | $17.74 \pm 4.18$ | $0.077^{a}$                 |
| Vocal tic score  | $11.21 \pm 6.70$ | $10.52 \pm 6.682$        | $11.87 \pm 6.72$ | $0.302^{a}$                 |
| Total tic score  | $28.23 \pm 8.86$ | $26.79 \pm 8.30$         | $29.61 \pm 9.23$ | 0.302                       |
| Comorbidities, n (%) (previously diagnosed)                                      | 20.23 + 0.00     | 20.77 ± 0.30             | 27.01 + 7.23     | 0.101                       |
| No comorbidities   | 50 (47.2%)       | 25 (48.1%)               | 25 (46.3%)       | 0.854 <sup>b</sup>          |
| ADHD   | 33 (31.1%)       | 15 (28.8%)               | 18 (33.3%)       | 0.618 <sup>b</sup>          |
| OCD  | 3 (2.8%)         | 2 (3.8%)                 | 1 (1.9%)         | 0.614 <sup>c</sup>          |
| ASD  | 15 (14.2%)       | 5 (9.6%)                 | 10 (18.5%)       | 0.014<br>0.189 <sup>b</sup> |
| Anxiety disorder   | 6 (5.7%)         | 4 (7.7%)                 | 2 (3.7%)         | 0.433 <sup>c</sup>          |
| Other  | 18 (17.0%)       | 10 (19.2%)               | 8 (14.8%)        | 0.545 <sup>b</sup>          |
| Comorbidities, n (%) (ADIS interview at baseline)                                | 16 (17.0%)       | 10 (19.2%)               | 0 (14.0%)        | 0.545                       |
| No comorbidities   | 30 (28.3%)       | 19 (36.5%)               | 11 (20.4%)       | 0.065 <sup>b</sup>          |
| ADHD   | 59 (55.7%)       | 25 (48.1%)               | 34 (63.0%)       | 0.123 <sup>b</sup>          |
| OCD  | 18 (17.1%)       | 9 (17.3%)                | 9 (17.0%)        | 0.965 <sup>b</sup>          |
| Anxiety  | 35 (33.0%)       | 13 (25.0%)               | 22 (40.7%)       | 0.085 <sup>b</sup>          |
| Other  | 18 (17.0%)       | 9 (17.3%)                | 9 (16.7%)        | 0.930 <sup>b</sup>          |
| Previous treatment for tics or other psychiatric disorders, n (%)                | 60 (56.6%)       | 25 (48.1%)               | 35 (64.8%)       | 0.082 <sup>b</sup>          |
| Current treatment for tics or other psychiatric disorders (excl. ERP/HRT), n (%) | 40 (38.1%)       | 17 (33.3%)               | 23 (42.6%)       | 0.329 <sup>b</sup>          |
| Occurrence of tics in the family, n (%)  | 47 (44.8%)       | 23 (45.1%)               | 24 (44.4%)       | $0.946^{b}$                 |

Data obtained from intake interviews, unless otherwise indicated; numbers and percentages within randomisation groups

SD standard deviation, ADHD attention deficit hyperactivity disorder, ASD autism spectrum disorder, OCD obsessive-compulsive disorder, ISCO-08 international standard classification of occupations, YGTSS Yale Global Tic Severity Scale



<sup>&</sup>lt;sup>a</sup>T-test

<sup>&</sup>lt;sup>b</sup>Chi-square test

<sup>&</sup>lt;sup>c</sup>Fisher's exact test

#### **Protocol adherence**

Treatment integrity was high; a mean of 93% of the required elements per component was performed in accordance with the protocol (92% for ERP-sessions).

# **Outcomes and estimation**

Child and parental outcomes are summarised in Table 3. Data on all variables were normally distributed at baseline.

#### Tic severity (primary outcome)

In the TYT group, the mean YGTSS total tic score decreased from T1 to T2 with 3.14 points (11.7%; 95% CI - 4.65 to -1.27) and to T3 with 5.36 points (20%; 95% CI - 6.93 to -3.11). This decrease showed no significant difference with the WLCG, that improved with 1.68 points (5.7%; 95% CI - 3.01 to - 0.37) at T2 and 2.85 points (9.6%; 95% CI - 4.51 to - 1.20) at T3 (see Fig. 2). At 6-months follow-up (T4), the WLCG had also received the treatment. Therefore, this group could no longer be handled as a control condition and between group differences over time could no longer be analysed for significance at T4. In the TYT group, the decreasing trend in tic severity continued to 6-months follow-up. The mean total tic severity score on T4 further decreased to 19.59 (-7.2 points, 26.9% compared to T1). The WLCG was treated after T3 and showed a decrease between T3 and T4 in YGTSS total tic score (-4.09, 15.3%). In the TYT group, the number of children with a positive response (reduced tic severity of  $\geq 25\%$ ) increased from 10 (19.6%) at T2 and 13 (26.5%) (of which 6 of the responders at T2) at T3 to 20 positive responders (39.2%) at T4 (of which 7 of the responders at T2). See Appendix 3 for a visualisation. In the WLCG, 7 children (13.0%) showed spontaneous reduced tic severity of  $\geq 25\%$  at T2, 12 children (22.2%) at T3 and, after receiving treatment, 24 children (44.4%) showed a positive response at T4. Positive response rates did not significantly differ between the conditions (T2:  $\chi^2$  (1, N = 105) = 0.853, p = 0.356; T3:  $\chi^2$  (1, N = 103) = 0.259, p = 0.611; T4:  $\chi^2$  (1, N = 105) = 0.295, p = 0.587). As there was only a single subject missing on the key outcome (TYT, at T2), no additional technique such as weighted generalised estimating equations (WGEEs) was used to handle missing data. Scores on the revised version YGTSS-R led to similar results, see Appendix 4.

Furthermore no significant group differences were found as to the mean decrease (T1–T2–T3) in motor tics and vocal tics separately.



#### Secondary outcomes

Tic-related impairment decreased from T1 to T2 with 4.63 points (19.3%; 95% CI – 8.54 to – 0.48) for TYT and 1.85 (6.7%; 95% CI – 4.76 to 1.06) for WLCG. At T3, the improvement (T1–T3) was 9.75 points (40.6%; 95% CI – 13.03 to – 6.56) compared to 3.71 in WLCG (13.5%; 95% CI – 7.03 to – 0.38), showing a significant superior effect of TYT (SMD = -4.73). At T4, tic-related impairment in TYT decreased further to 12.55 (-11.49, 47.8% compared to T1). The WLCG, treated after T3, showed a decrease of 6.11 points (25.8%).

The difference in change over time between the TYT condition and WLCG on quality of life was not statistically significant at T2 but did reach significance at T3 (SMD = -0.283). Mean scores on the total problem score decreased in the TYT group with 4.34 points (15.8%; 95% CI – 7.74 to 1.28) from T1 to T2 and 6.13 (22.4%; 95% CI – 8.34 to – 1.53) from T1 to T3, while the scores of the WLCG remained relatively stable, showing a decrease of 2.11 points (6.6%; 95% CI – 4.87 to 0.64) from T1 to T2 and an increase to 0.36 points (1.1%; 95% CI – 3.58 to 4.29) from T1 to T3 (see Table 3). At T4, the total problem score in TYT further improved to 20.31 (– 7.11, 25.9% compared to T1). The WLCG showed a post-treatment decrease of 4.05 points (12.5%).

Significant differences in change were found on the life satisfaction score (0–100), both from T1 to T2 (SMD=0.289), as well as from T1 to T3 (SMD=0.289). Life satisfaction improved in the TYT group; mean scores increased with 4.41 points (6.1%; 95% CI – 0.62 to 6.90) from T1 to T2 and 6.4 points (8.8%; 95% CI 1.39–8.42) from T1 to T3, whereas in the WLCG this score decreased 1.8 points (2.4%; 95% CI – 5.53 to 1.94) from T1 to T2 and 0.6 points (0.1%; 95% CI – 4.45 to 2.84) between T1 and T3.

From T1 to T2, changes in tic-related cognitions, family functioning, including parenting stress and care related quality of life in parents, showed no significant differences over time between TYT and WLCG. Emotional and behavioural functioning, measured at T1 and T3 (Child Behaviour Checklist) showed a significant difference in change over time between TYT and WLCG with superior results for TYT (SMD = -0.240). The total problem score decreased with 8.74 points (20.9%; 95% CI – 12.66 to 4.81) in the TYT group, whereas in the WLCG the decrease was 0.66 points (1.5%; 95% CI - 5.77 to 3.65). These improvements were mainly attributable to internalising problems, somatic complaints and problems, affective problems, ADHD problems and stress-related problems as indicated by significant differential changes on the CBCL-subscores.

 Table 3
 Primary and Secondary Outcomes for Treatment Conditions on Three Timepoints

|  | TYT (n=52)               |                          |                         | WLCG (n = 54)            |                         |                         |                  |                  |
|--|--------------------------|--------------------------|-------------------------|--------------------------|-------------------------|-------------------------|------------------|------------------|
|  | T1<br>Mean (± SD), n     | T2<br>Mean (± SD), n     | T3<br>Mean (± SD), n    | T1<br>Mean (± SD), n     | T2<br>Mean (± SD), n    | T3<br>Mean (± SD), n    | p value<br>T1–T2 | p value<br>T1–T3 |
| Tic severity (YGTSS total tic score (motor+vocal)                          | 26.79 (± 8.30),<br>52    | 23.65 (±7.85),<br>51     | 21.43 (± 8.12),<br>49   | 29.61 (±9.23),<br>54     | 27.93 (±10.41),<br>54   | 26.76 (±10.68),<br>54   | 0.217            | 0.063            |
| Motor tics<br>(YGTSS total<br>motor tic score)                             | 16.26 ( $\pm 4.30$ ), 52 | $14.80 \ (\pm 3.99),$ 51 | 13.30 ( $\pm$ 4.39), 49 | 17.74 ( $\pm 4.18$ ), 54 | 16.63 ( $\pm$ 4.99), 54 | 15.76 ( $\pm$ 5.70), 54 | 0.601            | 0.183            |
| Vocal tics<br>(YGTSS total<br>vocal tic score)                             | $10.52 (\pm 6.68),$ 52   | 8.84 (±6.39),<br>51      | 8.22 (±6.40),<br>49     | 11.87 (±6.72),<br>54     | 11.30 (±6.97),<br>54    | 11.00 (± 6.99),<br>54   | 0.187            | 0.118            |
| Tic-related<br>impairment<br>(YGTSS tic-<br>related impair-<br>ment score) | 24.04 (±11.59),<br>52    | 19.41 (±13.18),<br>51    | 14.29 (±11.18),<br>49   | 27.41 (± 12.16),<br>54   | 25.56 (±12.24),<br>54   | 23.70 (±13.36),<br>54   | 0.266            | 0.007*           |
| Global tic sever-<br>ity<br>(YGTSS global<br>tic severity<br>score)        | 50.83 (±17.61),<br>52    | 43.06 (±19.25),<br>51    | 36.20 (±17.68),<br>49   | 57.02 (± 18.48),<br>54   | 53.48 (±19.84),<br>54   | 51.50 (±22.05),<br>54   | 0.182            | 0.001*           |
| Quality of life –<br>total problem<br>score<br>(C&A-GTS-<br>QOL)           | 27.42 (± 17.96),<br>50   | 23.08 (±18.78),<br>49    | 21.29 (± 16.55),<br>49  | 31.94 (±20.06),<br>54    | 29.83 (±19.72),<br>54   | 32.30 (±22.04),<br>54   | 0.599            | 0.030*           |
| Life satisfaction<br>(C&A-GTS-<br>QOL-VAS) <sup>a</sup>                    | 72.89 (±21.33),<br>47    | 77.30 (± 19.04),<br>46   | 79.29 (± 19.24),<br>45  | 74.89 (±21.13),<br>53    | 73.09 (±23.57),<br>53   | $74.29 (\pm 22.40),$ 52 | 0.047*           | 0.014*           |
| Quality of life - cognitive problems (C&A-GTS- QOL-COGN)                   | 5.36 (± 3.66),<br>50     | 4.75 (± 3.55),<br>48     | 4.28 (± 3.57),<br>47    | 6.07 (± 3.71),<br>54     | 5.37 (±3.94),<br>54     | 6.00 (±3.88),<br>53     | 0.696            | 0.166            |
| Quality of life  – physical problems (C&A-GTS- QOL-PHYS)                   | 7.96 (±5.62),<br>50      | 6.31 (±5.35),<br>49      | 5.33 (±4.49),<br>49     | 8.70 (±5.85),<br>54      | 7.94 (±5.62),<br>54     | 8.70 (±6.05),<br>54     | 0.439            | 0.010*           |
| Quality of life - obsessive/ compulsive problems (C&A-GTS- QOL-OC)         | 4.24 (±4.35),<br>50      | 3.47 (±3.85),<br>49      | 3.43 (±3.66),<br>49     | 4.69 (±4.60),<br>52      | 4.55 (±4.11),<br>53     | 5.50 (±4.69),<br>54     | 0.688            | 0.071            |
| Quality of life –<br>psychological<br>problems<br>(C&A-GTS-<br>QOL-PSYCH)  | 9.86<br>(±7.73), 50      | 8.83<br>(±8.68), 49      | 8.43<br>(±7.96), 49     | 12.65 (±9.71),<br>54     | 12.06 (±9.10),<br>54    | 12.20 (± 10.38),<br>54  | 0.835            | 0.627            |
| Tic-related cognitions (Beliefs about Tics, BATS)                          | 42.24 (± 10.36),<br>51   | 38.94 (±9.04),<br>49     | -                       | 47.46 (± 12.46),<br>54   | 46.04 (±11.92),<br>54   | -                       | 0.420            |                  |

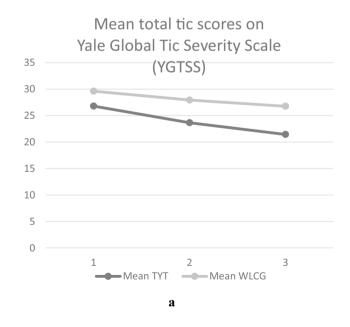


Table 3 (continued)

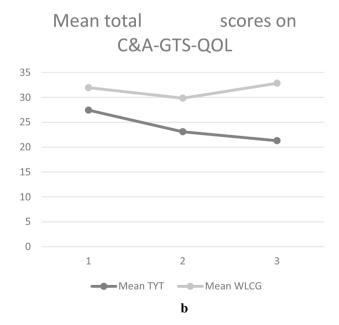
|  | TYT (n=52)              |                          |                         | WLCG (n = 54)          |                           |                         |                  |                  |
|--|-------------------------|--------------------------|-------------------------|------------------------|---------------------------|-------------------------|------------------|------------------|
|  | T1<br>Mean (± SD), n    | T2<br>Mean (± SD), n     | T3<br>Mean (± SD), n    | T1<br>Mean (± SD), n   | T2<br>Mean (± SD), n      | T3<br>Mean (± SD), n    | p value<br>T1–T2 | p value<br>T1–T3 |
| Emotional/<br>behavioural<br>functioning<br>(CBCL6-18, total<br>problem score) | 41.80 (± 26.22),<br>51  | _                        | 33.06 (± 22.98),<br>50  | 43.36 (± 22.85),<br>47 | _                         | 42.70 (± 20.93),<br>53  | -                | 0.014*           |
| CBCL6-18,<br>internalising<br>problems   | 12.59 ( $\pm$ 9.34), 51 | -                        | $9.80 (\pm 9.68),$ 50   | 13.04 (± 9.36),<br>47  | -                         | 12.81 ( $\pm$ 8.47), 53 |                  | 0.013*           |
| CBCL6-18,<br>externalising<br>problems   | 8.31 (±7.31),<br>51     | -                        | $6.30 (\pm 6.75),$ $50$ | 8.23 (±7.00),<br>47    | -                         | 8.25 (±6.91),<br>53     |                  | 0.183            |
| Stress of parent-<br>ing (Parenting<br>stress index)                           | 54.22 (±13.57),<br>51   | 52.82 (± 12.58),<br>51   | -                       | 55.00 (± 14.93),<br>53 | $54.85 (\pm 14.76),$ $53$ | -                       | 0.224            |                  |
| Care-related quality of life in parents (CarerQOL)                             | 85.45 (±15.37),<br>52   | 86.10 ( $\pm$ 14.11), 51 | -                       | 83.45 (± 13.36),<br>52 | 83.57 (±13.77),<br>53     | -                       | 0.865            |                  |
| Family function-<br>ing (FAD)  | 41.02 (±4.49),<br>51    | 41.00 (±5.59),<br>51     | _                       | 40.74 (±5.75),<br>53   | 41.30 (±5.79),<br>53      | -                       | 0.359            |                  |

YGTSS Yale Global Tic Severity Scale, C&A-GTS-QOL Gilles de la Tourette Syndrome-Quality of Life Scale, GTS-QOL-VAS visual analogue scale for life satisfaction, GTS-QOL-COGN cognitive subscale, GTS-QOL-PHYS physical/activities of daily living subscale, GTS-QOL-OC obsessive—compulsive subscale, GTS-QOL-PSYCH psychological subscale, BATS Beliefs About Tics Scale, CBCL6-18 Child Behaviour Checklist, CarerQol Care-related quality of life in informal caregivers questionnaire, FAD Family Assessment Device

<sup>&</sup>lt;sup>a</sup>Worse conditions indicated by lower scores



**Fig. 2** Mean Total Scores on the YGTSS (Total Tic Score) (**a**) and C&A-GTS-QOL (Total Problem Score) (**b**) on three time points (pre-treatment, post-treatment and 3-month follow-up). **a** Mean Total Scores on the YGTSS (Total Tic Score). **b** Mean Total Scores



on the C&A-GTS-QOL (Total Problem Score). *YGTSS* Yale Global Tic Severity Scale, *C&A-GTS-QOL* Gilles de la Tourette Syndrome-Quality of Life Scale, *TYT* direct treatment group; *WLCG* waiting list control group



<sup>\*</sup>Significant findings (p < 0.05)

#### Treatment satisfaction and adherence

Overall, participants in both conditions were satisfied about Tackle your Tics, after they had followed the treatment, see Appendix 5. Treatment satisfaction scores of the children showed mean scores of 3.72 (TYT 3.83; WLCG 3.61). For 95.8% of the children in the TYT group and 80% of the WLCG children, the mean score indicated a favourable treatment satisfaction. Parents' mean score was 3.86 (TYT 3.96; WLCG 3.76) on a 5-point scale. For 98% of the parents in the TYT group and 86.3% of the WLCG parents, the mean score indicated a favourable treatment satisfaction. Mean SRS-scores of both groups were high (>34) on a 0–40 scale. Children's reports regarding homework adherence after the first three days of therapy was 3.70 (TYT 3.69; WLCG 3.72) on a 5-point scale (1 = not at all; 5 = a lot) and on parent reports regarding practicing together with their child 3.34 (TYT 3.22; WLCG 3.45) and 3.50 (TYT 3.46; WLCG 3.55) regarding the child's practicing.

#### **Predictors**

Tic severity at baseline (total tic score, motor and vocal tic scores) significantly predicted differences in change of total tic severity over time (T1–T2–T3), indicating that higher pre-treatment tic scores predicted more improvement over time in the TYT compared to the WLCG condition. As for comorbidities, obsessive–compulsive disorder (n = 18; 9 TYT; 9 WLCG) predicted a differential change over time at T3, indicating more improvement of tic severity for TYT compared to WLCG. Premonitory urge severity, age, sex and family functioning did not significantly predict differential changes in tic severity, nor did externalising disorders, anxiety disorder, affective disorders, or posttraumatic stress disorder (see Table 4).

## Discussion

Directly after treatment we did not find significant differences between TYT and WLCG on tic severity and secondary outcomes. The lack of effect on tic severity was unexpected, because previous studies into group formats as well as supportive programmes for tic disorders showed positive effects compared to control conditions. However, at 6 months post treatment the TYT group showed a decrease in total tic score of 7.2 points (26.9%) and 20 children (39.2%) were rated as responders. This decrease is comparable to results of previous treatment studies [16, 35, 36]. Long-term improvement of tic-related impairment, quality of life and emotional and behavioural functioning (especially internalising problems) are in line with those of other treatments (e.g., [13, 14, 37]). Higher tic severity at baseline and

**Table 4** Possible predictors of differential change over time in YGTSS Total Tic Score, on T2 and T3

| Possible predictive factor                       | p value T2 | p value T3 |  |
|--|------------|------------|--|
| Tic severity at baseline (YGTSS total tic score) | 0.010*     | 0.002*     |  |
| Motor tics (YGTSS motor tic score)               | 0.132      | 0.034*     |  |
| Vocal tics (YGTSS vocal tic score)               | 0.008*     | 0.003*     |  |
| Premonitory urge severity (PUTS)                 | 0.814      | 0.333      |  |
| Age  | 0.263      | 0.190      |  |
| Sex  | 0.820      | 0.747      |  |
| Gender   | 0.220      | 0.512      |  |
| Family functioning (FAD)                         | 0.784      | 0.952      |  |
| Comorbidity: any diagnosis (ADIS)                | 0.365      | 0.265      |  |
| Externalising disorder (ADIS)                    | 0.065      | 0.919      |  |
| Obsessive-compulsive disorder (ADIS)             | 0.513      | 0.001*     |  |
| Anxiety (ADIS)                                   | 0.063      | 0.250      |  |
| Dysthymia (ADIS)                                 | 0.596      | 0.093      |  |
| Depression (ADIS)                                | $NA^a$     | $NA^a$     |  |
| Post-traumatic stress disorder (ADIS)            | 0.699      | 0.232      |  |
| Other (ADIS)                                     | 0.201      | 0.214      |  |

YGTSS Yale Global Tic Severity Scale, PUTS Premonitory Urges for Tics Scale, FAD Family Assessment Device, ADIS Anxiety Disorders Interview Schedule

obsessive—compulsive disorder predicted improvements over time on tic severity, which is also found in other studies [38, 39]. Our results indicate that Tackle your Tics does not lead to faster tic reduction, but that children can benefit from this brief intensive treatment, provided in four consecutive days. Benefits were especially related to enhanced quality of life, tic-related impairment and behavioural and emotional functioning.

Both at short and longer term, offering treatment in this brief intensive format, together with a 'total package' of supportive elements did not lead to the expected optimisation of the main treatment outcome: tic severity. There are several possible explanations for not finding superior effect of TYT regarding tic severity compared to WLCG. First, our key time point was planned directly after the brief treatment; one week after the fourth 'booster day'. This offered limited time and opportunity to practice ERP-exercises at home and to generalise newly acquired skills to different situations. Generalisation was earlier hypothesised to be important by Blount and colleagues [17]. From the pilot study we learned that this intensive format was feasible and offered advantages for children and their families. However, intensive treatment may also have been associated with time pressure, a continued focus on and awareness of tics, an accelerated process of acceptance, change of environment (hotel stays) and fatigue. This could have affected the direct post



<sup>\*</sup>Significant findings (p < .05)

<sup>&</sup>lt;sup>a</sup>No diagnosis in sample

treatment outcomes. It is possible that a more sequential format, or additional booster sessions are needed to enhance generalisation and treatment effects. However, our follow-up results indicate that the skills learned in a brief, intensive treatment need a longer time interval to achieve relevant tic reductions.

Second, the participants in the waiting list condition also completed interviews and questionnaires. This may have increased insight and awareness of tics and related problems, possibly having positive impact on their symptoms. Spontaneous improvement due to reassurance of getting treatment is well-known [35].

Furthermore, having gained more control over the tics was most often mentioned in the treatment satisfaction forms by parents (38%) as helpful factor. It is known that YGTSS scores are not very sensitive to detect phenomena related to behavioural treatment, such as the ability to suppress tics [40]. Scores on the frequency dimension are known to be skewed and often high [31]. In participants with improved control after treatment, a change in tic-free intervals of only a few seconds to a few minutes can be experienced as a substantial improvement in tic severity, that is not reflected in the frequency score.

Finally, as a unique element of the programme, we offered workshops led by experts by experience. Acceptance of having tics was an important topic in these workshops. The ability to suppress tics when needed and normalisation of tics in a group setting may unintendedly have reduced the motivation to practice the ERP-exercises at home. This could have been hindering tic reduction. Children may have thought: "When my tics are okay and in control, why work hard to get rid of them?" This raises the question of what the definition of a successful treatment outcome is: tic reduction or no need for tic reduction? Favourable treatment satisfaction scores and low drop-out indicate this is a valuable and acceptable new treatment format for youngsters with chronic tics or Tourette syndrome.

# Strengths and limitations

This study is the first randomised controlled trial with a large sample size studying the effectiveness of a brief, intensive group ERP-treatment for youth with tic disorders. We used a broad age range and validated assessment instruments, with a multi-informant approach. Measurements were conducted online in the home environment, which provides a more accurate impression of the course of tics and other outcomes compared to a clinical setting.

The clinical profit included the training of 24 therapists by experienced therapists. This expanded future access to local behavioural treatment for tic disorders. Finally, the results, both positive and negative, are relevant for the development

of various new modalities to optimise and broaden the outcomes of behavioural treatment.

Limitations of this study include the lack of an active control group. For this new treatment we chose to determine efficacy in relation to a waiting list condition. For an active control group, we would have needed an even larger sample size and more available experienced therapists, which was not feasible. However, the waiting list group controlled for several confounding factors such as expectancy effects, possible seasonal effects and the natural waxing and waning course of tics in time. The fact that tics fluctuate over time, however, could also have caused random improvement or worsening, making it more difficult to find group differences. No correction was applied for multiple testing (such as the Bonferroni correction which can be considered as too conservative). Therefore, these results have to be interpreted with caution, because of multiple comparisons in a relatively small sample.

Finally, this study was conducted during the COVID-19 pandemic. Although no major adaptations to the programme (e.g. online sessions) were needed for the TYT condition during the 4 treatment days, effects of minor adjustments (e.g. 1.5 m distance, face masks) and family stress as a result of the COVID-19 pandemic and lockdowns may have influenced treatment results, such as outcomes on parenting stress and caregiver burden.

## **Future directions**

Based on our findings, we do not advise this brief, intensive group treatment as a 'quick fix' for reducing tics. However, we do recommend Tackle your Tics for children and adolescents to improve their quality of life on long term, to better cope with their tics and behavioural and emotional problems and to feel less impaired. Patient organisations have been emphasising the importance of quality of life over tic reduction for a long time. It could help many children and their families if science and clinical practice also set quality of life an important goal in the development of new modalities to broaden treatment for tic disorders. Future research could specifically examine the surplus value of experiential knowledge in improving quality of life, for example in studies comparing interventions with and without this element. Our findings on predictive factors stress the need to provide different treatment options to meet each patients individual needs.

# **Conclusions**

Our results directly after treatment indicate no superior effect of a brief, intensive ERP group treatment for children and adolescents with chronic tics on tic reduction, compared



to a waiting list condition. However, at 3 months followup, Tackle your Tics was effective in improving tic-related impairment, quality of life and behavioural/emotional functioning, providing a positive treatment satisfaction.

**Supplementary Information** The online version contains supplementary material available at https://doi.org/10.1007/s00787-024-02410-0.

**Acknowledgements** The authors gratefully thank all participants, parents, experts by experience and therapists who were willing to participate in this study. We also thank the volunteers of the Dutch Tourette Association for their valuable input.

Author contributions APH, CH, MB, LPLB, JMTMG, CWJV, KJK, BJZ, RJLL, DCC, PJH and EMWJU contributed to the design, execution and/or supervision of the study. APH drafted the article. All authors revised the article critically and approved the final version.

**Funding** This work was supported by Levvel, with funding of the Association of Netherlands Municipalities (VNG) and additional funding of Dr. C.J. Vaillant Fund, Stichting Favendo, and the Dutch Tourette Association. All participating expert centres contributed financially by the hours of investment of the project members and further costs.

Data availability Data are available upon reasonable request. Considering the fact that for this project we have gathered highly sensitive and privacy protected data (protection legislated by Dutch law), we can share relevant supporting documents, in case of relevant research questions. For this study, the following study information will be available: metadata about the study: the study protocol, statistical analysis plan, data management plan, metadata schema and a global description of the intervention protocols (as described in our trial design paper by Heijerman-Holtgrefe et al. [22], metadata about the data: documentation on study procedures, a data dictionary and syntaxes.

#### **Declarations**

Conflict of interest CWJV and JMTMG developed and published the manual 'Tics' and BT-Coach app (BT-Tics Foundation). On behalf of all authors, the corresponding author states that there are no other conflicts of interest.

Open Access This article is licensed under a Creative Commons Attribution 4.0 International License, which permits use, sharing, adaptation, distribution and reproduction in any medium or format, as long as you give appropriate credit to the original author(s) and the source, provide a link to the Creative Commons licence, and indicate if changes were made. The images or other third party material in this article are included in the article's Creative Commons licence, unless indicated otherwise in a credit line to the material. If material is not included in the article's Creative Commons licence and your intended use is not permitted by statutory regulation or exceeds the permitted use, you will need to obtain permission directly from the copyright holder. To view a copy of this licence, visit http://creativecommons.org/licenses/by/4.0/.

# References

- American Psychiatric Association (2013) DSM-V diagnostic and statistical manual of mental disorders, 5th edn. American Psychiatric Association, Arlington, VA
- 2. Cutler D, Murphy T, Gilmour J, Heyman I (2009) The quality of life of young people with Tourette syndrome. Child Care Health

- Dev 35:496–504. https://doi.org/10.1111/j.1365-2214.2009. 00983.x
- Eddy CM, Rizzo R, Gulisano M et al (2011) Quality of life in young people with Tourette syndrome: a controlled study. J Neurol 258:291–301. https://doi.org/10.1007/S00415-010-5754-6/ METRICS
- Storch EA, Lack CW, Simons LE et al (2007) A measure of functional impairment in youth with Tourette's syndrome. J Pediatr Psychol 32:950–959. https://doi.org/10.1093/jpepsy/jsm034
- Vermilion J, Augustine E, Adams HR et al (2020) Tic disorders are associated with lower child and parent quality of life and worse family functioning. Pediatr Neurol 105:48–54. https://doi.org/10. 1016/j.pediatrneurol.2019.12.003
- Andrén P, Jakubovski E, Murphy TL et al (2022) European clinical guidelines for Tourette syndrome and other tic disorders-version 2.0. Part II: psychological interventions. Eur Child Adolesc Psychiatry 31:403–423. https://doi.org/10.1007/s00787-021-01845-z
- Pringsheim T, Okun MS, Müller-Vahl K et al (2019) Practice guideline recommendations summary: treatment of tics in people with Tourette syndrome and chronic tic disorders. Neurology 92:896–906. https://doi.org/10.1212/WNL.0000000000007466
- McGuire JF, Piacentini J, Brennan EA et al (2014) A meta-analysis of behavior therapy for Tourette Syndrome. J Psychiatr Res 50:106–112. https://doi.org/10.1016/J.JPSYCHIRES.2013.12.009
- Liang J-h, Zhang S-x, Chen Y-c et al (2021) Role of psychotherapy strategy for the management of patients with Tourette syndrome: a Bayesian network meta-analysis. J Psychiatr Res 143:451–461. https://doi.org/10.1016/J.JPSYCHIRES.2021.07.051
- Zimmerman-Brenner S, Pilowsky-Peleg T, Rachamim L et al (2021) Group behavioral interventions for tics and comorbid symptoms in children with chronic tic disorders. Eur Child Adolesc Psychiatry. https://doi.org/10.1007/s00787-020-01702-5
- Wolgensinger L (2015) Cognitive behavioral group therapy for anxiety: recent developments. Dialogues Clin Neurosci 17:347– 351. https://doi.org/10.31887/DCNS.2015.17.3/LWOLGENSIN GER
- Essoe JK-Y, Ricketts EJ, Ramsey KA et al (2021) Homework adherence predicts therapeutic improvement from behavior therapy in Tourette's disorder. Behaviour Res Ther. https://doi.org/10. 1016/j.brat.2021.103844
- Yates R, Edwards K, King J et al (2016) Habit reversal training and educational group treatments for children with Tourette syndrome: a preliminary randomised controlled trial. Behav Res Ther 80:43–50. https://doi.org/10.1016/J.BRAT.2016.03.003
- Dabrowski J, King J, Edwards K et al (2018) The long-term effects of group-based psychological interventions for children with Tourette syndrome: a randomized controlled trial. Behav Ther 49:331–343. https://doi.org/10.1016/j.beth.2017.10.005
- Joseph A, Himle Daniel J, Fischer Michelle L, Van Etten Amy S, Janeck Gregory L, Hanna (2003) Group behavioral therapy for adolescents with tic-related and non-tic-related obsessive-compulsive disorder. Depression and Anxiety 17(2):73–77. https:// doi.org/10.1002/da.10088
- Nissen JB, Kaergaard M, Laursen L et al (2019) Combined habit reversal training and exposure response prevention in a group setting compared to individual training: a randomized controlled clinical trial. Eur Child Adolesc Psychiatry 28:57–68. https://doi. org/10.1007/s00787-018-1187-z
- Blount TH, Raj JJ, Peterson AL (2018) Intensive outpatient comprehensive behavioral intervention for tics: a clinical replication series. Cogn Behav Pract 25:156–167. https://doi.org/10.1016/j.cbpra.2017.02.001
- Taylor C, Greenhalgh J, Stark D et al (2017) C2.1 Delivery of behavioural interventions for tics in an intensive outpatient format followed by remote delivery: a UK paediatric case series. Arch



- Dis Child 102:A11–A11. https://doi.org/10.1136/archdischild-2017-084620.29
- McGuire JF, Arnold E, Park JM et al (2015) Living with tics: Reduced impairment and improved quality of life for youth with chronic tic disorders. Psychiatry Res 225:571–579. https://doi.org/ 10.1016/j.psychres.2014.11.045
- Anderson SM (2021) European clinical guidelines for Tourette Syndrome and other tic disorders: patients' perspectives on research and treatment. Eur Child Adolesc Psychiatry 31:463– 469. https://doi.org/10.1007/S00787-021-01854-Y
- Heijerman-Holtgrefe AP, Verdellen CWJ, van de Griendt JMTM et al (2020) Tackle your tics: pilot findings of a brief, intensive group-based exposure therapy program for children with tic disorders. Eur Child Adolesc Psychiatry. https://doi.org/10.1007/ s00787-020-01532-5
- Heijerman-Holtgrefe A, Huyser C, Verdellen C et al (2022) Effectiveness of 'Tackle Your Tics', a brief, intensive group-based exposure therapy programme for children with tic disorders: study protocol of a randomised controlled trial. BMJ Open 12:e058534. https://doi.org/10.1136/BMJOPEN-2021-058534
- Heijerman-Holtgrefe AP, Beljaars LPL, Verdellen CWJ et al (2021) Active involvement of patient representatives in research: roles, tasks, and benefits in a pilot intervention study. Curr Res Psychiatry. https://doi.org/10.46439/PSYCHIATRY.1.014
- Leckman JF, Riddle MA, Hardin MT et al (1989) The Yale global tic severity scale: initial testing of a clinician-rated scale of tic severity. J Am Acad Child Adolesc Psychiatry 28:566–573. https://doi.org/10.1097/00004583-198907000-00015
- International Standard Classification of Occupations (2012)
   ISCO-08, International Labour Office. Geneva
- Silverman WK, Alban AM (2001) ADIS-C | Anxiety disorders interview schedule. Pearson, Amsterdam
- Verdellen C, van de Griendt J, Kriens S, van Oostrum I (2011)
   Tics Therapist manual & workbook for children. Uitgeverij Boom, Amsterdam
- McGuire JF, Piacentini J, Storch EA et al (2021) Defining tic severity and tic impairment in Tourette disorder. J Psychiatr Res 133:93–100. https://doi.org/10.1016/J.JPSYCHIRES.2020.12.040
- 29. Jeon S, Walkup JT, Woods DW et al (2013) Detecting a clinically meaningful change in tic severity in Tourette syndrome: a comparison of three methods. Contemp Clin Trials 36:414–420. https://doi.org/10.1016/j.cct.2013.08.012
- Ricketts EJ, Bauer CC, Ran D et al (2016) Pilot open case series of voice over internet protocol-delivered assessment and behavior

- therapy for chronic tic disorders. Cogn Behav Pract 23:40–50. https://doi.org/10.1016/j.cbpra.2014.09.003
- McGuire JF, Piacentini J, Storch EA et al (2018) A multicenter examination and strategic revisions of the Yale Global tic severity scale. Neurology 90:E1711–E1719. https://doi.org/10.1212/WNL. 00000000000005474
- Cavanna AE, Luoni C, Selvini C et al (2013) The Gilles de la Tourette syndrome-quality of Life Scale for children and adolescents (C&A-GTS-QOL): development and validation of the Italian version. Behav Neurol 27:95–103. https://doi.org/10.3233/ BEN-120774
- Tamar StA, Meirav H, Rueven B, John D, Doug P, Sharona W, Alan S-B, Apter (2013) Tic-related cognition sensory phenomena and anxiety in children and adolescents with Tourette syndrome. Comprehensive Psychiatry 54(5):462–466. https://doi.org/10. 1016/j.comppsych.2012.12.012
- 34. Zeger SL, Liang K-Y, Albert PS (1988) Models for longitudinal data: a generalized estimating equation approach. Biometrics 44:1049. https://doi.org/10.2307/2531734
- Piacentini J, Woods DW, Scahill L et al (2010) Behavior therapy for children with Tourette disorder: a randomized controlled trial. JAMA 303:1929–1937. https://doi.org/10.1001/jama.2010.607
- Cara WJ, Verdellen Ger PJ, Keijsers Danielle C, Cath Cees AL, Hoogduin (2004) Exposure with response prevention versus habit reversal in Tourettes's syndrome: a controlled study. Behaviour Research and Therapy 42(5):501–511. https://doi.org/10.1016/ S0005-7967(03)00154-2
- Woods DW, Piacentini JC, Scahill L et al (2011) Behavior therapy for tics in children: acute and long-term effects on psychiatric and psychosocial functioning. J Child Neurol 26:858–865. https://doi. org/10.1177/0883073810397046
- Nissen JB, Parner ET, Thomsen PH (2019) Predictors of therapeutic treatment outcome in adolescent chronic tic disorders. BJPsych Open 5:1–6. https://doi.org/10.1192/bjo.2019.56
- Sukhodolsky DG, Woods DW, Piacentini J et al (2017) Moderators and predictors of response to behavior therapy for tics in Tourette syndrome. Neurology. https://doi.org/10.1212/WNL.00000 00000003710
- Andrén P (2022) Improving access to behaviour therapy for young people with Tourette syndrome. In: Inst för klinisk neurovetenskap/Dept of Clinical Neuroscience. https://openarchive.ki.se/ xmlui/handle/10616/47964. Accessed 1 Nov 2022

