Published for SISSA by 🖄 Springer

RECEIVED: December 16, 2014 REVISED: February 27, 2015 ACCEPTED: March 22, 2015 PUBLISHED: April 27, 2015

Top-quark initiated processes at high-energy hadron colliders

Tao Han, Josh Sayre and Susanne Westhoff

PITTsburgh Particle-physics Astro-physics & Cosmology Center (PITT-PACC), Department of Physics & Astronomy, University of Pittsburgh, Pittsburgh, PA, 15260 U.S.A.

E-mail: than@pitt.edu, jsayre@pitt.edu, suw22@pitt.edu

ABSTRACT: In hadronic collisions at high energies, the top-quark may be treated as a parton inside a hadron. Top-quark initiated processes become increasingly important since the top-quark luminosity can reach a few percent of the bottom-quark luminosity. In the production of a heavy particle H with mass $m_H > m_t$, treating the top-quark as a parton allows us to resum large logarithms $\log(m_H^2/m_t^2)$ arising from collinear splitting in the initial state. We quantify the effect of collinear resummation at the 14-TeV LHC and a future 100-TeV hadron collider, focusing on the top-quark open-flavor process $gg \to t\bar{t}H$ in comparison with $t\bar{t} \to H$ and $tq \to tH$ at the leading order (LO) in QCD. We employ top-quark parton distribution functions with appropriate collinear subtraction and power counting. We find that (1) collinear resummation enhances the inclusive production of a heavy particle with $m_H \approx 5 \,\mathrm{TeV}~(0.5 \,\mathrm{TeV})$ by more than a factor of two compared to the open-flavor process at a 100-TeV (14-TeV) collider; (2) top-quark mass effects are important for scales m_H near the top-quark threshold, where the cross section is largest. We advocate a modification of the ACOT factorization scheme, dubbed m-ACOT, that consistently treats heavy-quark masses in hadronic collisions with two initial heavy quarks; (3) the scale uncertainty of the total cross section in m-ACOT is of about 20% at the LO. While a higher-order calculation is indispensable for a precise prediction, the LO cross section is well described by the process $t\bar{t} \to H$ using an effective factorization scale significantly lower than m_H . We illustrate our results by the example of a heavy spin-0 particle. Our main results also apply to the production of particles with spin-1 and 2.

KEYWORDS: Beyond Standard Model, Resummation, QCD

ARXIV EPRINT: 1411.2588





Contents

1	1 Introduction 2 Top-quark initiated processes	
2		
3	Factorization schemes and top-mass effects	6
	3.1 Massive top-quark partons: ACOT scheme	7
	3.2 Massless top-quark partons: s-ACOT scheme	10
	3.3 Modified mass treatment: m-ACOT scheme	13
4	Neutral heavy-scalar production in m-ACOT	15
	4.1 Dependence on the factorization scale	16
	4.2 Kinematical distributions	18
5	Discussion	
6	Summary	
\mathbf{A}	Factorization with heavy quarks at high energies	22
	A.1 Power counting	24
	A.2 The role of heavy quark masses	26
в	Cross section for top-initiated scalar production	

1 Introduction

The milestone discovery of the Higgs boson completes the Standard Model (SM) of particle physics for the electroweak and strong interactions. Although, with a light Higgs boson, the theory can be valid all the way up to the Planck scale, there are theoretical and observational indications of the need for new physics beyond the SM. The search for new physics at the TeV scale continues. One obvious route is to study the Higgs properties to a high precision at the LHC and a future Higgs factory [1] to seek for deviations from the SM predictions. The other approach is to push the energy frontier beyond the LHC regime in the hope of reaching a new physical threshold [2].

The perspective of a proton-proton collider at the ultra-high center-of-mass (CM) energy of $\sqrt{S} = 100 \text{ TeV}$ (VLHC) would lead us to a new territory far beyond the reach of the LHC. We hope to produce new heavy particles associated with a new sector beyond the SM. On the other hand, all particles in the SM would appear essentially massless in processes far above the electroweak scale, in the unbroken phase of the electroweak sector. This feature implies new phenomena even within the SM, such as electroweak

bremsstrahlung [3], a strong enhancement from heavy quarks produced collinear to the beam line [4, 5], and highly boosted objects from the decay of the electroweak gauge bosons, the Higgs boson and the top-quark [6]. As the heaviest SM particle, the top-quark may hold the promise to be sensitive to a new-physics sector. Yet, at a CM energy of 100 TeV, the top-quark would be as "massless" as the bottom-quark at the Tevatron. This motivates us to study the characteristic behavior of the top-quark in the ultra-high energy regime in QCD, as well as its role in searching for new physics.

Collinear enhancement occurs in top-quark initiated processes involving an energy scale Q above the top mass m_t , manifesting itself as a logarithmic factor $\alpha_s \log(Q^2/m_t^2)$ in the perturbative cross section, where α_s is the coupling constant of QCD. At a sufficiently large scale Q, where the collinear region of the phase space dominates the total cross section, it is justified to consider the top-quark as an active parton. The definition of a top-quark parton distribution function (PDF) inside the proton allows one to resum collinear logarithms to all orders $\alpha_s^n \log^n(Q^2/m_t^2)$ via DGLAP evolution [7, 8]. In this limit, the leading partonic process for the production of a heavy state H with mass $m_H \gg m_t$ is top-quark fusion $t\bar{t} \to H$. The gluon-induced processes $gt \to tH$ and $gg \to t\bar{t}H$ enter as sub-leading corrections of the order of α_s and α_s^2 , respectively, once the collinear region is appropriately subtracted. However, care needs to be taken when the new scale is not far above the top-quark mass, $m_H \gtrsim m_t$.

Factorization schemes with a variable number of active quark partons [4, 5, 9] interpolate between the N-flavor scheme with a massive heavy quark near its production threshold and the N + 1-flavor scheme with massless quarks at high scales. The implementation of such a scheme requires a subtraction mechanism to avoid double-counting in the collinear region when including resummation effects. The early work by Aivazis, Collins, Olness and Tung (ACOT) [10] laid out a consistent scheme in which initial heavy quarks are set on-shell and the quark mass is kept throughout in the partonic cross section. Collins later demonstrated by the example of deeply inelastic scattering (DIS) that factorization holds if quarks are treated massless in partonic sub-processes with initial heavy quarks, but are kept massive in gluon-initiated processes (a scheme known as simplified ACOT or s-ACOT) [11, 12]. While neglecting the quark mass entirely is in general not justified, especially for scales near the heavy-quark threshold, the s-ACOT scheme is applicable for arbitrary scales above the quark threshold in DIS.

However, when applied to a process with two initial heavy quarks, care needs to be taken with the mass treatment in s-ACOT. We study in detail the effects of the heavy-quark mass near the top-quark threshold and in the intermediate energy region. We propose an appropriate factorization prescription and provide one single scheme (to be called modified ACOT scheme, or m-ACOT scheme), which allows a correct description of the production of a massive resonance from heavy-quark fusion in a broad range of scales $Q \gtrsim m_t$. We furthermore examine the dependence of physical observables on the factorization scale. In this context, we estimate the "effective scale" of collinear gluon splitting into heavy quarks, which lies far below the relevant high-energy scale Q in the process.

With respect to new-physics searches, we investigate the production of heavy particles with spin-0, 1 and 2 from heavy-quark fusion at tree level and discuss the respective behavior for m_H near the top threshold. For the sake of illustration, we present our results by the example of a heavy spin-0 particle with a scalar coupling to top-quarks. Our main results on factorization and resummation are generally applicable to the other cases.

Heavy-quark initiated processes have been studied in the literature, including neutral Higgs boson production from bottom-quark fusion $b\bar{b} \rightarrow H^0$ [13–16], and charged-Higgs production via $t\bar{b} \rightarrow H^+$ [4, 5, 17]. We will compare our results with some of these works in sections 3.2 and 5.

The rest of the paper is organized as follows. In section 2, we lay out the formalism for top-quark initiated processes. We discuss the parton luminosities including top-quarks at the 14-TeV LHC and at a 100-TeV circular proton-proton collider. We also give the squared matrix elements for the production of particles with spin-0, 1, and 2 from heavyquark fusion. In section 3, we briefly review the factorization schemes ACOT, s-ACOT and the massless quark limit for treating heavy quarks as partons and advocate a modified scheme (m-ACOT) for a consistent treatment of processes with two initial heavy quarks. In section 4, we investigate the dependence of physical observables on the factorization scale and derive an "effective scale" to optimize fixed-order calculations in the 6-flavor scheme. We discuss the extension of our work beyond the LO and compare our results with the literature in section 5 and conclude in section 6. In appendix A, we give a detailed and more general discussion of factorization and quark mass effects. Appendix B contains analytic formulae for the partonic cross section of neutral scalar production from top-quark fusion.

2 Top-quark initiated processes

ŝ

Effects of initial top-quarks are generally important in processes that are sensitive to a high energy scale, such as the production of a very heavy particle or the high-energy regime in differential distributions. In particular, certain new particles may preferably couple to heavy quarks. Well-known examples include the Higgs boson(s) [18], new vector bosons in models with strong dynamics [19, 20], and Kaluza-Klein gravitons [21–24]. We first parameterize the generic couplings of the heavy particles with spin 0, 1 or 2 to heavy quarks as

spin 0: neutral scalar
$$H^0$$
: $i\frac{y}{\sqrt{2}}$; pseudo scalar A^0 : $i\frac{y}{\sqrt{2}}\gamma_5$; (2.1)
charged scalar H^+ : $i\frac{y}{\sqrt{2}}(g_L P_L + g_R P_R)$;

spin 1: color-singlet vector/axial vector $Z^{\prime 0}$, $W^{\prime +}$: $ig\gamma^{\mu}(g_V - g_A\gamma_5)$; color-octet vector/axial vector g_{KK} : $ig_s\gamma^{\mu}(g_V - g_A\gamma_5)t^a$;

spin 2: tensor G:
$$-i\frac{\kappa}{8}[\gamma^{\mu}(p_t - p_{\bar{t}})^{\nu} + \gamma^{\nu}(p_t - p_{\bar{t}})^{\mu} - 2g^{\mu\nu}(\not p_t - \not p_{\bar{t}} - 2m_t)].$$

For the production of a charged boson H^{\pm} , W'^{\pm} from fermions with different masses, there appears an extra kinematic factor ℓ , which modifies the threshold behavior with respect to pure S-wave and P-wave production in the case of equal fermion masses.

According to the QCD factorization theorem, the total inclusive cross section for the hadronic production of a heavy particle H can be expressed as

$$\sigma_{pp \to H+X}(S) = \sum_{i,j} \int_{m_H^2/S}^1 dx_1 \int_{m_H^2/(x_1S)}^1 dx_2 f_i(x_1,\mu) f_j(x_2,\mu) \,\hat{\sigma}_{ij \to H}(s)$$
(2.2)

$$\equiv \sum_{i,j} \int_{m_H^2/S}^1 d\tau \ \frac{dL_{ij}}{d\tau} \ \hat{\sigma}_{ij}(s), \qquad \frac{dL_{ij}}{d\tau}(\tau,\mu) = \int_{\tau}^1 \frac{\mathrm{d}x}{x} f_i(x,\mu) f_j(\tau/x,\mu),$$

where $f_{i,j}(x,\mu)$ are the PDFs of partons $i, j = \{q, \bar{q}, g\}$ with momentum fraction x inside the proton, μ denotes the factorization scale, \sqrt{s} and \sqrt{S} are the partonic and hadronic CM energies, and $\tau \equiv s/S = x_1 x_2$.

We assume that heavy quarks inside the proton are dynamically generated by QCD interactions. Therefore we set the heavy-quark PDFs to zero for scales below the quark mass and evolve them to higher scales by including them in the DGLAP equations, beginning at the mass threshold. We have carried out this evolution to LO for the top-quark PDF $f_t(x,\mu)$ numerically. As an input for the gluon and light-quark PDFs at the initial scale $\mu = m_t$ we use the NNPDF2.3 LO distributions of the NNPDF collaboration [25]. The NNPDF collaboration has released top-quark PDFs as part of the NNPDF2.3 set up to NNLO in the range 1.4 GeV $< \mu < 10$ TeV. Analytically, our top-quark PDF corresponds with the NNPDF2.3 version at LO. We have checked this agreement numerically. NNPDFs are derived in the so-called FONLL scheme, which is equivalent to the s-ACOT scheme up to (at least) NLO [31]. For practical purposes, NNPDF2.3 top-quark PDFs can thus be used for calculations in the ACOT scheme and its variations s-ACOT and m-ACOT. In our numerical analysis, we set the factorization scale and the renormalization scale equal and, unless stated otherwise, fixed to the heavy particle mass

$$\mu = m_H. \tag{2.3}$$

An estimate of the relevance of initial top-quarks in high-energetic processes can be obtained by considering the parton luminosities $dL_{ij}/d\tau$, which depend only on τ and μ . Figures 1a and 1b show parton luminosities at $\sqrt{S} = 100$ and 14 TeV, respectively, with top-quarks in comparison to light quarks and gluons. We present them as functions of $\sqrt{\tau} = m_H/\sqrt{S}$, which indicates the geometrical mean of the energy fractions, $\bar{x} \equiv \sqrt{x_1 x_2} = \sqrt{\tau}$, in the resonant production of H. The range of the partonic CM energy $\sqrt{s} = m_H$, labelled on the top axis, extends from the top-quark threshold up to $\sqrt{s} = 10$ TeV (4 TeV) at $\sqrt{S} = 100$ TeV (14 TeV), which corresponds to a $t\bar{t}$ luminosity of about 0.01 (10⁻⁵). This defines the kinematic range of our current interest at the VLHC,

$$0.002 \lesssim \bar{x} \lesssim 0.1$$
, for $200 \,\text{GeV} \lesssim \sqrt{s} \lesssim 10 \,\text{TeV}$. (2.4)

We see that the gluon-gluon (gg) luminosity (blue, top curve) is overwhelmingly dominant, exceeding the top-antitop $(t\bar{t})$ luminosity (red, bottom curve) by three to four orders of magnitude in this range. For comparison, we also show the luminosities for bottom-quarks (orange) and up-quarks (green). At these energies, the top-quark luminosity $L_{t\bar{t}}$ is only

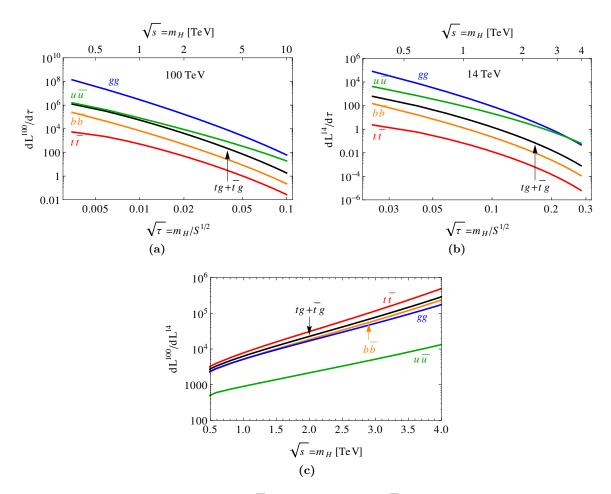


Figure 1. Parton luminosities (a) at $\sqrt{S} = 100 \text{ TeV}$, (b) at $\sqrt{S} = 14 \text{ TeV}$, and (c) ratio between those at 100 TeV and 14 TeV, for $t\bar{t}$ (red), $tg + \bar{t}g$ (black), $b\bar{b}$ (orange), $u\bar{u}$ (green) (including the initial-state interchange), and gg (blue).

about an order of magnitude smaller than $L_{b\bar{b}}$. The valence-quark luminosity $L_{u\bar{u}}$ becomes substantial for $\bar{x} \gtrsim 0.1$.

To put this into perspective, we compare in figure 1c the luminosity ratio between $\sqrt{S} = 100 \text{ TeV}$ and $\sqrt{S} = 14 \text{ TeV}$, dL^{100}/dL^{14} in the relevant energy range at the LHC, $200 \text{ GeV} \leq \sqrt{s} \leq 4 \text{ TeV}$. We see that the parton luminosities for $t\bar{t}$, tg, $b\bar{b}$, and gg increase by a large factor of about 10^3-10^5 . The luminosity enhancement for valence quarks $u\bar{u}$ is more modest, ranging between 500 and 10^4 . We note that the luminosity enhancement for top- and bottom-quarks is comparable to that for gg close to the top-quark threshold, but exceeds it significantly at higher scales $\mu = m_H$. This is due to the stronger suppression of heavy-quark PDFs versus gluon PDFs at high x, which dominates the luminosity at high scales at the LHC.

In figure 2, we present the individual parton distributions at 100 TeV. Figure 2, left panel, shows the parton momentum distribution $xf(x, \mu)$ versus x for the top-quark (red), bottom-quark (orange), and gluon (blue) at $\mu = 500 \text{ GeV}$ (solid) and $\mu = 5 \text{ TeV}$ (dashed). While the general tendency is similar to the luminosities in figure 1a, we see explicitly that

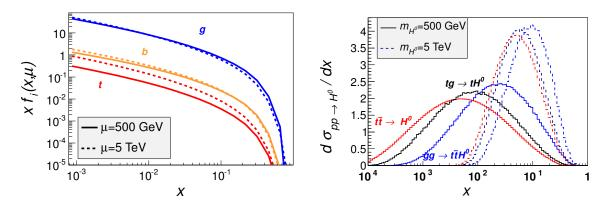


Figure 2. Parton distributions at $\sqrt{S} = 100$ TeV. Left: momentum distribution $xf(x,\mu)$ versus x for the top-quark (red), bottom-quark (orange), and gluon (blue) at $\mu = 500$ GeV (solid) and $\mu = 5$ TeV (dashed). Right: x distribution of the cross section for resonant scalar production in eq. (2.2) from the partonic processes $t\bar{t} \to H^0$ (red), $tg \to tH^0$ (black), and $gg \to t\bar{t}H^0$ (blue) for $m_{H^0} = 500$ GeV (solid) and $m_{H^0} = 5$ TeV (dashed).

the top-quark PDF is less than an order of magnitude lower than the bottom-quark PDF at $\mu = 500 \text{ GeV}$ and grows in relative importance at higher scales. Figure 2, right panel, shows the differential cross section in eq. (2.2) for the production of a neutral scalar H^0 versus the momentum fraction x_1 of the first parton for representative processes $t\bar{t} \to H^0$ (red), $tg \to tH^0$ (black) and $gg \to t\bar{t}H^0$ (blue). At a low mass $m_{H^0} = 500 \text{ GeV}$ (solid curves), a broad range of x is being probed, which narrows down at higher masses, as illustrated for $m_{H^0} = 5 \text{ TeV}$ (dashed curves). The peak value of $x_1 \approx 0.005 (0.05)$ at $m_{H^0} = 500 \text{ GeV} (5 \text{ TeV})$ for $t\bar{t} \to H^0$ corresponds to the average $\bar{x} = \sqrt{\tau}$ in figure 1a and moves to higher values for the processes $tg \to tH^0$ and $gg \to t\bar{t}H^0$.

Overall, simply based on these parton luminosity arguments, we see that top-quark initiated processes become increasingly important

- (i) for a fixed CM energy \sqrt{S} : at higher scales $\sqrt{s} \approx \mu \approx m_H$ due to the large collinear logarithms;
- (ii) for a fixed scale m_H : at higher CM energies \sqrt{S} due to the higher parton density at smaller \bar{x} .

The relative importance for top-quark initiated processes may, however, go well beyond the PDF enhancement. They become especially relevant in models with flavor-hierarchical couplings that are stronger for the top-quark. Furthermore, an initial heavy quark generally induces a partonic process of lower order in α_s and with fewer particles in the final state than an initial gluon.

3 Factorization schemes and top-mass effects

The validity of factorization and the use of top-quark PDFs strongly depend on the different energy scales involved in the process.

• At energy scales below and around the top mass, $m_H \leq m_t$, it is appropriate to work with five active quark flavors and not consider the top-quark as a constituent of the proton. The production of a heavy particle H in association with top-quarks is then reliably described at LO by the partonic process $gg \rightarrow t\bar{t}H$ with massive top-quarks, as depicted in figure 3a. We will refer to this case as the 5-flavor scheme. This is the case for the production of the SM Higgs boson in association with top-quarks at the LHC [18].

- When there exists a higher energy scale involving a heavy final state $m_H \gg m_t$, the top-quark can be considered essentially massless and an active quark flavor inside the proton. In this case, the total cross section in eq. (2.2) is dominated by the tree-level partonic process in the α_s expansion, $t\bar{t} \to H$, depicted in figure 3c. This approach corresponds to the 6-flavor scheme with massless quarks. The PDF treatment of top-quarks summing over the large logarithms is appropriate for a reliable prediction. The production of the SM Higgs boson from $b\bar{b}$ fusion serves as a good example for an analogous situation [13, 18].
- A non-trivial region occurs for $m_H \gtrsim m_t$, where corrections of $\mathcal{O}(m_t^2/m_H^2)$ can be sizeable. In this regime, the top-quark mass should not be neglected in the calculation. Since the logarithmic terms are less dominant, the contributions from higher-order matrix elements such as $tg \to tH$ and $gg \to t\bar{t}H$ (figures 3b and 3a) may be equally important and thus need to be included consistently.

We wish to provide a clear and consistent treatment, which is applicable generally for the production of a heavy final state H above the top-quark threshold. In this section we provide a careful analysis of top-mass effects on the cross section in the various energy regimes, focusing on the phenomenological consequences of using different factorization schemes. For a detailed and more formal discussion of mass and factorization-scale treatment for heavy quarks in general and the application to high-energy processes with collinear top-quarks, we refer the reader to appendix A.

In the rest of this paper, we will focus on the production of a generic heavy neutral scalar H^0 via top-quark fusion

$$t\bar{t} \to H^0 \tag{3.1}$$

for illustration. Analytic results for the partonic cross section of top-quark initiated neutral scalar production at LO can be found in appendix B. We will set the top-scalar coupling in eq. (2.1) to $y = 1 \approx y_t$ for simplicity and neglect any (model-dependent) scale dependence. The general formalism below is applicable to the heavy-quark initiated production of a heavy particle with $m_H > m_t$ for all processes in table 1. We will comment on differences with other heavy states when appropriate.

3.1 Massive top-quark partons: ACOT scheme

The ACOT scheme [10] appropriately interpolates between scales from $m_H \gtrsim m_t$ up to $m_H \gg m_t$. In this scheme the incoming top-quarks are set collinear and on-shell and in general:

The top-quark mass is retained throughout in the partonic cross section.

(۲

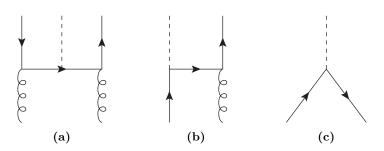


Figure 3. Representative tree-level graphs relevant to the inclusive production of a heavy colorsinglet neutral particle (dashed line). (a) The 5-flavor LO process from gg fusion; (b) the 6-flavor process involving only one initial top (solid line) in tg fusion; (c) the 6-flavor process initiated by $t\bar{t}$ fusion.

process	$\overline{\sum} \mathcal{M} ^2$	threshold behavior
$t\bar{t} \to H^0$	${y^2s\over 4N_{ m c}}~eta_{tar t}^2$	P-wave
$t\bar{t} \to A^0$	$\frac{y^2s}{4N_{ m c}}$	S-wave
$t\bar{b} \rightarrow H^+$	$rac{y^2s}{4N_{ m c}}~(g_S^2eta_{tar b}^2/\ell_{tar b}+g_P^2\ell_{tar b})$	same as H^0 , A^0 , with an extra ℓ
$t\bar{t} \rightarrow Z_T^{\prime 0}$	$rac{g^2s}{N_{ m c}}~(g_V^2+g_A^2eta_{tar t}^2)$	vector: S-wave; axial-vector: P-wave
$t\bar{t} \to Z_L^{\prime 0}$	$rac{g^2s}{N_{ m c}}~g_V^2(2m_t^2/s)$	fermion mass suppression
$t\bar{b} \to W_T^{'+}$	$\frac{g^2s}{N_{\rm c}}\left(g_V^2\ell_{t\bar{b}}+g_A^2\beta_{t\bar{b}}^2/\ell_{t\bar{b}}\right)$	same as $Z_T^{\prime 0}$, with an extra ℓ
$t\bar{b} \to W_L^{'+}$	$\frac{g^2 s}{N_c} \left(g_V^2 \ell_{t\bar{b}} \frac{(m_t + m_b)^2}{2s} + g_A^2 \beta_{t\bar{b}}^2 \frac{(m_t - m_b)^2}{2s\ell_{t\bar{b}}} \right)$	fermion mass suppression
$t\bar{t} \to g_{KK}$	$C_F \frac{g_s^2 s}{N_c} \left(g_V^2 (1 + 2m_t^2/s) + g_A^2 \beta_{t\bar{t}}^2 \right)$	same as Z'^0
$t\bar{t} \to G$	$\frac{\kappa^2 s^2}{16N_{\rm c}} (1 + 8m_t^2/3s)\beta_{t\bar{t}}^2$	P-wave

Table 1. Spin- and color-averaged squared matrix elements for the production of an on-shell heavy particle of mass $m_H = \sqrt{s}$ from heavy-quark fusion and the corresponding threshold behavior. The number of colors is denoted by N_c and the SU(3) invariant as $C_F = 4/3$. Subscripts T and L indicate transverse and longitudinal polarization, respectively. The kinematic factors are $\beta_{ij}^2 = \ell_{ij}(1 - (m_i + m_j)^2/s)$ and $\ell_{ij} = 1 - (m_i - m_j)^2/s$, as well as the couplings $g_{S,P} = (g_L \pm g_R)/2$ in terms of chiral couplings g_L and g_R .

The process $t\bar{t} \to H^0$ is the first term in the ACOT expansion of the hard-scattering kernel. The top-quark PDF $f_t(x,\mu)$ gives an approximate sum of collinear parton splittings to all orders in the leading logarithm (LL), $\alpha_s^n L^n$, where $L \equiv \log(\mu^2/m_t^2)$. However, if the new scale is not far above the top threshold, $\mu \sim m_{H^0} \gtrsim m_t$, one needs to include potentially large contributions from

$$tg \to tH^0, \qquad gg \to t\bar{t}H^0.$$
 (3.2)

In order to avoid double-counting, the collinear gluon splitting $g \to t\bar{t}$, which is implicit in the LL expansion of the top-quark PDF, must be subtracted. The total hadronic cross section for H^0 production at tree level in the ACOT scheme can then be written as [10, 13]

$$\sigma_{pp \to H^{0}} = \left\{ [f_{t} - f_{t}^{0}](x_{1}) \times \hat{\sigma}_{t\bar{t} \to H^{0}}(m_{t}) \times [f_{\bar{t}} - f_{\bar{t}}^{0}](x_{2}) + [f_{t} - f_{t}^{0}](x_{1}) \times \hat{\sigma}_{tg \to tH^{0}}(m_{t}) \times f_{g}(x_{2}) + (x_{1} \leftrightarrow x_{2}) + f_{g}(x_{1}) \times \hat{\sigma}_{gg \to t\bar{t}H^{0}}(m_{t}) \times f_{g}(x_{2}) \right\} + (t \leftrightarrow \bar{t}),$$
(3.3)

where the dependence on the factorization scale μ has been suppressed for simplicity. We use the short-hand notation \times to denote integral convolution over the momentum fractions x_1, x_2 , as explicitly shown in eq. (2.2). The function f_t^0 describes the gluon splitting into a pair of massive top-quarks at the first order in α_s and is given by

$$f_t^0(x,\mu) = \frac{\alpha_s}{2\pi} \log\left(\frac{\mu^2}{m_t^2}\right) \int_x^1 \frac{dz}{z} P_{tg}(z) f_g(x/z,\mu),$$
(3.4)

where $P_{tg}(z) = (z^2 + (1-z)^2)/2$ [7, 8]. At the LO, $f_t^0(x,\mu)$ corresponds with the LL approximation of the PDF $f_t(x,\mu)$.¹

The organization of subtraction in eq. (3.3) is particularly suitable and intuitive for $m_{H^0} \gtrsim m_t$. Essentially, we are subtracting out the LL approximation to gluon splitting found in the PDF f_t in favor of the graph with explicit gluon splitting, which includes all mass effects and the full phase space. The effective PDFs $[f_t - f_t^0]$ in eq. (3.3) then approximate the contributions from higher-order collinear splittings. The numerical importance of all individual terms can be comparable, which can be understood by counting the top-quark PDF as intrinsically $\mathcal{O}(\alpha_s)$ -suppressed compared to the gluon PDF. This is apparent from eq. (3.4). It is also clear that LO PDFs are appropriate to use in this calculation. Once the subtraction has been performed, the effective PDF is of order $\alpha_s^2 L^2$ compared to the gluon PDF. At scales not far above the top threshold, the gluon-initiated 5-flavor LO term $gg \to t\bar{t}H^0$ in eq. (3.3) is thus largest. Using only the 6-flavor LO term $t\bar{t} \to H^0$ with resummed top-quark PDFs would give a very inaccurate result.

In figure 4 we show the top-quark initiated inclusive cross section $\sigma_{pp\to H^0}$ at tree level for proton-proton collisions at $\sqrt{S} = 100 \text{ TeV}$ (left panel) and at $\sqrt{S} = 14 \text{ TeV}$ (right panel). We compare the predictions in the 5-flavor scheme with massive top-quarks $(gg \to t\bar{t}H^0,$ blue), the 6-flavor scheme with massless top-quarks $(t\bar{t} \to H^0, \text{ red})$, and in the ACOT scheme defined in eq. (3.3) (black) as a function of the scalar mass m_{H^0} . The cross section in the 6-flavor resummed scheme exceeds the 5-flavor open production by about a factor of 10 (50) at 100 TeV (14 TeV). As desired, the ACOT treatment interpolates smoothly between them, as seen in the figures. In particular, the excess of the 6-flavor cross section over the 5-flavor result is largely removed in ACOT at scales close to the top threshold by the LL subtraction. The remaining excess can be attributed to higher-order collinear logarithms captured by $f_t - f_t^0$. The 6-flavor prediction, on the other hand, becomes more accurate than the 5-flavor result far above the threshold at $m_{H^0} \gg m_t$, where higher-order resummation plays a large role.

¹At higher orders, the corresponding functions f_t^i may include factorization-scale independent terms [26], which are needed when setting the boundary conditions at the heavy-quark threshold for the DGLAP evolution of the resummed PDF f_t .

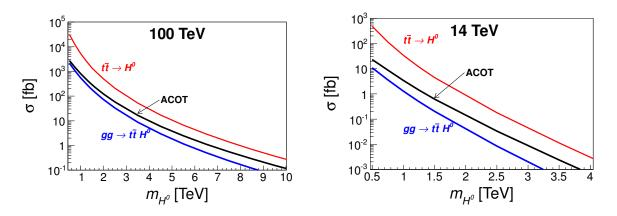


Figure 4. Inclusive cross section for H^0 production with coupling y = 1 at 100 TeV (left panel) and 14 TeV (right panel) versus its mass m_{H^0} , in the 5-flavor scheme (bottom blue), the 6-flavor scheme (upper red), and the ACOT scheme (middle black).

The approach to the 6-flavor behavior can also be understood in terms of ordercounting. Near the top threshold, processes involving f_t and f_t^0 give individually large contributions, which will however largely cancel in the cross section. Thus it is useful to consider their sum as a correction to the gluon-initiated contributions. At high scales, f_t^0 grows much larger than f_t , and at the same time the collinear region of explicit gluon splitting comes to dominate the gluon-initiated graphs. Hence, in this limit the sum of gluon-initiated terms and their approximation by f_t^0 can be regarded as a higher-order correction compared to f_t . In this sense we recover the 'standard' QCD order counting used in light-quark initiated processes.

Perhaps counterintuitively, the contributions of higher-order collinear resummation for a given mass m_{H^0} appear larger at 14 TeV than at 100 TeV.² This effect arises from the higher value of $\tau = m_{H^0}^2/S$ at the LHC, which corresponds with higher average momentum fractions x in the PDFs. Firstly, the difference between f_t and f_t^0 grows at larger x, contributing to the observed increase in the ACOT prediction. Secondly, the 6-flavor LO cross section is relatively larger at the LHC compared to the 5-flavor cross section. We will discuss this issue further in section 4.1.

While the ACOT scheme is applicable to top-quark initiated H^0 production for a broad range of scales above the top threshold, it can become cumbersome. In particular, keeping the top-quark mass throughout in the partonic process complicates higher-order QCD calculations. We therefore consider if it is reasonable to neglect the top-quark mass at certain points in the calculation.

3.2 Massless top-quark partons: s-ACOT scheme

As shown in the previous section, at very high scales $\mu \approx m_H \gg m_t$, the leading term in the ACOT expansion, $t\bar{t} \to H^0$, seems to capture the main features of the cross section for topquark initiated processes. It is thus tempting to neglect the top-quark mass throughout,

 $^{^{2}}$ A similar effect was noted in [16] for resummation effects of bottom-quark emission in processes at the Tevatron versus the LHC.

with an error formally of the order of m_t^2/m_H^2 . The advantage of working in the masslesstop limit is that higher-order calculations simplify significantly. Corrections of order α_s to the processes $t\bar{t} \to H^0$ [14] and $tg \to tH^0$ [27] have been calculated for $m_t = 0$. However, caution must be taken when considering the application of the massless-top limit to a broader range of scales, especially for $m_H \gtrsim m_t$ near the top threshold.

A modification of the ACOT scheme called "simplified ACOT" (s-ACOT in short) [11], allows one to neglect the heavy-quark mass at specific places in the cross section without ruining factorization in DIS.³ The commonly adopted prescription for treating heavy-quark mass effects in the s-ACOT scheme reads [12]:

Heavy-quark masses may be neglected in hard processes with an initial heavy quark.

Directly applying this rule to processes with two incoming heavy quarks and keeping the same terms as in the ACOT scheme in eq. (3.3), the cross section under consideration can be written as

$$\begin{aligned} \sigma_{pp \to H^{0}} &= (3.5) \\ &\left\{ f_{t}(x_{1}) \times \hat{\sigma}_{t\bar{t} \to H^{0}}(m_{t} = 0) \times f_{\bar{t}}(x_{2}) \right. \\ &+ \left[f_{t}(x_{1}) \times \hat{\sigma}_{tg \to tH^{0}}(m_{t} = 0) \times f_{g}(x_{2}) - f_{t}(x_{1}) \times \hat{\sigma}_{t\bar{t} \to H^{0}}(m_{t} = 0) \times \widetilde{f_{t}^{0}}(x_{2}) \right] + (x_{1} \leftrightarrow x_{2}) \\ &+ \left[f_{g}(x_{1}) \times \hat{\sigma}_{gg \to t\bar{t}H^{0}}(m_{t} \neq 0) \times f_{g}(x_{2}) - f_{g}(x_{1}) \times \hat{\sigma}_{gt \to tH^{0}}(m_{t} = 0) \times f_{t}^{0}(x_{2}) \right. \\ &\left. - f_{\bar{t}}^{0}(x_{1}) \times \hat{\sigma}_{\bar{t}g \to \bar{t}H^{0}}(m_{t} = 0) \times f_{g}(x_{2}) + f_{t}^{0}(x_{1}) \times \hat{\sigma}_{t\bar{t} \to H^{0}}(m_{t} = 0) \times f_{\bar{t}}^{0}(x_{2}) \right] \right\} + (t \leftrightarrow \bar{t}). \end{aligned}$$

The difference from eq. (3.3) is two-fold: firstly, the top-quark mass is only retained in matrix elements with initial gluons, $gg \to t\bar{t}H^0$. Secondly, the organization of collinear subtraction has been rearranged, so that the terms in brackets [...] are finite in the massless limit. In this form, the approximation of explicit $g \to t\bar{t}$ splitting by the LL PDF f_t^0 at high scales is apparent. The function \tilde{f}_t^0 in the second line of eq. (3.5) denotes the gluon splitting into massless top-quarks, in order to cancel the collinear divergence of $\hat{\sigma}_{tg\to tH^0}(m_t = 0)$ (see for instance [14]). To further examine the validity of this approach, several remarks are in order:

- (1.) The partonic cross section $\hat{\sigma}_{gg \to t\bar{t}H^0}$ has single and double collinear divergences in the massless-top limit. Thus the divergences in the third and fourth lines of eq. (3.5) cannot be cancelled, if the top mass is retained in $\hat{\sigma}_{gg \to t\bar{t}H^0}$, but not in $\hat{\sigma}_{tg \to tH^0}$ and $\hat{\sigma}_{\bar{t}g \to \bar{t}H^0}$. We will therefore retain the top-quark mass in all three contributions, which seemingly conflicts with the s-ACOT rule. According to the arguments of the previous section, these terms can be neglected as a higher-order correction to $t\bar{t} \to H^0$ at very high scales, but should be included in general.
- (2.) Consider the process $tg \to tH^0$ together with its subtraction term, as in the second line of eq. (3.5). Using the short-hand notation $\hat{\sigma}_{tg \to tH^0}$ to denote the remainder after

³The general justification for the s-ACOT rule is discussed in appendix A.2.

subtraction, it can be expressed as [14]

$$(f_t \times \hat{\overline{\sigma}}_{tg \to tH^0} \times f_g)_{m_t=0} = \frac{\alpha_s}{24} \frac{y^2}{S} \int_{\tau}^1 \frac{\mathrm{d}x}{x} f_t(x,\mu) \int_{\tau/x}^1 \frac{\mathrm{d}z}{z} f_g\left(\frac{\tau}{zx},\mu\right)$$
(3.6)

$$\times \left[P_{tg}(z) \log\left(\frac{m_{H^0}^2}{\mu^2} \frac{(1-z)^2}{z}\right) + \frac{1}{4}(1-z)(7z-3) \right],$$

where y is the Yukawa coupling in eq. (2.1). The collinear divergence cancels in the massless limit, and the logarithm $\log(m_{H^0}^2/\mu^2)$ is a remnant of this cancellation. The mass ratio suggests $\mu \approx m_{H^0}$ as a natural choice of factorization scale to reduce scale effects, as adopted in eq. (2.3).

(3.) We can identify $z \equiv m_{H^0}^2/s$ in eq. (3.6) with the momentum fraction carried by an incoming massless top-quark from gluon splitting in the collinear limit. The additional factor of $\log[(1-z)^2/z]$ can be large and negative for $z \to 1$, where H^0 is being produced close to threshold and the outgoing top-quark carries a small fraction (1-z) of the gluon momentum. In reality, the finite top-quark mass sets an upper bound $z_{\max} = m_{H^0}^2/(m_{H^0} + m_t)^2$ in the underlying physical process $tg \to tH^0$. The massless-top limit, however, leads to integration over an unphysical region,

$$z_{\max} \approx 1 - \frac{2m_t}{m_{H^0}} \lesssim \tilde{z} \le 1.$$
(3.7)

The difference between the massless-top limit and the (massive) ACOT approach for this process $tg \to tH^0$ can be expressed by

$$(f_t \times \hat{\overline{\sigma}}_{tg \to tH^0} \times f_g)_{m_t = 0} - (f_t \times \hat{\overline{\sigma}}_{tg \to tH^0} \times f_g)_{m_t} =$$
(3.8)

$$\frac{\alpha_s}{24} \frac{y^2}{S} \int_{z_{\text{max}}}^1 \frac{\mathrm{d}\tilde{z}}{\tilde{z}} \int_{\tau/\tilde{z}}^1 \frac{\mathrm{d}x}{x} f_t(x) f_g\left(\frac{\tau}{\tilde{z}x}\right) \left[P_{tg}(\tilde{z}) \log\left(\frac{m_{H^0}^2}{m_t^2} \frac{(1-\tilde{z})^2}{\tilde{z}}\right) + \mathcal{O}(1-\tilde{z}) \right].$$

This unphysical error should be compared to the physical cross section

$$\sigma_{pp \to H^0} \approx f_t \times (\hat{\sigma}_{t\bar{t} \to H^0} \times [f_{\bar{t}} - f_{\bar{t}}^0] + \hat{\sigma}_{tg \to tH^0} \times f_g).$$
(3.9)

Near the top threshold, we find that the error eq. (3.8) is negative and larger than the physical cross section.⁴ However, as $m_t/m_{H^0} \to 0$ the error dwindles in comparison to $(f_t \times \hat{\sigma}_{tg \to tH^0} \times f_g)$. This is due to $z_{\max} \to 1$ in eq. (3.8) eliminating the unphysical region of integration and the factor $m_{H^0}^2/m_t^2$ offsetting the negative contribution in the logarithm. Furthermore, the growing effective PDF $[f_t - f_t^0]$ mitigates the impact of $tg \to tH^0$ on the total cross section.

An improved treatment of processes with two initial heavy quarks in the s-ACOT scheme has been suggested [28]. In this approach, the divergences in the third line of eq. (3.5) are canceled by including additional subtraction terms, while taking the mass-less limit of all heavy-quark initiated graphs. Whenever neglecting the heavy-quark mass

⁴This large negative correction has been observed in [14], but no further investigation was offered.

in the subtraction terms induces a collinear divergence, this divergence needs to be subtracted from the kernel. The cross section for top-initiated scalar production can then be expressed as

$$\begin{aligned} \sigma_{pp \to H^{0}} &= (3.10) \\ & \left\{ f_{t}(x_{1}) \times \hat{\sigma}_{t\bar{t} \to H^{0}}(m_{t}=0) \times f_{\bar{t}}(x_{2}) \right. \\ & + \left[f_{t}(x_{1}) \times \hat{\sigma}_{tg \to tH^{0}}(m_{t}=0) \times f_{g}(x_{2}) - f_{t}(x_{1}) \times \hat{\sigma}_{t\bar{t} \to H^{0}}(m_{t}=0) \times \widetilde{f_{t}^{0}}(x_{2}) \right] + (x_{1} \leftrightarrow x_{2}) \\ & + f_{g}(x_{1}) \times \hat{\sigma}_{gg \to t\bar{t}H^{0}}(m_{t}\neq0) \times f_{g}(x_{2}) \\ & - \left[f_{g}(x_{1}) \times \hat{\sigma}_{gt \to tH^{0}}(m_{t}=0) - \widetilde{f_{t}^{0}}(x_{1}) \times \hat{\sigma}_{\bar{t}t \to H^{0}}(m_{t}=0) \right] \times f_{t}^{0}(x_{2}) + (x_{1} \leftrightarrow x_{2}) \\ & - f_{\bar{t}}^{0}(x_{1}) \times \hat{\sigma}_{\bar{t}t \to H^{0}}(m_{t}=0) \times f_{t}^{0}(x_{2}) \right\} + (t \leftrightarrow \bar{t}). \end{aligned}$$

When masses are restored to all terms this expression will reduce to the ACOT formula. In this form, the LO cross section agrees with the ACOT prediction up to corrections of the order $\alpha_s^3 L^2 \cdot (m_t^2/m_{H^0}^2)$, which are formally suppressed by the strong coupling constant. In particular, the impact of the unphysical region $z_{\text{max}} < \tilde{z} < 1$ of soft-top emission in the process $tg \to tH^0$ is therefore less significant than in the naive version of s-ACOT illustrated earlier. However, for scalar masses not far above the top threshold, the cross section still suffers from neglecting the top-quark mass in the region of soft-top emission.

To see the behavior of the different schemes more explicitly, we compare predictions of the total cross section $\sigma_{pp\to H^0}$ in four schemes in figure 5. The (black) solid curve reproduces the ACOT result of eq. (3.3) presented earlier. The (red) dashed line represents the massless 6-flavor scheme at next-to-leading order (NLO), corresponding to the first two lines in eq. (3.5), along with virtual and real corrections to $f_t \times \hat{\sigma}_{t\bar{t}\to H^0} \times f_{\bar{t}}$. As expected the massless 6-flavor scheme agrees with the ACOT prediction for large masses of the heavy particle H^0 , but deviates significantly for $m_{H^0} \lesssim 5$ TeV and plummets around 3 TeV, indicating a clearly unphysical result. The cross section in the naive s-ACOT scheme of eq. (3.5) (with m_t retained in lines 3 and 4) is shown by the (blue) short-dashed curve. By keeping $gg \to t\bar{t}H^0$ and its subtraction terms, the region of validity extends to $m_{H^0} \gtrsim 3 \,\text{TeV}$. Nevertheless, the error from neglecting m_t in the process $tg \to tH^0$ is significant below this scale and becomes pathological near $m_{H^0} \approx 2 \,\text{TeV}$. To further consolidate our observation, we also show the naive s-ACOT result with NLO corrections to $f_t \times \hat{\sigma}_{t\bar{t} \to H^0} \times f_{\bar{t}}$ included (labelled as ns-ACOT+), indicated by the (green) dotted curve. These corrections are positive and can slightly improve the agreement with the ACOT prediction, but ultimately they do not cure the unphysical behavior. The s-ACOT prediction from eq. (3.10) is shown by the (magenta) dotted curve. This s-ACOT prediction agrees with the ACOT result apart from the region close to the top threshold. In this region the impact of the integration region $z_{\rm max} < \tilde{z} < 1$ leads to a negative (unphysical) correction to the 5-flavor LO contribution.

3.3 Modified mass treatment: m-ACOT scheme

In light of the preceding discussion, the s-ACOT prescription presents some ambiguities when applied to the full range of energy scales. The key difficulty with s-ACOT is that tak-

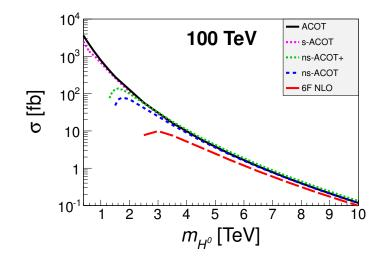


Figure 5. Inclusive cross section for H^0 production with coupling y = 1 at 100 TeV versus its mass m_{H^0} , in the ACOT scheme (top black), the s-ACOT (magenta dotted curve, eq. (3.10)), the naive s-ACOT result with NLO corrections labelled as ns-ACOT+ (green dotted curve), the naive s-ACOT result at LO (blue dotted curve, labelled ns-ACOT), and the massless 6-flavor calculation at NLO (bottom red).

ing the massless limit $m_t \rightarrow 0$ in a hard-scattering graph with one initial gluon will generically allow large contributions from unphysically small virtuality in *t*-channel propagators. This effect is moderated in the s-ACOT scheme with additional terms described above, but still causes a significant deviation from the ACOT prediction. We therefore propose a modification of ACOT, which we call m-ACOT. It preserves some benefits of simplified higher-order calculations without the problematic behavior in the region of collinear and soft top-quark emission. The m-ACOT prescription for processes with heavy-quark fusion reads:

The heavy-quark mass may be neglected only in partonic processes with two incoming heavy quarks.

Masses must be kept in all processes with at least one initial gluon. The total cross section for the $t\bar{t}$ -initiated production of a neutral boson H^0 takes the form

$$\sigma_{pp \to H^{0}} = \left\{ [f_{t} - f_{t}^{0}](x_{1}) \times \hat{\sigma}_{t\bar{t} \to H^{0}}(m_{t} = 0) \times [f_{\bar{t}} - f_{\bar{t}}^{0}](x_{2}) + [f_{t} - f_{t}^{0}](x_{1}) \times \hat{\sigma}_{tg \to tH^{0}}(m_{t} \neq 0) \times f_{g}(x_{2}) + (x_{1} \leftrightarrow x_{2}) + f_{g}(x_{1}) \times \hat{\sigma}_{gg \to t\bar{t}H^{0}}(m_{t} \neq 0) \times f_{g}(x_{2}) \right\} + (t \leftrightarrow \bar{t}).$$
(3.11)

The modification with respect to the ACOT formalism in eq. (3.3) is simply setting $m_t = 0$ in the $t\bar{t}$ -initiated contributions. This formalism also applies to the analogous $b\bar{b}$ -initiated processes at scales $m_{H^0} > m_b$. For the $t\bar{b}$ -initiated production of a charged boson H^+ , the bottom-quark mass can be set to zero throughout. The cross section in m-ACOT thus reads

$$\sigma_{pp \to H^+} = \left\{ [f_t - f_t^0](x_1) \times \hat{\sigma}_{t\bar{b} \to H^+}(m_t = 0, m_b = 0) \times [f_{\bar{b}} - f_{\bar{b}}^0](x_2) + [f_{\bar{b}} - \widetilde{f_{\bar{b}}^0}](x_1) \times \hat{\sigma}_{\bar{b}g \to \bar{t}H^+}(m_t \neq 0, m_b = 0) \times f_g(x_2) + (x_1 \leftrightarrow x_2) + [f_t - f_t^0](x_1) \times \hat{\sigma}_{tg \to bH^+}(m_t = 0, m_b = 0) \times f_g(x_2) + (x_1 \leftrightarrow x_2) + f_g(x_1) \times \hat{\sigma}_{gg \to b\bar{t}H^+}(m_t \neq 0, m_b = 0) \times f_g(x_2) \right\} + (t \leftrightarrow \bar{b}),$$
(3.12)

and similarly for H^- with $t \leftrightarrow \bar{t}$ and $b \leftrightarrow \bar{b}$. In the $\bar{b}g$ -initiated contributions in eq. (3.12), the virtuality of the *t*-channel propagator is regularized by the top-quark mass. We stress that the treatment of heavy-quark masses in eq. (3.11) and eq. (3.12) can be generalized to higher orders of α_s in QCD.⁵ In particular, new channels with initial light quarks opening up at higher orders do not affect our mass treatment of heavy quarks. Due to the large hierarchy between the top-quark and light-quark masses, light quarks can be treated as massless at energies above the top production threshold to a very good approximation.

In our example process $pp \to H^0$, neglecting the top-mass in $\hat{\sigma}_{t\bar{t}\to H^0}$ at the LO is certainly a small modification from the calculational perspective. The numerical difference between the LO cross section $\sigma_{pp\to H^0}$ in the proposed m-ACOT and the original ACOT scheme as in figure 4 is less than one percent for $m_{H^0} \gtrsim m_t$. As desired, factorization is preserved in m-ACOT without introducing corrections of order $m_t^2/m_{H^0}^2$. Beyond LO, the m-ACOT simplification implies that the top-quark mass can be neglected in QCD corrections to $t\bar{t} \to H^0$ from virtual and real final-state gluon radiation to all orders in α_s . This is useful especially in the regime $m_{H^0} \gg m_t$, because higher-order corrections to $tg \to tH^0$ and $gg \to t\bar{t}H^0$ are numerically subleading. We will discuss this issue in more detail in section 5.

4 Neutral heavy-scalar production in m-ACOT

In the numerical analysis of our process $pp \to H^0$, we will make use of the m-ACOT scheme at LO advocated in eq. (3.11) throughout the remainder of this work. Our results have been calculated with two independent private computer codes including MadGraph components [34]. The phase-space integration has been performed numerically using the integration routine Vegas from the Cuba library [33]. We have generated PDFs above the top-mass scale as described in section 2.

There is one potentially important term we have neglected to discuss thus far: the production of a heavy scalar from gluon-gluon (gg) fusion via a triangular top-quark loop

$$gg \to H^0.$$
 (4.1)

The contribution of gluon-gluon fusion to the total cross section is of order α_s^2 and thus of the same order as the tree-level contributions, counting f_t as α_s -suppressed. In figure 6

 $^{{}^{5}}$ As a caveat, we note that to our knowledge a proof of the validity of the ACOT scheme for hadronhadron collisions to all orders has not been presented in the literature.

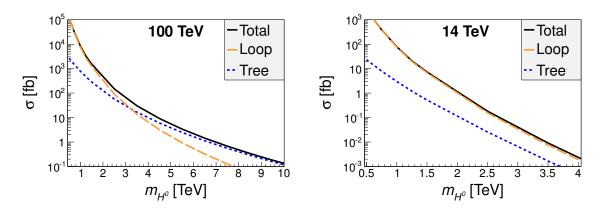


Figure 6. Inclusive LO cross section for H^0 production at 100 TeV (left panel) and 14 TeV (right panel) versus its mass. Shown are the tree-level contributions in the m-ACOT scheme (blue short-dashed curves), gg fusion via a top loop (orange long-dashed curves), and the sum of both contributions (black solid curves).

we show the total cross section for $t\bar{t}$ -initiated scalar production in the m-ACOT scheme (eq. (3.11)) and identify the contribution from gg fusion in eq. (4.1). At the 14-TeV LHC (right panel), gg fusion dominates the cross section. The tree-level contributions give a correction of up to $\mathcal{O}(10\%)$ for $m_{H^0} < 4$ TeV. At a 100 TeV-collider (left panel), however, the gg fusion cross section falls faster over m_{H^0} , and the tree-level processes take over above $m_{H^0} \sim 3$ TeV.

When considering scalar production in association with one or more tops, the loopinduced process gg fusion does not contribute at LO, and the cross section is dominated by the tree-level processes $tg \to tH^0$ and $gg \to t\bar{t}H^0$. For the inclusive production of a heavy vector boson as listed in table 1, the contribution from gg fusion will be vanishingly small [13].

4.1 Dependence on the factorization scale

When treating the top-quark as a parton, the LO 6-flavor process $t\bar{t} \to H^0$ is strongly dependent on the factorization scale. Choosing the factorization scale $\mu = m_{H^0}$ may be motivated by cancelling the strong logarithmic dependence $\log(m_{H^0}^2/\mu^2)$ in eq. (3.6). However, it has been argued that in the analogous process of Higgs boson production from $b\bar{b}$ fusion, $b\bar{b} \to H^0$, the appropriate factorization scale is significantly lower than the Higgs mass [15]. Here we examine this issue for top-quark initiated processes.

The essence of the use of a top-quark PDF resides in the gluon splitting into a collinear $t\bar{t}$ pair. Following the arguments in [16], one can choose an effective scale in $g \to t\bar{t}$ splitting to make the LL approximation match the full matrix element calculation with explicit gluon splitting. In the m-ACOT scheme, applying the LL approximation to one of the initial top-quarks in the leading process $t\bar{t} \to H^0$, we encounter the typical logarithmic dependence on the factorization scale μ ,

$$f_t \times \hat{\sigma}_{t\bar{t}\to H^0} \times f_{\bar{t}}^0 = \frac{\alpha_s}{24} \frac{y^2}{S} \log\left(\frac{\mu^2}{m_t^2}\right) \int_{\tau}^1 \frac{\mathrm{d}x}{x} f_t(x,\mu) \int_{\tau/x}^1 \frac{\mathrm{d}z}{z} P_{tg}(z) f_g\left(\frac{\tau}{zx},\mu\right), \quad (4.2)$$

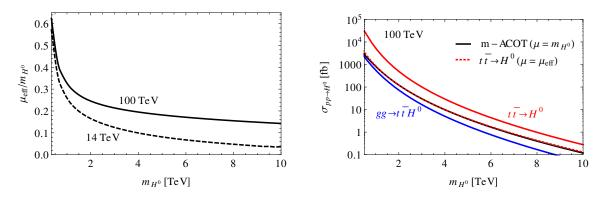


Figure 7. Left: effective factorization scale μ_{eff} from eq. (4.3) divided by m_{H^0} for $\sqrt{S} = 100 \text{ TeV}$ (solid) and $\sqrt{S} = 14 \text{ TeV}$ (dashed). Right: the LO total cross section $\sigma_{pp\to H^0}$ at $\sqrt{S} = 100 \text{ TeV}$ as a function of m_{H^0} in the massless 6-flavor scheme using the effective factorization scale $\mu = \mu_{\text{eff}}$ (dotted red), compared with the default scale choice $\mu = m_{H^0}$ in the massless 6-flavor scheme (solid red), the 5-flavor scheme (blue) and m-ACOT (black).

This expression should correspond to the collinear region of the process $tg \to tH^0$, which is given by the logarithmic term in eq. (3.6) with $\mu^2 \to m_t^2$. We can thus define an "effective factorization scale" μ_{eff} by matching the LL approximation onto the full result in the collinear limit,

$$\log\left(\frac{\mu_{\text{eff}}^2}{m_t^2}\right) = \frac{\int \frac{\mathrm{d}x}{x} f_t(x, m_{H^0}) \int \frac{\mathrm{d}z}{z} P_{tg}(z) \log\left(\frac{m_{H^0}^2}{m_t^2} \frac{(1-z)^2}{z}\right) f_g\left(\frac{\tau}{zx}, m_{H^0}\right)}{\int \frac{\mathrm{d}x}{x} f_t(x, m_{H^0}) \int \frac{\mathrm{d}z}{z} P_{tg}(z) f_g\left(\frac{\tau}{zx}, m_{H^0}\right)} \,. \tag{4.3}$$

Here we have used $\mu = m_{H^0}$ as an input scale for the PDFs. The so-obtained effective factorization scale μ_{eff} is displayed in the left panel of figure 7. We show the ratio μ_{eff}/m_{H^0} as a function of m_{H^0} for CM energies of 100 TeV (solid) and 14 TeV (dashed). The effective scale μ_{eff} is indeed significantly reduced with respect to the scalar mass. Especially for large $m_{H^0} \gtrsim 1.5 \text{ TeV}$, μ_{eff} is reduced to below 30% ($\sqrt{S} = 100 \text{ TeV}$) and 20% ($\sqrt{S} = 14 \text{ TeV}$) of the scalar mass. This can be seen from eq. (4.3). As the momentum fraction $z = m_{H^0}^2/s$ becomes large, the factor controlling the collinear logarithm is $m_{H^0}^2(1-z)^2$, significantly smaller than the naive expectation $m_{H^0}^2$. For a fixed CM energy, the scale reduction is thus stronger for a heavy boson. Conversely, for a fixed mass m_{H^0} , z is on average larger at $\sqrt{S} = 14 \text{ TeV}$ than at 100 TeV, which explains why the reduction is more pronounced at the LHC.

With the hope for improvement using the effective scale, we show the result for the LO total cross section $\sigma_{pp\to H^0}$ at $\sqrt{S} = 100 \text{ TeV}$ in figure 7, right panel. It is impressive to see that, with the choice μ_{eff} , the simple calculation for $t\bar{t} \to H^0$ in the 6-flavor scheme (red dotted curve) reaches an excellent agreement with the full m-ACOT prediction (black solid curve) using $\mu = m_{H^0}$. For comparison, predictions for $\mu = m_{H^0}$ in the 6-flavor scheme (red) and the 5-flavor scheme (blue) are also shown.

In general, the cross section in the m-ACOT framework is less scale-dependent than the 6- or 5-flavor LO calculations. In figure 8, we show the ratio between the cross section with several scale choices $\mu = m_{H^0}/2$ (solid), $2m_{H^0}$ (dashed), μ_{eff} (dotted) and the cross section

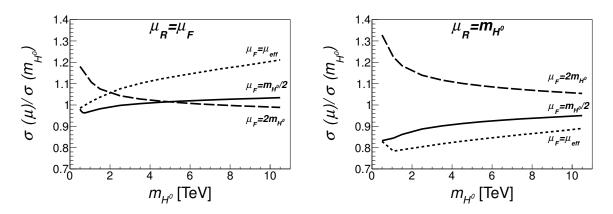


Figure 8. The LO total cross section $\sigma_{pp\to H^0}(\mu)$ in m-ACOT for different factorization scale choices $\mu_F = m_{H^0}/2$ (solid), $2m_{H^0}$ (dashed), μ_{eff} (dotted), normalized to the cross section with $\mu_F = m_{H^0}$. The factorization scale is set to $\mu_R = \mu_F$ (left panel) and $\mu_R = m_{H^0}$ (right panel).

with the default scale $\mu = m_{H^0}$ versus the scalar mass m_{H^0} at 100 TeV. In the left panel, we set the renormalization scale to be the same as the factorization scale $\mu_R = \mu_F = \mu$. For the range of m_{H^0} under consideration, there is at most a difference of about 20% in our predictions. The rather modest scale dependence is due to two factors. Firstly, the collinear subtraction in m-ACOT greatly reduces the large scale dependence of the LO 6-flavor prediction, especially for m_{H^0} near the top threshold. Secondly, stability is helped by using the same scale for factorization and renormalization: as μ_R increases, $\alpha_s(\mu_R)$ decreases, reducing the contributions with initial gluons, $tg \to tH^0$ and $gg \to t\bar{t}H^0$. At the same time, as μ_F increases, $f_t(x,\mu_F)$ increases, enhancing the top-quark initiated contributions relative to the gluons. These two effects offset each other in the total cross section, contributing to a more stable prediction. To separate these effects, we show the same ratios of cross sections with a separate renormalization scale $\mu_R = m_{H^0}$ in the right panel. The remnant factorization-scale dependence is larger than that in the left panel as expected. In the right panel, increasing the factorization scale increases the cross section due to resummation effects and a larger gluon PDF. In the left panel, this is counteracted by the decreasing size of α_s , especially at high m_{H^0} . The opposite effect applies to a reduced scale. Note that the dependence of the cross section on μ_F is largest close to the top threshold, where the evolution of $f_t(x, \mu_F)$ is strongest.

4.2 Kinematical distributions

Going beyond the LO process $t\bar{t} \to H^0$, the $2 \to 2$ process $tg \to tH^0$ and the $2 \to 3$ process $gg \to t\bar{t}H^0$ lead to interesting kinematical features. We consider three physical observables: the invariant mass of the heavy scalar and the top-quark (M_{H^0t}) , as well as the transverse momenta of the top-quark (p_T^t) and the heavy scalar $(p_T^{H^0})$. In figure 9, we show these three observables for $m_{H^0} = 5$ TeV and $\sqrt{S} = 100$ TeV in the m-ACOT scheme (black) and for comparison in the 5-flavor scheme (blue). Bands indicate the scale dependence when varying $\mu_F = \mu_R$ in the interval $[m_{H^0}/2, 2m_{H^0}]$. The reduction of the scale dependence in m-ACOT with respect to the 5-flavor prediction, as previously discussed for the total cross section in section 4.1, largely applies to the distributions as well.

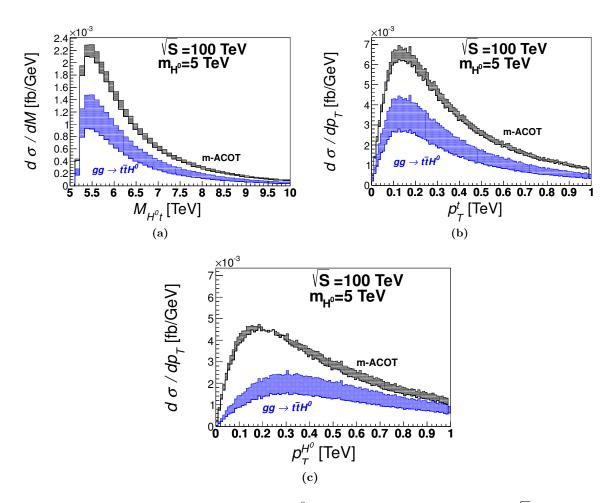


Figure 9. Kinematical distributions for LO H^0 production with $m_{H^0} = 5 \text{ TeV}$ at $\sqrt{S} = 100 \text{ TeV}$ in m-ACOT (black) and in the 5-flavor scheme (blue). Shown are distributions of (a) the scalar-top invariant mass, $d\sigma_{pp\to H^0}/dM_{H^0t}$; (b) the transverse momentum of the top-quark, $d\sigma_{pp\to H^0}/dp_T^t$; (c) the transverse momentum of the neutral scalar, $d\sigma_{pp\to H^0}/dp_T^{H^0}$. Bands indicate the scale variation in the interval $\mu_F = \mu_R \in [m_{H^0}/2, 2m_{H^0}]$.

The difference between the m-ACOT and 5-flavor predictions is due to higher-order collinear resummation effects. These effects are sizeable and enhance the 5-flavor result by roughly a factor of two at the maxima of the spectra. The shapes of the M_{H^0t} and p_T^t distributions are barely affected by resummation effects, as seen in figures 9a and 9b. The largest effect is a shift in the transverse momentum of the heavy scalar to lower $p_T^{H^0}$, as seen in figure 9c. This shift occurs because the average transverse momentum of the heavy scalar to lower $p_T^{H^0}$, as scalar in the process $gg \to t\bar{t}H^0$ is larger than that of the top-quark. The shape of the $p_T^{H^0}$ distribution is also most sensitive to scale choice. For scalars heavier (lighter) than our 5 TeV example, resummation effects in these kinematical distributions increase (decrease) with respect to figure 9, as expected from the behavior of the total cross section in figure 7, right panel.

We have also verified that the distributions are very similar for the pseudoscalar A^0 in eq. (2.1), unless its mass is close to the top threshold. In this region, small shape

differences occur in the transverse momentum of the scalar versus pseudoscalar and the overall production rate of the pseudoscalar is enhanced.

5 Discussion

The widely adopted s-ACOT factorization scheme is applicable to DIS and similar processes with one heavy quark in the initial state. In hadronic collisions with two initial quarks, however, the double-collinear subtraction makes the original s-ACOT approach ambiguous to implement, as discussed in detail in section 3.2. This is mended by the m-ACOT scheme proposed in this article (see section 3.3). Early work on $t\bar{t}$ and $b\bar{b}$ fusion was based on the ACOT formalism [13], although the top-quark mass was unknown at that time. Later work by the same authors used a massless scheme with heavy-quark masses retained only in the gluon-initiated process and its subtraction terms [14]. This approach fails for the top-quark near the threshold, as represented in figure 5. Our work updates and expands on those early results and adds a simplification in the treatment of heavy-quark masses that preserves the numerical validity of ACOT at all scales, while avoiding the pitfalls of naively applying s-ACOT.

A process closely related to the one we focus on is the $t\bar{b}$ -initiated production of a heavy charged particle H^+ . Our m-ACOT formalism for charged-scalar production in eq. (3.12) provides a general prescription for the consistent treatment of two different heavy-quark masses in this case. The original s-ACOT prescription is implementable by setting $m_b = 0$ since then there is at most one massive quark in the initial state for $m_t \gg m_b$. Early work for $t\bar{b}$ -initiated charged-scalar production was done in [4, 5]. Recently, the authors of [17] have investigated charged-Higgs boson production at the 100-TeV VLHC. They neglect m_b and retain m_t in $\bar{b}g \to \bar{t}H^+$, while neglecting m_t and retaining m_b in $tg \to bH^+$. This follows the spirit of the s-ACOT convention and is fully valid at high energies. Their treatment differs from ours in that they choose to neglect the last line for $gg \to b\bar{t}H^+$ in eq. (3.12). In the region $m_{H^+} \gtrsim m_t$ not far above the top threshold, we expect the process $gg \to b\bar{t}H^+$ to be of similar size as the process $tg \to bH^+$. They also adopt the NLO PDFs and include NLO corrections of virtual and real gluons to the 6-flavor process $t\bar{b} \to H^+$, which in our framework would be accompanied by additional terms.

Although a detailed calculation at NLO [14, 27] in the region $m_{H^0} \gtrsim m_t$ is beyond the scope of this work, it is worth considering how one would proceed for future improvement. Returning to neutral scalar production, the partonic cross section $\hat{\sigma}_{t\bar{t}\to H^0}$ receives NLO corrections from real and virtual gluons. Convoluted with the top PDFs f_t , these yield terms of $\mathcal{O}(\alpha_s^3 L^2)$. When including such next-to-leading logarithm (NLL) contributions, we should also consistently include NLO corrections to $\hat{\sigma}_{tg\to tH^0}$ and $\hat{\sigma}_{gg\to t\bar{t}H^0}$, along with subtraction terms, which are of the same order. Consistency then requires that we use NLO PDFs, since they also produce NLL terms of $\mathcal{O}(\alpha_s^3 L^2)$ when convoluted with the LO cross section $\hat{\sigma}_{t\bar{t}\to H^0}$. In general, if we calculate QCD corrections to a given order for $t\bar{t}$ -initiated processes, we should also include corrections at the same order to $tg/\bar{t}g$ - and qq-initiated graphs to consistently account for sub-leading logarithm contributions. At NLO the effective PDF multiplying the LO graphs involves additional next-toleading-logarithm subtraction terms, which will give a better approximation to f_t and may not have the runaway logarithmic behavior of f_t^0 in the high-energy limit. This might seem to undermine our arguments for returning to the standard QCD order counting for light quarks in this limit. However, similar concerns will arise from effective PDFs with only LL subtraction terms convoluted with NLO graphs. See appendix A.1 for further details.

On the numerical significance of our findings, we note a caveat: near the top threshold the subtraction of the LL term of the top PDF in favor of a gluon splitting in the matrix element is a large negative correction. Higher-order collinear splittings are approximated by the effective PDF $f_t - f_t^0$. It may be that these higher-order terms are also overestimated compared to the explicit graphs they correspond with. One way to address this issue is with an effective scale choice as in section 4.1 where a lower factorization scale provides better matching at the LO. In figure 8 one can see that, if we keep the renormalization scale fixed, this may give us a 10–20% reduction compared to the naive choice $\mu_F = m_{H^0}$ at a 100-TeV collider. Similar considerations apply at the LHC.

6 Summary

When marching into the new energy frontier, the top-quark, as the heaviest particle in the SM, may play an increasingly important role in probing new physics and deepening our understanding of the SM. In this paper, we have considered top-quark initiated processes with an energy scale Q above the top mass m_t , where the collinear enhancement factors $\alpha_s^n \log^n(Q^2/m_t^2)$ can be resummed into the top-quark PDF. This technique may be applied to the production of heavy particles of spin-0, 1 and 2, with differences arising primarily from the matrix elements near the top threshold, as given in table 1. We have illustrated our results for the scalar case. The ACOT factorization scheme with massive partons gives stable and accurate results, if all partonic processes of the same order are appropriately included (see figure 4). Neglecting heavy-quark masses in the matrix elements is appealing to simplify higher-order calculations. However, the simplified scheme (s-ACOT), developed for DIS, may lead to unphysical results near the top threshold in hadronic collisions with two initial heavy quarks, where double collinear regions occur. We propose a modified scheme, m-ACOT, that preserves some simplification while remaining valid at all scales $Q \gtrsim m_t$. Our results are summarized as follows:

- (1.) At the 100-TeV VLHC (14-TeV LHC), the top-quark luminosity in the relevant energy region 200 GeV $<\sqrt{s} < 10$ TeV (4 TeV) can be of the order of 10⁴-0.01 (1-10⁻⁵), which is about an order of magnitude lower than the bottom-quark luminosity (figures 1 and 2).
- (2.) Collinear resummation effects can enhance the inclusive cross section for the production of a heavy particle by a factor of two or more over the open-flavor associated production $gg \rightarrow t\bar{t}H$ for $m_H \gtrsim 5 \text{ TeV}$ (0.5 TeV) at the 100-TeV VLHC (14-TeV LHC) (figure 4). Gluon-gluon fusion via a top loop dominates the inclusive produc-

tion of a scalar at the LHC, but the tree-level top-quark initiated processes including resummation become larger for very high masses (figure 6).

- (3.) The s-ACOT prescription is ambiguous in hadronic collisions with two initial heavy quarks. Applied naively one finds unphysical results for $m_{H^0} \leq 3$ TeV in our example process (figure 5). This can be improved as in eq. (3.10) to give stable results down to the top mass threshold. However non-physical contributions remain with noticeable effects for $m_{H^0} \leq 1$ TeV. We propose to neglect the top-quark mass only in graphs with two initial tops in order to have a valid framework at all scales $Q \gtrsim m_t$ (m-ACOT, section 3.3).
- (4.) Near the top-quark threshold, a reliable calculation requires a consistent treatment of numerically comparable terms, accomplished by counting the top-quark PDF as α_s -suppressed compared to the gluon PDF. At very high scales we recover the 'light-quark' counting, which treats the top and gluon PDFs as of the same order. The top may also be treated as truly massless in this limit. In practice, we find that the massless-top limit is only reached for $Q \sim \mathcal{O}(10 \text{ TeV})$ at a 100-TeV collider (left panel of figure 4 and figure 5).
- (5.) The large difference between the PDF approach $t\bar{t} \to H$ and the open-flavor approach $gg \to t\bar{t}H$ can largely be attributed to the choice of the factorization scale, $\mu = m_H$. We employ an "effective scale", which provides a better matching of these two calculations (figure 7). As previous authors have found, this scale can be far below the mass of the produced particle.
- (6.) In general, the (m-)ACOT calculation with a consistent inclusion of LO terms is fairly stable with respect to scale variation. This is true for inclusive cross sections (figure 8) and differential distributions (figure 9).

Further investigation of improved predictions for top-quark initial processes is under way, which may include a full NLO calculation and NLL resummation.

Acknowledgments

We would like to thank John Collins and C.-P. Yuan for detailed comments on the manuscript. We thank Fred Olness, Juan Rojo, and Scott Willenbrock for discussions. This work was supported in part by the U.S. Department of Energy under Grant No. DE-FG02-95ER40896, in part by the National Science Foundation under Grant PHY-1212635, and in part by the PITT PACC.

A Factorization with heavy quarks at high energies

In this appendix, we present a detailed discussion of the ACOT factorization schemes for heavy quarks and their application to top-quark observables at ultra-high energies. The ACOT family in the class of General Mass Variable Flavor Number (GMVFN) schemes was developed based on factorization between a hard-scattering matrix element and an effective PDF which may include soft physics. The basis of our discussion has been developed in the framework of DIS. We adapt the notation from [11]. In general the structure function F in DIS can be expanded as

$$F = C \bullet \sum_{n=0}^{\infty} K^n \bullet T + D, \qquad (A.1)$$

where C, K, and T represent 2-particle irreducible (2PI) graphs, which are joined by two propagator lines with an on-shell final-state cut running between them [38]. The symbol • denotes the integral convolution over the momentum of the propagator connecting the different 2PI graphs, and implies a summation over flavor, color and spin indices. In the following K and T are defined to include the propagators connecting them to the next term on the left of eq. (A.1). C is the graph which directly involves the probing photon of virtuality $Q^2 \gg \Lambda_{\rm QCD}^2$ and T includes the initial 2PI scattering from an incoming target. Dis a possible remaining 2PI graph which cannot be so decomposed. The structure function may be conveniently rewritten as [11]

$$F = C \bullet \sum_{n=0}^{\infty} [(1-Z)K]^n \bullet Z \bullet \sum_{n=0}^{\infty} K^n \bullet T + R.$$
 (A.2)

Here R is a remainder term which contains corrections of $\mathcal{O}(\Lambda_{\rm QCD}^2/Q^2)$. Z is an operator inserted between the graphs, which effectively sets the propagators connecting 2PI graphs to be collinear with the momentum of the incoming target lines.

The utility of this expansion is that we may identify $A \equiv Z \bullet \sum_{n=0}^{\infty} K^n \bullet T$ as the PDF which can be measured by experiment or extrapolated from lower scales via the DGLAP evolution equations [7, 8]. The term $H \equiv C \bullet \sum_{n=0}^{\infty} [(1-Z)K]^n \bullet Z$ is the hard-scattering graph which can be calculated perturbatively.

There is some freedom in defining the operator Z which preserves the fundamental properties of the factorization proof. In the original ACOT formulation Z sets the particle lines on which it acts on-shell, meaning that quark masses m_q are included everywhere in the calculation of H. However, since heavy-quark lines ultimately derive from gluon splitting when the original target is a proton, the propagators on which Z acts have spacelike invariant mass. Setting them on-shell introduces an error of $\mathcal{O}(m_a^2)$ on the virtuality of the propagator, but preserves the factorization of the cross section up to corrections of $\mathcal{O}(\Lambda_{\text{OCD}}^2/Q^2)$ [11]. A modification was proposed, known as s-ACOT, in which Z acting on a quark line sets its mass to zero and all masses of the same scale or less may similarly be neglected in parts of the graph to the left of the Z insertion in the expansion of eq. (A.2). The error in doing so is of the same order as that introduced by putting the initial quark lines on-shell. In DIS all fermion lines may take the massless limit if they are nearer to the interaction with the incoming photon than the point where the Z operation is applied and if their on-shell mass is less than or equal to the on-shell mass of the line on which Z acts. In particular, in any graph which involves a heavy quark as an initial parton, that quark and any lighter quarks may be treated as massless throughout.

A.1 Power counting

It is important to note the role of the subtraction terms involving explicit Z insertion in the expansion of H described above. At the first order in the ACOT expansion the hard-scattering graph is simply given by

$$H \simeq C \bullet Z. \tag{A.3}$$

To lowest order in α_s , C is given by the sum of tree-level processes $q_i \gamma \to q_i$, where i runs over all quarks with mass of order Q^2 or less. Here we focus on the scenario $Q^2 > m_q^2$, where only one quark q is massive and all other quarks with masses $m_q^2 \ll Q^2$ can be considered massless. Light quarks will not play a role in our following discussion and are thus omitted. At the NLO in the expansion in eq. (A.2) we have

$$H \simeq C \bullet Z + C \bullet (1 - Z) \bullet K \bullet Z = C \bullet Z + C \bullet K \bullet Z - C \bullet Z \bullet K \bullet Z.$$
(A.4)

The term $C \bullet K \bullet Z$ generates the partonic process $\gamma g \to q\bar{q}$ which, convoluted with the appropriate PDFs, may be smaller than the lowest-order term $C \bullet Z$. However, the term $-C \bullet Z \bullet K \bullet Z$ is not. This negative term is usually taken to be equivalent to $C \bullet f_q^0$, where f_q^0 arises from the gluon splitting into a massive quark-antiquark pair, as defined for the top-quark in eq. (3.4). Then the cross section at this order may be written as

$$\int d\Pi \, dx_{1,2} \left([f_q - f_q^0] \times \hat{\sigma}_{q\gamma \to q} + f_g \times \hat{\sigma}_{g\gamma \to q\bar{q}} \right), \tag{A.5}$$

where the integral over the phase space Π and parton momentum fractions $x_{1,2}$ is implicit. This form has an intuitive interpretation: the second term gives the full calculation for LO gluon splitting to $q\bar{q}$, including all mass effects and the full phase space; the first term $\sim f_q$ gives an approximation to the collinear contributions at all orders resummed in the PDF f_q . However, the negative term $\sim f_q^0$ subtracts out the leading logarithm of f_q , because this is an approximation to the collinear region in the second term.

For scales $Q^2 \gtrsim m_q^2$ not too far above the quark mass, f_q^0 is a good approximation to f_q . In this regime, one must include the subtraction term $\sim f_q^0$ along with the LO term in the ACOT expansion. Moreover, the difference $\sim [f_q - f_q^0]$ can be small and numerically sub-leading compared to $g\gamma \to q\bar{q}$. Numerically, all three pieces should be included at LO. This can be done by regarding the heavy-quark PDF as intrinsically suppressed by $\mathcal{O}(\alpha_s)$ compared to the gluon PDF, a fact which can be seen explicitly in the LL approximation to f_q^0 in eq. (3.4). Thus all the terms presented in eq. (A.5) are counted as of $\mathcal{O}(\alpha_s)$. The term $C \bullet (1-Z) \bullet K \bullet Z$ also contains the graphs $q\gamma \to qg$ along with the corresponding subtraction term, while $C \bullet Z$ expanded beyond LO contains the one-loop graph for $q\gamma \to q$ involving virtual gluons. These pieces are of $\mathcal{O}(\alpha_s^2)$ and so are rightly counted as NLO corrections to the LO terms in eq. (A.5).

In the limit $Q^2/m_q^2 \to \infty$, this power counting is no longer useful. In this case the LL approximation f_q^0 grows indefinitely as $L = \log(Q^2/m_q^2)$, since it is generated uniquely from gluon splitting and the gluon PDF does not decrease at high Q^2 . On the other hand, the resummed PDF f_q does not grow indefinitely in a logarithmic fashion. Both $f_q(Q^2, x)$

and $f_q^0(Q^2, x)$ are taken to be zero at $Q^2 = m_q^2$. Initially f_q grows faster with Q^2 than f_q^0 due to the inclusion of resummed higher-order contributions of $\mathcal{O}(\alpha_s^n L^n)$ (n > 1), and quark-quark and gluon-gluon splitting in the DGLAP evolution. However, as Q^2 continues to increase above m_q^2 , f_q must approach an equilibrium with the gluon and lighter-quark PDFs. Thus the higher-order contributions in f_q become negative and comparable to f_q^0 . At some scale, f_q^0 exceeds f_q and eventually, for $Q^2/m_q^2 \to \infty$, $f_q^0 \gg f_q$. In the latter case it is reasonable to revise our counting of orders. Although f_q^0 , occurring at NLO in the ACOT expansion, is larger than f_q it should be comparable and opposite in sign to the positive NLO term,

$$\int d\Pi \, dx_{1,2} \left(f_q^0 \times \hat{\sigma}_{q\gamma \to q} \right) \simeq \int d\Pi \, dx_{1,2} \left(f_g \times \hat{\sigma}_{g\gamma \to q\overline{q}} \right). \tag{A.6}$$

This is because the cross section for $g\gamma \to q\overline{q}$ on the right side is dominated by the collinear region, which is well approximated by the LL cross section for $q\gamma \to q$ on the left side. Since the difference between these two large terms is relatively small, they can be considered together as a correction to the LO cross section $q\gamma \to q$. In the limit $Q^2/m_q^2 \to \infty$, the cross section at NLO is therefore given by

$$\int d\Pi \, dx_{1,2} \left(f_q \times \hat{\sigma}_{q\gamma \to q} + \left[f_g \times \hat{\sigma}_{g\gamma \to q\overline{q}} - f_q^0 \times \hat{\sigma}_{q\gamma \to q} \right] \right). \tag{A.7}$$

With the high-energy ordering the term involving f_q is the leading contribution, and the sums involving f_q^0 and the gluon-initiated term it approximates give a correction suppressed by L^{-1} . If these corrections are included one can also consider $\mathcal{O}(\alpha_s)$ corrections to the leading heavy-quark initiated terms. This is essentially the counting scheme advocated in [14]. Similar $\mathcal{O}(\alpha_s)$ corrections to $g\gamma \to q\bar{q}$ can be considered as one order higher for the same reason that $g\gamma \to q\bar{q}$ and its subtraction term are treated as an NLO correction to the LO term $q\gamma \to q$. Furthermore, since in this limit $\alpha_s L$ becomes ~ 1 or larger, it is useful to regard f_q as no longer α_s -suppressed compared to f_g . We can treat them as the same order in an α_s expansion and drop the separate counting for logarithms. Therefore, in the high-energy limit we recover the order counting of graphs which is used for light quarks and gluons. Clearly this is also the relevant limit if we treat the heavy quark as massless throughout.

If we perform an NLO calculation near the heavy-quark scale, we will find that a similar situation arises. Again counting f_q as α_s -suppressed compared to f_g , we must expand C and K beyond LO in α_s . Thus $C \bullet Z$ will include the one-loop QCD correction to the vertex and outgoing quark in $\gamma q \to q$, and the box diagram for $\gamma g \to q\bar{q}$, while $C \bullet (1-Z) \bullet K \bullet Z$ will include the remaining one-loop corrections to $\gamma g \to q\bar{q}$, as well as the tree-level diagrams $\gamma q \to qg$. As before, we will have subtraction terms where the Z operator is inserted. We must also include the next order in the ACOT expansion, $C \bullet (1-Z) \bullet K \bullet (1-Z) \bullet K \bullet Z$, although only the leading graphs in C and K from this term are needed, namely, $\gamma g \to q\bar{q}g$. The subtraction terms for this piece will include single Z insertions as well as a (positive) term with two Z insertions. Schematically we

can organize the full NLO calculation as

$$\int d\Pi \, dx_{1,2} \left(f_q - f_q^1 \right) \times \hat{\sigma}^0_{\gamma q \to q}$$

$$+ \left(f_q - f_q^0 \right) \times \left(\hat{\sigma}^1_{\gamma q \to q} + \hat{\sigma}^0_{\gamma q \to qg} \right) + \left(f_g - f_g^0 \right) \times \hat{\sigma}^0_{\gamma g \to q\bar{q}}$$

$$+ f_g \times \left(\hat{\sigma}^0_{\gamma g \to q\bar{q}g} + \hat{\sigma}^1_{\gamma g \to q\bar{q}} \right).$$
(A.8)

Here superscripts 0 and 1 indicate LO and NLO contributions to the matrix elements $\hat{\sigma}$ and f_g^0 is the LL term in the gluon PDF f_g , which arises from $g \to gg$. The term f_q^1 contains single and double collinear splittings which correspond with LO and NLO terms in an expansion of the heavy-quark PDF. As in the LO case, f_q^1 subtracts out terms which are explicitly calculated from initial gluons at this order. Since f_q^1 contains higher order logarithm terms it does not necessarily have the runaway logarithmic behavior f_q^0 exhibits at large Q^2 , and should provide a better approximation to f_q . This could spoil the argument for a change in order counting in the high-energy limit, with respect to the LO matrix element. However, the second line of eq. (A.8) demonstrates that the problem of $f_q - f_q^0$ becoming large and negative arises again, where it multiplies NLO matrix elements. It is easy to see that this issue will arise at all orders, albeit suppressed by increasing powers of α_s , so our reasoning about order counting holds at higher orders.

A.2 The role of heavy quark masses

We turn now to the process of neutral scalar production from top-quark fusion. The total cross section for $pp \to t\bar{t}H^0$ in the ACOT scheme has been defined in eq. (3.3), where the top-quark mass is retained throughout in the partonic cross section $\hat{\sigma}(s, m_{H^0}, m_t)$. In analogy with the hard-scattering kernel H in DIS from eq. (A.4), $\hat{\sigma}_{t\bar{t}\to H^0}$ corresponds to the LO kernel $C \bullet Z$, $\hat{\sigma}_{tg\to tH^0}$ is the NLO contribution $C \bullet K \bullet Z$, and $\hat{\sigma}_{t\bar{t}\to H^0} \times f_{\bar{t}}^0$ can be identified with the subtraction term $C \bullet Z \bullet K \bullet Z$.⁶ However, unlike in DIS, some subtlety arises when we neglect the top-quark mass in the partonic cross section. Consider the partonic process $tg \to tH^0$, which, along with its subtraction piece, contributes to the cross section as

$$\int d\Pi \, \mathrm{d}x_{1,2} \left(f_t(x_1) \times \hat{\sigma}_{tg \to tH^0} \times f_g(x_2) - f_t(x_1) \times \hat{\sigma}_{t\bar{t} \to H^0} \times f_{\bar{t}}^0(x_2) \right). \tag{A.9}$$

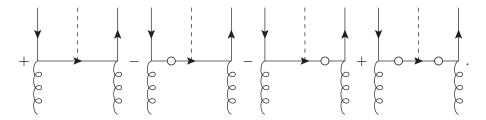
Graphically we represent this as

+
$$(- + (t \rightarrow \overline{t}) + s-channel.$$

The circle indicates a Z operator acting on the internal top-quark propagator, and such an operator is also implicitly acting on the lines of incoming quarks. Naively one might take the

⁶Similarly, $f_t^0 \times \hat{\sigma}_{t\bar{t}\to H^0}$ is the subtraction term for the contribution $\hat{\sigma}_{q\bar{t}\to\bar{t}H^0}$.

massless limit for these contributions, since one of the incoming legs is a partonic top, and collinear divergences will cancel in the sum in eq. (A.9). According to this interpretation the Z operator on the incoming top of the left figure sets masses to zero everywhere in the graph, including the logarithmic term f_t^0 arising from the Z insertion shown in the second graph. But the inclusion of the partonic contribution $\hat{\sigma}_{gg \to t\bar{t}H^0}$ introduces an additional set of graphs,



Adapting the formalism from DIS once more for our process, we find the contributions from those four diagrams contained in the hard kernel,⁷

$$H \simeq Z \bullet K \bullet (1 - Z) \bullet C \bullet (1 - Z) \bullet K \bullet Z$$

$$= Z \bullet K \bullet C \bullet K \bullet Z - Z \bullet K \bullet Z \bullet C \bullet K \bullet Z - Z \bullet K \bullet C \bullet Z \bullet K \bullet Z$$

$$+ Z \bullet K \bullet Z \bullet C \bullet Z \bullet K \bullet Z.$$
(A.10)

In the massless limit, the three rightmost graphs exhibit collinear divergences

$$\sim -2 \times \left(\frac{1}{\epsilon^2} + \frac{1}{\epsilon}\right) + \frac{1}{\epsilon^2},$$
 (A.11)

which can be cancelled only if the top-mass is neglected in the first graph. We would thus recover the massless limit $m_t = 0$, which does not appropriately describe the region $Q^2 \gtrsim m_t^2$. One might take the somewhat ad-hoc prescription of keeping the set of $2 \to 2$ graphs massless and keeping masses in the set of $2 \to 3$ graphs. As argued above this does not follow from the logic of the Z operator expansion and, as shown in section 3.2, does not provide a reliable factorization scheme valid for all scales from $Q^2 \gtrsim m_t^2$ up to $Q^2/m_t^2 \to \infty$.

To understand the nature of this problem one should consider the justification for s-ACOT in DIS. As mentioned above, setting the incoming quarks to be light-like (s-ACOT) is no worse an approximation than setting them on-shell (ACOT). In the case of internal propagators we must be more careful. The explicit quark mass in the denominator of the propagator can be neglected *if* the virtuality of that line is of $\mathcal{O}(m_t^2)$ or larger. Then we only neglect terms no larger than the error made by taking the incoming virtualities not space-like. In DIS we consider an incoming photon of virtuality Q^2 which interacts with a quark line connected to the incoming target by a series of $g \to q\bar{q}$ and $q \to qg$ splittings. For the dominant collinear contribution, the virtualities of the split partons are strongly-ordered,

$$|k_1^2| > |k_2^2| > \ldots > |k_N^2|, \tag{A.12}$$

⁷Here a Z operator on the left-hand (right-hand) side of C is acting to the right (left).

where k_1^2 is the virtuality of the splitting nearest to the photon interaction and k_N^2 is the farthest. If the initial line is an on-shell quark, we will have $k_N^2 = m_q^2$ (as in the original ACOT prescription). It follows that all the other propagators will be sufficiently far off-shell to justify dropping the quark mass. On the other hand, if the initial line is a gluon, then its virtuality may be less than m_q^2 , at least in some regions of phase space, and we may not be able to safely ignore the masses in all propagators. Even if we take the massless limit for an incoming quark line, $k_N^2 = 0$ (equivalent to s-ACOT in DIS), the scheme works because the subtraction term from gluon splitting removes the kinematic region where $k_N^2 \ll m_q^2$ (cf. eq. (A.6)). For initial gluons, there is no such subtraction, unless we explicitly go to higher orders; hence the need to keep masses in graphs with external gluons.

Returning to our process $pp \to t\bar{t}H^0$, the same sort of reasoning applies. Although the top-quark line on one side of the scalar may have virtuality $|k^2| > m_t^2$, neglecting the top mass in the top-quark line on the other side is not justified, if the latter comes from an initial gluon. Rather, both legs must have virtuality of $\mathcal{O}(m_t^2)$, which is not a given in those parts of the phase space where one or both of the collinear top-quarks are soft. We therefore state our interpretation of the consistent application of the simplifying principle, m-ACOT, to hadron-hadron scattering processes: the top mass can be neglected in general only in graphs where Z operators are inserted on both sides of the outgoing scalar resonance. Following this instruction, we can neglect m_t only in graphs with two external top-quarks, e.g. in $t\bar{t} \to H^0$ and its QCD corrections from virtual and real gluon radiation. At LO, this leads to the total cross section of $pp \to t\bar{t}H^0$ in m-ACOT from eq. (3.5). The only difference with respect to ACOT is the massless limit for the contribution $\hat{\sigma}_{t\bar{t}\to H^0}(s = m_{H^0}^2, m_t) \to \hat{\sigma}_{t\bar{t}\to H^0}(s = m_{H^0}^2, m_t = 0)$.

The version of s-ACOT discussed in eq. (3.10) does not seem to follow in a simple way from the Z operator formalism assumed here. It may be expressed by rewriting the last term of eq. (A.10),

$$Z \bullet K \bullet Z \bullet C \bullet Z \bullet K \bullet Z \to Z \bullet K \bullet Z \bullet [C \bullet Z \bullet K]_{m=0} \bullet Z$$

$$+ Z \bullet [K \bullet Z \bullet C]_{m=0} \bullet Z \bullet K \bullet Z$$

$$- Z \bullet K \bullet Z \bullet [C]_{m=0} \bullet Z \bullet K \bullet Z,$$
(A.13)

where Z operators are acting differently in each term to set masses to zero inside the brackets as shown.

B Cross section for top-initiated scalar production

In this appendix, we provide analytic results for the partonic cross section of the top-quark initiated processes $t\bar{t} \to H^0$ and $tg \to H^0$ at the tree level. Analytic formulae for the gluon-initiated process $gg \to t\bar{t}H^0$ and the loop-induced process $gg \to H^0$ can be found in [35] and [36, 37], respectively.

The process $t\bar{t} \to H^0$. The partonic cross section at the tree level is given by

$$\hat{\sigma}_{t\bar{t}\to H^0}(s) = \frac{1}{\Phi_{t\bar{t}}} 2\pi \delta(s - m_{H^0}^2) \overline{\sum} |\mathcal{M}_{t\bar{t}\to H^0}|^2, \qquad \Phi_{t\bar{t}} = 2s\beta_{t\bar{t}}, \tag{B.1}$$

with $\overline{\sum} |\mathcal{M}_{t\bar{t}\to H^0}|^2$ and $\beta_{t\bar{t}}$ defined in table 1. The contribution to the hadronic cross section $\sigma_{pp\to H^0}$ is obtained by folding $\hat{\sigma}_{t\bar{t}\to H^0}(s)$ with the top-quark PDFs according to eq. (2.2).

The process $tg \to tH^0$. We assign the parton momenta as $t(p_t)g(p_g) \to t(p_{t'})H^0(p_H)$ and define the Mandelstam variables $s = (p_t + p_g)^2$ and $t = (p_{t'} - p_g)^2$. At the tree level, the differential partonic cross section differential is given by

$$\frac{d\hat{\sigma}_{tg\to H^0}}{dt} = \frac{1}{\Phi_{tg}} \frac{1}{16\pi} \overline{\sum} |\mathcal{M}_{tg\to tH^0}|^2, \qquad \Phi_{tg} = 2s\beta_{tg}, \tag{B.2}$$

with the spin- and color-averaged squared matrix element

$$\overline{\sum} |\mathcal{M}_{tg \to tH^0}|^2 = \alpha_s y^2 \frac{\pi}{3} \Biggl\{ 2 \frac{-st + m_{H^0}^2 (s + t + 4m_t^2) - m_{H^0}^4 - m_t^2 (s + t + 5m_t^2)}{(t - m_t^2)(s - m_t^2)}$$
(B.3)

$$+\frac{-st+m_t^2(s-3t+2m_{H^0}^2-5m_t^2)}{(t-m_t^2)^2}+\frac{-st+m_t^2(t-3s+2m_{H^0}^2-5m_t^2)}{(s-m_t^2)^2}\bigg\}.$$

The total partonic cross section is readily obtained by integrating eq. (B.2) over t,

$$\hat{\sigma}_{tg \to H^0}(s) = \int_{t^-}^{t^+} dt \, \frac{d\hat{\sigma}_{tg \to H^0}}{dt},\tag{B.4}$$

within the integration boundaries

$$t^{\pm} = m_{H^0}^2 + m_t^2 - \frac{s}{2} \left\{ \left(1 + \frac{m_t^2}{s} \right) \left(1 + \frac{m_{H^0}^2 - m_t^2}{s} \right) + \left(1 - \frac{m_t^2}{s} \right) \left[\left(1 - \frac{m_{H^0}^2 - m_t^2}{s} \right)^2 - \frac{4m_t^2}{s} \right]^{1/2} \right\}.$$
(B.5)

The expression in eq. (B.4) also describes the partonic cross section $\hat{\sigma}_{\bar{t}g\to H^0}(s)$ for $\bar{t}g\to \bar{t}H^0$. The contribution to the hadronic cross section $\sigma_{pp\to H^0}$ is given by folding $\hat{\sigma}_{t(\bar{t})g\to H^0}(s)$ in with the top-quark and gluon PDFs as in eq. (2.2).

Note that in the massless-top limit $m_t \to 0$ the lower boundary t^- in eq. (B.5), which corresponds to collinear top-quark emission, goes to zero. The upper boundary t^+ , corresponding to anti-collinear top emission, approaches $t^+ = m_{H^0}^2 - s$, which vanishes if the emitted top-quark is soft. The squared matrix element in eq. (B.3) thus diverges in these phase-space regions for $m_t \to 0$, because the virtuality t in the internal top-quark propagator is no longer regularized by the top mass. This leads to the problems with the massless-top approximation we discussed in section 3.2.

Open Access. This article is distributed under the terms of the Creative Commons Attribution License (CC-BY 4.0), which permits any use, distribution and reproduction in any medium, provided the original author(s) and source are credited.

References

- [1] S. Dawson et al., Working Group Report: Higgs Boson, arXiv:1310.8361 [INSPIRE].
- Y. Gershtein et al., Working Group Report: New Particles, Forces and Dimensions, arXiv:1311.0299 [INSPIRE].
- [3] A. Hook and A. Katz, Unbroken SU(2) at a 100 TeV collider, JHEP 09 (2014) 175
 [arXiv:1407.2607] [INSPIRE].
- [4] R.M. Barnett, H.E. Haber and D.E. Soper, Ultraheavy Particle Production from Heavy Partons at Hadron Colliders, Nucl. Phys. B 306 (1988) 697 [INSPIRE].
- [5] F.I. Olness and W.-K. Tung, When Is a Heavy Quark Not a Parton? Charged Higgs Production and Heavy Quark Mass Effects in the QCD Based Parton Model, Nucl. Phys. B 308 (1988) 813 [INSPIRE].
- [6] A. Abdesselam et al., Boosted objects: A Probe of beyond the Standard Model physics, Eur. Phys. J. C 71 (2011) 1661 [arXiv:1012.5412] [INSPIRE].
- [7] V.N. Gribov and L.N. Lipatov, Deep inelastic ep-scattering in perturbation theory, Sov. J. Nucl. Phys. 15 (1972) 438 [Yad. Fiz. 15 (1972) 781] [INSPIRE].
- [8] G. Altarelli and G. Parisi, Asymptotic Freedom in Parton Language, Nucl. Phys. B 126 (1977) 298 [INSPIRE].
- [9] R.S. Thorne and R.G. Roberts, An Ordered analysis of heavy flavor production in deep inelastic scattering, Phys. Rev. D 57 (1998) 6871 [hep-ph/9709442] [INSPIRE].
- [10] M.A.G. Aivazis, J.C. Collins, F.I. Olness and W.-K. Tung, Leptoproduction of heavy quarks.
 2. A Unified QCD formulation of charged and neutral current processes from fixed target to collider energies, Phys. Rev. D 50 (1994) 3102 [hep-ph/9312319] [INSPIRE].
- [11] J.C. Collins, Hard scattering factorization with heavy quarks: A General treatment, Phys. Rev. D 58 (1998) 094002 [hep-ph/9806259] [INSPIRE].
- [12] M. Krämer, Michael, F.I. Olness and D.E. Soper, Treatment of heavy quarks in deeply inelastic scattering, Phys. Rev. D 62 (2000) 096007 [hep-ph/0003035] [INSPIRE].
- [13] D.A. Dicus and S. Willenbrock, Higgs Boson Production from Heavy Quark Fusion, Phys. Rev. D 39 (1989) 751 [INSPIRE].
- [14] D. Dicus, T. Stelzer, Z. Sullivan and S. Willenbrock, Higgs boson production in association with bottom quarks at next-to-leading order, Phys. Rev. D 59 (1999) 094016
 [hep-ph/9811492] [INSPIRE].
- [15] F. Maltoni, Z. Sullivan and S. Willenbrock, *Higgs-boson production via bottom-quark fusion*, *Phys. Rev.* D 67 (2003) 093005 [hep-ph/0301033] [INSPIRE].
- [16] F. Maltoni, G. Ridolfi and M. Ubiali, b-initiated processes at the LHC: a reappraisal, JHEP
 07 (2012) 022 [Erratum ibid. 04 (2013) 095] [arXiv:1203.6393] [INSPIRE].
- [17] S. Dawson, A. Ismail and I. Low, *Redux on "When is the top quark a parton?"*, *Phys. Rev.* D 90 (2014) 014005 [arXiv:1405.6211] [INSPIRE].
- [18] LHC HIGGS CROSS SECTION WORKING GROUP, S. Dittmaier et al., Handbook of LHC Higgs Cross Sections: 1. Inclusive Observables, arXiv:1101.0593 [INSPIRE].
- [19] C.T. Hill and E.H. Simmons, Strong dynamics and electroweak symmetry breaking, Phys. Rept. 381 (2003) 235 [Erratum ibid. 390 (2004) 553] [hep-ph/0203079] [INSPIRE].

- [20] K. Agashe, A. Delgado, M.J. May and R. Sundrum, RS1, custodial isospin and precision tests, JHEP 08 (2003) 050 [hep-ph/0308036] [INSPIRE].
- [21] A.L. Fitzpatrick, J. Kaplan, L. Randall and L.-T. Wang, Searching for the Kaluza-Klein Graviton in Bulk RS Models, JHEP 09 (2007) 013 [hep-ph/0701150] [INSPIRE].
- [22] H. Davoudiasl, J.L. Hewett and T.G. Rizzo, Experimental probes of localized gravity: On and off the wall, Phys. Rev. D 63 (2001) 075004 [hep-ph/0006041] [INSPIRE].
- [23] T. Han, J.D. Lykken and R.-J. Zhang, On Kaluza-Klein states from large extra dimensions, Phys. Rev. D 59 (1999) 105006 [hep-ph/9811350] [INSPIRE].
- [24] G.F. Giudice, R. Rattazzi and J.D. Wells, Quantum gravity and extra dimensions at high-energy colliders, Nucl. Phys. B 544 (1999) 3 [hep-ph/9811291] [INSPIRE].
- [25] R.D. Ball et al., Parton distributions with LHC data, Nucl. Phys. B 867 (2013) 244
 [arXiv:1207.1303] [INSPIRE].
- [26] M. Buza, Y. Matiounine, J. Smith and W.L. van Neerven, Charm electroproduction viewed in the variable flavor number scheme versus fixed order perturbation theory, Eur. Phys. J. C 1 (1998) 301 [hep-ph/9612398] [INSPIRE].
- [27] J.M. Campbell, R.K. Ellis, F. Maltoni and S. Willenbrock, *Higgs-Boson production in association with a single bottom quark*, *Phys. Rev.* D 67 (2003) 095002 [hep-ph/0204093]
 [INSPIRE].
- [28] J. Collins and C.-P. Yuan, private communication.
- [29] S. Kretzer, H.L. Lai, F.I. Olness and W.-K. Tung, CTEQ6 parton distributions with heavy quark mass effects, Phys. Rev. D 69 (2004) 114005 [hep-ph/0307022] [INSPIRE].
- [30] M. Cacciari, M. Greco and P. Nason, The p_T spectrum in heavy flavor hadroproduction, JHEP 05 (1998) 007 [hep-ph/9803400] [INSPIRE].
- [31] S. Forte, E. Laenen, P. Nason and J. Rojo, *Heavy quarks in deep-inelastic scattering*, Nucl. Phys. B 834 (2010) 116 [arXiv:1001.2312] [INSPIRE].
- [32] W.-K. Tung, S. Kretzer and C. Schmidt, Open heavy flavor production in QCD: Conceptual framework and implementation issues, J. Phys. G 28 (2002) 983 [hep-ph/0110247] [INSPIRE].
- [33] T. Hahn, CUBA: A Library for multidimensional numerical integration, Comput. Phys. Commun. 168 (2005) 78 [hep-ph/0404043] [INSPIRE].
- [34] J. Alwall et al., The automated computation of tree-level and next-to-leading order differential cross sections and their matching to parton shower simulations, JHEP 07 (2014) 079 [arXiv:1405.0301] [INSPIRE].
- [35] S. Dawson, C. Jackson, L.H. Orr, L. Reina and D. Wackeroth, Associated Higgs production with top quarks at the large hadron collider: NLO QCD corrections, Phys. Rev. D 68 (2003) 034022 [hep-ph/0305087] [INSPIRE].
- [36] H.M. Georgi, S.L. Glashow, M.E. Machacek and D.V. Nanopoulos, *Higgs Bosons from Two-Gluon Annihilation in Proton-Proton Collisions*, *Phys. Rev. Lett.* **40** (1978) 692 [INSPIRE].
- [37] A. Djouadi, The Anatomy of electro-weak symmetry breaking. I: The Higgs boson in the standard model, Phys. Rept. 457 (2008) 1 [hep-ph/0503172] [INSPIRE].
- [38] G. Curci, W. Furmanski and R. Petronzio, Evolution of Parton Densities Beyond Leading Order: The Nonsinglet Case, Nucl. Phys. B 175 (1980) 27 [INSPIRE].