Published for SISSA by 🖄 Springer

RECEIVED: October 6, 2015 REVISED: December 7, 2015 ACCEPTED: January 5, 2016 PUBLISHED: January 20, 2016

Sterile neutrinos in the light of IceCube

Manfred Lindner,^a Werner Rodejohann^a and Xun-Jie Xu^{a,b}

E-mail: manfred.lindner@mpi-hd.mpg.de, werner.rodejohann@mpi-hd.mpg.de, xunjie.xu@gmail.com

ABSTRACT: We determine constraints on parameters of a single eV-scale light neutrino using IceCube-59 data. Particular emphasis is put on the question whether such an analysis can rule out sterile neutrino hints. While important complementary information is provided, the different dependence on the various sterile neutrino mixing angles makes it currently not possible to fully exclude short baseline appearance results or sterile neutrinos in general.

KEYWORDS: Neutrino Physics, Solar and Atmospheric Neutrinos, Beyond Standard Model

ARXIV EPRINT: 1510.00666





^a Max-Planck-Institut für Kernphysik, Postfach 103980, D-69029 Heidelberg, Germany

^bInstitute of Modern Physics and Center for High Energy Physics, Tsinghua University, Beijing 100084, China

Contents

1	Introduction	1
2	Atmospheric neutrino disappearance induced by sterile neutrinos	2
3	Neutrino event numbers in IceCube	7
4	χ^2 -fit and result	11
5	Conclusion	14

1 Introduction

Though the standard 3-neutrino mixing paradigm has been well established [1], there are still several short-baseline anomalies, most notably in LSND [2], MiniBooNE [3] and reactor neutrino flux measurements [4, 5]. These anomalies could be explained by introducing light sterile neutrinos with the mass-squared difference Δm^2 at $0.1 \sim 1 \text{ eV}^2$ scale and mixing matrix elements around 0.1. If such light sterile neutrinos would indeed exist, the theoretical implications would be profound. Therefore several experiments are running or in construction in order to confirm or refuse the existence of light sterile neutrinos. See the recent reviews [6, 7] for an overview of the hints, consequences and tests of light sterile neutrinos.

In this work we focus on effects of eV-scale sterile neutrinos in atmospheric neutrino oscillations at high energies as measured in the IceCube experiment. We use here an IceCube-59 data set from ref. [8], where a search for diffuse astrophysical neutrinos was performed. The fact that sterile neutrinos would have an impact in IceCube is easily understood by noting that a mass-squared difference of order eV^2 corresponds to maximal oscillations at energies $E_{\nu} \sim 10^3 \text{ GeV}$ and a baseline around Earth radius $R_{\oplus} \simeq 6.4 \times 10^3 \text{ km}$. Indeed, atmospheric neutrinos observed in IceCube have energies ranging from 10^2 GeV to 10^6 GeV , peaked at about 10^3 GeV . Several papers have in the past analyzed the effect of light sterile neutrinos at high energies as a potential test of the sterile neutrino hypothesis [9–16].

We will perform here a χ^2 -analysis on the IceCube-59 data within a 3+1 scheme to see how significant the constraint on sterile neutrinos is.¹ We are particularly interested in the interplay of this constraint with the results of short baseline appearance and other experiments. We work in the minimal framework of only one sterile neutrino with a unitary 4 × 4 matrix and no additional interactions. Even in this simple situation the dependence on the various lepton mixing angles is different in each experiment, and in addition, muon neutrino

¹Here the 3+1 scheme refers to the case that there are 3 active neutrinos and 1 heavier sterile neutrino. In principle other cases such as 1 sterile neutrino + 3 heavier active neutrinos, 3 active neutrinos + 2 heavier sterile neutrinos, are also possible. However, since in these cases the total neutrino mass $\Sigma_i m_i$ is much larger, they are disfavored by cosmological constraints.

disappearance in IceCube depends on the weakly constrained angle θ_{34} , that should not be set to zero in analyses. For scenarios with more than one sterile state the larger number of mixing angles will complicate further the direct comparison of oscillation probabilities in IceCube and other experiments. Moreover, there is dependence on the sterile neutrino global fit results to which one compares the IceCube sensitivity. All in all, a full exclusion of short baseline appearance and/or other results is currently not possible, though of course important complementary constraints on sterile neutrinos are provided by IceCube data.

The paper is build up as follows: in section 2 we discuss the procedure to obtain the oscillation probability of high energy neutrinos including matter effects, before discussing event numbers in IceCube in section 3. The numerical analysis of IceCube data is performed in section 4, where we also discuss the comparison of the parameters crucial for IceCube with the ones for short baseline appearance and other experiments.

2 Atmospheric neutrino disappearance induced by sterile neutrinos

Neutrino oscillation can be described by the following Schrödinger equation in flavor space,

$$i\frac{d}{dL}|\nu(L)\rangle = H|\nu(L)\rangle, \qquad (2.1)$$

where H is the effective Hamiltonian and $|\nu(L)\rangle$ denotes the flavor state of the neutrino at a distance of L from the source. For the standard 3+1 neutrino framework with 3 active neutrinos (ν_e, ν_μ, ν_τ) plus one sterile neutrino ν_s , including matter effects, the effective Hamiltonian H has the following matrix form

$$H = \frac{1}{2E} U \begin{pmatrix} m_1^2 & & \\ & m_2^2 & \\ & & m_3^2 & \\ & & & m_4^2 \end{pmatrix} U^{\dagger} + \sqrt{2} G_F N_e \begin{pmatrix} 1 & & \\ & 0 & \\ & & \kappa \end{pmatrix}.$$
(2.2)

Here E is the neutrino energy, m_i and U are the neutrino masses and mixing matrix; G_F is the Fermi constant, N_e is the electron number density of matter and κ is a ratio defined as

$$\kappa \equiv \frac{N_n}{2N_e}\,,\tag{2.3}$$

where N_n is the neutron number density. For anti-neutrinos, we need to replace $U \to U^*$ and $G_F N_e \to -G_F N_e$ in eq. (2.2).

For constant matter density, H does not vary with L so the solution is simply $|\nu(L)\rangle = e^{-iHL}|\nu(0)\rangle$. But the matter density of Earth [17] varies significantly from 1 g/cm^3 (at the surface) to 13 g/cm^3 (at the inner core), so that to obtain accurate results one has to either numerically solve the full differential equation eq. (2.1), or divide the full neutrino path into many segments with approximated constant densities so that

$$|\nu(L)\rangle = \prod_{i} e^{-iH_iL_i} |\nu(0)\rangle.$$
(2.4)

Here H_i is the Hamiltonian in the *i*-th segment and L_i is the corresponding baseline. Actually this is the main method used to compute oscillation probabilities in the GLoBES package [18] (see also [19]). In this work, we will adopt the same method, i.e. eq. (2.4), to compute probabilities. Defining the S-matrix as

$$S_{\alpha\beta} \equiv \left(\prod_{i} e^{-iH_{i}L_{i}}\right)_{\alpha\beta}, \qquad (2.5)$$

where α , β are flavor indices $(e, \mu, \tau \text{ and } s)$, the survival probability of ν_{μ} is given by

$$P_{\nu_{\mu} \to \nu_{\mu}} = |S_{\mu\mu}|^2 \,. \tag{2.6}$$

For the energy range of IceCube, ν_{μ} and $\overline{\nu}_{\mu}$ dominate the atmospheric neutrino flux while ν_e and $\overline{\nu}_e$ are negligible;² thus only $P_{\nu_{\mu} \to \nu_{\mu}}$ and $P_{\overline{\nu}_{\mu} \to \overline{\nu}_{\mu}}$ will be used in this work. The 4×4 mixing matrix is

$$U = R^{34} R^{24} R^{14} R^{23} R^{13} R^{12} ,$$

where R^{ij} is a 4×4 matrix whose (i, i), (i, j), (j, i) and (j, j) elements are $\cos \theta_{ij}, \sin \theta_{ij} e^{-i\delta_{ij}}, -\sin \theta_{ij} e^{i\delta_{ij}}$ and $\cos \theta_{ij}$, respectively. The other elements are the same as for a 4×4 identity matrix. Actually there are only three independent CP-violating phases relevant for neutrino oscillations and one possible convention is to set $\delta_{34} = \delta_{23} = \delta_{12} = 0.3$ Note that in the limit of vanishing atmospheric and solar mass-squared differences there is no CP effect, and since these two mass-squared differences are much smaller than the one corresponding to sterile neutrinos, the effect of CP phases is suppressed. Therefore in our analysis, we will neglect them. If all CP-violating phases are zero, the last column of U, denoted as u_4 , which we will need later in this analysis, has the following form:

$$u_4 = (\sin\theta_{14}, \cos\theta_{14}\sin\theta_{24}, \cos\theta_{14}\cos\theta_{24}\sin\theta_{34}, \cos\theta_{14}\cos\theta_{24}\cos\theta_{34})^T.$$
(2.7)

Let us now discuss matter effects. For eV-scale neutrinos with TeV-scale energies, the first and second terms in eq. (2.2) are comparable, about $m_4^2/2E \sim \sqrt{2}G_F N_e \sim 10^{-13}$ eV. Therefore one expects that matter effects have a significant influence on the probability. As usual for matter effects, a resonance can appear for certain values of energy and baseline. For the case under study, this can only happen for the $\overline{\nu}_{\mu} \rightarrow \overline{\nu}_{\mu}$ channel, as has been recently studied for instance in ref. [15]. As a result of the resonance, the survival probability can become zero; anti-muon-neutrinos would completely disappear, even if the active-sterile mixing angles are small. Hence matter effects are crucial for the sensitivity of IceCube to light sterile neutrinos.

However, a less noticed point is that though the matter effect contribution to the effective Hamiltonian is large, in some case, $\bar{\nu}_{\mu}$ and ν_{μ} may oscillate as if they are in vacuum. The condition for this case is that U_{s4} is zero or small, or equivalently that θ_{34} is $\pi/2$ or

²Compared to the ν_{μ} ($\overline{\nu}_{\mu}$) flux, the ν_{e} ($\overline{\nu}_{e}$) flux is suppressed by a factor of about 10 [20, 21]. Moreover, clean muon-neutrino samples can be obtained by observing the corresponding muon track.

³Keeping all six phases is useful because then the three Majorana phases are automatically taken care of as well [22].

large. We first show this analytically with the single mass-squared-difference approximation in constant density matter and then numerically verify it by taking into account all masssquared differences and also density variation. Considering that $\Delta m_{41}^2 \gg \Delta m_{31}^2$, Δm_{21}^2 we can neglect the effect of Δm_{31}^2 , Δm_{21}^2 and set them to zero. Defining

$$\Delta m_{41}^2 \equiv \Delta m^2 \text{ and } A \equiv 2\sqrt{2}G_F N_e E / \Delta m^2 ,$$
 (2.8)

we can write H as follows:

$$H = \frac{m_1^2}{2E} + \frac{\Delta m^2}{2E} M \,. \tag{2.9}$$

Here M is a dimensionless matrix,

$$M \equiv u_4.u_4^T + A \begin{pmatrix} 1 & & \\ 0 & & \\ & 0 & \\ & & \kappa \end{pmatrix},$$
(2.10)

with u_4 being the last column of U, see eq. (2.7). Note that u_4^T above would be u_4^{\dagger} if u_4 was complex. But since rephasing M by $M \to QMQ^{\dagger}$ with $Q = \text{diag}(e^{i\alpha_1}, e^{i\alpha_2}, e^{i\alpha_3}, e^{i\alpha_4})$ does not have any physical effect, we can always make u_4 real by such a transformation. This also implies that all CP-violating phases in the mixing matrix are negligible if Δm_{31}^2 , Δm_{21}^2 are negligible, as it should be. The S-matrix, assuming constant density, is

$$S = e^{-iHL} = e^{-i\frac{m_1^2 L}{2E}} e^{-itM},$$
(2.11)

where $t = \frac{\Delta m^2 L}{2E}$. The overall phase $e^{-i\frac{m_1^2 L}{2E}}$ does not affect the probability so it can be ignored. Considering the case $U_{s4} = 0$, we can write u_4 as

$$u_4 = (e_4, \mu_4, \tau_4, 0)^T, \qquad (2.12)$$

where e_4 , μ_4 and τ_4 are short for U_{e4} , $U_{\mu4}$ and $U_{\tau4}$. Now M is a block-diagonal 4×4 matrix:

$$e^{-itM} = \begin{pmatrix} e^{-itM_3} & 0\\ 0 & e^{-itA\kappa} \end{pmatrix}, \qquad (2.13)$$

where M_3 is a 3×3 matrix,

$$M_3 \equiv \begin{pmatrix} e_4 \\ \mu_4 \\ \tau_4 \end{pmatrix} \begin{pmatrix} e_4 & \mu_4 & \tau_4 \end{pmatrix} + A \begin{pmatrix} 1 \\ 0 \\ 0 \end{pmatrix}.$$
(2.14)

The ν_{μ} survival probability $P_{\nu_{\mu}\to\nu_{\mu}} = |S_{\mu\mu}|^2$ and $S_{\mu\mu} = (e^{-itM_3})_{\mu\mu}$ can be computed as follows: according to the Cayley-Hamilton theorem, e^{-itM_3} can be written as

$$e^{-itM_3} = s_0 I + s_1 M_3 + s_2 M_3^2 \,. \tag{2.15}$$

Here the coefficients s_0 , s_1 and s_2 are functions of the three eigenvalues (see e.g. [23]),

$$s_0 = \frac{-1}{\Delta_{\lambda}} \left[e^{-it\lambda_3} \lambda_1 \lambda_2 (\lambda_1 - \lambda_2) + e^{-it\lambda_1} \lambda_2 \lambda_3 (\lambda_2 - \lambda_3) + e^{-it\lambda_2} \lambda_1 \lambda_3 (\lambda_3 - \lambda_1) \right], \quad (2.16)$$

$$s_1 = \frac{1}{\Delta_{\lambda}} \left[e^{-it\lambda_3} (\lambda_1^2 - \lambda_2^2) + e^{-it\lambda_1} (\lambda_2^2 - \lambda_3^2) + e^{-it\lambda_2} (\lambda_3^2 - \lambda_1^2) \right],$$
(2.17)

$$s_{2} = \frac{-1}{\Delta_{\lambda}} \left[e^{-it\lambda_{3}} (\lambda_{1} - \lambda_{2}) + e^{-it\lambda_{1}} (\lambda_{2} - \lambda_{3}) + e^{-it\lambda_{2}} (\lambda_{3} - \lambda_{1}) \right],$$
(2.18)

where $(\lambda_1, \lambda_2, \lambda_3)$ are the three eigenvalues of M_3 and $\Delta_{\lambda} \equiv (\lambda_1 - \lambda_2)(\lambda_2 - \lambda_3)(\lambda_3 - \lambda_1)$. The eigenvalues of M_3 are

$$\lambda_{1,2,3} = 0, \, \frac{1}{2} \left(1 + A \pm C \right), \tag{2.19}$$

where

$$C = \sqrt{4Ae_4^2 + (A-1)^2}.$$
(2.20)

Combine all these result we get

$$S_{\mu\mu} = \frac{\mu_4^2 e^{-\frac{1}{2}it(A+C+1)} \left[-e^{Cit} \left(A+C+2e_4^2-1\right)+A-C+2e_4^2-1\right]+2C(e_4^2+\mu_4^2-1)}{2(e_4^2-1)C},$$
(2.21)

The expansion of eq. (2.21) in small $e_4^2 = |U_{e4}|^2$ gives

$$S_{\mu\mu} = 1 - (1 - e^{-it}) \mu_4^2 + \frac{e^{-iAt} - (A - 1)^2 - Ae^{-it}(2 + it - A(1 + it))}{(A - 1)^2} \mu_4^2 e_4^2 + \mathcal{O}(e_4^4) . \quad (2.22)$$

Note that for a typical matter density of $\rho = 6.5 \,\mathrm{g/cm^3}$ and $\Delta m^2 = 1 \,\mathrm{eV^2}$, A is about $0.5E/\mathrm{TeV}$. So in the energy range from $(10^2 \sim 10^4) \,\mathrm{GeV}$, it is quite typical for A to be 1 (or close to 1) and the denominator in eq. (2.22) would be 0 (or close to 0). However, in this case eq. (2.22) is still valid and accurate since the coefficient before $\mu_4^2 e_4^2$ will not blow up when $A \to 1$, as one can check directly. Actually the singularity here corresponds to a branch cut singularity and as it has been proved in ref. [23], all branch cut singularities should cancel out in the S-matrix. This is the deeper reason of the good behavior of eq. (2.22) at $A \to 1$. Therefore, the coefficient before $\mu_4^2 e_4^2$ can be regarded as an $\mathcal{O}(1)$ number that varies with t (i.e. with L/E).

If we take the vacuum limit A = 0 we obtain

$$S_{\mu\mu}^{\text{vac}} = 1 - \left(1 - e^{-it}\right) \mu_4^2, \qquad (2.23)$$

and therefore eq. (2.22) can be written as

$$S_{\mu\mu} = S_{\mu\mu}^{\rm vac} + \mathcal{O}(1)\mu_4^2 e_4^2 + \mathcal{O}(e_4^4) \,. \tag{2.24}$$

Eq. (2.24) has an important implication. Since $e_4^2 = |U_{e4}|^2$ has been constrained by reactor neutrino experiments to be small, typically less than s_{13}^2 , the difference between $S_{\mu\mu}$ and $S_{\mu\mu}^{\text{vac}}$ is small. We thus reach the conclusion that if $U_{s4} = 0$, $\nu_{\mu}(\bar{\nu}_{\mu})$ will oscillate as if they would propagate in vacuum. Recalling that the resonance of the matter effect is crucial for the constraints on sterile neutrinos, it implies that the value of U_{s4} or θ_{34} is important for the constraints, and eventually on the ability of IceCube data to rule out sterile neutrino hints.

To further verify the importance of θ_{34} , we generate numerical plots without any approximation. We set $\Delta m_{21}^2 = 7.5 \times 10^{-5} \text{ eV}^2$, $\Delta m_{31}^2 = 2.4 \times 10^{-3} \text{ eV}^2$, $\theta_{23} = 45^\circ$, $\theta_{13} = 60^\circ$

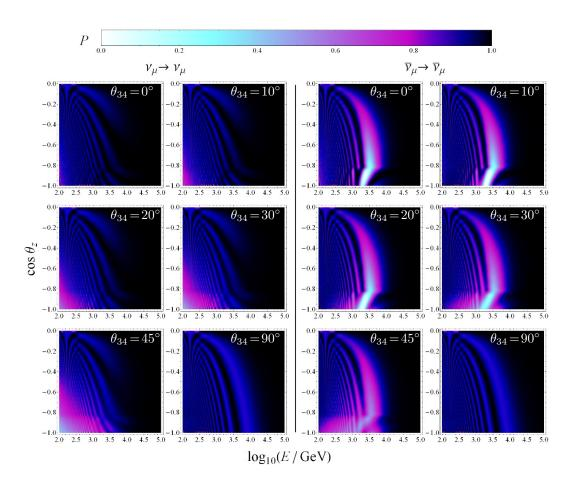


Figure 1. The survival probabilities $P_{\nu_{\mu} \to \nu_{\mu}}$ (left panel) and $P_{\overline{\nu}_{\mu} \to \overline{\nu}_{\mu}}$ (right panel) in the 3(active)+1(sterile) scheme. We assume $\theta_{34} = (0^{\circ}, 10^{\circ}, 20^{\circ}, 30^{\circ}, 45^{\circ}, 90^{\circ})$, increased from left to right, top to bottom. Other parameters are $\Delta m^2 = 0.8 \text{ eV}^2$, $\theta_{24} = 10^{\circ}$ and $\theta_{14} = 0^{\circ}$.

 9° , $\theta_{12} = 34^{\circ}$ and all CP-violating phases are set to zero. The survival probability as a function of E and the zenith angle $\cos \theta_z$ is plotted in figure 1.⁴ The plot with $\theta_{34} = 10^{\circ}$ on the right panel (i.e. antineutrino survival probability) shows that the probability reaches 0 at $\lg(E/\text{GeV}) \simeq 3.4$ and $\cos \theta_z \simeq -0.9$ even though all active-sterile mixing angles are small. This is due to the matter effect resonance in the $\overline{\nu}_{\mu}$ -channel. When U_{s4} is reduced, we can see that the resonance becomes weaker and for $U_{s4} = 0$ (i.e. $\theta_{34} = 90^{\circ}$), the resonance completely disappears, and the result is indistinguishable from the vacuum case. Note that as θ_{34} increases the effect at $E_{\nu} = 10^2 \text{ GeV}$ and $\cos \theta_z = -1$ becomes significant, which was previously pointed out in [15].

Let us recall here that short baseline disappearance results are essentially electron neutrino appearance results, with an oscillation amplitude of

$$\sin^2 2\theta_{\mu e} = \sin^2 2\theta_{14} \, \sin^2 \theta_{24} \,. \tag{2.25}$$

⁴Oscillagrams for muon-neutrino oscillations into sterile neutrinos (though of much lower scale than discussed here) have been first given in ref. [24].

We will use later the global fit results from ref. [25] for $\sin^2 2\theta_{\mu e}$ (see figure 8 therein), which have been obtained by a fit of available appearance and disappearance results. Also used for comparison will be fit results to $\sin^2 2\theta_{\mu e}$ from ref. [7] (see figure 4 therein) that includes $\nu_{\mu} \to \nu_{e} \ (\overline{\nu}_{\mu} \to \overline{\nu}_{e})$ appearance results in combination with various $\nu_{e} \ (\overline{\nu}_{e})$ and ν_{μ} ($\overline{\nu}_{\mu}$) disappearance results (excluding the MiniBooNE low energy excess). Another fit result is from ref. [26] (see figure 4 therein). The data used in those fits is not always the same, as is the treatment of the data, so differences arise. However, the analyses of [25] and [26], using very similar data sets, are giving results in approximate agreement with each other. Hence statements regarding ruling out sterile neutrino hints will depend on the fit result one compares to. Less differences arise for fit results of only appearance data, and we will compare to the results from ref. [25] on $\nu_{\mu} \rightarrow \nu_{e} \ (\overline{\nu}_{\mu} \rightarrow \overline{\nu}_{e})$ appearance data. Let us note that the LSND results are crucial for the hints for sterile neutrinos, excluding them from global fits reduces the significance dramatically [7]. Another bound of interest is from Super-Kamiokande [27], which found $|U_{\mu4}|^2 < 0.054$ at 99% C.L., though with assuming $U_{e4} = 0$ and $\Delta m_{41}^2 > 0.1 \,\mathrm{eV}^2$, and a limit on $|U_{e4}|^2$ of about 0.09. Finally, we should mention the 90% C.L. constraint $\theta_{34} \leq 25^{\circ}$, obtained from an analysis of muon neutrino disappearance in the MINOS experiment [28]. Regarding electron (anti)neutrino disappearance results, severe tension with various appearance results exists [7, 25, 26], resembling situations in which inconsistent data sets are combined. Anyway, later we will often take the example values $\theta_{14} = 4^{\circ}$ and $\theta_{14} = 10^{\circ}$, which are compatible with the 3σ ranges of a most recent global appearance and disappearance fit from ref. [7].

Note that from eq. (2.10) one can show that the presence of matter effects will in general make muon survival probabilities depend on $U_{\mu4}$ and $U_{\tau4}$, hence on θ_{14} , θ_{24} and θ_{34} [15]. Indeed, assuming $U_{e4} = 0$ (this matrix element has little influence on the final result, as we have essentially a two flavor oscillation case) and following the same calculation as the one leading to eq. (2.21), leads to

$$S_{\mu\mu} = \frac{\mu_4^2 e^{-\frac{1}{2}it(A\kappa + C_2 + 1)} \left[e^{C_2it} \left(A\kappa + C_2 - C_3 \right) - A\kappa + C_2 + C_3 \right] + 2C_2\tau_4^2}{2C_2 \left(\mu_4^2 + \tau_4^2 \right)}, \qquad (2.26)$$

where $C_2 = \sqrt{1 + A\kappa \left(2 - 4(\mu_4^2 + \tau_4^2) + A\kappa\right)}$ and $C_3 = 2\mu_4^2 + 2\tau_4^2 - 1$. The muonneutrino survival probability is therefore to good precision a function of $|U_{\mu4}|^2/|U_{\tau4}|^2 = \tan^2 \theta_{24} / \sin^2 \theta_{34}$. Again, we see that the comparison of IceCube atmospheric neutrino results with short baseline disappearance experiments depends on θ_{34} .

3 Neutrino event numbers in IceCube

The neutrino event numbers depend on the neutrino energy E and the zenith angle $c_z \equiv \cos \theta_z$. It can be computed via

$$\frac{\partial^2 N}{\partial E \partial c_z}(E, c_z) = 2\pi T \left[A_{\text{eff}} \Phi P + \bar{A}_{\text{eff}} \bar{\Phi} \bar{P} \right], \qquad (3.1)$$

where A_{eff} (\bar{A}_{eff}) is the effective area of IceCube for ν_{μ} ($\bar{\nu}_{\mu}$), Φ ($\bar{\Phi}$) is the flux of ν_{μ} ($\bar{\nu}_{\mu}$) and P (\bar{P}) is the survival probability of ν_{μ} ($\bar{\nu}_{\mu}$). All three quantities (A_{eff} , Φ , P) are functions

of the neutrino energy E and the zenith angle c_z . For the IceCube-59 data, T = 348.1 days [8]. The factor 2π is due to integration over the azimuthal angle.

For Φ and $\overline{\Phi}$, we use the data from ref. [20]. Since the flux has been computed only up to 10⁴ GeV while a small part of events in the IceCube-59 data have energies above 10⁴ GeV (most events are in the energy range from 10² GeV to 10⁴ GeV), we need to extrapolate the data to 10⁶ GeV to cover the full data. The final result should be insensitive to the extrapolation because the high energy part has little contribution to the total event number.

The effective area can be extracted from [8], where in figure 1 the simulation results for the event numbers as functions of energy and of zenith angle (without neutrino oscillation) are shown for the conventional atmospheric neutrino flux. So $A_{\text{eff}}\Phi$ can be obtained from that figure and A_{eff} can be extracted, provided that Φ is known. In practice, a more detailed procedure is adopted by us to take into account the difference between ν and $\overline{\nu}$ and the zenith angle dependence of A_{eff} : we assume an energy-dependent ratio of A_{eff} to $\overline{A}_{\text{eff}}$,

$$\bar{A}_{\text{eff}}(E, c_z) = \lambda(E) A_{\text{eff}}(E, c_z), \qquad (3.2)$$

where the ratio $\lambda(E)$ can be taken from figure 2 of ref. [29]. We also assume that the dependence of A_{eff} on the zenith angle is mainly due to the detection efficiency of photons generated by the muon tracks, since the cross section $\sigma(E)$ of neutrinos with nuclei of water molecules should only depend on E. Under this assumption, we have

$$A_{\text{eff}} = \sigma(E) N f(c_z) \,, \tag{3.3}$$

where N is the number of water molecules and $f(c_z)$ is the detection efficiency. So without neutrino oscillation, eq. (3.1) becomes

$$\frac{\partial^2 N}{\partial E \partial c_z}(E, c_z) = f(c_z)g(E)[\Phi(E, C_z) + \lambda(E)\bar{\Phi}(E, C_z)], \qquad (3.4)$$

where $g(E) \equiv 2\pi T \sigma(E)N$. In eq. (3.4) only $f(c_z)$ and g(E) are unknown functions to be determined and there are two curves in figure 1 of ref. [8] for $\int \frac{\partial^2 N}{\partial E \partial c_z} dE$ and $\int \frac{\partial^2 N}{\partial E \partial c_z} dc_z$, correspondingly. So we can solve for f and g from the two curves to obtain A_{eff} and \bar{A}_{eff} . Note that the detection efficiency function of Cherenkov photons f in eq. (3.3) (which should mainly depend on c_z because it is essentially a geometrical effect) may also have weak dependence on energy. However, events in IceCube are not uniformly distributed from 10^2 GeV to 10^6 GeV , but are rather concentrated around 10^3 GeV . Therefore, the effective integration region of $\int \frac{\partial^2 N}{\partial E \partial c_z} dE$ is very narrow and even if f depends weakly on E, only those f-values around 10^3 GeV are important.

In the actual measurement E can only be partially reconstructed from the muon track; only a lower bound on E can be obtained from the truncated energy loss of the muon (see figure 4 in ref. [8]). Besides, the correlation of the true energy E of the neutrino and the truncated energy loss of the muon is very difficult for us to handle. So in this paper we will not use the energy spectrum information of the data and simply integrate over E in eq. (3.1), though this will somewhat reduce the sensitivity on sterile neutrinos. A full analysis involving the energy spectrum information should be implemented by the IceCube collaboration.

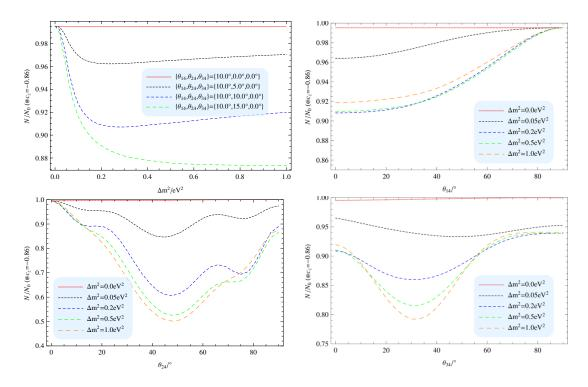


Figure 2. The ratio of event number N and the unoscillated event number N_0 as function of the relevant sterile neutrino parameters. We have chosen the illustrative value $\cos \theta_z = -0.86$; the parameters θ_{14} and θ_{24} , if not specified in the plots, are set at 10°. But for θ_{34} it is 0°.

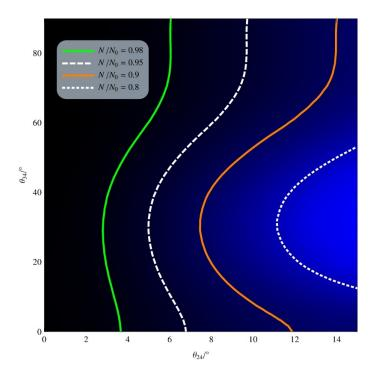


Figure 3. The ratio of event number N and the unoscillated event number N_0 at $\cos \theta_z = -0.86$ in the $\theta_{24} - \theta_{34}$ plane for $\Delta m^2 = 0.5 \text{ eV}^2$ and $\theta_{14} = 0^\circ$.

Hence, we integrate over E and compute the event number in each small c_z -bin,

$$N(c_z) = 2\pi T \Delta_{c_z} \int E \ln(10) \left[A_{\text{eff}}(\lg E, c_z) \Phi(\lg E, c_z) P(\lg E, c_z) + (\nu \to \overline{\nu}) \right] d\lg E , \quad (3.5)$$

where Δ_{c_z} is the width of $\cos \theta_z$ -bins, equal to 1/25 for 25 bins and

$$\lg E \equiv \log_{10}(E/\text{GeV}). \tag{3.6}$$

Note that though reconstructed zenith angles are not true zenith angles of neutrinos, for energies relevant to our analysis and track events, the difference is much smaller than the bin width [8], and thus we will not consider the difference between reconstructed and true zenith angles in our analysis. For later use, we also define the no-oscillation event number N_0 ,

$$N_0(c_z) = 2\pi T \Delta_{c_z} \int E \ln(10) \left[A_{\text{eff}}(\lg E, c_z) \Phi(\lg E, c_z) + (\nu \to \overline{\nu}) \right] d \lg E.$$
(3.7)

Although the total event number is overall reduced due to neutrino disappearance, in practice this effect is not useful to constrain sterile neutrino parameters. The reason is that the fluxes Φ and $\overline{\Phi}$ have a large uncertainty, e.g. about 25% at 10³ GeV, indicated in figure 11 in [20]. Compared to the statistical uncertainty (about 3%) and the systematic uncertainty (about 4% [30]) in each c_z -bin, the large uncertainty in the normalization factor implies the flux can be almost freely renormalized.

The main observable effect caused by a sterile neutrino in IceCube is tilting the zenith angle $(\cos \theta_z)$ distribution of events, i.e. the smaller c_z the more the event numbers are suppressed [15]. The existence of sterile neutrinos causes disappearance for atmospheric neutrinos going through Earth. For a very small $|c_z|$ the corresponding oscillation baseline is very short hence neutrinos do not have enough time to oscillate before they arrive at the detector. So the survival probability is always very close to 1 if c_z is small enough, no matter how large the mixing angles are.⁵ For a large $|c_z|$, neutrinos may have propagated over enough baseline to oscillate and thus the survival probability could be low. They may also experience several oscillatory periods before they arrive and the survival probability would be a value between the minimum and 1, depending on energy and zenith angle. This qualitative analysis can be verified from figure 1, where P is always close to 1 at $c_z \simeq 0$. For a large $|c_z|$, P can be relatively small or still large (close to 1), depending on E. Note that eq. (3.5) is an integral over E so only the average value (roughly) of P is of importance. In this sense, we can say that the disappearance signal is stronger at larger $|c_z|$ and weaker at small $|c_z|$. Therefore, the sterile neutrino signal in the zenith angle distribution is mainly a tilting effect. To obtain a qualitative understanding of the sensitivity on sterile neutrino parameters, we plot in figure 2 for illustration N/N_0 at $c_z = -0.86$ for the various sterile neutrino parameters $(\Delta m^2, \theta_{14}, \theta_{24}, \theta_{34})$, i.e. the ratio of events for the oscillated and unoscillated case at a large zenith angle. The more this quantity deviates from 1, the more the zenith angle distribution tilts. The upper left Δm^2 plot shows that N/N_0 drops down quickly from 1 when Δm^2 goes from 0 to $0.1 \,\mathrm{eV}^2$. This

⁵Note that for large Δm^2 , neutrino oscillation may still happen in the horizontal direction (i.e. $c_z = 0$); for this qualitative discussion we ignore such aspects, the numerical analysis takes those effects into account.

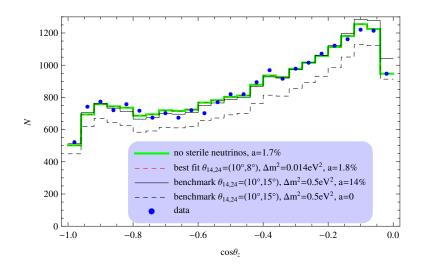


Figure 4. Event numbers versus zenith angle $\cos \theta_z$ for several cases. The atmospheric neutrino flux is normalized by a factor of 1 + a, see eq. (4.1). The data can be fitted very well without any sterile neutrino contribution.

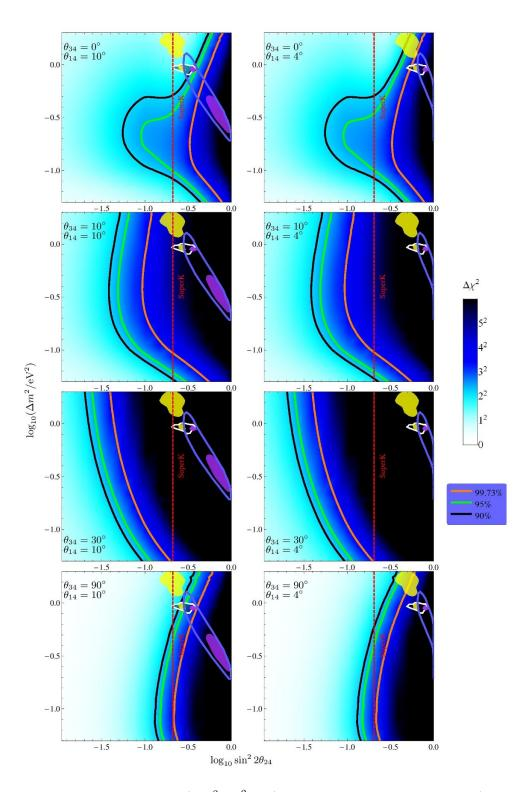
implies that the sensitivity of IceCube on sterile neutrinos depends on Δm^2 significantly at this range. The upper right θ_{14} -plot shows that N/N_0 changes very little for $\theta_{14} \in [0^\circ, 20^\circ]$ which means IceCube is insensitive to small θ_{14} (note that large θ_{14} has been excluded by reactor neutrino experiments). There is almost no difference between $\theta_{14} = 0^\circ$ and 10° for IceCube. The angle θ_{24} is the most sensitive parameter as shown in the lower left θ_{24} -plot. For (too) large θ_{24} such as 40° , N/N_0 could drop to 0.5. For small θ_{24} , we should include θ_{34} in the sensitivity analysis because the matter effect resonance is sensitive to the ratio $U_{\mu4}/U_{\tau4} = \tan \theta_{24}/\sin \theta_{34}$, see eq. (2.26). Moreover, the important matter effect could decouple for large θ_{34} , as we have discussed in section 3. We therefore plot N/N_0 in the $\theta_{24}-\theta_{34}$ plane in figure 3, where we can see that for $\theta_{34} = 20^\circ$ even a small θ_{24} value (8°) can make N/N_0 drop to 0.9. Note that when θ_{34} is close to 90° then as we have mentioned in the analytic discussion, ν_{μ} ($\overline{\nu}_{\mu}$) neutrinos would oscillate as if they are in vacuum. So generally speaking, the signal of sterile neutrinos for $\theta_{34} = 90^\circ$ is weaker than for other values.

4 χ^2 -fit and result

We perform now a numerical analysis of the IceCube-59 data from ref. [8], adopting a conventional χ^2 -function

$$\chi^{2}(\theta_{14}, \theta_{24}, \theta_{34}, \Delta m^{2}, a) = \frac{a^{2}}{\sigma_{a}^{2}} + \sum_{i=c_{z} \text{ bins}} \frac{\left[(1+a)N_{\text{th},i} - N_{\text{ob},i}\right]^{2}}{\sigma_{\text{stat},i}^{2} + \sigma_{\text{sys},i}^{2}},$$
(4.1)

where $N_{\text{ob},i}$ is the observed event number in each bin with statistical uncertainty $\sigma_{\text{stat},i}^2$ and $N_{\text{th},i}$ is the predicted event number for each bin. Since the events number in each bin is large enough, we can simply take $\sigma_{\text{stat},i} = \sqrt{N_{\text{ob},i}}$. For the systematic uncertainty we take, according to [30], $\sigma_{\text{sys},i} = 0.04N_{\text{ob},i}$. The factor 1 + a in front of $N_{\text{th},i}$ is the normalization factor of the full flux with a large uncertainty, for instance $\sigma_a = 15\%$ at 10^2 GeV or 25%



JHEP01 (2016) 124

Figure 5. Exclusion bounds for $(\Delta m^2, \sin^2 2\theta_{24})$. In these plots, θ_{34} is fixed at (from top to bottom) 0°, 10°, 30° and 90°; θ_{14} at 10° (left) or 4° (right). Also shown are 99% C.L. fit results from the world's appearance and disappearance data in purple (from Kopp et al. [25]), in yellow (from Giunti et al. [7]) and in the white contour (from Conrad et al. [26]). The blue contour line is the result of an appearance data only fit from [25].

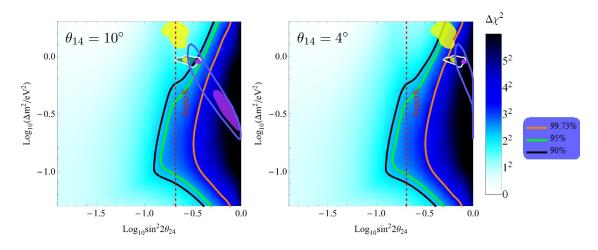


Figure 6. Exclusion bounds for $(\Delta m^2, \sin^2 2\theta_{24})$ after marginalizing over θ_{34} ; θ_{14} is fixed to 10° (left) or 4° (right). Also shown are 99% C.L. fit results from the world's appearance and disappearance data in purple (from Kopp et al. [25]), in yellow (from Giunti et al. [7]) and in the white contour (from Conrad et al. [26]). The blue contour line is the result of an appearance data only fit from [25].

at 10^3 GeV (see figure 11 in [20]). The major constraint on sterile neutrinos comes from the second term in eq. (4.1). For minimization of the χ^2 -function, it is easy to compute the value of *a* at the minimum analytically:

$$a_{\min} = \frac{\sum_{i} (N_{\text{ob},i} - N_{\text{th},i}) N_{\text{th},i} / d_{i}}{\sigma_{a}^{-2} + \sum_{i} N_{\text{th},i}^{2} / d_{i}}.$$
(4.2)

Here $d_i \equiv \sigma_{\text{stat},i}^2 + \sigma_{\text{sys},i}^2$. In practice, we will use eq. (4.2) for the minimization of the χ^2 -function.

Let us first simply fix θ_{14} and θ_{34} to certain values so χ^2 is a function of θ_{24} , Δm^2 and a. The conventional treatment is then to replace a in the χ^2 -function with a_{\min} given by eq. (4.2). After that, χ^2 will be a function only of θ_{24} and Δm^2 . We perform the χ^2 -fit for several cases. For instance, for $(\theta_{14}, \theta_{34}) = (10^\circ, 0^\circ)$ we find the best-fit point is $\theta_{24} = 8.3^\circ$, $\Delta m^2 = 0.014 \text{ eV}^2$ with $\chi^2_{\min} = 9.19$. This is no significant effect as for $\theta_{24} = 0^\circ$ (i.e., no sterile neutrinos) $\chi^2 = 9.43$ is essentially an equivalently good fit to the data. In figure 4 we show the event distributions of some cases where we can see that the best-fit curve (red, dashed) almost overlaps with the green curve (no sterile neutrinos).

In figure 5 we plot the 90%, 95%, 99.73% exclusion bounds (i.e. contours for $\chi^2 - \chi^2_{\min} = 4.61, 5.99, 11.83$) in the $\sin^2 2\theta_{24} - \Delta m^2$ plane, for several cases. We also display for comparison the 99% C.L. regions of various global fit results on $\sin^2 2\theta_{e\mu}$ from refs. [7, 25, 26]. Though that signal depends on $\sin^2 2\theta_{\mu e} = \sin^2 2\theta_{14} \sin^2 \theta_{24}$ and Δm^2 , we can use the fixed value $\theta_{14} = 10^\circ$ (or 4°) to convert the LSND constraint from $\sin^2 2\theta_{\mu e}$ to $\sin^2 2\theta_{24}$. The Super-Kamiokande result on $|U_{\mu 4}|^2$ is also given [27].

We see from figure 5 that the value of θ_{34} is very important. As one increases θ_{34} from zero, the constraint becomes stronger until θ_{34} is large enough. After that, the constraint becomes weaker when θ_{34} is increased. This can be understood via figure 2, where in the

bottom right panel we can see the event number generally drops down (which implies the disappearance of neutrinos) when θ_{34} is increased from 0°. The event number reaches its minimum at about 30° and then increases because for $\theta_{34} = 90^{\circ}$, as we have discussed, the signal of sterile neutrinos is weak since there is no matter effect enhancement. θ_{14} , however, has little influence on the IceCube result for Δm^2 and $\sin^2 2\theta_{24}$. But the angle is important to compare the outcome to the short baseline appearance data. Note that with $\theta_{14} = 0$ there would be no short baseline appearance oscillations, see eq. (2.25). The larger θ_{14} , the smaller the value of θ_{24} necessary to generate the same value of $\sin^2 \theta_{\mu e}$, hence it becomes more difficult for IceCube to rule it out. Marginalizing over θ_{34} results in figure 6. We see that for $\theta_{14} = 10^{\circ}$ the appearance signal is partially compatible within 90%, but ruled out at 99.73% if $\theta_{14} = 4^{\circ}$. Regarding the appearance plus disappearance data, strong dependence on the fit result exists. For $\theta_{14} = 10^{\circ}$, the signal from [7] is fully consistent with IceCube-59 at 90%, whereas the full regime from [25] and a part of the regime from from [26] are excluded at 90%. At $\theta_{14} = 4^{\circ}$, the signal from [7] still cannot be ruled out at about 90%, whereas the full regime from [25] and the one from [26] are ruled out at 95%. Such strong dependence on fit results and parameters not appearing in IceCube expressions will also be present in fits of IceCube-86 data, not yet available, and should be taken into account when interpreting the results.

5 Conclusion

We have performed a χ^2 -fit to IceCube-59 data in order to constrain sterile neutrino mixing parameters. Special emphasis was put on the question on how muon neutrino disappearance compares to the muon neutrino disappearance in short baseline experiments and other sterile neutrino results. We have stressed the different dependence on the three relevant mixing angles and the important role of the very weakly constrained angle θ_{34} , which governs the strength of the matter resonance, and is often set to zero in analyses. The value of θ_{14} is also crucial. Fixing this angle implies via the short baseline appearance results the value of θ_{24} , on which the analysis of IceCube data is most sensitive to. It was demonstrated that only part of the global parameter space is currently constrained by IceCube, though of course important complementary information is provided. Moreover, there is dependence on which fit result one compares the data to.

The comparison of the various oscillation channels relies on several assumptions, in particular the presence of only one sterile neutrino. In this framework we assume unitarity of the 4×4 mixing matrix, and the absence of additional interactions that sterile neutrinos could be sensitive to. As even with these assumptions no final solution to the short baseline disappearance and other problems can be given, it shows that several dedicated oscillation experiments are required to fully settle the issue.

Acknowledgments

We thank Christopher Wiebusch and Marius Wallraff for helpful discussions and Sheng-Zhi Zhao for a large contribution to the programming for this analysis. WR is supported by the Max Planck Society in the project MANITOP, and by the DFG in the Heisenberg Programme with grant RO 2516/6-1; XJX is supported by the China Scholarship Council (CSC).

Open Access. This article is distributed under the terms of the Creative Commons Attribution License (CC-BY 4.0), which permits any use, distribution and reproduction in any medium, provided the original author(s) and source are credited.

References

- PARTICLE DATA GROUP collaboration, K.A. Olive et al., *Review of particle physics, Chin. Phys.* C 38 (2014) 090001 [INSPIRE].
- [2] LSND collaboration, A. Aguilar-Arevalo et al., Evidence for neutrino oscillations from the observation of anti-neutrino(electron) appearance in a anti-neutrino(muon) beam, Phys. Rev. D 64 (2001) 112007 [hep-ex/0104049] [INSPIRE].
- [3] MINIBOONE collaboration, A.A. Aguilar-Arevalo et al., Improved search for ν
 _μ → ν
 _e oscillations in the MiniBooNE experiment, Phys. Rev. Lett. **110** (2013) 161801
 [arXiv:1207.4809] [INSPIRE].
- [4] T.A. Mueller et al., Improved predictions of reactor antineutrino spectra, Phys. Rev. C 83 (2011) 054615 [arXiv:1101.2663] [INSPIRE].
- [5] P. Huber, On the determination of anti-neutrino spectra from nuclear reactors, Phys. Rev. C 84 (2011) 024617 [Erratum ibid. C 85 (2012) 029901] [arXiv:1106.0687] [INSPIRE].
- [6] K.N. Abazajian et al., Light sterile neutrinos: a white paper, arXiv:1204.5379 [INSPIRE].
- [7] S. Gariazzo, C. Giunti, M. Laveder, Y.F. Li and E.M. Zavanin, *Light sterile neutrinos*, J. *Phys.* G 43 (2015) 033001 [arXiv:1507.08204] [INSPIRE].
- [8] ICECUBE collaboration, M.G. Aartsen et al., Search for a diffuse flux of astrophysical muon neutrinos with the IceCube 59-string configuration, Phys. Rev. D 89 (2014) 062007
 [arXiv:1311.7048] [INSPIRE].
- H. Nunokawa, O.L.G. Peres and R. Zukanovich Funchal, Probing the LSND mass scale and four neutrino scenarios with a neutrino telescope, Phys. Lett. B 562 (2003) 279
 [hep-ph/0302039] [INSPIRE].
- [10] S. Choubey, Signature of sterile species in atmospheric neutrino data at neutrino telescopes, JHEP 12 (2007) 014 [arXiv:0709.1937] [INSPIRE].
- S. Razzaque and A. Yu. Smirnov, Searching for sterile neutrinos in ice, JHEP 07 (2011) 084 [arXiv:1104.1390] [INSPIRE].
- [12] V. Barger, Y. Gao and D. Marfatia, Is there evidence for sterile neutrinos in IceCube data?, Phys. Rev. D 85 (2012) 011302 [arXiv:1109.5748] [INSPIRE].
- [13] A. Esmaili, F. Halzen and O.L.G. Peres, Constraining sterile neutrinos with AMANDA and IceCube atmospheric neutrino data, JCAP 11 (2012) 041 [arXiv:1206.6903] [INSPIRE].
- [14] A. Esmaili, F. Halzen and O.L.G. Peres, Exploring ν_{τ} - ν_s mixing with cascade events in DeepCore, JCAP 07 (2013) 048 [arXiv:1303.3294] [INSPIRE].
- [15] A. Esmaili and A. Yu. Smirnov, Restricting the LSND and MiniBooNE sterile neutrinos with the IceCube atmospheric neutrino data, JHEP 12 (2013) 014 [arXiv:1307.6824] [INSPIRE].

- [16] C.A. Arguelles and J. Kopp, Sterile neutrinos and indirect dark matter searches in IceCube, JCAP 07 (2012) 016 [arXiv:1202.3431] [INSPIRE].
- [17] A.M. Dziewonski and D.L. Anderson, Preliminary reference earth model, Phys. Earth Planet. Interiors 25 (1981) 297 [INSPIRE].
- [18] P. Huber, J. Kopp, M. Lindner, M. Rolinec and W. Winter, New features in the simulation of neutrino oscillation experiments with GLoBES 3.0: General Long Baseline Experiment Simulator, Comput. Phys. Commun. 177 (2007) 432 [hep-ph/0701187] [INSPIRE].
- [19] M. Wallraff and C. Wiebusch, Calculation of oscillation probabilities of atmospheric neutrinos using nuCraft, Comput. Phys. Commun. 197 (2015) 185 [arXiv:1409.1387] [INSPIRE].
- [20] M. Honda, T. Kajita, K. Kasahara, S. Midorikawa and T. Sanuki, Calculation of atmospheric neutrino flux using the interaction model calibrated with atmospheric muon data, Phys. Rev. D 75 (2007) 043006 [astro-ph/0611418] [INSPIRE].
- [21] A. Fedynitch, J. Becker Tjus and P. Desiati, Influence of hadronic interaction models and the cosmic ray spectrum on the high energy atmospheric muon and neutrino flux, Phys. Rev. D 86 (2012) 114024 [arXiv:1206.6710] [INSPIRE].
- [22] W. Rodejohann and J.W.F. Valle, Symmetrical parametrizations of the lepton mixing matrix, Phys. Rev. D 84 (2011) 073011 [arXiv:1108.3484] [INSPIRE].
- [23] X.-J. Xu, Why is the neutrino oscillation formula expanded in $\Delta m_{21}^2 / \Delta m_{31}^2$ still accurate near the solar resonance in matter?, JHEP **10** (2015) 090 [arXiv:1502.02503] [INSPIRE].
- [24] M. Chizhov, M. Maris and S.T. Petcov, On the oscillation length resonance in the transitions of solar and atmospheric neutrinos crossing the earth core, hep-ph/9810501 [INSPIRE].
- [25] J. Kopp, P.A.N. Machado, M. Maltoni and T. Schwetz, Sterile neutrino oscillations: the global picture, JHEP 05 (2013) 050 [arXiv:1303.3011] [INSPIRE].
- [26] J.M. Conrad, C.M. Ignarra, G. Karagiorgi, M.H. Shaevitz and J. Spitz, Sterile neutrino fits to short baseline neutrino oscillation measurements, Adv. High Energy Phys. 2013 (2013) 163897 [arXiv:1207.4765] [INSPIRE].
- [27] SUPER-KAMIOKANDE collaboration, K. Abe et al., Limits on sterile neutrino mixing using atmospheric neutrinos in Super-Kamiokande, Phys. Rev. D 91 (2015) 052019
 [arXiv:1410.2008] [INSPIRE].
- [28] MINOS collaboration, P. Adamson et al., Active to sterile neutrino mixing limits from neutral-current interactions in MINOS, Phys. Rev. Lett. 107 (2011) 011802
 [arXiv:1104.3922] [INSPIRE].
- [29] ICECUBE collaboration, R. Abbasi et al., Determination of the atmospheric neutrino flux and searches for new physics with AMANDA-II, Phys. Rev. D 79 (2009) 102005 [arXiv:0902.0675] [INSPIRE].
- [30] M. Wallraff, Search for sterile neutrinos with the IceCube neutrino observatory, talk given at ICRC 2015, The Hague Netherlands August 2015 [INSPIRE].